# NEW ASTRA PRICE/SPECIFICATION GUIDE

1 March 2016 | Model Year 2016.5













At Vauxhall we know that customers appreciate flexibility. Not only do we have an extensive range of New Astra models to choose from, but we have a range of ways to purchase too. Here's an example on our Flexible PCP programme:

# IT'S LOOKING GOOD. SRi 1.0 TURBO



# FLEXIBLE PCP\* Representative example:

35 Monthly Payments of	£249
On-the-road cash price including customer saving	£18,410.81
Vauxhall Deposit Contribution	£650
Customer Deposit	£2,499
Total Amount of Credit	£15,261.81
Interest Charges	£1,373.19
Total Amount Payable	£19,784
Optional Final Payment (GFV)	£7,920
Fixed Rate of Interest per year, true	3.93%
Mileage per annum	8,000
Excess mileage charge, per mile	£0.09
Duration of Agreement	36 months
Representative APR	4.0% APR

For even more great deals contact your local Retailer or call 0345 600 1500 or visit www.vauxhall.co.uk/offers

# **NEW ASTRA** COMPANY CAR DRIVER/FLEET INFORMATION

# DESIGN AND TECH LINE HIGH SPEC, LOW P11D

Specifically developed for businesses and company car drivers alike, our Design and Tech Line models are seriously fit for Fleet.

Design models (Insignia, Astra and Corsa) all feature very low P11D values, generous standard specification with a choice of high tech ecoFLEX engines for great fuel economy and low emissions including the new 'whisper diesel' 1.6CDTi (from 88g/km and 85.6mpg combined).

For even more standard specification, step up to our Tech Line range (Insignia, Astra, Mokka, Zafira Tourer and Meriva) again you are guaranteed low P11D values, plus great standard kit including Sat Nav (in lieu of parking sensors and Winter Pack on Meriva), Bluetooth®, USB connection, aux-in socket and digital radio (excluding Meriva).

With Design and Tech Line you can take for granted low Whole Life Costs and low company car driver taxation.

# COMPANY CAR DRIVER FREE\* 3 DAY TEST DRIVE

Our free\* 3 Day Test Drive programme is open to all Company Car Drivers which allows you to choose any model in the current Vauxhall line-up (excluding all VXR models and Commercial Vehicles), with full insurance cover provided, to give you a meaningful length of time to make an informed decision about your next company car.

Click below to book your free\* test drive www.vauxhall3dtd.co.uk or call 0870 240 4848\*\*

# BENEFIT IN KIND COMPANY CAR TAXATION†

The car benefit charge will be the car's list price (including VAT, options and accessories fitted, delivery to Retailer and number plates, but excluding Vehicle Excise Duty and new vehicle first registration fee) multiplied by the percentage charge for the  $\rm CO_2$  emissions band in which the car falls (see table opposite). Multiply this figure by your personal income tax rate (20% for Basic Rate, 40% for Higher Rate) to calculate your annual benefit in kind tax liability.

# Example:

New Astra Tech Line 1.6CDTi 110PS Start/Stop ecoFLEX 5-door hatchback (CO<sub>2</sub> emissions 88g/km)

On-the-road RRP	£18195.00
Deduct: Vehicle Excise Duty	(£0.00)
New vehicle first registration fee	(£55.00)
Effective list price	£18140.00
Add: Optional two-coat metallic p	aint
	£545 00

List price for tax purposes (P11D value)	
£186	85.00

	210003.00
Car benefit charge	
2015-16 tax year (16%)	£2989.60
Benefit in kind tax liability (2015-16 tax year)	
Basic Rate (20%) tax payer	£597.92
Higher Rate (40%) tax payer	£1195.84

<sup>† =</sup> Please note this Price Guide provides taxation information as a guide only. Vauxhall does not provide taxation guidance. Drivers should always take professional advice on their own tax position.

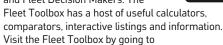
CO <sub>2</sub> emissions	Percentage of car's price to be taxed							
in grams per kilometre	Petrol 2015-16 tax year	Diesel 2015-16 tax year						
up to 50	5	8						
51-75	9	12						
76-94	13	16						
95-99	14	17						
100-104	15	18						
105-109	16	19						
110-114	17	20						
115-119	18	21						
120-124	19	22						
125-129	20	23						
130-134	21	24						
135-139	22	25						
140-144	23	26						
145-149	24	27						
150-154	25	28						
155-159	26	29						
160-164	27	30						
165-169	28	31						
170-174	29	32						
175-179	30	33						
180-184	31	34						
185-189	32	35						
190-194	33	36						
195-199	34	37						
200-204	35	37						
205-209	36	37						
210 and above	37	37						
To calculate your own	To calculate your own personal liability a							

To calculate your own personal liability a car tax calculator is available at: https://www.vauxhallfleet.co.uk/toolbox

\*The free 3 Day Test Drive programme is open to Company Car Drivers and excludes fuel and lubricants; congestion charges; parking and speeding fines and the £250 insurance excess (if applicable). It features a wide selection of models from the Vauxhall range (excluding all VXR models and Commercial Vehicles and subject to availability). Drivers must be aged 25 years or over, have held a full driving licence for at least a year and hold a major credit card. You will need to have your driving licence (and proof of identity (i.e. passport) where the driving licence is not a photocard licence) when your car is delivered. While every effort will be made to ensure that at least 3 days are provided for the test drive, this cannot always be guaranteed due to delivery and collection dates and timings. Available for UK Mainland only. Terms and conditions apply. \*\*Telephone lines open Monday-Friday 9.00am to 5.00pm excluding Bank Holidays. Calls may be recorded or monitored for quality and/or training purposes.

# **FLEET TOOLBOX**

Discover the facts in our online Toolbox for both Company Car Drivers and Fleet Decision Makers. The



www.vauxhall-toolbox.co.uk

# **ROADTRIP APP**

The Vauxhall RoadTrip App is a free app that calculates and logs your mileage expenses for any UK business trips and generates reports to help you complete your mileage claims. Available for both iPhone and Android, visit www.vauxhall-toolbox.co.uk or visit the iPhone or Android stores and search for Vauxhall RoadTrip to download it to your smartphone or tablet.

# CONTACT VAUXHALL FLEET

Please contact one of our dedicated sales teams who will be happy to help with your particular enquiry.

Company Car Drivers Call: 0345 111 2020

Email: company-car@vauxhallinfo.co.uk

Telephone lines are open

- Monday to Friday 8.00am-9.00pm
- Saturday and Sunday 9.00am-6.00pm

## Fleet Decision Makers

Depending on the size of your fleet of vehicles, we have a dedicated team to handle your enquiries. The lines are open Monday to Friday excluding Bank Holidays.

## 1-24 vehicles

Call: **0845 076 2254** (8.30am-5.00pm) Email: **b2bsales@vauxhall.co.uk** 

### 25+ vehicles

Call: **0870 010 0651** (8.30am-5.00pm) Email: **vauxhallfleet@vauxhall.co.uk** 

**Special Vehicles** (Police, Fire and Ambulance) Call: **01525** 408 320 (8.30am-5.00pm)

Email: vauxhallspecialvehicles@vauxhall.co.uk

# New Astra Price/Specification Gui

# **NEW ASTRA RANGE HIGHLIGHTS**

# DESIGN £15,295-£20,790

# Standard features include:

### **Exterior**

- 16-inch alloy wheels\*
- Rear spoiler
- Chrome-effect upper window trim
- Black roof rails (Sports Tourer)

# Interior

- Comfort front seats
- Steering column adjustable for reach and rake
- Steering wheel mounted audio controls
- Four speakers (front)

## Infotainment

- R4.0 IntelliLink system
- IntelliLink smartphone projection
- 7-inch colour touch-screen
- AM/FM/DAB digital radio
- Bluetooth® audio streaming
- Bluetooth® mobile phone portal
- USB and aux-in audio connection

### Convenience

- Air conditioning
- Cruise control with speed limiter
- · Automatic lighting control
- Multi-function trip computer
- Electrically operated front and rear windows
- Electrically adjustable/heated door mirrors
- Remote control central locking

### Safety

- Electronic Stability Programme (ESP) and Anti-lock Braking System (ABS)
- Hill start assist
- Driver's and front passenger's airbags
- Front seat side-impact airbags
- Full-size curtain airbags
- Tyre pressure monitoring system
- ISOFIX child seat restraint system for outer rear seats
- Seatbelt pretensioners for front and outer rear seats
- Height-adjustable front and rear seat head restraints
- Electronic engine deadlock immobiliser
- Door-to-door illumination
- LED daytime running lights
- \* = Please note: Standard 16-inch alloy wheels for Design and Tech Line models will not be available until late Summer 2016. Therefore until then both models will be supplied with 16-inch structure wheels.

# TECH LINE\* £15,995-£21,490

# Features over Design: Interior

- Leather-covered steering wheel
- Adjustable front armrest
- Six speakers (four front, two rear)

## Infotainment

- Navi 900 IntelliLink system
- Fully integrated European sat nav system
- -8-inch colour touch-screen
- \* = Please note: Standard 16-inch alloy wheels for Design and Tech Line models will not be available until late Summer 2016. Therefore until then both models will be supplied with 16-inch structure wheels.

# ENERGY £17.295-£18.995

## Features over Design:

### Exterior

• 17-inch 10-spoke alloy wheels

### Interio

- Heated three-spoke leather-covered steering wheel
- Heated front seats

# SRi

# £17,895-£24,090

# Features over Design:

### Exterior

- 17-inch 5 twin-spoke alloy wheels
- Front fog lights
- Silver-effect roof rails (Sports Tourer)

## Interior

- Leather-covered steering wheel
- Sports-style front seats
- Adjustable front armrest
- Storage pockets on front seat backs
- Six speakers (four front, two rear)

### Convenience

- Rain-sensitive windscreen wipers
- Automatic lighting with tunnel detection
- Automatic anti-dazzle rear-view mirror
- Sport switch (not available on 1.4i 100PS models)

# Safety

- Vauxhall OnStar your personal connectivity and service assistant
- Driving Assistance Pack One featuring intelligent forward camera system:
- Lane departure warning with lane assist
- Traffic sign recognition
- Following distance indicator
- Forward collision alert with automatic city emergency braking
- Remote control alarm system (optional at extra cost on 1.4i 100PS models)

# SRi Nav models additionally feature

- Navi 900 IntelliLink system
- Fully integrated European sat nav system
- -8-inch colour touch-screen

# Elite £19,315-£24,810

# Features over Design:

### Exterior

- 17-inch multi-spoke alloy wheels
- Front fog lights
- Silver-effect roof rails (Sports Tourer)

### Interior

- Heated leather-covered steering wheel
- Leather seat trim
- Ergonomic sports front seats, featuring:
- Extendable seat cushions and seat tilt adjustment
- Four-way electrical lumbar adjustment
- Heated front and outer rear seats
- Adjustable front armrest
- Storage pockets on front seat backs
- Six speakers (four front, two rear)
- Front door sill covers
- Two rear USB charging points

# Convenience

- Electronic dual-zone climate control
- Rain-sensitive windscreen wipers
- Automatic lighting control with tunnel detection
- Automatic anti-dazzle rear-view mirror
- Electrically folding door mirrors
- Electric parking brake

## Safety

- Vauxhall OnStar your personal connectivity and service assistant
- Remote control alarm system

# Elite Nav models additionally feature

- Navi 900 IntelliLink system
- Fully integrated European sat nav system
- -8-inch colour touch-screen

# New Astra Price/Specification Guid

# **NEW ASTRA PRICES**



Model 5-door hatchback	Price (£)	VAT (£)	Total (£)	On-the-road RRP (£)	CO <sub>2</sub> (g/km)
DESIGN					
1.4i 100PS	12116.67	2423.33	14540.00	15295.00	124
1.0i 105PS Turbo S/S ecoFLEX	12700.00	2540.00	15240.00	15995.00	99
1.0i 105PS Turbo S/S ecoFLEX Easytronic	13033.33	2606.67	15640.00	16395.00	96
1.4i 125PS Turbo	12741.67	2548.33	15290.00		124
1.4i 150PS Turbo S/S auto	14116.67	2823.33	16940.00	17695.00	124
Diesel					
1.6CDTi 110PS	13533.33	2706.67	16240.00		95
1.6CDTi 110PS S/S ecoFLEX	13950.00	2790.00	16740.00		88
1.6CDTi 136PS S/S	14520.83	2904.17	17425.00		99
1.6CDTi 136PS auto	15620.83	3124.17	18745.00	19500.00	115
TECH LINE					
1.4i 100PS	12700.00	2540.00	15240.00	15995.00	124
1.0i 105PS Turbo S/S ecoFLEX	13283.33	2656.67	15940.00	16695.00	99
1.4i 125PS Turbo	13325.00	2665.00	15990.00	16745.00	124
1.4i 150PS Turbo S/S auto	14700.00	2940.00	17640.00	18395.00	124
Diesel					
1.6CDTi 110PS	14116.67	2823.33	16940.00		95
1.6CDTi 110PS S/S ecoFLEX	14533.33	2906.67	17440.00		88
1.6CDTi 136PS S/S	15104.17	3020.83	18125.00	18880.00	99
1.6CDTi 136PS auto	16204.17	3240.83	19445.00	20200.00	115
ENERGY					
1.4i 100PS	13783.33	2756.67	16540.00	17295.00	128
1.0i 105PS Turbo S/S ecoFLEX	14366.67	2873.33	17240.00	17995.00	102
1.4i 125PS Turbo	14408.33	2881.67	17290.00	18045.00	128
Diesel					
1.6CDTi 110PS	15200.00	3040.00	18240.00	18995.00	97
SRi VAUXHALL Star					
1.4i 100PS	14283.33	2856.67	17140.00	17895.00	128
1.0i 105PS Turbo S/S ecoFLEX	14866.67	2973.33	17840.00		102
1.4i 150PS Turbo	15116.67	3023.33	18140.00		128
1.4i 150PS Turbo S/S auto	16283.33	3256.67	19540.00		127
1.6i 200PS Turbo S/S	16279.17	3255.83	19535.00	20435.00	141
Diesel					
1.6CDTi 110PS	15700.00	3140.00	18840.00		97
1.6CDTi 110PS S/S ecoFLEX	16116.67	3223.33	19340.00		91
1.6CDTi 136PS S/S	16687.50	3337.50	20025.00		103
1.6CDTi 136PS auto	17787.50	3557.50	21345.00		119
1.6CDTi 160PS BiTurbo S/S	17200.00	3440.00	20640.00	21395.00	111

Model 5-door hatchback	Price (£)	VAT (£)	Total (£)	On-the-road RRP (£)	CO <sub>2</sub> (g/km)
SRI NAV VAUXHALL Star					
1.4i 100PS	14866.67	2973.33	17840.00	18595.00	128
1.0i 105PS Turbo S/S ecoFLEX	15450.00	3090.00	18540.00	19295.00	102
1.4i 150PS Turbo	15700.00	3140.00	18840.00		128
1.4i 150PS Turbo S/S auto	16866.67	3373.33	20240.00		127
1.6i 200PS Turbo S/S	16862.50	3372.50	20235.00	21135.00	141
Diesel					
1.6CDTi 110PS	16283.33	3256.67	19540.00		97
1.6CDTi 110PS S/S ecoFLEX	16700.00	3340.00	20040.00		91
1.6CDTi 136PS S/S	17270.83	3454.17	20725.00		103
1.6CDTi 136PS auto	18370.83	3674.17	22045.00		119
1.6CDTi 160PS BiTurbo S/S	17783.33	3556.67	21340.00	22095.00	111
ELITE VAUXHALL@Star					
1.0i 105PS Turbo S/S ecoFLEX	15466.67	3093.33	18560.00		102
1.4i 150PS Turbo	15716.67	3143.33	18860.00	19615.00	128
1.4i 150PS Turbo S/S auto	16883.33	3376.67	20260.00		127
1.6i 200PS Turbo S/S	16879.17	3375.83	20255.00	21155.00	141
Diesel					
1.6CDTi 110PS	16300.00	3260.00	19560.00		97
1.6CDTi 110PS S/S ecoFLEX	16716.67	3343.33	20060.00		91
1.6CDTi 136PS S/S	17287.50	3457.50	20745.00		103
1.6CDTi 136PS auto	18387.50	3677.50	22065.00		119
1.6CDTi 160PS BiTurbo S/S	17800.00	3560.00	21360.00	22115.00	111
ELITE NAV VAUXHALL Star					
1.0i 105PS Turbo S/S ecoFLEX	16050.00	3210.00	19260.00	20015.00	102
1.4i 150PS Turbo	16300.00	3260.00	19560.00		128
1.4i 150PS Turbo S/S auto	17466.67	3493.33	20960.00		127
1.6i 200PS Turbo S/S	17462.50	3492.50	20955.00	21855.00	141
Diesel					
1.6CDTi 110PS	16883.33	3376.67	20260.00		97
1.6CDTi 110PS S/S ecoFLEX	17300.00	3460.00	20760.00		91
1.6CDTi 136PS S/S	17870.83	3574.17	21445.00		103
1.6CDTi 136PS auto	18970.83	3794.17	22765.00		119
1.6CDTi 160PS BiTurbo S/S	18383.33	3676.67	22060.00	22815.00	111

Please note: On-the-road recommended retail prices (RRP) include number plates and delivery to Retailer of £700.00 (inc. £116.67 VAT), 12 months' Vehicle Excise Duty and new vehicle first registration fee of £55.00. Excludes fuel and insurance. S/S = Start/Stop.

# New Astra Price/Specification Gu

# **NEW ASTRA PRICES**



Model Sports Tourer	Price (£)	VAT (£)	Total (£)	On-the-roa RRP (£)	d CO <sub>2</sub> (g/km)*
DESIGN					
1.4i 100PS	13191.67	2638.33	15830.00	16585.00	127
1.0i 105PS Turbo S/S ecoFLEX	13775.00	2755.00	16530.00	<b>17285.00</b>	100
1.0i 105PS Turbo S/S ecoFLEX Easytronic	14108.33	2821.67	16930.00	17685.00	97
1.4i 125PS Turbo	13816.67	2763.33	16580.00	17335.00	127
1.4i 150PS Turbo S/S auto	15191.67	3038.33	18230.00	1 <b>8985.00</b>	125
Diesel					
1.6CDTi 110PS	14608.33	2921.67	17530.00	18285.00	96
1.6CDTi 110PS S/S ecoFLEX	15025.00	3005.00	18030.00	1 <b>8785.00</b>	89
1.6CDTi 136PS S/S	15595.83	3119.17	18715.00	19470.00	101
1.6CDTi 136PS auto	16695.83	3339.17	20035.00	20790.00	119
TECH LINE					
1.4i 100PS	13775.00	2755.00	16530.00	17285.00	127
1.0i 105PS Turbo S/S ecoFLEX	14358.33	2871.67	17230.00	17985.00	100
1.4i 125PS Turbo	14400.00	2880.00	17280.00	18035.00	127
1.4i 150PS Turbo S/S auto	15775.00	3155.00	18930.00	19685.00	125
Diesel					
1.6CDTi 110PS	15191.67	3038.33	18230.00	18985.00	96
1.6CDTi 110PS S/S ecoFLEX	15608.33	3121.67	18730.00	19485.00	89
1.6CDTi 136PS S/S	16179.17	3235.83	19415.00	20170.00	101
1.6CDTi 136PS auto	17279.17	3455.83	20735.00	21490.00	119
SRi VAUXHALL Star					
1.0i 105PS Turbo S/S ecoFLEX	15941.67	3188.33	19130.00	19885.00	103
1.4i 125PS Turbo	15983.33	3196.67	19180.00	19935.00	130
1.4i 150PS Turbo	16191.67	3238.33	19430.00	20185.00	130
1.4i 150PS Turbo S/S auto	17358.33	3471.67	20830.00	<b>21585.00</b>	128
1.6i 200PS Turbo S/S	17354.17	3470.83	20825.00	21725.00	142
Diesel					
1.6CDTi 110PS	16775.00	3355.00	20130.00	20885.00	99
1.6CDTi 110PS S/S ecoFLEX	17191.67	3438.33	20630.00		92
1.6CDTi 136PS S/S	17762.50	3552.50	21315.00	<b>22070.00</b>	104
1.6CDTi 136PS auto	18862.50	3772.50	22635.00	23390.00	122
1.6CDTi 160PS BiTurbo S/S	18275.00	3655.00	21930.00	22685.00	112

Model Sports Tourer	Price (£)	VAT (£)	Total (£)	On-the-road RRP (£)	l CO <sub>2</sub> (g/km)*
SRI NAV VAUXHALL Star					
1.0i 105PS Turbo S/S ecoFLEX	16525.00	3305.00	19830.00	20585.00	103
1.4i 125PS Turbo	16566.67	3313.33	19880.00	20635.00	130
1.4i 150PS Turbo	16775.00	3355.00	20130.00		130
1.4i 150PS Turbo S/S auto	17941.67	3588.33	21530.00		128
1.6i 200PS Turbo S/S	17937.50	3587.50	21525.00	22425.00	142
Diesel					
1.6CDTi 110PS	17358.33	3471.67	20830.00		99
1.6CDTi 110PS S/S ecoFLEX	17775.00	3555.00	21330.00		92
1.6CDTi 136PS S/S	18345.83	3669.17	22015.00		104
1.6CDTi 136PS auto	19445.83	3889.17	23335.00		122
1.6CDTi 160PS BiTurbo S/S	18858.33	3771.67	22630.00	23385.00	112
ELITE VAUXHALL (1) Star					
1.0i 105PS Turbo S/S ecoFLEX	16541.67	3308.33	19850.00	20605.00	103
1.4i 125PS Turbo	16583.33	3316.67	19900.00	20655.00	130
1.4i 150PS Turbo	16791.67	3358.33	20150.00	20905.00	130
1.4i 150PS Turbo S/S auto	17958.33	3591.67	21550.00		128
1.6i 200PS Turbo S/S	17954.17	3590.83	21545.00	22445.00	142
Diesel					
1.6CDTi 110PS	17375.00	3475.00	20850.00		99
1.6CDTi 110PS S/S ecoFLEX	17791.67	3558.33	21350.00		92
1.6CDTi 136PS S/S	18362.50	3672.50	22035.00		104
1.6CDTi 136PS auto	19462.50	3892.50	23355.00		122
1.6CDTi 160PS BiTurbo S/S	18875.00	3775.00	22650.00	23405.00	112
ELITE NAV VAUXHALL Star					
1.0i 105PS Turbo S/S ecoFLEX	17125.00	3425.00	20550.00	21305.00	103
1.4i 125PS Turbo	17166.67	3433.33	20600.00	21355.00	130
1.4i 150PS Turbo	17375.00	3475.00	20850.00		130
1.4i 150PS Turbo S/S auto	18541.67	3708.33	22250.00		128
1.6i 200PS Turbo S/S	18537.50	3707.50	22245.00	23145.00	142
Diesel					
1.6CDTi 110PS	17958.33	3591.67	21550.00		99
1.6CDTi 110PS S/S ecoFLEX	18375.00	3675.00	22050.00		92
1.6CDTi 136PS S/S	18945.83	3789.17	22735.00		104
1.6CDTi 136PS auto	20045.83	4009.17	24055.00		122
1.6CDTi 160PS BiTurbo S/S	19458.33	3891.67	23350.00	24105.00	112

Please note: On-the-road recommended retail prices (RRP) include number plates and delivery to Retailer of £700.00 (inc. £116.67 VAT), 12 months' Vehicle Excise Duty and new vehicle first registration fee of £55.00. Excludes fuel and insurance. S/S = Start/Stop.

# SAFETY

# Driver/passenger airbags

- Driver's airbag Front passenger's airbag Two front seat side-impact airbags
- Full-size curtain airbags for driver and front and outer rear seat passengers

# Seating

- Height-adjustable front seat head restraints Three height adjustable rear seat head restraints
- Anti-submarining ramps in all seats Prevents occupants sliding underneath the lap belt during a collision

## Seatbelts

• Height adjustable front inertia-reel lap and diagonal seatbelts • Three inertia-reel lap and diagonal rear seatbelts • Front and outer rear seatbelt pretensioner system - Pretensioners tighten the seatbelt in the event of an accident limiting forward movement • Front and outer rear seatbelt force limiters – Reduces potential upper body injuries during a frontal impact • Front and rear 'seatbelt unfastened' audible warning and warning light

## Child safety

• Deactivation switch for front passenger seat front airbag – Permits the safe use of a child seat in the front passenger seat • ISOFIX child seat mountings incorporating top tether anchor points located on outer rear seats (does not include child seat) - Allows ISOFIX child safety seats to be securely fixed into the car. The ISOFIX mounting system reduces forward movement in an accident and makes the child seat easier to install • Child-proof locks on rear doors

## Driver/passenger safety

- Energy-absorbing steering column Pedal release system Reduces potential injury to the driver's legs and feet during a severe frontal impact • Laminated windscreen • Side-impact protection beams • Reinforced passenger safety cell • Deformation zones front and rear
- Burst-proof door locks and anti-jam door design

# Pedestrian safety

- Bonnet/headlight/wiper structure Designed to reduce pedestrian head and upper body injuries
- Upper and lower bumper design Reduces upper and lower leg injuries

 $O^1$ 

O<sub>1,2</sub>

 $O^1$ 

# Stability

• Electronic Stability Programme (ESP) – Works in conjunction with the vehicle's electronic braking and engine systems to keep the car stable in many different situations. ESP monitors many different inputs to determine when the car starts to lose traction, it can then immediately respond by varying the brake pressure between up to three wheels and adjust the engine output to help correct the loss of traction and improve stability. ESP functions include: • Cornering brake control • Straight line stability control • Rollover mitigation • Drag torque control - Maintain stability on slippery roads when lifting off the accelerator or changing gear

## **Braking**

- Anti-lock Braking System (ABS) Prevents the vehicle's wheels from locking up under heavy braking by momentarily reducing brake pressure at the appropriate wheel, ensuring that you can maintain control of the steering • Additional braking features - The same electronic systems used in the ABS and ESP also deliver exceptional braking performance • Emergency brake assist – When emergency braking is detected the vehicle automatically applies the maximum possible braking assistance • Fading brake support - Compensates for the effects of brake fade • Electronic brakeforce distribution - Automatically apportions the optimum braking force to each wheel
- Adaptive brake lights Automatically warns other road users of heavy braking Hill start assist -Briefly maintains rear brake pressure to stop the vehicle rolling back on an incline • Hazard warning lights

# Tyre pressure

• Tyre pressure monitoring system

# **SECURITY**

# Remote control ultrasonic security alarm system

- Remote control (operates in conjunction with central locking) Ultrasonic interior sensors Tilt sensor
- Thatcham approved
- = Standard equipment. Q = Optional at extra cost.
- Fiergy 12.50 V Price (£) Total (£) `&` exc. VAT inc. VAT Standard security features • 'Key left in ignition' audible warning • Electronically protected audio equipment • Engine deadlock immobiliser • Visible Vehicle Identification Number (VIN) • Locking wheel bolts for alloy wheels • Freewheeling door locks Remote control central locking • Operates on doors, tailgate and fuel filler flap • Deadlocking • Central locking activation switch on facia • One folding key/one static key each with integral remote control function

250.00

208.33

# ew Astra Price/Specification Guid

# **NEW ASTRA** FEATURES/OPTIONS

Seering  Sees ensible electrically assisted power steering  Cruise control with speed limiter:  The cruise control feature enables you to maintain a constant speed – making it ideal for economical motorway driving. The speed limiter function can be set to ensure that you do not exceed the speed limit and can be easily overridden if required.  Steering wheel mounted controls  Electric parking brake  Cantre console switch in lieu of handbrake lever • Premium centre console featuring adjustable armrest  Driving Assistance Pack One  A wide range of class -leading driver assistance and safety features are controlled by the front camera system  Forward collision oler with automatic city emergency braking:  In crutino, incurranstances and  At speeds above Smph worns when approaching another vehicle too quickly. At speeds above Smph and up to 53mph the system provides additional braking support help the driver brake more quickly and effectively in an emergency situation. At speeds above Smph and up to 53mph the system provides additional braking support help the driver brake more quickly and effectively in an emergency situation. At speeds above Smph and up to 53mph the system provides additional braking support to 19 may be supported to the vinds cream and shown in the instrument cluster • Audible warning • Additional braking support  • Incurration increases how miting additional through the process of the system was supported by the driver warning with the analysis. It is driver has not actively steered or signaled, the lane departure warning with than easist:  If the driver has not actively steered or signaled, the lane departure warning system warns when the cor moves outside of lane markings at speeds above 5mph than the active in front – helping you maintain a safe distance.  • Timings are shown in the driver information centre  • Lone departure warning with than easist:  If the driver has not actively steered or signaled, the lane departure warning with than the active information addition additionally provides	DRIVER ASSISTANCE	Des.	15 /2 /3 /3 /3 /3 /3 /3 /3 /3 /3 /3 /3 /3 /3	Ener	\$ \\\ \ \ \ \ \ \ \ \ \ \ \ \ \ \ \ \ \	Elire	Price (£) exc. VAT	Total (£) inc. VAT
The cruise control feature enables you to maintain a constant speed - making it ideal for economical motorwy driving. The speed limiter function can be set to ensure that you do not exceed the speed limit and can be easily overridden if required.  Steering wheel mounted controls  Private Carbonseles which in lieu of handbrake lever • Premium centre console featuring adjustable armrest  Private Carbonseles which in lieu of handbrake lever • Premium centre console featuring adjustable armrest  Private Carbonseles which in lieu of handbrake lever • Premium centre console featuring adjustable armrest  Private Carbonseles which in lieu of handbrake lever • Premium centre console featuring adjustable armrest  Private Carbonseles which in lieu of handbrake lever • Premium centre console featuring adjustable armrest  Private Carbonseles which in lieu of handbrake lever • Premium centre console featuring adjustable armrest  Private Carbonseles Carbo	· ·	•	•	•	•	•		
• Čentre console switch in lieu of handbrake lever • Premium centre console featuring adjustable armrest  Driving Assistance Pack One  A wide range of class-leading driver assistance and safety features are controlled by the front comera system  Forward collision alert with automatic city emergency braking: In certain circumstances and: At speeds above 5mph warms when approaching another vehicle too quickly. At speeds above 5mph and up to 53mph the system provides additional braking support to help the driver the system automatically slows the vehicle with emergency braking.  • Visual warnings – projected onto windscreen and shown in the instrument cluster • Audible warning • Additional braking support  • Low speed collision militigation braking  Traffic sign recognition:  Detects and then displays speed limits, reducing uncertainty and the risk of speeding.  • Recognises different road signs, including temporary speed restrictions • Displays reminder in the driver information centre  Indicates how many seconds you are behind the vehicle in front – helping you maintain a safe distance.  • Timings are shown in the driver information centre  Lane departure warning with lane assist: If the driver has not actively steered or signalled, the lane departure warning system warns when the car moves outside of lane markings at speeds above 35mph. The lane keep assist function additionally provides gentle steering correction to help drivers keep in their lane if no active inputs are made.  • Warning light in instrument cluster • Audible warning • Steering wheel 'nudge' warning • Facia on/off switch  • Both systems switch to standby when in road works or when road markings are confused  Please note: Design, Tech Line and Energy models are upgraded to include • Twin front reading lights with illuminated switches  • Twin rear reading lights with illuminated switches • Ambient LED facia/centre console downlighter  • Driver's and fron passenger's illuminated vaniny mirror several valuation lighting control with tunnel detectio	The cruise control feature enables you to maintain a constant speed – making it ideal for economical motorway driving. The speed limiter function can be set to ensure that you do not exceed the speed limit and can be easily overridden if required.	•	•	•	•	•		
A wide range of class-leading driver assistance and safety features are controlled by the front camera system Forward collision alert with automatic city emergency braking: In certain circumstances and: At speeds above 5mph warns when approaching another vehicle to quickly. At speeds above 5mph and up to 53mph the system provides additional braking support to help the driver brake more quickly and effectively in an emergency situation. At speeds above 5mph and up to 37mph if no avoiding action is taken by the driver. the system automatically slows the vehicle with emergency braking.  • Visual warnings – projected onto windscreen and shown in the instrument cluster • Audible warning • Additional braking support • Low speed collision miligation braking.  Traffic sign recognition: Detects and then displays speed limits, reducing uncertainty and the risk of speeding. • Recognises different road signs, including temporary speed restrictions • Displays reminder in the driver information centre  Following distance indicator: Indicates how many seconds you are behind the vehicle in front – helping you maintain a safe distance.  • Timings are shown in the driver information centre  Lane departure warning with lane assist: If the driver has not actively steered or signalled, the lane departure warning system warns when the car moves outside of lane markings at speeds above 5mph. The lane keep assist function additionally provides gentle steering correction to help drivers keep in their lane if no active inputs are made.  • Warning light in instrument cluster • Audible warning • Steering wheel ruadge warning • Facia on/off switch  • Both systems swich to standby when in road works or when road markings are confused  Please note: Design. Tech Line and Energy models are upgraded to include • Twin front reading lights with illuminated switches  • Twin rear reading lights with illuminated switches • Ambient LED facia/centre console downlighter  • Driver's and front passenger's illuminated vanity mirror with flip-up covers • A	·				0	•	187.50	225.00
Audible warning • Distance warning graphic shown in driver information display	A wide range of class-leading driver assistance and safety features are controlled by the front camera system  Forward collision alert with automatic city emergency braking: In certain circumstances and:  At speeds above 5mph warns when approaching another vehicle too quickly. At speeds above 5mph and up to 53mph the system provides additional braking support to help the driver brake more quickly and effectively in an emergency situation. At speeds above 5mph and up to 37mph if no avoiding action is taken by the driver, the system automatically slows the vehicle with emergency braking.  • Visual warnings – projected onto windscreen and shown in the instrument cluster • Audible warning • Additional braking support  • Low speed collision mitigation braking  Traffic sign recognition:  Detects and then displays speed limits, reducing uncertainty and the risk of speeding.  • Recognises different road signs, including temporary speed restrictions • Displays reminder in the driver information centre  Following distance indicator:  Indicates how many seconds you are behind the vehicle in front – helping you maintain a safe distance.  • Timings are shown in the driver information centre  Lane departure warning with lane assist:  If the driver has not actively steered or signalled, the lane departure warning system warns when the car moves outside of lane markings at speeds above 35mph. The lane keep assist function additionally provides gentle steering correction to help drivers keep in their lane if no active inputs are made.  • Warning light in instrument cluster • Audible warning • Steering wheel 'nudge' warning • Facia on/off switch  • Both systems switch to standby when in road works or when road markings are confused  Please note: Design, Tech Line and Energy models are upgraded to include • Twin front reading lights with illuminated switches  • Twin rear reading lights with illuminated switches • Ambient LED facia/centre console downlighter  • Driver's and front passenger's illuminated vanity mirrors with flip-up						470.83	795.00 565.00 450.00

● = Standard equipment. O = Optional at extra cost.

DRIVER ASSISTANCE	0	16 /2 / 2 / 2 / 2 / 2 / 2 / 2 / 2 / 2 / 2		Ellie	Price exc. \	
Parking Pack (includes front and rear parking distance sensors)						
Intelligent ultrasonic sensors form part of the solution for today's crowded roads and car parks – delivering exceptional assistance both when parking and protecting you on the open road.						
Advanced park assist:						
Advanced park assist not only detects suitable parking spaces but also expertly steers into them for you.						
All you have to do is to drive forward or reverse. The system works with both parallel and bay parking.						
<ul> <li>Ultrasonic side sensors with four-metre range</li> <li>Ultrasonic front and rear parking sensors with a two-metre range</li> </ul>						
<ul> <li>Fully automated steering</li> <li>Detailed forward/reverse instructions are shown in the instrument cluster</li> </ul>						
Side blind spot alert:						
Side blind spot alert helps prevent potential collisions with other vehicles 'hidden' in the vehicle's side blind spots. If a vehicle enters one of			0	0	495.	83 <b>595.00</b>
the blind spots a warning light illuminates in the relevant door mirror.						
<ul> <li>Ultrasonic side sensors with three-metre range</li> <li>LED warning light in door mirrors</li> </ul>						
<ul> <li>Audible warning is sounded if the indicators are used and the system has detected another vehicle</li> </ul>						
Automatic folding door mirrors fitted as standard						
Rear-view camera:						
The rear-view camera gives a clear view of the area behind your car and helps place the car perfectly, without needing to						
strain your neck.						
<ul> <li>Activated when reverse gear selected</li> <li>Camera view appears in infotainment screen</li> </ul>						
<ul> <li>Rear bumper and one-metre grid lines shown as reference points</li> </ul>						

# **DRIVER INFORMATION**

III JUI WIII CII CUI CUI	Ins	trum	enta	tion
--------------------------	-----	------	------	------

• Speedometer • Rev counter • Digital fuel gauge with low fuel level warning light • Digital water temperature
gauge with warning light • Shift-up/down indication light - Indicates when to change gear for optimum fuel economy

# Driver information display (centrally located in instrument cluster)

- Monochrome display (upgraded to colour when Navi 900 specified) Displays trip computer data Total mileage
- Service-due indicator Oil life Tyre pressure monitoring system

# Multi-function trip computer (displayed on driver information display)

- Trip mileage Vehicle range based on remaining fuel Average speed Average fuel economy
- Instantaneous fuel economy Driving time

# Central facia display (format dependent on infotainment unit)

- Audio information Digital clock with automatic RDS time adjustment Outside air temperature with ice warning function Additional features dependent on infotainment unit (see infotainment for details)
- = Standard equipment. = Optional at extra cost.

INTERIOR STYLING		16. 10. 10. 17. 17. 17. 17. 17. 17. 17. 17. 17. 17	Energ.		Ellie	Price (£) exc. VAT	Total (£) inc. VAT
Design interior décor  Steering wheel: • Three-spoke design • Satin chrome-effect bezel  Facia and door trim: • Black facia with Antelao Sand trim inserts • Black door panels with black Atlantis cloth inserts  • Antelao Sand trim inserts on front doors • Chrome-effect interior door handles  Seat trim: • Talino fabric seat trim inserts • Plain black fabric side bolsters and surrounds	•						
Tech Line/Energy interior décor  Steering wheel: • Three-spoke design • Leather-covered with accent stitching • Satin chrome-effect bezel  Facia and door trim: • Black facia with Antelao Sand trim inserts • Black door panels with black Atlantis cloth inserts • Antelao Sand trim inserts on front doors • Chrome-effect interior door handles  Seat trim: • Talino fabric seat trim inserts • Plain black fabric side bolsters and surrounds		•	•				
SRi interior décor  Steering wheel: • Three-spoke design • Leather-covered with accent stitching • Satin chrome-effect bezel  Facia and door trim: • Black facia with Piano black trim inserts • Silver air vent surrounds • Black door panels with black  Atlantis cloth inserts • Piano black trim inserts on front doors • Chrome-effect interior door handles  Seat trim: • Formula fabric seat trim inserts • Plain black fabric side bolsters and surrounds  Headlining: • Black roof lining				•			
Elite interior décor with Siena perforated leather seat trim  Steering wheel: • Three-spoke design • Leather-covered with accent stitching • Satin chrome-effect bezel  Facia and door trim: • Black facia with Piano black trim inserts • Silver air vent surrounds • Black door panels with black  Leather-effect inserts • Piano black trim inserts on front doors • Chrome-effect interior door handles  Seat trim: • Black Siena leather seat trim inserts • Black leather-effect side bolsters and surrounds  Front door sill covers: • Alloy-effect					•		
Elite interior décor with Athena cloth seat trim (featuring comfort front seats in lieu of ergonomic sports front seats)  Steering wheel: • Three-spoke design • Leather-covered with accent stitching • Satin chrome-effect bezel  Facia and door trim: • Black facia with Coronado brown trim inserts • Silver air vent surrounds  • Black door panels with light neutral cloth inserts • Coronado brown trim inserts on front doors  • Chrome-effect interior door handles  Seat trim: • Athena cloth seat trim inserts • Leather-effect side bolsters  Front door sill covers: • Alloy-effect					N/C	No-cos	st option

<sup>● =</sup> Standard equipment. ○ = Optional at extra cost. N/C = No-cost option.

UDIO, COMMUNICATION AND NAVIGATION		Desin.	78.5	Energy			Price (£) exc. VAT	Total (f
0 IntelliLink touch-screen infotainment system		<u>,                                      </u>						
For use with MP3 players, USB memory sticks, mobile phones and smartphone apps								
Onboard features:	_							
<ul> <li>7-inch colour touch-screen</li> <li>DAB digital radio/AM/FM stereo radio with 36 station presets</li> <li>RDS with Traffic Programme</li> </ul>								
Media connections:								
<ul> <li>USB connection with iPod control</li> <li>Aux-in socket</li> <li>Bluetooth® A2DP audio streaming (Advanced Audio Distribution Profile)</li> </ul>		•		•	•	•		
Mobile phone portal:	—							
Bluetooth® connectivity • Handsfree calls via steering wheel controls • Vehicle microphone								
Phone book access – Contacts/last calls/missed calls etc. are mirrored on IntelliLink's display and are easily navigated using								
the touch-screen (features dependent on mobile phone)								
Smartphone interface:	_							
Apple CarPlay    Android Auto								
ri 900 IntelliLink touch-screen navigation and infotainment system								
For use with MP3 players, USB memory sticks, mobile phones and smartphone apps								
Onboard features:								
• 8-inch colour touch-screen • DAB digital radio/AM/FM stereo radio with 36 station presets • RDS with Traffic Programme								
• 60 configurable favourites including contacts, addresses, playlists, radio stations and voice recognition • Six premium speakers								
Navigation features:								
Satellite navigation system    3D street level mapping    European coverage								
Media connections:				0			583.33	700.0
USB connection with iPod control    Aux-in socket						_	363.33	700.
Bluetooth® A2DP audio streaming (Advanced Audio Distribution Profile)								
Mobile phone portal:								
<ul> <li>Bluetooth® connectivity</li> <li>◆ Handsfree calls via steering wheel controls</li> <li>◆ Vehicle microphone</li> </ul>								
• Phone book access – Contacts/last calls/missed calls etc. are mirrored on IntelliLink's display and are easily navigated using								
the touch-screen (features dependent on mobile phone)								
Smartphone interface:								
Apple CarPlay								
CD drive (only available in conjunction with Navi 900 IntelliLink)			0	0	0	0	104.17	125.0
r speakers (front)		•		•				
speakers (four front, two rear)			•		•	•		
ering wheel mounted audio controls				•				
n USB power sockets for rear seat passengers								

<sup>● =</sup> Standard equipment. O = Optional at extra cost. ▲ = Standard on Nav models, see pricing page for details.

AUDIO, COMMUNICATION AND NAVIGATION	98.	\$ 25.5 20.5	e Ener		Eilie	Price (£) exc. VAT	Total (£) inc. VAT
Vauxhall OnStar*  Once only the preserve of premium brands, our people friendly personal connectivity and service assistant is now available across the Vauxhall car range.  Vauxhall OnStar is a new, one-of-a-kind system that gives you in-car access to a host of innovations at the touch of a button. 24/7, 365 days a year you are connected to a qualified advisor – not to a machine.  In the event of a crash, OnStar even automatically calls for help. Vauxhall OnStar also transforms your Vauxhall into a Wi-Fi Hotspot and turns your smartphone into a remote control for your car.  Find out more about the full range of OnStar services at www.vauxhall.co.uk/onstar.html  Vauxhall OnStar – Your personal connectivity and service assistant.  *Includes 12 months of OnStar services and Wi-Fi from date of first registration. A second year of OnStar services, including roadside assistance, but excluding Wi-Fi is available for £79. Destination download feature only operates on models fitted with Navi 900 IntelliLink satellite navigation system. Theft alert feature only operates on models fitted with security alarm system.	0	0	0	•	•	329.17	395.00
HEATING AND VENTILATION							
<ul> <li>Air conditioning</li> <li>Air recirculation facility</li> <li>Cabin particulate filter – Removes dust, airborne particles and pollen</li> <li>Multi-speed fan</li> <li>Illuminated controls</li> <li>Rear floor heating ducts</li> </ul>	•	•	•	•			
Dual zone control – allowing different, temperature settings for driver and front passenger     Advanced predictive logic control system using sun and humidity sensors     Partial air recirculation – Faster warm up/cool down • Cabin particulate filter – Removes dust, airborne particles and pollen     Automatic air direction and fan speed with manual override • LCD temperature display • Illuminated controls     Rear floor heating ducts				0	•	329.17	395.00
Additional features  • Four adjustable facia vents • Windscreen demist vents • Side window demist vents  • Heated rear screen with timed cut-off	•	•	•	•	•		
Winter Pack  • Heated leather-covered steering wheel • Heated front seats			•	0		287.50	345.00
Elite Winter Pack  • Heated leather-covered steering wheel • Heated front seats  • Heated outer rear seats					•		

● = Standard equipment. ○ = Optional at extra cost.

# lew Astra Price/Specification 6

# **NEW ASTRA** FEATURES/OPTIONS

		_ /		_ /			
SEATING AND COMFORT	Ogsi,	1 2 1 1 1 1 1 1 1 1 1 1 1 1 1 1 1 1 1 1	Ener		Ellie	Price (£) exc. VAT	Total (£) inc. VAT
Reach and rake adjustable steering	•	•	•	•			
Comfort front seats  Driver's seat (eight way adjustable): • Height (up/down) • Reach (fore/aft) • Backrest recline (upright/incline)  • Head restraint (up/down)  Front passenger's seat (six way adjustable): • Reach (fore/aft) • Backrest (upright/recline) • Head restraint (up/down)	•	•	•				
Sports-style front seats  Driver's seat (eight way adjustable): • Height (up/down) • Reach (fore/aft) • Backrest recline (upright/incline)  • Head restraint (up/down)  Front passenger's seat (six way adjustable): • Reach (fore/aft) • Backrest (upright/recline) • Head restraint (up/down)				•			
Ergonomic driver's sport style seat (AGR-approved*) with sports-style front passenger seat featuring Formula cloth  Driver's seat (16-way adjustable): • Height (up/down) • Reach (fore/aft) • Tilt (fore/aft) • Backrest (upright/recline)  • Seat cushion extension (fore/aft) • Lumbar adjustment (four-way electrical) • Head restraint (up/down)  Front passenger's seat (six way adjustable):  • Reach (fore/aft) • Backrest (upright/recline) • Head restraint (up/down)	0	0		0		208.33	250.00
Ergonomic sports-style front seats (AGR-approved*) featuring Siena Leather  **Driver's and front passenger's seat (16-way adjustable): • Height (up/down) • Reach (fore/aft) • Tilt (fore/aft) • Backrest (upright/recline)  • Seat cushion extension (fore/aft) • Lumbar adjustment (four-way electrical) • Head restraint (up/down)					•		
Heated front and outer rear seats					•		
Power front driver's seat 4  Driver's seat additional features: • Massage function via three air cushions • Active ventilation backrest/seat cushion • Electrically operated adjustment with seat memory function • Pneumatically adjustable backrest side bolsters  Front passenger's seat additional feature: • Active ventilation backrest/seat cushion					0	412.50	495.00
Comfort front seats featuring two-tone Athena cloth/Morrocana seat trim  • Athena cloth front and rear seats (available in Light Neutral) • Heated and leather-covered steering wheel  • Heated front and outer rear seats  Driver's seat (eight way adjustable): • Height (up/down) • Reach (fore/aft) • Backrest (upright/recline) • Head restraint (up/down)  Front passenger's seat (six way adjustable): • Reach (fore/aft) • Backrest (upright/recline) • Head restraint (up/down)					N/C	No-co	st option
Rear seating  • Three person layout • Three height-adjustable and removable head restraints • ISOFIX child seat mountings incorporating top tether anchor points located on outer rear seats (does not include child seat) – Allows ISOFIX child safety seats to be securely fixed into the car. The ISOFIX mounting system reduces forward movement in an accident and makes the child seat easier to install • Child-proof locks on rear doors	•	•	•	•	•		
• 60/40 split-folding rear seat back	•	•	•	•			
• 40/20/40 split-folding rear seat back • FlexFold rear seats with remote electrical release (Sports Tourer only)					●4		

<sup>• =</sup> Standard equipment. O = Optional at extra cost. N/C = No-cost option. \*AGR (The Campaign for Healthier Backs) is an independent centre of excellence for ergonomics, based in Germany.

<sup>4 =</sup> Not available in conjunction with Athena cloth/Morrocana seat trim.

		_ /		` /			
INTERIOR CONVENIENCE	80	F 25.5	o   1		File /	Price (£) exc. VAT	Total (£) inc. VAT
Keyless entry and start  • Two transmitter fobs • Engine Start/Stop button • Electric parking brake • Back-up key				0	0	329.17	395.00
<ul> <li>Convenience features</li> <li>Front 12-volt electrical accessory socket</li> <li>Dipping rear-view mirror</li> </ul>	•	•	•	•	•		
Luggage compartment 12-volt electrical accessory socket (Sports Tourer)	•	•		•	•		
Driver's and front passenger's illuminated vanity mirrors with flip-up cover				•	•		
Automatically dimming anti-dazzle rear-view mirror				•	•		
Adjustable front centre armrest with storage facility		•		•	•		
PowerFlex bar	0	0	0	0	•	37.50	45.00
Smartphone holder (only available in conjunction with optional PowerFlex bar, cable supplied is compatible with selected Android phones only)	0	0	0	0	0	33.33	40.00
Air Wellness fragrance diffuser (only available in conjunction with optional PowerFlex bar)	0	0	0	0	0	33.33	40.00
Twin USB power sockets for rear seat passengers					•		

# INTERIOR LIGHTING

Standard lighting  • Central front courtesy light • Central rear courtesy light • Fade up/fade down	•	•	•	•	•
<ul> <li>Premium lighting</li> <li>Twin front reading lights with illuminated switches</li> <li>Twin rear reading lights with illuminated switches</li> <li>Ambient LED facia/centre console downlighter</li> <li>Driver's and front passenger's illuminated vanity mirrors with flip-up covers</li> </ul>				•	•
Ambient LED lighting in front doors					•

# INTERIOR STORAGE

Interior storage							
• Storage box on driver's side lower facia • Glovebox with lid • Front door pockets	•	•	•	•	•		
• Two drinks holders in centre console • Rear door pockets							
Storage pockets on front seat backs				•	•		
Fixing points for vertical load-restraining net (Sports Tourer only)	0	0		0	0	45.83	55.00
Vertical load-restraining net (Sports Tourer only) – requires fixing points for vertical load-restraining net	0	0		0	0	104.17	125.00
Luggage area  • Luggage compartment cover (Hatchback only)  • Luggage compartment retractable cover (Sports Tourer)  • Illuminated load area  • Fully carpeted load area  • Interior tailgate handle  • Four load restraint lashing eyes  • Twin gas-assisted tailgate struts	•	•	•	•	•		
FlexOrganiser® Pack (Sports Tourer only)  • FlexOrganiser® rails • 3D storage net • Side net pocket • Four side rail hooks	0	0		0	0	79.17	95.00

<sup>● =</sup> Standard equipment. ○ = Optional at extra cost.

EXTERIOR LIGHTING	Desi:	15. 15. 15. 15. 15. 15. 15. 15. 15. 15.	Ener.		Elifo	Price (£ exc. VA			
Standard lighting features  • LED daytime running lights • Automatic lighting control • Halogen projector headlights • LED side repeat indicators  • Lights-on audible warning • Manual headlight beam levelling • High-level LED centre rear brake light • Rear fog light  • Reversing light • Hazard warning lights • Door-to-door illumination	•	•	•	•	•				
Automatic lighting control with tunnel detection				•	•				
Front fog lights				•	•				
IntelliLux LED Matrix headlights IntelliLux LED Matrix headlights work with the forward camera system to provide outstanding lighting performance and enhanced safety.  Each headlight features a matrix of eight individual LED lights. These lights replace the main beam function and supplement the dipped beam function. Each LED illuminates a separate part of the road ahead meaning that by automatically switching lights on and off, illumination is varied to suit traffic and road conditions.  The IntelliLux system calculates which LED lights are activated and deactivated using additional data such as ambient light conditions, vehicle speed, steering angle and when the indicators are used. For example, when the front camera system detects an oncoming vehicle, the individual LED lights that would dazzle the oncoming driver are automatically switched off and then switched back on once the vehicle has passed. All other areas remain fully illuminated. Studies shown that the enhanced roadside illumination of IntelliLux LED Matrix headlights gives the driver an extra 1.5 seconds of reaction time at 50mph.  • Dipped beam: halogen projector headlights • Main beam and dynamic lighting: 16 electronically controlled LED lights (eight per headlight) • Front camera system • Intelligent main beam control • Automatic headlight levelling • LED tail lights  Every type of driving environment has been considered:  Urban light: With street lighting and speeds up to 34mph, the system automatically enhances the dipped beam function.						0	0	829.17 1300.0	995.00 1560.00
Highway light: The system recognises when the car is on a dual carriageway or motorway. At higher speeds the light distribution on the right is reduced to minimise glare from the crash barriers.  Country light: As speeds increase, so does the lighting's performance.  Static Cornering light: At lower speeds corners and bends are illuminated to match steering inputs.  Parking light: When reversing, additional side-facing lights are activated in the headlights.  Energy saving mode: On Start/Stop models, the IntelliLux LED Matrix system goes into energy saving mode when the engine is automatically stopped.									
LED tail lights (standard with IntelliLux LED Matrix headlights)				0	0	162.50	195.00		

● = Standard equipment. ○ = Optional at extra cost.

EXTERIOR CONVENIENCE	Desir.	1 1 1 1 1 1 1 1 1 1 1 1 1 1 1 1 1 1 1	Energia	* / * * * * * * * * * * * * * * * * * *	Elife	Price (£) exc. VAT	Total (£) inc. VAT
Windscreen wipers		/~~	/ <b>~</b>	( )		ext. VAI	IIIC. VAI
• Two-speed windscreen wipers with variable intermittent wipe • Intermittent rear window wash/wipe	•	•	•	•			
Rain-sensitive windscreen wipers				•	•		
Door mirrors  • Twin electrically adjustable/heated door mirrors  • Manually folding door mirrors	•	•	•	•			
Electrically folding door mirrors					•		
Windows  • Electrically operated front and rear windows with safety autoreverse and one-touch facility  • Heated rear window	•	•	•	•	•		
Power tilt and slide sunroof  Please note: Design, Tech Line and Energy models are upgraded to include:  • Twin front reading lights with illuminated switches • Driver's and front passenger's illuminated vanity mirrors with flip-up covers  • Twin rear reading lights with illuminated switches	0	0	0	O <sup>5</sup>	0	416.67	500.00
Roof rails (Sport Tourer)  • Black	•	•					
• Silver-effect				•	•		
Power tailgate with under bumper release sensor (Sports Tourer only)6				0	0	291.67	350.00
Towing Pack <sup>7</sup> • Detachable tow bar • Trailer stability programme integrated into ESP system	0	0	0	0	0	437.50	525.00
EXTERIOR STYLING							
Body styling  • Chrome-effect front grille bar • Chrome-effect headlight detail • Body-colour door handles • Body-colour door mirrors • Chrome-effect upper window trim • Body-colour rear roof spoiler	•	•	•	•	•		
Matt black B-pillars    Gloss black C-pillars	•	•	•				
Gloss black B-pillars    Gloss black C-pillars				•	•		
Windows  • Solar heat-absorbing windscreen • Tinted windows	•	•	•	•	•		
Dark-tinted rear windows				0	0	229.17	275.00
Paint finishes  • Solid paint	•	•	•	•	•		
Brilliant paint	0	0	0	0	0	229.17	275.00
Two-coat metallic or pearlescent paint	0	0	0	0	0	454.17	545.00

<sup>● =</sup> Standard equipment. ○ = Optional at extra cost.

<sup>5 =</sup> Changes headliner from black to titanium. 6 = Only available in conjunction with optional keyless entry and start. 7 = Not available on 1.4i 150PS Turbo automatic models.

WHEELS AND TYRES	Desin	# 25.57 12.57	Filer.	\$ \\ \tag{\tag{\tag{\tag{\tag{\tag{\tag{	Ellie	Price (£) exc. VAT	Total (£) inc. VAT
Steel emergency spare wheel (in lieu of emergency tyre inflation kit)8	0	0	0	0	0	79.17	95.00
16-inch alloy wheels (not available until late Summer 2016)  • 205/55 R 16 tyres  • Emergency tyre inflation kit (in lieu of spare wheel)	•	•					
16-inch structure wheels • 205/55 R 16 tyres • Emergency tyre inflation kit (in lieu of spare wheel)	N/C	N/C				No-cos	t option
17-inch 10-spoke alloy wheels  • 225/45 R 17 tyres  • Emergency tyre inflation kit (in lieu of spare wheel)	0	0	•			329.17	395.00
17-inch five twin-spoke alloy wheels • 225/45 R 17 tyres • Emergency tyre inflation kit (in lieu of spare wheel)				•			

● = Standard equipment. ○ = Optional at extra cost. N/C = No-cost option.

8 = Loadspace capacity is reduced.

WHEELS AND TYRES	Dessin.	15 July 19 19 19 19 19 19 19 19 19 19 19 19 19	Energi	**************************************	Ellie	Price (£) exc. VAT	Total (£) inc. VAT
17-inch multi-spoke alloy wheels • 225/45 R 17 tyres • Emergency tyre inflation kit (in lieu of spare wheel)					•		
18-inch bi-colour alloy wheels  • 225/40 R 18 tyres  • Emergency tyre inflation kit (in lieu of spare wheel)  • Not available with 1.4i 100PS, 1.0i Turbo 105PS or 1.6CDTi 110PS ecoFLEX engines				0	0	329.17	395.00

● = Standard equipment. ○ = Optional at extra cost.

# **TYRE RATING**

Turo cizo	Fuel efficiency	Wet grip	Extern	al noise
Tyre size	group	performance	Measured (dB)	Group
205/55 R 16	B-C	A-C	70-71	<b>(C-)</b> )
225/45 R 17	С	A-B	71	<b>(</b> (C+)))
225/40 R 18	E	В	70	<b>(C·)</b> )

Tyre rating according to EU Regulation 1222/2009

# **NEW ASTRA SPECIFICATIONS**

# **PETROL ENGINES**

	1.0i 105PS Turbo with Start/Stop	1.4i 100PS ECOTEC	1.4i 125PS Turbo
Capacity	999cc	1399cc	1399cc
Maximum power	105PS (77kW) @ 5500rpm	100PS (74kW) @ 6000rpm	125PS (92kW) @ 4000-5600rpm
Maximum torque	170Nm (125 lb.ft.) @ 1800-4250rpm	130Nm (95 lb.ft.) @ 4300rpm	245Nm (180 lb.ft.) @ 2000-3500rpm
Configuration	3 cylinders, 4 valves per cylinder, double overhead camshafts	4 cylinders, 4 valves per cylinder, double overhead camshafts	4 cylinders, 4 valves per cylinder, double overhead camshafts
Fuel/induction system	Water-cooled turbocharger with intercooler. Variable Valve Timing (VVT). Central direct fuel injection	Naturally aspirated Variable Valve Timing (VVT), Multi-point sequential fuel injection	Water-cooled turbocharger with intercooler. Variable Valve Timing (VVT). Central direct fuel injection
Emission compliance	Euro 6	Euro 6	Euro 6
Service interval	20,000 miles or 1 year (whichever occurs sooner)	20,000 miles or 1 year (whichever occurs sooner)	20,000 miles or 1 year (whichever occurs sooner)

	1.4i 150PS Turbo with and without Start/Stop	1.6i 200PS Turbo with Start/Stop
Capacity	1399сс	1598cc
Maximum power	150PS (110kW) @ 5000-5600rpm	200PS (147kW) @ 4700-5500rpm
Maximum torque	245Nm (180 lb.ft.) @ 2000-4000rpm	300Nm (221 lb.ft.) @ 1700-4700rpm
Configuration	4 cylinders, 4 valves per cylinder, double overhead camshafts	4 cylinders, 4 valves per cylinder, double overhead camshafts
Fuel/induction system	Water-cooled turbocharger with intercooler. Variable Valve Timing (VVT). Central direct fuel injection	Water-cooled turbocharger with intercooler. Variable Valve Timing (VVT). Central direct fuel injection
Emission compliance	Euro 6	Euro 6
Service interval	20,000 miles or 1 year (whichever occurs sooner)	20,000 miles or 1 year (whichever occurs sooner)

# **DIESEL ENGINES**

	1.6CDTi 110PS Turbo diesel with and without Start/Stop	1.6CDTi 136PS Turbo diesel with and without Start/Stop	1.6CDTi 160PS BiTurbo with Start/Stop
Capacity	1598cc	1598cc	1598cc
Maximum power	110PS (81kW) @ 3500rpm	136PS (100kW) @ 3500-4000rpm	160PS (118kW) @ 4000rpm
Maximum torque	300Nm (221 lb.ft.) @ 1750-2000rpm	320Nm (236 lb.ft.) @ 2000-2250rpm	350Nm (258 lb.ft.) @ 1500-2250rpm
Configuration	4 cylinders, 4 valves per cylinder, double overhead camshafts	4 cylinders, 4 valves per cylinder, double overhead camshafts	4 cylinders, 4 valves per cylinder, double overhead camshafts
Fuel/induction system	Turbocharger with intercooler. Common rail fuel injection	Variable geometry turbocharger with intercooler. Common rail fuel injection	Two stage turbocharger with intercooler. Common rail fuel injection
Emission compliance	Euro 6 with Diesel Particulate Filter	Euro 6 with Diesel Particulate Filter	Euro 6 with Diesel Particulate Filter
Service interval	20,000 miles or 1 year (whichever occurs sooner)	20,000 miles or 1 year (whichever occurs sooner)	20,000 miles or 1 year (whichever occurs sooner)

# New Astra Price/Specification Gui

# **NEW ASTRA SPECIFICATIONS**

# HATCHBACK PERFORMANCE, FUEL ECONOMY AND EMISSIONS

	Wheel		rmance irer's figures) Acceleration	m	Fuel economy npg (litres/100km Extra-	n)#	CO <sub>2</sub>	Vahisla E	xcise Duty*	Benefit in kind company car taxation rates
	size (inches)	speed (mph)	0-60mph (sec)	Urban driving	urban driving	Combined figure	emissions g/km#	First year rate	Standard rate	– 2015/16 tax year
Manual										
1.4i 100PS	16	115	12.6	38.7 (7.3)	67.3 (4.2)	52.3 (5.4)	124	£0.00	£110.00	19%
	17/18	115	12.6	37.7 (7.5)	64.2 (4.4)	51.4 (5.5)	128	£0.00	£110.00	20%
1.0i 105PS Turbo Start/Stop ecoFLEX	16	124	10.5	55.4 (5.1)	74.3 (3.8)	65.7 (4.3)	99	£0.00	£0.00	14%
	17	124	10.5	54.3 (5.2)	72.4 (3.9)	64.2 (4.4)	102	£0.00	£20.00	15%
1.4i 125PS Turbo	16	127	8.6	39.8 (7.1)	64.2 (4.4)	52.3 (5.4)	124	£0.00	£110.00	19%
	17	127	8.6	38.7 (7.3)	62.8 (4.5)	51.4 (5.5)	128	£0.00	£110.00	20%
1.4i 150PS Turbo	17/18	134	7.8	38.7 (7.3)	62.8 (4.5)	51.4 (5.5)	128	£0.00	£110.00	20%
1.6i 200PS Turbo Start/Stop	17/18	146	6.6	35.3 (8.0)	56.5 (5.0)	46.3 (6.1)	141	£145.00	£145.00	23%
1.6CDTi 110PS	16	121	10.3	67.3 (4.2)	85.6 (3.3)	78.5 (3.6)	95	£0.00	£0.00	17%
	17/18	121	10.3	67.3 (4.2)	85.6 (3.3)	76.3 (3.7)	97	£0.00	£0.00	17%
1.6CDTi 110PS Start/Stop ecoFLEX	16	124	10.2	74.3 (3.8)	91.1 (3.1)	85.6 (3.3)	88	£0.00	£0.00	16%
	17/18	124	10.2	72.4 (3.9)	88.3 (3.2)	83.1 (3.4)	91	£0.00	£0.00	16%
1.6CDTi 136PS Start/Stop	16	127	9.0	64.2 (4.4)	83.1 (3.4)	74.3 (3.8)	99	£0.00	£0.00	17%
	17/18	127	9.0	61.4 (4.6)	80.7 (3.5)	72.4 (3.9)	103	£0.00	£20.00	18%
1.6CDTi 160PS BiTurbo Start/Stop	17/18	137	8.1	54.3 (5.2)	78.5 (3.6)	67.3 (4.2)	111	£0.00	£30.00	20%
Easytronic										
1.0i 105PS Turbo Start/Stop ecoFLEX	16	124	11.9	56.5 (5.0)	78.5 (3.6)	68.9 (4.1)	96	£0.00	£0.00	14%
	17	124	11.9	54.3 (5.2)	74.3 (3.8)	65.7 (4.3)	99	£0.00	£0.00	14%
Automatic										
1.4i 150PS Turbo Start/Stop	16	130	8.4	39.8 (7.1)	64.2 (4.4)	52.3 (5.4)	124	£0.00	£110.00	19%
	17/18	130	8.4	39.2 (7.2)	62.8 (4.5)	51.4 (5.5)	127	£0.00	£110.00	20%
1.6CDTi 136PS	16	127	9.1	51.4 (5.5)	76.3 (3.7)	64.2 (4.4)	115	£0.00	£30.00	21%
	17/18	127	9.1	49.6 (5.7)	74.3 (3.8)	62.8 (4.5)	119	£0.00	£30.00	21%

<sup>\* =</sup> Correct at time of publication

<sup># =</sup> Official Government Test Environmental Data. Official EU-regulated test data is provided for comparison purposes and actual performance will depend on driving style, road conditions and other non-technical factors.

# New Astra Price/Specification Gui

# **NEW ASTRA SPECIFICATIONS**

# SPORTS TOURER PERFORMANCE, FUEL ECONOMY AND EMISSIONS

	Wheel		rmance rer's figures) Acceleration	m	Fuel economy pg (litres/100km Extra-	n)#	CO <sub>2</sub>	Vehicle F	xcise Duty*	Benefit in kind company car taxation rates
	size (inches)	speed (mph)	0-60mph (sec)	Urban driving	urban driving	Combined figure	emissions g/km#	First year rate	Standard rate	- 2015/16 tax year
Manual										
1.4i 100PS	16	115	13.1	37.7 (7.5)	65.7 (4.3)	51.4 (5.5)	127	£0.00	£110.00	20%
	17/18	115	13.1	36.2 (7.8)	62.8 (4.5)	49.6 (5.7)	131	£130.00	£130.00	21%
1.0i 105PS Turbo Start/Stop ecoFLEX	16	121	11.0	54.3 (5.2)	72.4 (3.9)	65.7 (4.3)	100	£0.00	£0.00	15%
	17	121	11.0	53.3 (5.3)	70.6 (4.0)	62.8 (4.5)	103	£0.00	£20.00	15%
1.4i 125PS Turbo	16	127	9.0	39.2 (7.2)	62.8 (4.5)	51.4 (5.5)	127	£0.00	£110.00	20%
	17/18	127	9.0	38.2 (7.4)	61.4 (4.6)	50.4 (5.6)	130	£0.00	£110.00	21%
1.4i 150PS Turbo	17/18	134	8.2	38.2 (7.4)	61.4 (4.6)	50.4 (5.6)	130	£0.00	£110.00	21%
1.6i 200PS Turbo Start/Stop	17/18	146	7.2	35.3 (8.0)	55.4 (5.1)	45.6 (6.2)	142	£145.00	£145.00	23%
1.6CDTi 110PS	16	121	10.7	67.3 (4.2)	85.6 (3.3)	78.5 (3.6)	96	£0.00	£0.00	17%
	17/18	121	10.7	64.2 (4.4)	83.1 (3.4)	74.3 (3.8)	99	£0.00	£0.00	17%
1.6CDTi 110PS Start/Stop ecoFLEX	16	121	10.6	74.3 (3.8)	91.1 (3.1)	83.1 (3.4)	89	£0.00	£0.00	16%
	17/18	121	10.6	72.4 (3.9)	88.3 (3.2)	80.7 (3.5)	92	£0.00	£0.00	16%
1.6CDTi 136PS Start/Stop	16	127	9.5	62.8 (4.5)	83.1 (3.4)	74.3 (3.8)	101	£0.00	£20.00	18%
	17/18	127	9.5	60.1 (4.7)	80.7 (3.5)	72.4 (3.9)	104	£0.00	£20.00	18%
1.6CDTi 160PS BiTurbo Start/Stop	17/18	137	8.4	54.3 (5.2)	76.3 (3.7)	67.3 (4.2)	112	£0.00	£30.00	20%
Easytronic										
1.0i 105PS Turbo Start/Stop ecoFLEX	16	124	12.1	55.4 (5.1)	76.3 (3.7)	67.3 (4.2)	97	£0.00	£0.00	14%
	17	124	12.1	54.3 (5.2)	74.3 (3.8)	65.7 (4.3)	100	£0.00	£0.00	15%
Automatic										
1.4i 150PS Turbo Start/Stop	16	130	8.8	39.8 (7.1)	64.2 (4.4)	52.3 (5.4)	125	£0.00	£110.00	20%
	17/18	130	8.8	38.7 (7.3)	62.8 (4.5)	50.4 (5.6)	128	£0.00	£110.00	20%
1.6CDTi 136PS	16	124	9.5	49.6 (5.7)	74.3 (3.8)	62.8 (4.5)	119	£0.00	£30.00	21%
	17/18	124	9.5	48.7 (5.8)	72.4 (3.9)	61.4 (4.6)	122	£0.00	£110.00	22%

<sup>\* =</sup> Correct at time of publication

<sup># =</sup> Official Government Test Environmental Data. Official EU-regulated test data is provided for comparison purposes and actual performance will depend on driving style, road conditions and other non-technical factors.

# **New Astra Price/Specification Guid**

# **NEW ASTRA SPECIFICATIONS**

# **TRANSMISSION**

# Five-speed manual gearbox

Standard on: 1.4i 100PS/1.0i 105PS

# Six-speed manual gearbox

Petrol engines: 1.4i 125/150PS/1.6i 200PS models Diesel engines: 1.6CDTi 110/136PS/1.6CDTi 160PS BiTurbo models

# Five-speed Easytronic transmission

The five-speed Easytronic 3.0 transmission is optional on 1.0i Turbo 105PS engines. Easytronic is a five-speed manual gearbox with no clutch pedal. In manual mode you simply push the lever forward or back to shift gears up or down, whilst in automatic mode Easytronic takes control. A new electrohydraulic actuator operates the clutch for faster and smoother gear changes plus increased economy through computer optimised gear changes.

# Six-speed automatic transmission with ActiveSelect® function

A six-speed automatic transmission is optional on 1.4i 150PS and 1.6CDTi 136PS models. On the road, a wide selection of shift patterns is adapted to the style and habits of the driver, anticipating when maximum acceleration or maximum efficiency is required. The electronic control will also adapt to the prevailing road conditions, reducing gear shifting when climbing or descending and using engine braking assistance during down changes. The ActiveSelect® manual mode allows the gear lever to be used like a sequential manual gearbox you simply push the lever forward or back to change up or down the gears. The driver also benefits from a 'neutral' gear disengagement at idle, which reduces vibration and contributes to improved fuel consumption.

# **WEIGHTS AND TOWING DATA** kg

	Gross vehicle weight		Maximum towing weights Trailer with brakes (without brakes)				
	Hatchback	Sports Tourer	Hatch	nback	Sports	Tourer	
			Factory-fit	Aftersales	Factory-fit	Aftersales	
1.4i 100PS	1760	1830	900 (600)	900 (600)	800 (610)	800 (610)	
1.0i 105PS Turbo Start/Stop ecoFLEX	1780	1850	1220 (610)	1220 (610)	1150 (620)	1150 (620)	
1.0i 105PS Turbo Start/Stop ecoFLEX Easytronic	1790	1855	1230 (610)	1230 (610)	1150 (620)	1150 (620)	
1.4i 125PS Turbo	1820	1890	1450 (620)	1450 (620)	1500 (640)	1403 (640)	
1.4i 150PS Turbo	1820	1890	1450 (620)	1450 (620)	1500 (640)	1403 (640)	
1.4i 150PS Turbo Start/Stop auto	1845	1915	N/A	N/A	N/A	N/A	
1.6i 200PS Turbo Start/Stop	1890	1960	1550 (650)	1550 (650)	1650 (680)	1500 (680)	
1.6CDTi 110PS	1865	1940	1450 (650)	1450 (650)	1450 (680)	1403 (680)	
1.6CDTi 110PS Start/Stop ecoFLEX	1850	1930	1300 (650)	1300 (650)	1350 (670)	1300 (670)	
1.6CDTi 136PS Start/Stop	1875	1950	1500 (650)	1500 (650)	1500 (680)	1403 (680)	
1.6CDTi 136PS auto	1900	1975	1500 (650)	1500 (650)	1500 (680)	1403 (680)	
1.6CDTi 160PS BiTurbo Start/Stop	1910	1985	1700 (680)	1550 (680)	1700 (700)	1500 (700)	

Gross vehicle weight is the total permissible weight of the vehicle including passengers and their luggage. The maximum roof rack loading should not exceed 75kg on hatchback models and tba on Sports Tourer models. The maximum towing weights are based on the ability of the car, with two occupants of 75kg each, to restart on a 12% gradient, which is approximately 1 in 8.3, at sea level. At altitudes above 1500 metres, the engine output may drop with a corresponding reduction in towing capability. Any extra weight, such as luggage or additional passengers, should be deducted from the maximum towing weight. With a trailer fully loaded, maximum noseweight should not exceed 75kg. Always fit Vauxhall towing attachments and accessories available from your Vauxhall Retailer. They are designed specifically for Vauxhall models and carry a 12-month guarantee. During trailer towing do not exceed a maximum speed of 60mph. This speed limit is also applicable in countries with higher permitted speeds for trailer-vehicle combinations. Pay attention to the local speed limits. For trailers with low driving stability and caravans the use of an oscillation damper is strongly recommended.

# **BRAKING AND STABILITY**

- Electronic Stability Programme (ESP)
- Cornering brake control
- Straight line stability control
- Rollover mitigation
- Drag torque control
- Hill start assist
- Anti-lock Braking System (ABS)
- Emergency brake assist
- Fading brake support
- Electronic brake force distribution
- Adaptive brake lights
- Hazard warning lights

### 1.0i 105PS/1.4i 100PS

Front ventilated discs: 276mm diameter Rear discs: 264mm diameter

# 1.4i 125/150PS

Front ventilated discs: 276mm diameter Rear discs: 264mm diameter

# 1.6i 200PS Turbo

Front ventilated discs: 300mm diameter
Rear discs: 264mm diameter

# 1.6CDTi 110PS ecoFLEX

Front ventilated discs: 276mm diameter

# Rear discs: 264mm diameter

1.6CDTi 110/136PS

Front ventilated discs: 300mm diameter

Rear discs: 264mm diameter

## 1.6CDTi 160PS BiTurbo

Front ventilated discs: 300mm diameter
Rear discs: 288mm diameter

# **STEERING**

- Power-assisted steering
- Turning circle (wall-to-wall):
- 11.05m (36.2ft.)

# SUSPENSION

**Front:** Independent. Lightweight MacPherson struts with gas-pressure dampers and coil springs. Antiroll bar.

**Rear:** Lightweight compound crank rear axle with one-piece, hollow cast trailing arms. Built-in antiroll bar. Progressive-rate double conical mini-block springs and gas-pressure dampers.

# **BODY**

Aerodynamic drag co-efficient: Hatchback – Cd 0.285 Sports Tourer – Cd tba

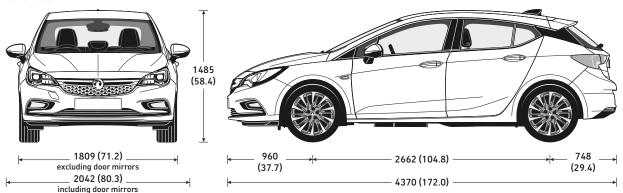
# **FUEL TANK CAPACITY**

48 litres (10.5 gallons)

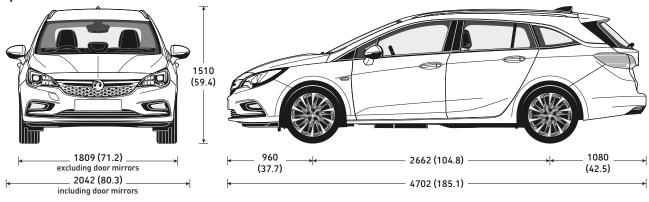
# **NEW ASTRA** SPECIFICATIONS

# **EXTERIOR DIMENSIONS** millimetres (inches)

# Hatchback



# **Sports Tourer**



# LOADSPACE DIMENSIONS mm (inches)

	Hatchback	Sports Tourer
Load floor length (rear seats folded)	1575 (62.0)	1705 (67.1)
Load floor length (behind rear seats)	828 (32.5)	1065 (41.9)
Load area width	1001 (39.4)	1050 (41.3)
Load area height	841 (33.1)	822 (32.3)
Tailgate aperture width (maximum)	1015 (39.9)	1032 (40.6)
Tailgate aperture height	600 (23.6)	747 (29.4)

# LOADSPACE CAPACITIES\* litres (cu.ft.)

	Hatchback	Sports Tourer
Rear seat up (under luggage compartment cover)	370 (13.0)	540 (19.0)
Rear seat down (measured to roof)	1210 (42.7)	1630 (57.5)

<sup>\* =</sup> Measured using the ECIE method. When an optional spare wheel is specified loadspace capacity is reduced due to a raised luggage compartment floor.

# New Astra Price/Specification Guid

# **NEW ASTRA** ACCESSORIES

To	otal (inc. VAT)
INFOTAINMENT	
iPod connection kit	
Connects2 i-Connect FM – FM modula	er £129.00
Jabra	
Jabra Drive in-car speakerphone	£49.00
Jabra Tour in-car speakerphone	£79.00
Jabra Freeway in-car speakerphone	£89.00
TomTom portable sat nav (includes	case)
TomTom Start 40	£119.00
TomTom Start 50	£139.00
TomTom GO 51	£169.00
TomTom GO 5100	£269.00
TomTom integrated sat nav	
TomTom Start 50	£249.00
TomTom GO 51	£279.00
TomTom GO 5100	£379.00
Multimedia	
Parrot Asteroid Mini	£399.00
Parrot Asteroid Tablet	£499.00

# Sat Nav updates<sup>1</sup>

Please consult your Retailer for latest map updates or visit www.vauxhall.co.uk/accessories.

Tota	al (inc. VAT)
CHILD SEATS <sup>2</sup>	
BABY-SAFE <sup>3</sup> – 0-13kg/birth to 15 month	ns £122.00
– ISOFIX base	£213.00
DUO ISOFIX <sup>3</sup> – 9-18kg/9 months to 4 ye	ears
with top tether kit	£325.00
KID <sup>3</sup> – 15-36kg or 4 to 12 years	£147.00

- $\mathbf{2}$  = Restrictions apply to the use of child seats, please consult your Vauxhall Retailer.
- 3 = Without transponder.

SAFETY	
Privacy shades – rear side windows	£77.00
Privacy shades – tailgate window	£69.00
Parking sensors	
– four fully flush front bumper mounted	sensors
– unpainted	£320.00
– painted	£350.00
– four fully flush rear bumper mounted s	sensors
– unpainted	£300.00
– painted	£330.00
Safety Pack – first aid kit, warning triang	le,
hi-visibility vest, Vauxhall bag	£33.00
First aid kit	£13.00
Warning triangle	£16.00
Fire extinguisher – 2kg	£71.00
Hi-visibility vest	£8.00
Temporary tyre inflation kit	£126.00
Tyre sealant	£61.00

FLEXCONNECT RANGE	
FlexConnect bracket	£19.00
FlexConnect table	£60.00
FlexConnect coat hanger	£47.00
FlexConnect iPad cradle (1-4)	£93.00
FlexConnect iPad mini cradle	£84.00
FlexConnect hook	£23.00
FlexConnect Samsung Galaxy cradle	£83.00
FlexConnect iPad Air cradle	£92.00

Т	otal (ir	nc. VAT)
PRACTICAL		
Spare bulb kit 4		£17.00
Premium spare bulb kit 4		£23.00
Jump leads		
<ul><li>petrol engines (16mm standard)</li></ul>		£43.00
- petrol/diesel engines (25mm heavy	/ duty)	£78.00
Stretch tow rope – 2 tonne		£31.00
Smoker pack		£40.00

4 = Excludes xenon headlight bulb for models with Adaptive Forward Lighting (AFL).

PROTECTION	
Rubber floor mats – set of four	£52.00
Velour floor mats – set of four	£54.00
Economy floor mats – set of four	£28.00
Cargo liner	£83.00
Cargo net – horizontal	£40.00
Storage net – front passenger seat	£33.00
Mudflaps – front and rear <sup>5</sup>	£110.00
Bumper load protection foil	£52.00

**5** = Not available with certain exterior styling products.

TOURING		
Roof base carrier	from	£197.00
Thule bike carrier <sup>6</sup>	fror	n £72.00
Thule ski carrier 6	from	£129.00
Thule surfboard carrier <sup>6</sup>	fror	n £94.00
Thule Ocean 80 hard roof box		
(340 litres)6		£220.00
Thule Pacific 200 hard roof box		
(460 litres)6	from	£320.00
Thule Ranger 90 soft roof box		
(340 litres) 6		£267.00
More available, please consult your Ret	ailer f	or details
Tow bar carrier system		
Thule tow bar Euroride 941		
two-bicycle carrier		£232.00
Thule tow bar Euroway		
two-bicycle carrier		£354.00
Thule tow bar Euroway		
three-bicycle carrier		£442.00
Thule tow bar extension for fourth bid	ycle	£109.00
Fixed tow bar <sup>7</sup>	from	£515.00

Total (inc. VAT)

from £567.00

6 = Must be used in conjunction with a base carrier.

Detachable tow bar7

7 = Available with 12N, 12N/12S or 13-pin electrics. Please consult your retail or for details.

VXR STYLING	
Door sill plates	£42.00
Illuminated door sill plates	£147.00

ALLOY WHEELS (set of four w	ith centre caps)8
17-inch 5 twin-spoke	£932.00
17-inch 10 V-spoke	£932.00
18-inch 10 double-spoke	£1374.00

8 = Different tyres and locking wheel bolts/nuts may be required at extra cost. Price excludes new tyres and locking wheel bolts/nuts, includes static wheel balancing.

# Please note:

Prices shown are a fully fitted and painted, where applicable and include VAT. Please check with your local Vauxhall Retailer for details. It is advisable to ensure your insurance policy is adequate to cover additional fitted accessories. Prices correct at time of publication.

<sup>1 =</sup> For use with optional factory-fit satellite navigation systems.

# **NEW ASTRA ADDITIONAL INFORMATION**

# **ON-THE-ROAD PRICES**

To eliminate uncertainty about hidden costs when buying a new car, Vauxhall publishes on-the-road recommended retail prices (RRP) and these are shown in the pricing tables within this price guide. These prices include the recommended cost of number plates and delivery to a Vauxhall Retailer of £700.00 (including £116.67 VAT), 12 months' Government Vehicle Excise Duty (see opposite for details) and the DVLA new vehicle first registration fee of £55.00\*.

Please note: The on-the-road recommended retail price (RRP) does not include fuel supplied by the Retailer, motor insurance or any other goods or services supplied by agreement between the Retailer and the customer.

# PRICE PROTECTION

Order a new Vauxhall for build in the current model year (as confirmed by your Retailer) for delivery no more than three months in advance and the price you are quoted is the price you pay. This is irrespective of any subsequent price rises between placing your order and delivery of your new car, but you must take delivery as soon as the car is available. General Motors UK Limited is not liable for price adjustments caused by Government changes in the rate of VAT (currently 20%), Vehicle Excise Duty, DVLA new vehicle first registration fee or by any other applicable legislation or regulations.

# **VEHICLE EXCISE DUTY**

The amount of Vehicle Excise Duty (road fund licence) payable on new cars varies depending on the level of carbon dioxide ( $CO_2$ ) emissions produced by the vehicle.  $CO_2$  emissions are measured in grammes (g) per kilometre (km) travelled and divided into 13 charging bands shown in the table below.

From 1 April 2010 the Government introduced a new 'first year rate' of Vehicle Excise Duty payable on all new cars. In subsequent years the amount of Vehicle Excise Duty payable will revert to the standard rate

# Vehicle Excise Duty\*

	CO <sub>2</sub> emissions (g/km)	First year rate	Standard rate
Band A	up to 100	£0.00	£0.00
Band B	101-110	£0.00	£20.00
Band C	111-120	£0.00	£30.00
Band D	121-130	£0.00	£110.00
Band E	131-140	£130.00	£130.00
Band F	141-150	£145.00	£145.00
Band G	151-165	£180.00	£180.00
Band H	166-175	£295.00	£205.00
Band I	176-185	£350.00	£225.00
Band J	186-200	£490.00	£265.00
Band K	201-225	£640.00	£290.00
Band L	226-255	£870.00	£490.00
Band M	over 255	£1100.00	£505.00

<sup>\* =</sup> Correct at time of issue.

# E10 FUEL

E10 fuel is cleared for use in all petrol-engined Vauxhall vehicles excluding models with the 2.2 litre direct injection petrol engine (code Z22YH) used in Vectra, Signum and Zafira models. Owners of these vehicles should continue to use regular unleaded or premium unleaded petrol.

# PROTECTING THE ENVIRONMENT

Vauxhall's commitment to the environment is demonstrated by our products' many environmental awards. For even more information on Vauxhall's efforts to achieve an environmentally sustainable future, and how to dispose of your end-of-life vehicle, see www.vauxhall.co.uk/recycling

# **VAUXHALL ASSISTANCE**

Vauxhall Assistance is provided automatically with every new Vauxhall for 12 months from first registration and covers everything from accident assistance, roadside recovery and 'at home' service to flat tyres. With Vauxhall Assistance help is literally just a free\*\* phone call away, 24 hours a day, 365 days a year!

\*\* = Mobile phone users will be charged at their standard tariff.

## VAUXHALL LEASING

As Vauxhall's own contract hire and fleet management operation, Vauxhall Leasing provides a one-stop-shop for competitive car and van leasing solutions – for business users and private individuals. Working with the Vauxhall Retailer network, we combine the support of a national contract with the convenience of a local contact.

For further information, please see your local Vauxhall Retailer or call us on **0870 737 2557**. Alternatively, you can visit our website at www.vauxhall-leasing.co.uk

# IN THE EVENT OF AN ACCIDENT...

Vauxhall Accident Management helps keep you mobile following an accident. Benefits include vehicle recovery, Vauxhall-approved repairs and contacting your insurer. For more details, visit vauxhall.co.uk/AccidentManagement

# **VAUXHALL SERVICE PLAN**

Vauxhall Retailers offer a great service for owners of all Vauxhall cars. Value for money, regular offers and free check-ups, combined with the peace of mind that comes from using Vauxhall-trained technicians and genuine parts, help keep your car in peak condition at all times.

# FOR MORE PRODUCT INFORMATION

For a brochure on any Vauxhall model (up to a maximum of three per caller) or location of your nearest Vauxhall Retailer please call 0345 600 1500. Alternatively, details can be found on our website at www.vauxhall.co.uk

# VAUXHALL INSURANCE WITH ADDED REASSURANCE

Comprehensive cover - Summary of benefits\*

- Competitive premiums
- Repairs by a Vauxhall-trained technician
- Genuine Vauxhall parts, guaranteed for three years when we repair your car within our Approved Repairer Network
- Free courtesy car as standard when using an Approved Repairer\*\*
- 24 hour claims helpline
- Personal Accident benefit
- Cover for audio equipment
- Windscreen cover

# Call for a quote on 0844 463 2670†

\*The benefits listed above are for comprehensive cover only. For details of Third Party, Fire and Theft cover, please call our sales team. \*\*Should your car need repairing following an accident we provide a courtesy car (subject to availability) for the duration of the repair. Only genuine Vauxhall parts are used. Terms and conditions apply. † Calls may be recorded. Vauxhall Motor Insurance is underwritten by Aqeas Insurance Limited.

Every effort has been made to ensure that the contents of this document were accurate and up-to-date at the time of publication – 1 March 2016. The invoice price, including delivery to Retailer, factory-fitted options, accessories fitted by the Retailer and number plates, is subject to VAT. The right is reserved to alter specifications and prices, and withdraw products from sale, without notice. Please note that Vauxhall Retailers are not the agents of General Motors UK Limited t/a Vauxhall and are not authorised to bind General Motors UK Limited by any specific or implied undertaking or representation. It is advisable to ensure that your motor insurance policy provides adequate cover for additional fitted options and accessories. All rights reserved. No part of this publication may be reproduced in any form or by any means, without the prior written permission of General Motors LIK Limited

