

# Combo Life

Including Combo-e Range

**Contents** To find the information you want use the links below to navigate around the guide:

Choose Your Trim Level	Interior Style and Comfort	Dimensions and Capacities
Range Highlights	Exterior Colours	Accessories
Models	Wheels and Tyres	Company Car Information
Prices	Engines and Technical Data	Further Information
Features/Options	Performance, Economy and Emissions	
Infotainment	Specifications	

# **Choose Your Trim Level**

# Edition



First up in the range is the Combo Life Edition, which is packed with plenty of practical features as standard. Choose from 5- or 7-seats.

# SE



The Combo-e Life SE is fully-electric that's heavy on features but light on your pocket. It's available with a choice of two lengths and 5- or 7-seats

SE models even come in your choice of lengths with either petrol automatic or diesel models.

# **Elite**



Combo Life Elite completes the range, with a little more exterior style and extra comfort features. Again, you can choose from 5- or 7-seats.

# Combo Life Range Highlights

### **Edition**

### Standard features include:

- Radio
- 5-inch mono display
- AM/FM/DAB digital radio
- Bluetooth®
- Front and rear USB connection
- Six speakers
- 3.5-inch colour instrument display
- 60/40 split-folding rear seat back
- Air conditioning
- Steering wheel mounted audio controls
- Height-adjustable driver's seat
- Chrome-effect interior door handles
- Luggage compartment cover
- Electrically adjustable/heated door mirrors
- Electrically operated front and rear windows
- Nearside and offside sliding side-access door with opening windows
- Daytime running lights
- Tailgate with heated rear window and wiper
- Body-colour front and rear bumpers
- Side-protection mouldings
- Emergency tyre inflation kit
- Front fog lights
- Body-colour exterior door handles and side-access door rail covers
- Rear parking distance sensors

- Automatic emergency braking with pedestrian detection
- Electronic stability programme with traction control
- Forward collision alert
- Lane departure warning with lane keep assist
- Automatic lighting control
- · Cruise control with speed limiter
- Speed sign recognition
- Six airbags
- Driver drowsiness system
- Tyre pressure monitoring system

### **Edition XL 7-seat**

### XL 7-seat models additionally feature:

- Two individual split-folding and removable third-row seats
- Sliding facility for third-row seats

### Combo-e Life SE/SE

### **Features over Edition models:**

- Multimedia system
- 8-inch colour touchscreen
- Apple CarPlay/Android Auto™
- Smartphone projection
- 10-inch colour instrument display
- Chrome-effect instrument rings
- Leather-covered steering wheel
- Fold-flat front passenger seat with armrest
- Front-seat back pockets
- Two foldable tables with cupholders
- Body-colour door mirrors
- Body-colour side-protection mouldings
- 16-inch alloy wheels
- Rain-sensitive windscreen wipers
- High beam assist
- Electrically foldable door mirrors
- Dark-tinted rear windows
- Panoramic rear-view camera
- LED daytime running lights
- Opening tailgate window
- Vauxhall Connect (electric models only)
- Keyless entry (petrol automatic models only)

### Combo-e Life SE/SE 7-seat

### **Elite**

### **Features over SE models:**

- Multimedia Navi Pro system
- Satellite navigation
- Dual-zone electronic climate control
- 35/30/35 split-folding second-row seats with fold-flat facility
- Alloy-effect protective front skid plate
- Roof rails
- Onyx black door mirrors
- Luggage restraint net

### Elite 7-seat

# Combo-e Life SE



### **SE** OTR from £29,610\*

### Infotainment:

- Multimedia system
- 8-inch colour touchscreen
- DAB digital radio
- Bluetooth®
- Apple CarPlay/Android Auto™
- Front and rear USB connection
- Six speakers
- Vauxhall Connect

### Interior convenience/styling:

- 10-inch colour instrument display
- Height-adjustable driver's seat
- Air conditioning
- Steering wheel mounted audio controls
- 60/40 split-folding rear seat back
- Chrome-effect interior door handles
- Luggage compartment cover
- Chrome-effect instrument rings
- Leather-covered steering wheel
- Fold-flat front passenger seat with armrest
- Front-seat back pockets
- Two foldable tables with cupholders
- Electronic parking brake

### **Exterior convenience/styling:**

- Nearside and offside sliding side-access door with opening windows
- Tailgate with opening heated rear window and wiper
- Body-colour front and rear bumpers
- Body-colour side protection mouldings
- Body-colour door handles and side-access door rail covers
- Body-colour door mirrors
- Front fog lights
- 16-inch alloy wheels
- Emergency tyre inflation kit

- Electrically adjustable/foldable/ heated door mirrors
- Sight and Light Pack
- Rain-sensitive windscreen wipers
- High beam assist
- Electrically operated front and rear windows
- Dark-tinted rear windows
- Panoramic rear-view camera
- LED daytime running lights

### **Safety/security:**

- Rear parking distance sensors
- Automatic emergency braking with pedestrian detection
- Electronic stability programme with traction control
- Anti-lock braking system
- Forward collision alert
- Emergency brake assist
- Lane departure warning with lane keep assist
- Automatic lighting control
- Cruise control with speed limiter
- Speed sign recognition
- Six airbags
- Driver drowsiness system
- Tyre pressure monitoring system

### SE 7-seat OTR from £30,110\*

### 7-seat models additionally feature:

- Two individual split-folding and removable third-row seats
- Sliding facility for third-row seats (XL models only)

VX\_COM\_e\_31978

# Combo Life Edition



### Edition

### **OTR from £23,505**

### Infotainment:

- Radio
- 5-inch mono display
- AM/FM/DAB digital radio
- Bluetooth®
- Front and rear USB connection
- Six speakers

### Interior convenience/styling:

- 3.5-inch colour instrument display
- Height-adjustable driver's seat
- Air conditioning
- Steering wheel mounted audio controls
- 60/40 split-folding rear seat back
- Chrome-effect interior door handles
- Luggage compartment cover

### **Exterior convenience/styling:**

- Electrically operated front and rear windows
- Nearside and offside sliding side-access door with opening windows
- Daytime running lights
- Tailgate with heated rear window and wiper
- Body-colour front and rear bumpers
- Body-colour door handles and side-access door rail covers
- Front fog lights
- Side-protection mouldings
- 16-inch steel wheels
- Full-diameter wheel covers
- Emergency tyre inflation kit
- Electrically adjustable/heated door mirrors

### **Safety/security:**

- Rear parking distance sensors
- Automatic emergency braking with pedestrian detection
- Electronic stability programme with traction control
- Anti-lock braking system
- Forward collision alert
- Emergency brake assist
- Lane departure warning with lane keep assist
- Automatic lighting control
- Cruise control with speed limiter
- Speed sign recognition
- Six airbags
- Driver drowsiness system
- Tyre pressure monitoring system

# Edition XL 7-seat

OTR from £25,105

### XL 7-seat models additionally feature:

- Two individual split-folding and removable third-row seats
- Sliding facility for third-row seats

# Combo Life SE



**SE OTR from £24,905** 

### **Infotainment:**

- Multimedia system
- 8-inch colour touchscreen
- DAB digital radio Bluetooth®
- Apple CarPlay/Android Auto™
- Front and rear USB connection
- Six speakers

### Interior convenience/styling:

- 10-inch colour instrument display
- Height-adjustable driver's seat
- Air conditioning
- Steering wheel mounted audio controls
- 60/40 split-folding rear seat back
- Chrome-effect interior door handles
- Luggage compartment cover
- Chrome-effect instrument rings
- Leather-covered steering wheel (heated on manual models)
- Fold-flat front passenger seat with armrest
- Front-seat back pockets
- Two foldable tables with cupholders
- Electronic parking brake (manual models only)

### **Exterior convenience/styling:**

- Nearside and offside sliding side-access door with opening windows
- Tailgate with opening heated window and wash/wipe facility
- Body-colour front and rear bumpers
- Body-colour door handles and side-access door rail covers
- Body-colour door mirrors
- Body-colour side-protection mouldings
- Front fog lights
- 16-inch alloy wheels
- Emergency tyre inflation kit

- Sight and Light Pack
- Rain-sensitive windscreen wipers
- High beam assist
- Electrically operated front and rear windows
- Electrically adjustable/foldable/heated door mirrors
- Dark-tinted rear windows
- Panoramic rear-view camera
- LED daytime running lights

### **Safety/security:**

- Rear parking distance sensors
- Automatic emergency braking with pedestrian detection
- Electronic stability programme with traction control
- Anti-lock braking system
- Forward collision alert
- Emergency brake assist
- Lane departure warning with lane keep assist
- Automatic lighting control
- Cruise control with speed limiter
- Speed sign recognition
- Six airbags
- Driver drowsiness system
- Tyre pressure monitoring system
- Keyless entry (automatic models only)

### **SE 7-seat OTR from £25,740**

### 7-seat models additionally feature:

- Two individual split-folding and removable third-row seats
- Sliding facility for third-row seats (XL models only)

# Combo Life Elite



### **Elite**

### **OTR from £28,315**

### Infotainment:

- Multimedia Navi Pro system
- Satellite navigation
- 8-inch colour touchscreen
- DAB digital radio Bluetooth®
- Apple CarPlay/Android Auto™
- Front and rear USB connection
- Six speakers

### Interior convenience/styling:

- 10-inch colour instrument display
- Height-adjustable driver's seat
- Dual-zone electronic climate control
- Steering wheel mounted audio controls
- Chrome-effect interior door handles
- Luggage compartment cover
- Chrome-effect instrument rings
- Leather-covered steering wheel
- Fold-flat front passenger seat with armrest
- Front-seat back pockets
- Two foldable tables with cupholders
- 35/30/35 split-folding second-row seats with fold-flat facility

### **Exterior convenience/styling:**

- Nearside and offside sliding side-access door with opening windows
- Tailgate with opening heated window and wash/wipe facility
- Body-colour front and rear bumpers
- Body-colour door handles and side-access door rail covers
- Body-colour side-protection mouldings
- Front fog lights
- 16-inch alloy wheels
- Emergency tyre inflation kit
- Onyx black door mirrors

- Sight and Light Pack
- Rain-sensitive windscreen wipers
- High beam assist
- Electrically operated front and rear windows
- Electrically adjustable/foldable/heated door mirrors
- Dark-tinted rear windows
- LED daytime running lights
- Alloy-effect protective front skid plate
- Panoramic rear-view camera

### Safety/security:

- Rear parking distance sensors
- Automatic emergency braking with pedestrian detection
- Electronic stability programme with traction control
- Anti-lock braking system
- Forward collision alert
- Emergency brake assist
- Lane departure warning with lane keep assist
- Automatic lighting control
- Cruise control with speed limiter
- Speed sign recognition
- Six airbags
- Driver drowsiness system
- Tyre pressure monitoring system
- Keyless entry

### Elite 7-seat

### **OTR from £28,815**

### 7-seat models additionally feature:

• Two individual split-folding and removable third-row seats

# Combo-e Life Prices

	Pack Code	Orderable Option Code	Price (£)	VAT (£)	Total (£)	On-the-road RRP before PiCG (£)	On-the-road RRP after PiCG (£)	Financial Year 2021/22 BiK 20% (£)	WLTP Combined CO <sub>2</sub> (g/km) - pack code	Insurance groups
SE (5-seat)										
100kW (136PS) auto – 50kWh battery	DS26 9EQ1	XIAK	25,295.83	5,059.17	30,355.00	31,110.00	29,610.00	5.17	0	tba
SE (7-seat)										
100kW (136PS) auto – 50kWh battery	DS26 9EQ2	XIAK	25,712.50	5,142.50	30,855.00	31,610.00	30,110.00	5.25	0	tba
SE XL (7-seat)										
100kW (136PS) auto – 50kWh battery	DS26 9EQ2	XIAL	25,795.83	5,159.17	30,955.00	31,710.00	30,210.00	5.27	0	tba

### WLTP figures are based on a configured vehicle as per pack code for UK with no options fitted as at 23 November 2021.

#The Combo-e Life is a battery electric vehicle requiring mains electricity for charging. Range data given has been determined according to WLTP test procedure methodology. The figures shown are intended for comparability purposes only and should only be compared to other cars tested to the same technical standard. The range you achieve under real world driving conditions will depend upon a number of factors, including but not limited to: the accessories fitted (pre and post registration); charging frequency; personal driving style; vehicle load and route characteristics; variations in weather; heating/air conditioning; pre-conditioning and battery condition. For more information, contact your local Vauxhall Retailer.

Please note: On-the-road recommended retail prices (RRP) include number plates and delivery to Retailer of £700.00 (inc. £116.67 VAT), 12 months' Vehicle Excise Duty and new vehicle first registration fee of £55.00. Excludes fuel and insurance. Company Car Benefit in Kind (BiK) rates are monthly based on the standard paint price. Price has been calculated using manufacturer estimates and includes a £1,500.00 OZEV grant not available in the Isle of Man). New Combo-e Life is expected to be a qualifying model for this grant subject to acceptance by OZEV. Please check with your Retailer for latest status. The grant is a government incentive and is subject to withdrawal prior to delivery of your vehicle. Retailers may be required to place a deposit when placing your order with your supplying Retailer. In the event of a price change, deposit refunds will be governed by your supplying Retailer.

New Combo-e Life is not covered by our Price Protection Guarantee. See 'Further Information' page for details.

# **Combo Life Prices**

	Pack Code	Orderable Option Code	Fuel Type	Price (£)	VAT (£)	Total (£)	On-the-road RRP (£)	Financial Year 2021/22 BiK 20% (£)	WLTP Combined CO <sub>2</sub> (g/km) <sup>#</sup> – pack code	Insurance groups
Edition	·									
1.2 (110PS) Turbo	DL26 EQ61	XIAK	Petrol	18,775.00	3,755.00	22,530.00	23,505.00	127.75	145*	tba
1.5 (100PS) Turbo D	DL26 HT61	XIAK	Diesel	18,941.66	3,788.34	22,730.00	23,705.00	121.05	135*	tba
Edition XL (7-seat)										
1.2 (110PS) Turbo	DL26 EQ62	XIAL	Petrol	20,108.33	4,021.67	24,130.00	25,105.00	136.55	146*	tba
SE										
1.2 (130PS) Turbo auto	DP26 EF81	XIAK	Petrol	22,433.33	4,486.67	26,920.00	28,230.00	156.50	153*	tba
1.5 (100PS) Turbo D	DP26 HT61	XIAK	Diesel	19,941.66	3,988.34	23,930.00	24,905.00	127.25	137*	tba
1.5 (130PS) Turbo D auto**	DP26 HF81	XIAK	Diesel	22,416.66	4,483.34	26,900.00	27,875.00	142.58	137*	tba
SE (7-seat)										
1.5 (100PS) Turbo D	DP26 HT62	XIAK	Diesel	20,637.50	4,127.50	24,765.00	25,740.00	135.80	140*	tba
1.5 (130PS) Turbo D auto**	DP26 HF82	XIAK	Diesel	22,833.33	4,566.67	27,400.00	28,375.00	149.85	140*	tba
SE XL (7-seat)										
1.2 (130PS) Turbo auto	DP26 EF82	XIAL	Petrol	23,583.33	4,716.67	28,300.00	29,610.00	169.15	157*	tba
1.5 (100PS) Turbo D	DP26 HT62	XIAL	Diesel	21,275.00	4,255.00	25,530.00	26,505.00	135.52	138*	tba
1.5 (130PS) Turbo D auto**	DP26 HF82	XIAL	Diesel	23,470.83	4,694.17	28,165.00	29,140.00	149.13	138*	tba
Elite										
1.5 (130PS) Turbo D auto**	DN26 HF81	XIAK	Diesel	22,783.33	4,556.67	27,340.00	28,315.00	144.87	137*	tba
Elite (7-seat)										
1.5 (130PS) Turbo D auto**	DN26 HF82	XIAK	Diesel	23,200.00	4,640.00	27,840.00	28,815.00	152.20	140*	tba

### Combo Life's petrol and diesel engines meet the Real Driving Emissions Step 2 (RDE2) standards.

#Fuel consumption and  $CO_2$  figures are determined according to the WLTP test cycle.  $CO_2$  figures, BiK values and RRP pricing shown above are for a standard vehicle without any additional optional equipment.  $CO_2$  figures are used to calculate Vehicle Excise Duty (VED) for the first registration of the vehicle and BiK. The addition of optional extras could increase the certified  $CO_2$  emission output. This in turn may affect the amount of VED payable upon registration, and, for company car drivers, the P11D value and the amount of Benefit in Kind (BiK) tax payable. Figures shown are for comparison purposes and should only be compared to the fuel consumption and  $CO_2$  values of other cars tested to the same technical standard. The fuel consumption achieved, and  $CO_2$  produced, in real world conditions will depend upon a number of factors including, but not limited to: the accessories fitted (pre and post registration); variations in weather; driving styles and vehicle load. The WLTP (Worldwide Harmonised Light Vehicles Test Procedure) is used to measure fuel consumption and  $CO_2$  figures. Full data relating to WLTP test cycles can be found at: www.vauxhall.co.uk/wltp

Please note: On-the-road recommended retail prices (RRP) include number plates and delivery to Retailer of £700.00 (inc. £116.67 VAT), 12 months' Vehicle Excise Duty and new vehicle first registration fee of £55.00. Excludes fuel and insurance. Company Car Benefit in Kind (BiK) rates are monthly based on the standard paint price.

<sup>\*</sup>Provisional data. \*\*Available from February 2022.

# Safety

**Standard Features** - The following features are standard across the entire Combo Life range.

### **Airbags**

- Driver's airbag
- Front passenger's airbag
- Two front seat side-impact airbags
- Full-size curtain airbags

### **Seating**

• Three height adjustable rear seat head restraints

### **Seatbelts**

- Lap and diagonal inertia-reel seatbelts
- 'Seatbelt unfastened' audible warning and warning light

### **Braking**

 Automatic emergency braking – The system works automatically in conjunction with forward collision alert, at speeds between 3mph and 70mph, and detects both vehicles and pedestrians. If no avoiding action is taken by the driver, at speeds below 19mph the system automatically slows the vehicle to a full stop with emergency braking of 0.9g. At speeds from 19mph to 70mph it brakes automatically to reduce speed by a maximum of 30mph – to reduce speed even further the driver must brake themselves

- Anti-lock Braking System (ABS)
- Electronic brakeforce distribution Automatically apportions the optimum braking force to each wheel
- Engine drag torque control Improves directional stability by preventing the driven wheels from locking on slippery surfaces under the influence of engine braking
- Hill start assist Briefly maintains rear brake pressure to stop the vehicle rolling back on an incline

### **Child safety**

- Deactivation switch for front passenger's front and side-impact airbags
- ISOFIX child seat mountings incorporating top tether anchor points located on second-row rear seats (does not include child seat) – Allows ISOFIX child safety seats to be securely fixed into the car. The ISOFIX mounting system reduces forward movement in an accident and makes the child seat easier to install
- Child-proof locks on rear doors

### **Stability**

 Electronic Stability Programme (ESP) – ESP monitors many different inputs to determine when the car starts to lose traction, it can then immediately respond by varying the brake pressure between up to three wheels and adjust the engine output to help correct the loss of traction and improve stability

### **Additional ESP features**

- Traction control
- Cornering brake control
- Straight line stability control
- Drag torque control Maintain stability on slippery roads when lifting off the accelerator or changing gear

### Tyre pressure


• Tyre pressure monitoring system



Automatic emergency braking.



ISOFIX child seat mountings.



Lane departure warning (see next page for feature description).

# **Driver Assistance**

**Standard Features** - The following features are standard across the entire Combo Life range.

Specific features by model are outlined in the separate tabular information.

### **Cruise control with speed limiter**

With steering wheel mounted controls. Enables you to maintain a constant speed, making it ideal for economical motorway driving.

### **Steering**

- Speed sensitive electrically assisted power steering
- Reach and rake adjustable steering column

### Front camera system

A range of class-leading driver assistance and safety features are controlled by the front camera system

### **Parking sensors**

• Rear parking distance sensors

### Forward collision alert

The system operates automatically from 3mph and gives an audible warning as well as a visual warning when approaching another vehicle too quickly

### **Speed sign recognition**

Detects and then displays speed limits, reducing uncertainty and the risk of speeding.

- Recognises different speed signs, including temporary speed restrictions
- Displays reminder in the instrument cluster

### **Driver drowsiness system**

The system monitors driving time and driving behaviour to help prevent accidents caused by tiredness.

### Lane departure warning with lane keep assist

If the driver has not actively steered or signalled, the lane departure warning system provides gentle steering correction and warns when the car moves outside of lane markings at speeds above 40mph.

- Warning light in instrument cluster
- Audible warning
   Facia on/off switch

### **Wipers**

- Intermittent rear window wash/wipe
- Magic Wash System Mounted in the front windscreen wipers, Combo Life models benefit from our innovative windscreen wash system, designed to more effectively distribute water and reduce wastage. Using nozzles located above the wiper blades, fluid is distributed as the wiper sweeps the windscreen. This avoids the 'temporary blindness' of more conventional bonnet mounted systems between fluid release and wiper sweeping, improving visibility

### **Model Specific Features/Options**

**Electric model** 

		Electric model			_
	Option code*	SE	Edition	SE	Elite
Driver Assistance					
Front and rear parking distance sensors	UD5			£400	
Panoramic rear-view camera					
Adaptive cruise control (diesel manual models only)	K38			£250	
Intelligrip	PS4	£410		£410	
Sight and Light Pack - High beam assist/Rain-sensitive windscreen wipers					
11kW three-phase on-board charger	K29	£360			

\*Optional at extra cost including VAT.

# **Driver Information and Security**

**Standard Features** - The following features are standard across the entire Combo Life range. Specific features by model are outlined in the separate tabular information.

### **Driver Information**

### Instrumentation

- Speedometer and rev counter
- Digital fuel gauge with low fuel level warning light
- Digital water temperature gauge with warning light
- Shift-up/down indication light Indicates when to change gear for optimum fuel economy

### **Driver information display** (centrally located in instrument cluster)

- Trip computer data
- Total mileage
- Service-due indicator
- Oil life
- Tyre pressure monitoring system

### Multi-function trip computer (displayed on driver information display)

- Trip mileage
- Vehicle range based on remaining fuel
- Average speed
- Average fuel economy
- Instantaneous fuel economy
- Driving time

### **Central facia display** (format dependent on infotainment unit)

- Audio information
- Digital clock with automatic RDS time adjustment
- Outside air temperature with ice warning function
- Additional features dependent on infotainment unit (see infotainment for details)

### **Security**

- 'Key left in ignition' audible warning
- Electronically protected audio equipment
- Engine deadlock immobiliser
- Visible Vehicle Identification Number (VIN)
- Locking wheel bolts for alloy wheels
- Freewheeling door locks

### Remote control central locking

- Operates on doors, tailgate and fuel filler flap
- Deadlocking
- Central locking activation switch on driver's door

# **Model Specific Features/Option**

**Electric model** SE SE **Edition Elite Driver Information** 3.5-inch colour information display 10-inch colour information display Security auto only **Keyless entry** Remote control ultrasonic security alarm system £200 £200 £200 £200 PS6

# Convenience

**Standard Features** - The following features are standard across the entire Combo Life range.

Specific features by model are outlined in the separate tabular information.

### **Interior Convenience**

- Front 12-volt electrical accessory socket
- Driver's sun visor incorporating vanity mirror with cover
- Dipping rear-view mirror
- Steering wheel mounted audio controls
- Front and rear USB connection

### **Interior Storage**

- Two facia-mounted drinks holders
- Two drinks holders in centre console
- Large open storage pocket behind infotainment screen
- Interior courtesy light
- Front map reading lights
- Luggage compartment lighting
- Small open storage compartment behind gear knob
- Two front large and small door pockets
- Two rear door pockets
- Open storage compartment below glovebox
- Full-width overhead storage shelf with ambient lighting

### **Luggage Area**

- Luggage compartment cover
- Illuminated load area
- Fully carpeted load area
- Interior tailgate handle
- Four load restraint lashing eyes
- Twin gas-assisted tailgate struts

### **Interior Lighting**

- Central front courtesy light
- Central rear courtesy light
- Fade up/fade down

### **Model Specific Features/Options**

**Electric model** 

	Option code*	SE	Edition	SE	Elite		
Interior Convenience							
Fold-flat front passenger seat with armrest				•	•		
Panoramic sunroof/storage (not available on XL or 7-seat models)	C2K	£840		£840			
Child Pack – Rear-view child-minder mirror/Rear side window sunblind/ Second row storage (petrol/diesel models only)	WV6	£250		£250	£250		
230-volt electrical accessory socket (in lieu of 12-volt electrical accessory socket)	KI5	£120		£120	£120		
Electronic parking brake				manual only			
Two foldable tables with cupholders				•	•		
Front-seat back pockets		•		•	•		

# Convenience

**Standard Features** - The following features are standard across the entire Combo Life range.

Specific features by model are outlined in the separate tabular information.

### **Heating and Ventilation**

- Air recirculation facility
- Cabin particulate filter Removes dust, airborne particles and pollen
- Four-speed fan
- Illuminated controls
- Four adjustable facia vents
- Windscreen demist vents
- Side window demist vents
- Rear heating duct

### **Exterior Convenience**

### **Door mirrors**

• Twin electrically adjustable/heated door mirrors

### Windows

- Solar heat-absorbing windscreen
- Electrically operated front and rear windows with safety autoreverse and one-touch up/down facility
- Tailgate with heated window and wash/wipe facility

### **Model Specific Features/Options**

**Electric model** 

	Option code*	SE	Edition	SE	Elite
Heating and Ventilation					
Air conditioning		•	•	•	
Dual-zone electronic climate control	CJ2	£200		£200	•
Heated leather-covered steering wheel				manual only	
Leather-covered steering wheel				auto only	•
Exterior Convenience	•				
Manually folding door mirrors					
Electrically foldable door mirrors					•
Opening tailgate window		•		•	•
Tow bar pre-installation kit with wiring	JNK		tba	tba	tba

# **Exterior Style and Lighting**

**Standard Features** - The following features are standard across the entire Combo Life range.

Specific features by model are outlined in the separate tabular information.

### **Exterior Styling**

- Chrome-effect front grille bar
- Body-colour door handles
- Body-colour bumpers and sliding rail cover

### **Exterior Lighting**

- Automatic lighting control
- Front fog lights
- LED side repeat indicators
- Lights-on audible warning When driver's door is opened an audible warning sounds to alert the lights have been left on
- Manual headlight beam levelling. Use to adapt headlight range to the vehicle load to prevent dazzling.
- Rear fog light
- Reversing light
- Hazard warning lights

Model Specific Features		Electric model			
	Option code	SE	Edition	SE	Elite
Exterior Styling					
Black side protection mouldings					
Body-colour side protection mouldings					
Dark-tinted rear windows				•	•
Black door mirrors					
Body-colour door mirrors				•	
Onyx black door mirrors					•
Roof rails					•
Alloy-effect protective front skid plate					•
Exterior Lighting					
Halogen daytime running lights					
LED daytime running lights					•

# Infotainment

### **Standard Features**

### Radio with 5-inch mono display

### **Standard on Edition models**

### **Onboard features:**

- AM/FM stereo radio DAB Digital radio
- RDS with Traffic Programme Four speakers

### Media connections:

- USB connection
- Bluetooth® A2DP audio streaming (Advanced Audio Distribution Profile)

### Mobile phone portal:

- Bluetooth® connectivity
- Vehicle microphone
- Handsfree calls via steering wheel controls

### **Additional features:**

- Steering wheel mounted audio controls
- Flexible roof-mounted aerial

### Multimedia with 8-inch touchscreen (IO5)

### Standard on SE models

**Standard on Combo-e Life SE models** 

### Features as Radio, with the addition of:

- 8-inch colour touchscreen
- Phone book access

### **Smartphone interface:**

- Apple CarPlay
   Android Auto™
- Smartphone projection

### Multimedia Navi Pro with 8-inch touchscreen (IO6)

Standard on Elite models and optional at extra cost on Edition and SE models at £460 inc. VAT

Optional on Combo-e Life SE models at £460 inc. VAT

### Features as Multimedia, with the addition of:

Satellite navigation system

# 20°C | P BBC Radio 2 | Q CD | 21:24 80 m Grovebury Road P 60 m Little Manageon Area not mapped MENU | P Search... | P | - | + | CD | VX\_COM\_32825



# Standard on Elite models and optional at extra cost on Edition and SE models at £240 inc. VAT Standard on Combo-e Life SE models


### e-Call and b-Call:

Help when you need it, 24/7, 365 days a year, that's what you get with new Vauxhall Connect. In an emergency or breakdown, you'll be put in touch with a trained advisor, with just the touch of a button.

### **Live Navigation Plus and more:**

You can also access live navigation services, receive regular vehicle diagnostic info plus there's a host of remote convenience features available through the MyVauxhall app.


- **Peace of mind:** emergency call, breakdown call and regular vehicle status and information
- Convenience: remote functions (e.g. lock/unlock the door).
- Our additional services for electric vehicles: trip planning, remote settings or public charging solutions – we keep you going!
- **Smart driving:** enjoy a relaxed ride thanks to live navigation and trip management
- **Traffic alerts:** Live Navigation Plus introduces speed camera, traffic light camera and accident hotspot alerts



Please note, Android smartphone projection illustrated on 8-inch colour touchscreen on Multimedia Navi Pro audio unit.

Please note that compatibility and certain functions may be different depending on the type of device and operating system you're using with the Multimedia systems. Apple CarPlay is a trademark of Apple Inc. Apple and iPhone are trademarks of Apple Inc., registered in the U.S. and other countries. Android is a trademark of Google Inc, also registered in the U.S. and other countries. \*Services may require a subscription/fee and are subject to mobile network coverage and availability. Live navigation services are included for 3 years and thereafter are subject to an additional subscription fee. Only available on models with satellite navigation.

# Interior Styling and Comfort



### **Steering wheel:**

- Three-spoke flat-bottomed design
- Heated leather-covered
- Satin chrome-effect bezel

### **Seat trim:**

Mistral grey with Angora Striple fabric seat trim inserts

### Front seating:

- Driver's seat (six-way adjustable):
  - Height Reach Backrest
  - Manual lumbar adjustment Armrest
  - Under seat storage Head restraint
- Passenger's Seat (four-way adjustable):
- Reach Backrest Head restraint
- Fold flat facility



### **Steering wheel:**

- Three-spoke flat-bottomed design
- Leather-covered (Automatic models only)
- Heated leather-covered (Manual SE models only)
- Satin chrome-effect bezel

### **Seat trim:**


Mistral Grey with Angora Striple fabric seat trim inserts


### Front seating:

- Driver's seat (six-way adjustable):
- Height Reach Backrest
- Manual lumbar adjustment Armrest
- Under seat storage Head restraint
- Passenger's Seat (four-way adjustable):
- Reach Backrest Head restraint
- Fold-flat facility (SE/Elite models only)

SE model illustrated.

# Interior Styling and Comfort - Rear seating





### **Model Specific Features/Option**

**Electric model** 

	Option code*	SE	Edition	SE	Elite
Rear seating					
Height-adjustable and removable head restraints			•	•	•
Second-row three-person layout 60/40 split-folding seats			•	•	
Second-row three-person layout 35/30/35 individual split-folding second-row seats with fold-flat facility	APS	£300		£300	•

# **Exterior Colours**

Jade White (G2O)\*
Solid paint



VX\_COM\_28545

Quartz Silver (G4I)\*\*
Two-coat metallic paint £570



VX\_COM\_28547

Cool Grey (GAC)\*\*
Two-coat metallic paint £570



VX\_COM\_28546

Copper Metallic (10K)\*\*
Two-coat metallic paint £570



VX\_COM\_31981

Moonstone Grey (G4O)\*\*
Two-coat metallic paint £570



VX\_COM\_28549

Pearl Black (G70)\*\*
Two-coat metallic paint £570



VX\_COM\_28548

Night Blue (GBT)\*\*
Two-coat metallic paint £570



VX\_COM\_28550

# Wheels and Tyres

		Electric model			
	Option code	SE	Edition	SE	Elite
<ul> <li>16-inch steel wheels with full diameter wheel covers</li> <li>205/60 R 16 tyres</li> <li>Emergency tyre inflation kit (in lieu of spare wheel)</li> </ul> VX_COM_28612_RRY					
<ul> <li>16-inch seven-spoke alloy wheels</li> <li>205/60 R 16 tyres</li> <li>Emergency tyre inflation kit (in lieu of spare wheel)</li> </ul> VX_COM_28555_RRZ					

# **Petrol Engines**

	1.2 (110PS) Turbo	1.2 (130PS) Turbo automatic
Capacity	1199cc	1199cc
Maximum power	110PS (81kW) @ 5500rpm	130PS (96kW) @ 5500rpm
Maximum torque	205Nm (151lb.ft.) @1750rpm	230Nm (170lb.ft.) @1750rpm
Configuration	3 cylinders, 4 valves per cylinder, double overhead camshafts	3 cylinders, 4 valves per cylinder, double overhead camshafts
Fuel/induction system	Turbocharger. Variable Valve Timing. Direct fuel injection	Turbocharger. Variable Valve Timing. Direct fuel injection
Emission compliance	Euro 6D (6.3)	Euro 6D (6.3)
Service interval	12,500 miles or 1 year (whichever occurs sooner)	12,500 miles or 1 year (whichever occurs sooner)

# Diesel Engines

	1.5 (100PS) Turbo D	1.5 (130PS) Turbo D automatic*
Capacity	1499cc	1499cc
Maximum power	100PS (75kW) @ 3500rpm	130PS (96kW) @ 3750rpm
Maximum torque	250Nm (184lb.ft.) @ 1750rpm	300Nm (221lb.ft.) @ 1750rpm
Configuration	4 cylinders, 4 valves per cylinder, double overhead camshafts	4 cylinders, 4 valves per cylinder, double overhead camshafts
Fuel/induction system	Variable-nozzle turbocharger with electric switching. Common rail direct injection	Variable-nozzle turbocharger with electric switching. Common rail direct injection
Emission compliance	Euro 6D (6.3) Diesel Particulate Filter	Euro 6D (6.3) Diesel Particulate Filter
Service interval	20,000 miles or 1 year (whichever occurs sooner)	20,000 miles or 1 year (whichever occurs sooner)

# Performance, Fuel Economy and Emissions

		mance rer's figures)		onomy s/100km)#	CO <sub>2</sub> emiss	ions g/km#	Vehicle Excise Duty*		BiK rates from
	Maximum speed (mph)	Acceleration 0-62mph (sec)	Combined Low	Combined High	Combined Low	Combined High	First year rate	Standard rate	- 2021/22 tax year
Combo Life									
1.2 (110PS) Turbo	108	13.0	44.1 (6.4)	44.1 (6.4)	145	146	£220	£155	33%
1.2 (130PS) Turbo automatic	115	12.3	40.9 (6.9)	41.6 (6.8)	153	155	£555	£155	34%
1.5 (100PS) Turbo D	107	12.7	53.3 (5.3)	55.4 (5.1)	135	139	£220	£155	31%
1.5 (130PS) Turbo D automatic <sup>†</sup>	tba	tba	tba	tba	137**	tba	£220	£155	31%
Combo Life (7-seat)									
1.5 (100PS) Turbo D	106	12.7	52.3 (5.4)	53.3 (5.3)	140	141	£220	£155	32%
1.5 (130PS) Turbo D automatic <sup>†</sup>	tba	tba	tba	tba	137**	tba	£220	£155	31%
Combo Life XL (7-seat)									
1.2 (110PS) Turbo	108	13.9	39.2 (7.2)	39.8 (7.1)	148	163	£220	£155	36%
1.2 (130PS) Turbo automatic	115	12.3	40.4 (7.0)	40.4 (7.0)	157	159	£555	£155	35%
1.5 (100PS) Turbo D	106	13.0	52.3 (5.4)	53.3 (5.3)	140	141	£220	£155	32%
1.5 (130PS) Turbo D automatic <sup>†</sup>	tba	tba	tba	tba	137**	tba	£220	£155	31%

<sup>#</sup>Figures shown are for comparison purposes and should only be compared to the fuel consumption and CO<sub>2</sub> values of other cars tested to the same technical standard. The fuel consumption achieved, and CO<sub>2</sub> produced, in real world conditions will depend upon a number of factors including, but not limited to: the accessories fitted (pre and post registration); variations in weather; driving styles and vehicle load. The WLTP (Worldwide Harmonised Light Vehicles Test Procedure) is used to measure fuel consumption and CO<sub>2</sub> figures. The CO<sub>2</sub> figures display a range to reflect the highest value for the highest emitting version with all available options added, through to a minimum value to represent the lowest emitting version in standard specification. \*Provisional data. †Available from February 2022.

# Combo-e Life Specifications\*

### Single-speed electronic drive selector

As the motor is an all-electric single-speed drive unit, there is no need for multiple gears. Instead, the shifter lets the driver select from the following:

- Park
- Reverse
- Neutral
- Drive
- Braking (for increased regenerative braking)

### **Drive Mode Selector**

The driver can determine the driving style through selecting one of the following modes:

- **Power:** with high power reserves for the highest top speed and torque. Recommended at full capacity
- **Normal:** for a balanced drive that offers a compromise between performance and energy efficiency. WLTP range is validated in this mode
- ECO: for maximum range and energy efficiency. The ECO mode deactivates all unnecessary energy-consuming features and reduces the top speed, torque and overall performance

### **Braking**

### **Energy recuperation**

The regenerative braking system works when the vehicle is in motion, energy created by the resistance of the brakes against the drivetrain is converted into DC voltage to partially recharge the battery. The driver can also engage braking mode through the drive selector to increase the level of energy recuperation.

### Single foot driving experience

The system not only utilises the energy when the brakes are being used, but also engages when the vehicle is coasting, recovering more energy and enabling single foot driving as the brakes automatically engage when the throttle pedal is released.



Drivetrain	Combo-e Life	
CO₂ emissions	0g/km	
Maximum power	100/136kW/PS	
Maximum torque	260/192Nm/lb. ft.	
Acceleration 0-62mph	11.7 sec	
Maximum speed	84mph	
Transmission	Automatic electric drive with fixed gear ratio	
Service interval	Every 25,000 miles or 2 years (whichever comes sooner) Initial inspection at 12,500 miles or 1 year (whichever comes sooner)	
Electric range	174 miles (WLTP preliminary)	
<b>Weights</b> kg	SE	SE XL
Gross vehicle weight	2366 – 2387	2376 – 2396

VX\_COM\_e\_31963

The Combo-e Life is a battery electric vehicle requiring mains electricity for charging. Range data given has been determined according to WLTP test procedure methodology. The figures shown are intended for comparability purposes only and should only be compared to other cars tested to the same technical standard. The range you achieve under real world driving conditions will depend upon a number of factors, including but not limited to: the accessories fitted (pre and post registration); charging frequency; personal driving style; vehicle load and route characteristics; variations in weather; heating/air conditioning; pre-conditioning and battery condition. For more information, contact your local Vauxhall Retailer.

# Combo-e Life Specifications\*

### Charging

Combo-e Life comes fitted with an 7.4kW on-board charger and mode 3 cable. An 11kW on-board charger is available as an extra cost option.

The charging flap's Padlock LED lights up when the cable is correctly plugged in and locked and then acts as a user interface to show the charging status via coloured LED lights:

- White: welcome light that helps to light up the area, especially useful in dark conditions
- Flashing green: charging in progress
- Solid green: charging complete
- Solid blue: delayed charging toggled; changes to flashing green when charging commences
- **Solid red:** malfunction

The driver may also choose from two settings:

- Immediate charging (the standard setting): Starts charging as soon as the vehicle is docked for charging
- **Delayed charging:** This is especially useful for when cheaper electric rates are desired, e.g. charging at night. Simply enter a charging start time

Please note, EV range assumes that vehicle has been pre-conditioned prior to journey. This function can be accessed either via MyVauxhall App (standard with all Combo-e Life models or with optional Navi Pro).

Charging		
Supply	Socket	Charge Time (0-100%)
AC current - Domestic 3 pin socket (2.3kW)	Type 2	21h 45m
AC current - Home wallbox or public charger (7kW)	Type 2	7h 30m
AC current - Public charger (11kW)**	Type 2	5h
DC current - Rapid charger (100kW)	ccs	30m (0-80%)

Battery	
Battery capacity	50kWh
AC on-board charger speed (standard)	7.4kW
WLTP Range (Combined)	164–174 miles
WLTP Range (City)	232–257 miles
Energy consumption (Combined low/high)	19.8-21.1kWh/100km
Battery warranty	8 years/100,000 miles/70% capacity



The Combo-e Life is a battery electric vehicle requiring mains electricity for charging. Range data given has been determined according to WLTP test procedure methodology. The figures shown are intended for comparability purposes only and should only be compared to other cars tested to the same technical standard. The range you achieve under real world driving conditions will depend upon a number of factors, including but not limited to: the accessories fitted (pre and post registration); charging frequency; personal driving style; vehicle load and route characteristics; variations in weather; heating/air conditioning; pre-conditioning and battery condition. For more information, contact your local Vauxhall Retailer.

# Specifications

### **Transmission**

Six-speed manual gearbox

1.2 (110PS) Turbo models 1.5 (100PS) Turbo D models

### **Eight-speed automatic transmission**

1.2 (130PS) Turbo models 1.5 (130PS) Turbo D models

Replacing the traditional lever, the automatic transmission selection-mode dial/drive wheel is an innovation solution that is both elegant and intuitive. By simply twisting the dial, the following modes can be selected:

- Park, for when the vehicle is stationary and the wheels are locked
- Drive, for automatic forward motion
- Neutral, for when the vehicle is stationary, wheels are free
- Reverse, for automatic backward motion

### **Fuel tank capacity**

- 61 Litres (13.4 gallons) Petrol models
- 50 Litres (10.9 gallons) Diesel models

### **AdBlue® Tank Capacity**

- 17 Litres (3.7 gallons)

### **Steering**

Turning circle (kerb-to-kerb)

- 11.0m (36 ft) Life models
- 11.8m (38.7 ft) Life XL models

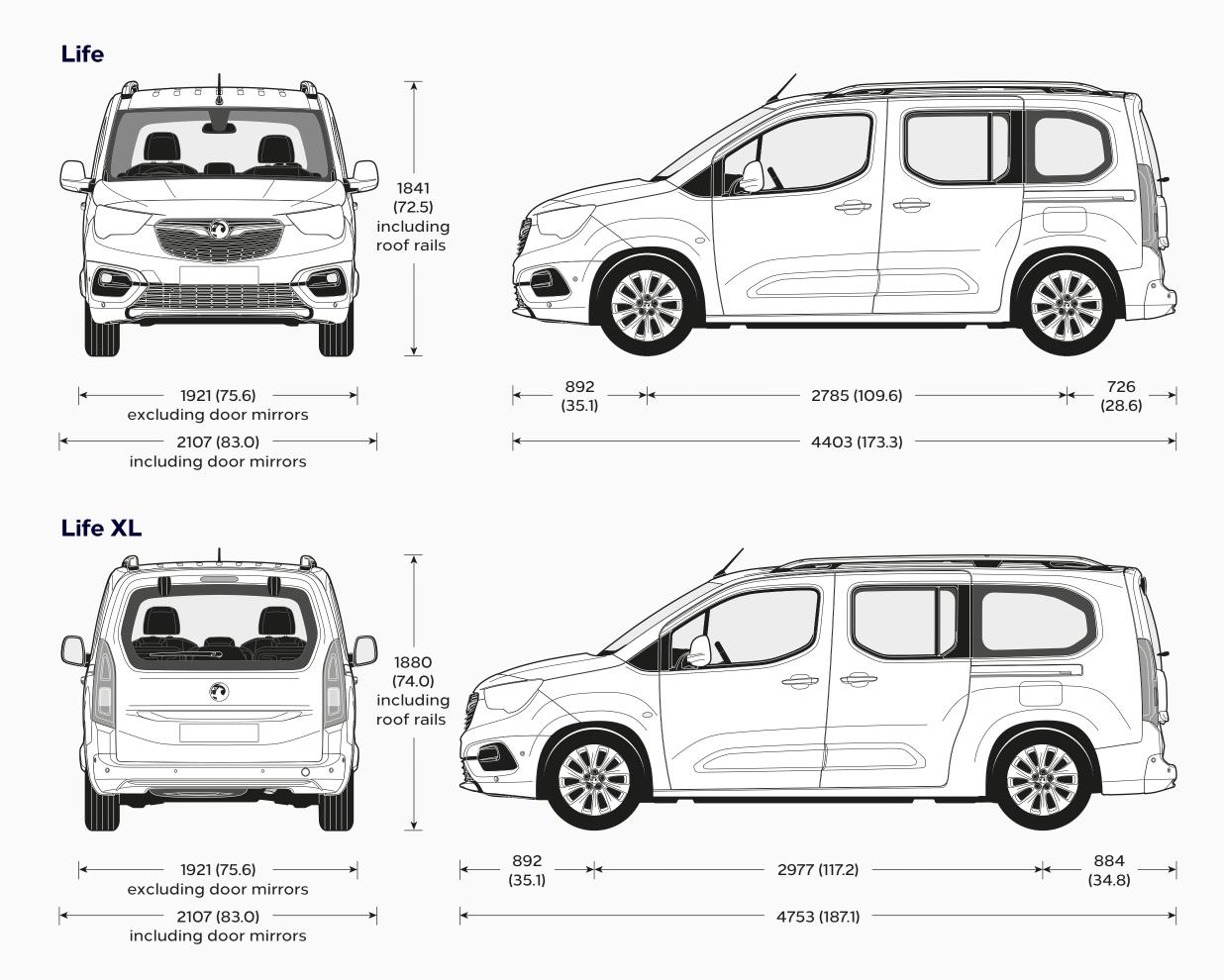
### **Weights and Towing Data** kg

	Gross vehicle weight	Maximum towing weights Trailer with brakes (without brakes)	
Combo Life			
1.2 (110PS) Turbo	2050	1150 (720)	
1.2 (130PS) Turbo automatic	2090	1200 (750)	
1.5 (100PS) Turbo D	2095	1300 (750)	
1.5 (130PS) Turbo D automatic*	tba	tba	
Combo Life XL			
1.2 (110PS) Turbo (7-seat)	2240	950 (750)	
1.2 (130PS) Turbo automatic (7-seat)	2270	1000 (750)	
1.5 (100PS) Turbo D (7-seat)	2285	1100 (750)	
1.5 (130PS) Turbo D automatic (7-seat)*	tba	tba	

Please note: Gross vehicle weight is the total permissible weight of the vehicle including passengers and their luggage. The maximum roof rack loading should not exceed 100kg on all models. The maximum towing weights are based on the ability of the car, with two occupants of 75kg each, to restart on a 12% gradient, which is approximately 1 in 8.3, at sea level. The permitted trailer load applies up to the specified incline and up to an altitude of 1000 metres above sea level. The permissible gross train weight decreases by 10% for every 1000 metres of additional altitude. Any extra weight, such as luggage or additional passengers, should be deducted from the maximum towing weight. Always fit Vauxhall retailer. They are designed specifically for Vauxhall models and carry a 12-month guarantee. During trailer towing do not exceed a maximum speed of 60mph. This speed limit is also applicable in countries with higher permitted speeds for trailer-vehicle combinations. Pay attention to the local speed limits. For trailers with low driving stability and caravans the use of an oscillation damper is strongly recommended. \*Available from February 2022.

# Dimensions and Capacities All measurements in mm (inches) unless stated otherwise.

Loadspace Dimensions	Life	Life XL
Maximum load floor length – passenger seat folded	2700 (106.3)	3050 (120.1)
Maximum load length - behind front seats	1880 (74.0)	2230 (87.8)
Maximum load length - behind second-row seats	914 (36.0)	1350 (53.1)
Maximum load length – behind third-row seats	236 (9.3)	418 (16.5) – 566 (22.3)
Maximum load height	1126 (44.3)	1119 (44.0)
Maximum load width	1195 (47.0)	1195 (47.0)
Maximum width between wheel arches	1149 (45.2)	1129 (44.4)
Loading height	584 (23.0)	620 (24.4)
Maximum tailgate aperture width	1087 (42.8) – 1241 (48.9)	1087 (42.8) – 1241 (48.9)
Maximum tailgate aperture height	1126 (44.3)	1126 (44.3)
Maximum height under raised tailgate	1892 (74.5)	1892 (74.5)
Maximum side-access aperture width	640 (25.2) – 745 (29.3)	640 (25.2) – 745 (29.3)
Maximum side-access aperture height	1145 (45.1)	1145 (45.1)
Luggage Capacities* Litres (cu.ft.)		
Behind front-row seats to glassline	1414 (49.9)	1672 (59.0)
Behind front-row seats to roof	2126 (75.1)	2693 (95.1)
Behind second-row seats to glassline	597 (21.1)	850 (30.0)
Behind second-row seats to roof	983 (34.7)	1538 (54.3)
Behind third-row seats	571 (20.2)	806 (28.5)



<sup>\*</sup>Measured using the ECIE method.

# Accessories

Safety Total (inc	c. VAT)
Spare wheel kit with 16-inch emergency	
wheel, tool kit and mounting basket	£247
Philips ADR620 dash cam	£109
Front parking sensors	£474
Rear parking sensors	£455
Child seats <sup>1</sup>	
- Group O (0-13kg) - Britax Romer Baby Safe	£239
- ISOFIX Base, Rear-facing for Britax Romer	COE1
Baby Safe	£251
- Group 2/3 (15-36kg) - Britax Romer	C 217
KIDFIX 2 R	£317
– Group 2/3 (15-36kg) – Britax Romer KIDFIX XP	COEO
	£352
<ul> <li>Group 3 (22-36kg) – Booster Seat without Seatback</li> </ul>	£76
Safety Pack – first aid kit, hi-vis vest and	270
warning triangle	£16
Warning triangle	£9
Hi-vis safety vest – adult	£4
Hi-vis safety vest – addit Hi-vis safety vest – child 3-6 years (42cm)	£4
Hi-vis safety vest – child 7-12 years (52cm)	£4
First aid kit	£15
Emergency seat belt cutter and hammer	£19
Fire extinguisher (1kg) with strap	£23
Spare bulb kit – 11 x high-quality bulbs and	223
7 x fuses from Philips	£70

<b>Protection</b> Total (in	c. VAT)
Carpet mats (set of 4)	£61
Carpet mats for third row seats (set of 2)	£25
Rubber mats (set of 4)	£48
Boot tray	£64
Vertical cargo net	£21
Dog guard – without sunroof	£282
Dog guard – with sunroof	£248
Rear splash guards	£97
Comfort	
USB charger - 2 front and 2 rear ports	£28
FlexConnect bracket	£33
FlexConnect hook	£37
FlexConnect coat hanger	£41
FlexConnect folding table	£102
FlexConnect iPad Mini holder	£127
FlexConnect iPad holder	£106
FlexConnect iPad Air holder	£106
FlexConnect Samsung Galaxy 10.1 holder Privacy shades (set of 2) for:	£127
<ul><li>side rear windows (tilt/turn window)</li></ul>	£59
<ul><li>side rear windows (electric window)</li></ul>	£59
<ul> <li>quarter side rear windows (Life models)</li> </ul>	£57
<ul> <li>quarter side rear windows (Life XL models)</li> </ul>	£60
- rear window	£60
Cupholder organisers	£8-10
Smoker's kit	£20
Fragrance diffuser	£24
Fragrance cartridge (various)	£18

Transport solutions	Total (inc. VAT)
Roof base carrier (set of 2 bars)	
<ul> <li>Without roof rails²</li> </ul>	£180
– With roof rails	£219
Additional roof base carrier (1 bar)	
<ul> <li>Without roof rails<sup>2</sup></li> </ul>	£105
Roof carriers (requires base carrier)	
Roof box - Thule Ocean 80	£164
Roof box – Thule Ocean 200	£374
Roof box - Thule Touring 200	£428
Roof box - Thule Touring 700	£492
Roof box - Thule Motion 800	from £426
Bike carrier – Thule FreeRide 532	£81
Bike carrier – Thule Expert 298	£134
Surfboard carrier – Thule 833	£84
Kayak carrier – Thule Hull-a-Port Pro	837 £234
Ski/snowboard carrier	
– Thule Snow Pack 7324 (4 x pairs)	£147
Ski/snowboard carrier	
– Thule Snow Pack 7326 (6 x pairs)	£265
Towing	
Swan's neck towing ball and	
13-track wiring loom	
– Life models	£463
– Life XL models	£463
Tow bar with removable tow ball and	
13-track wiring loom	
– Life models	£571
– Life XL models	£567
13-pin to 7-pin adaptor	£30

Electric	Total (inc. VAT)
Mode 2 emergency charging cable	
(Type G – UK domestic plug)	£584
Mode 3 charging cable	
– 7.4kW	£331
– 11kW	£371
– 22kW	£438
Cable bag	£49
Mode 2 universal charger UK kit (22k)	V) £1,555
Accessories for universal charger	
– Wall bracket	£105
– Bag	£65
– Safety lock	£20
– Adapter Type 2	£318
– Adapter Type 3c	£358
– Adapter (various)	£120

# Company Car Driver and Fleet Information

### Benefit in kind company car taxation\*

The car benefit charge will be the car's list price (including VAT, options and accessories fitted, delivery to Retailer and number plates, but excluding Vehicle Excise Duty and new vehicle first registration fee) multiplied by the percentage charge for the CO<sub>2</sub> emissions band in which the car falls (see table opposite). Multiply this figure by your personal income tax rate (20%\*\* for Basic Rate, 40%\*\* for Higher Rate) to calculate your annual benefit in kind tax liability.

### **Example:**

## Combo Life Edition 1.5 (100PS) Turbo D Start/Stop (CO<sub>2</sub> emissions 135g/km)

£23,705.00
(£220.00)
(£55.00)
£23,430.00
£570.00
£24,000.00
£7,440.00
ear)
£1,488.00
£2,976.00

<sup>\*</sup>Please note this Price Guide provides taxation information as a guide only. Vauxhall does not provide taxation guidance. Drivers should always take professional advice on their own tax position. \*\*Excludes residents of Scotland.

### **BiK for Scottish Residents**

Effective 6 April 2018 the Scottish Government have introduced their own BiK taxation structure. This only applies to Company Car Drivers that are Scottish taxpayers. HMRC will determine whether or not an individual is a Scottish taxpayer based on where their main place of residence is.

### The BiK rates for Scotland are:

- Over £12,570-£14,667 Starter Rate 19%
- Over £14,667–£25,296 Basic Rate 20%
- Over £25,296-£43,662 Intermediate Rate 21%
- Over £43,662–£150,000 Higher Rate 41%
- Above £150,000 Top Rate 46%

CO <sub>2</sub> emissions (g/km)	Percentage of cars price to be taxed 2021-22 tax year
Up to 50	13%
51–54	14%
55-59	15%
60-64	16%
65-69	17%
70–74	18%
75-79	19%
80-84	20%
85-89	21%
90-94	22%
95-99	23%
100-104	24%
105–109	25%
110–114	26%
115–119	27%
120-124	28%
125-129	29%
130-134	30%
135–139	31%
140-144	32%
145–149	33%
150-154	34%
155–159	35%
160-164	36%
165–169	37%
170+	37%

CO <sub>2</sub> emissions (g/km)	Electric range (miles)	Percentage of cars price to be taxed 2021-22 tax year
0	_	1%
1–50	130+	1%
1–50	70-129	4%
1–50	40-69	7%
1–50	30-39	11%
1–50	<30	13%

To calculate your own personal liability, search: Vauxhall BiK, or click the link below: Vauxhall BiK Tool

### **Company Car Driver Free 3 Day Test Drive**

Our free<sup>†</sup> 3 Day Test Drive programme is open to all Company Car Drivers which allows you to choose any model in the current Vauxhall lineup (exclusions apply). With full insurance cover provided, it gives you a meaningful length of time to make an informed decision about your next company car.

Search Vauxhall 3DTD to book your **free**<sup>†</sup> test drive or click the link the below:

Vauxhall 3 Day Test Drive

<sup>†</sup>The free 3 Day Test Drive programme is open to Company Car Drivers and Fleet Decision Makers. Available for UK Mainland only. Terms and conditions apply. Full terms and conditions can be found at vauxhallfleet.co.uk/testdrive/index/terms.

### Fleet Toolbox

Discover the facts in our online Toolbox for both Company Car Drivers and Fleet Decision Makers. The Fleet Toolbox has a host of useful calculators, comparators, interactive listings and information.

Search Vauxhall Fleet Tools or click the link below: Vauxhall Fleet Tool Box

### **Contact Vauxhall Fleet**

Please contact one of our dedicated sales teams who will be happy to help with your particular enquiry.

### **Company Car Drivers**

Call: 0345 111 2020

Email: company-car@vauxhallinfo.co.uk

### Telephone lines are open

- Monday to Friday 8:00am-9:00pm
- Saturday and Sunday 9:00am-6:00pm

### Fleet Decision Makers

Depending on the size of your fleet of vehicles, we have a dedicated team to handle your enquiries. The lines are open Monday to Friday excluding Bank Holidays.

### 1-24 vehicles

Call: **0845 076 2254** (8:30am-5:00pm)

### 25+ vehicles

Call: **0330 587 8222** (8:30am–5:00pm) Email: **vauxhallfleet@vauxhall.co.uk** 

Special Vehicles (Police, Fire and Ambulance)
Call: 01582 409999 (8:30am-5:00pm)
Email: vauxhallspecialvehicles@vauxhall.co.uk

For more information visit vauxhall.co.uk/fleet

# **Further Information**

### **On-the-road prices**

To eliminate uncertainty about hidden costs when buying a new car, Vauxhall publishes on-the-road recommended retail prices (RRP) and these are shown in the pricing tables within this price guide. These prices include VAT, number plates and delivery to Retailer of £700.00 (including £116.67 VAT), 12 months' Government Vehicle Excise Duty (see opposite for details) and the DVLA new vehicle first registration fee of £55.00.\*

Please note: The on-the-road recommended retail price (RRP) does not include fuel supplied by the Retailer, motor insurance or any other goods or services supplied by agreement between the Retailer and the customer.

### **Price protection**

Order a new Vauxhall for build in the current model year (as confirmed by your Retailer) for delivery no more than three months in advance and the price you are quoted is the price you pay. This is irrespective of any subsequent price rises between placing your order and delivery of your new car, but you must take delivery as soon as the car is available.

Please note: Price protection does not apply to electric/hybrid models. Vauxhall Motors Limited is not liable for price adjustments caused by Government changes in the rate of VAT (currently 20%), Vehicle Excise Duty, DVLA new vehicle first registration fee or by any other applicable legislation or regulations.

### In the event of an accident

Vauxhall Accident Management helps keep you mobile following an accident. Benefits include vehicle recovery, Vauxhall-approved repairs and contacting your insurer. For more details, visit vauxhall.co.uk/AccidentManagement

### Free2Move Lease

Whether you're a big company or a small business looking for vehicle financing, Free2Move Lease, our business finance specialists, can deliver exactly what you need.

Free2Move Lease is one of the UK's largest leasing companies and is also a member of the British Vehicle Rental and Leasing Association (BVRLA).

With over 60,000 vehicles in the Free2Move Lease portfolio, Free2Move Lease is able to offer competitive vehicle solutions. In addition, Free2Move Lease also offer innovative connected management of servicing and maintenance.

For further information, please contact your local Vauxhall Retailer or visit vauxhall.co.uk/offers-finance/business-leasing.html

### **Vehicle Excise Duty**

The amount of Vehicle Excise Duty (road fund licence) payable on new cars varies depending on the level of carbon dioxide (CO<sub>2</sub>) emissions produced by the vehicle. CO<sub>2</sub> emissions are measured in grams per kilometre (g/km) travelled and divided into 13 charging bands shown in the table opposite.

A 'first year rate' of Vehicle Excise Duty is payable on all new cars and in subsequent years the amount payable reverts to the 'standard rate'. From 1 April 2017 the breakpoints for each of these bands have been revised. Also, for vehicles with a list price over £40,000, including factory-fitted options, an additional £335 is payable for the first five years of standard rate payments.

### Vehicle Excise Duty\*

Vehicle Excise Duty				
Band	CO₂ emissions in grams per kilometre	First year rate Petrol/Diesel	Standard rate Petrol/Diesel	Standard rate Electric
Α	0	£O	£O	£O
В	1–50	£10	£155	£O
С	51–75	£25	£155	£O
D	76-90	£115	£155	£O
E	91–100	£140	£155	£O
F	101–110	£160	£155	£O
G	111–130	£180	£155	£O
Н	131–150	£220	£155	£O
I	151–170	£555	£155	£O
J	171–190	£895	£155	£O
K	191–225	£1,345	£155	£O
L	226-255	£1,910	£155	£O
M	Over 255	£2,245	£155	£O

<sup>\*</sup>Correct at time of issue.

# **Further Information**

### **Customer Care Commitment**

For added peace of mind, Vauxhall has an innovative Customer Care Commitment that offers the following:

- Three-year vehicle warranty consisting of a oneyear/unlimited mileage manufacturer's warranty and a second and third year manufacturer's warranty with a 60,000 miles limitation
- Vauxhall Assistance for 12 months from first registration
- Six years' body panel anti-perforation warranty

  Please note: Warranty is only available on
  vehicles sourced from Vauxhall Motors Limited.

  Terms and conditions apply please see your
  Vauxhall Retailer for details.

### **Vauxhall Assistance**

Vauxhall Assistance is provided automatically with every new Vauxhall for 12 months from first registration and covers everything from accident assistance, roadside recovery and 'at home' service to flat tyres. For even more peace of mind, on Combo-e life models the cover is extended\* to 8 years or 100,000 miles, whichever comes first. Even more reason for you to stay calm and let us take care of everything should the need arise. With Vauxhall Assistance help is literally just a free\*\* phone call away, 24 hours a day, 365 days a year!

### **Protecting the environment**

Vauxhall's commitment to the environment is demonstrated by our products' many environmental awards. For even more information on Vauxhall's efforts to achieve an environmentally sustainable future, and how to dispose of your end-of-life vehicle, see vauxhall.co.uk/recycling

### **Vauxhall Care**

This all-inclusive service package is available on Vauxhalls under 10 months old (from date of first registration).

This package offers complete peace of mind for the first 3 years of your Vauxhall's life with fixed monthly payments for the plan duration.

- 3 years' Vauxhall servicing covers first, second and third annual services. Including a brake-fluid change in the second service
- 2 years' Vauxhall Roadside Assistance
   first year from us
- First years' MOT<sup>†</sup> free of charge by your local Vauxhall Retailer

For full terms and conditions and to sign up, visit: vauxhall.co.uk/vauxhallcare

### Vauxhall Service Club

Vauxhall Service Club is available for all Vauxhall owners, and it's free to join. Members benefit from the following:

- 15% off Vauxhall Approved Accessories
- Vauxhall's aged 2-3 Years = 15% off parts and labour
- Vauxhall's aged over 3 Years = 25% off parts and labour
- Half price MOT's (NI excluded)
- Free pre-MOT test inspection (NI only)
- Fixed price AdBlue<sup>®</sup> Refills
- Car = £14.99
- -Van = £24.99
- Access to the Vauxhall Accident Management Programme
- Online service booking available 24/7 with servicing appointments available within 3 days – Book Online
- Collection and delivery/onward mobility options
- Complimentary 'Wash and Vac' with all routine services<sup>††</sup>
- Vauxhall trained technicians
- Genuine Vauxhall parts
- Minimum 12 months warranty on parts and labour
- Regular newsletters with exclusive offers, discounts and competitions

Terms and conditions apply. To join visit: vauxhall.co.uk/serviceclub

### Vauxhall Insurance with added reassurance

Comprehensive cover – Summary of benefits

- Competitive premiums
- Repairs by a Vauxhall-trained technician
- Genuine Vauxhall parts, guaranteed for five years when we repair your car within our Approved Repairer Network
- Free courtesy car as standard when using an Approved Repairer<sup>‡</sup>
- 24 hour claims helpline
- Personal Accident benefit
- Cover for audio equipment
- Windscreen cover

Call for a quote on 0330 678 1130<sup>‡‡</sup>

### For more product information

For further information on the Vauxhall range or location of your nearest Vauxhall Retailer please call **0345 600 1500**. Alternatively, details can be found on our website at **vauxhall.co.uk** 

<sup>\*</sup>Terms and conditions apply. Please click here for full terms and conditions. \*\*Mobile phone users will be charged at their standard tariff. †First years' MOT is not available for Northern Ireland. †Participating Retailers only. ‡Should your car need repairing following an accident we provide a courtesy car (subject to availability) for the duration of the repair. Only genuine Vauxhall parts are used. Terms and conditions apply. †Calls may be recorded. Vauxhall Insurance Services is a trading name of Europa Group Limited which is authorised and regulated by the Financial Conduct Authority. Europa Group Limited's Financial Services Register number 309794. Registered office: Europa House, Midland Way, Thornbury, Bristol, BS35 2JX.

For more information call **0345** 600 1500

For Fleet enquiries call **0330 587 8222** 

Discover the full Vauxhall range at vauxhall.co.uk

Join us online

The invoice price, including delivery to Retailer, factory-fitted options, accessories fitted by the Retailer and number plates, is subject to VAT. Some feature descriptions in this guide may refer to, and some illustrations may show, optional equipment not included in the standard delivery. The information contained in this guide was accurate at the time of publication. We reserve the right to make changes in design and equipment. Please note that Vauxhall Retailers are not the agents of Vauxhall Motors Limited and are not authorised to bind Vauxhall Motors Limited by any specific or implied undertaking or representation. It is advisable to ensure that your motor insurance policy provides adequate cover for additional fitted options and accessories. The colours in this guide are only approximate actual colours. Illustrated optional equipment is available at extra charge. Availability, technical features and equipment provided on our vehicles can vary by model. For precise information on the equipment provided on our vehicles, please contact your local Vauxhall Retailer.

