# 

Price and Specification Guide | 5 June 2020 | Model Year 2020

Combo Life



## CONTENTS To find the information you want use the links below to navigate around the guide:

### RANGE HIGHLIGHTS >

Explore the Combo Life range and find your perfect model.

### MODELS >

Find all the information you need about your chosen model.

PRICES > Find on-the-road recommended retail prices.

### FEATURES/OPTIONS >

Tailor your chosen model to suit your needs with everything from satellite navigation to rear-view camera and parking sensors.

### EXTERIOR COLOURS >

Add some sparkle to your car with a metallic paint.

### WHEELS AND TYRES >

Why not upgrade to a set of distinctive alloy wheels to give your car more presence.

### PERFORMANCE, FUEL ECONOMY AND EMISSIONS >

Know how many miles you will get around town, the  $CO_2$  figures and the 0–60 time.

### DIMENSIONS >

Ensure your car will fit in the garage and know how much luggage you can take for a long weekend away.

### SPECIFICATIONS >

Towing weights, engine details and other useful details you may need to know.

### ACCESSORIES >

Add some practical touches to your car with our range of quality accessories.

### COMPANY CAR INFORMATION >

Benefit in Kind company car tax, 3 day test drives and P11D.

### FURTHER INFORMATION >

Price protection, vehicle excise duty, our range of additional products and much more.

## **COMBO LIFE RANGE HIGHLIGHTS**



#### VX\_COM\_30075

### DESIGN

### OTR from £22,125

### Standard features include:

### Infotainment:

• AM/FM/DAB digital radio, Bluetooth®, USB audio connection with four speakers

### Interior:

- Height-adjustable driver's seat
- 60/40 split-folding rear seat back
- Air conditioning
- Steering wheel mounted audio controls
- 3.5-inch colour display

### **Exterior**:

- Electrically adjustable/heated door mirrors
- Electrically operated front windows
- Nearside and offside sliding side-access door with opening windows
- Daytime running lights
- Tailgate with heated rear window and wiper
- Body-colour front and rear bumpers
- Side protection mouldings
- Emergency tyre inflation kit

### Safety/security:

- Automatic emergency braking with pedestrian detection
- Electronic stability programme with traction control
- Forward collision alert
- Lane keep assist with lane departure warning
- Automatic lighting control
- Keyless entry and start (on automatic models)
- Cruise control with speed limiter
- Speed sign recognition
- Six airbags Driver drowsiness system



### **ENERGY**

### OTR from £23,650

Features over Design:

### Infotainment:

- Touchscreen infotainment system
- 8-inch colour touchscreen

### Interior:

- Chrome-effect instrument rings
- Chrome-effect interior door handles
- Luggage compartment cover

### **Exterior**:

- Body-colour exterior door mirrors and handles
- Front and rear parking sensors
- Front fog lights
- 16-inch alloy wheels with 205/60 R16 tyres
- Automatic windscreen wipers
- High beam assist
- Body-colour side-protection mouldings

### 7-SEAT

### 7-seat models additionally feature:

- Two individual split-folding and removable third-row seats
- Sliding facility for third-row seats (XL models only)
- Front-seat back pockets
- Two foldable tables with cupholders



### VX\_COM\_30012

ELITE

### OTR from £28,500

### Features over Energy:

### Infotainment:

- Multimedia Navi Pro satellite navigation system
- Wireless charger for mobile devices

### Interior:

- Rear-view child-minder mirror
- Fold-flat front passenger seat
- Dual-zone electronic climate control
- Heated front seats
- Luggage restraint net

### **Exterior:**

- 180° panoramic rear-view camera
- Electrically operated rear windows
- Electrically-foldable door mirrors
- Alloy-effect protective front skid plate
- Glazed tailgate with opening heated window and wash/wipe facility
- Dark-tinted rear windows Roof rails
- 17-inch alloy wheels with 205/55 R17 tyres

### Safety/security:

- Side blind spot alert
- Remote control security alarm system

### 7-SEAT

### OTR from £29,500

### 7-seat models additionally feature:

- 33/33/33 split-folding second-row seats with fold-flat facility
- Two individual split-folding and removable third-row seats

OTR from £24,150



### **DESIGN** ON-THE-ROAD PRICES

	5-sea	Insurance	
	OTR RRP	CO <sub>2</sub> (g/km)	Group
Diesel			
1.5 (100PS) Turbo D S/S BlueInjection	£22,125	142	9E

**Please note:** On-the-road recommended retail prices (RRP) include VAT at 20%, number plates and delivery to Retailer of £700.00 (inc. £116.67 VAT), 12 months' Vehicle Excise Duty and new vehicle first registration fee of £55.00. Excludes fuel and insurance.

S/S = Start/Stop.







### **FEATURES**

### Infotainment:

- AM/FM/DAB digital radio, Bluetooth® audio streaming, Bluetooth® mobile phone portal, USB audio connection
- 3.5-inch colour display
- Four speakers

### Interior convenience/styling:

- Height-adjustable driver's seat
- Air conditioning
- Steering wheel mounted audio controls
- 60/40 split-folding rear seat back

### **Exterior convenience/styling:**

- Keyless entry and start Standard on automatic models only
- Electrically adjustable/heated door mirrors
- Electrically operated front windows with safety autoreverse and one-touch up/down facility
- Nearside and offside sliding side-access door with opening windows
- Daytime running lights
- Tailgate with heated rear window and wiper
- Body-colour front and rear bumpers
- Moulded side-protection mouldings
- 16-inch steel wheels with 205/60 R16 tyres
- Full-diameter wheel covers

### • Emergency tyre inflation kit

### Safety/security:

- Automatic emergency braking with pedestrian detection
- Electronic stability programme with traction control
- Anti-lock braking system
- Forward collision alert
- Emergency brake assist
- Lane keep assist with lane departure warning
- Automatic lighting control
- Cruise control with speed limiter
- Speed sign recognition
- Six airbags
- Driver drowsiness system

## ENERGY



### **ENERGY** ON-THE-ROAD PRICES

	5-sea	t MPV	Insurance	7-sea	7-seat MPV	
	OTR RRP	CO <sub>2</sub> (g/km)	Group	OTR RRP	CO <sub>2</sub> (g/km)	Group
Petrol						
1.2 (110PS) Turbo S/S	£23,650	156	8E	£24,150	159	8E
1.2 (130PS) Turbo S/S auto	£25,950	157	11E	£26,450	161	11E
Diesel						
1.5 (100PS) Turbo D S/S BlueInjection	£23,525	143	9E	£24,025	147	9E
1.5 (130PS) Turbo D S/S BlueInjection	£24,625	144	12E	-	-	-
1.5 (130PS) Turbo D S/S auto BlueInjection	£26,125	148	12E	-	-	-
ENERGY XL ON-THE	E-ROAD	PRICES				
Petrol						
1.2 (110PS) Turbo S/S	£24,550	157	8E	£25,150	161	8E
1.2 (130PS) Turbo S/S auto	-	_	-	£27,450	162	12E
Diesel						
1.5 (100PS) Turbo D S/S BlueInjection	£24,425	145	9E	£25,025	148	8E

Please note: On-the-road recommended retail prices (RRP) include VAT at 20%, number plates and delivery to Retailer of £700.00 (inc. £116.67 VAT), 12 months' Vehicle Excise Duty and new vehicle first registration fee of £55.00. Excludes fuel and insurance.







### **FEATURES**

### Infotainment:

- Touchscreen infotainment system digital radio, Bluetooth<sup>®</sup> audio streaming, Bluetooth<sup>®</sup> mobile phone portal, USB audio connection
- 8-inch colour touchscreen
- Apple CarPlay<sup>™</sup>/Android Auto<sup>™</sup> Six speakers

### **Interior convenience/styling:**

- Height-adjustable driver's seat Air conditioning
- Steering wheel mounted audio controls
- Chrome-effect instrument rings
- Chrome-effect interior door handles
- 60/40 split-folding rear seat back
- Two individual split-folding and removable third-row seats (7-seat models)
- Sliding facility for third row seats (7-seat XL models only)
- Front-seat back pockets (7-seat models)
- Two foldable tables with cupholders (7-seat models)
- Luggage compartment cover

### **Exterior convenience/styling:**

- Keyless entry and start Standard on automatic models only
- Automatic windscreen wipers High beam assist
- Front and rear parking sensors Front fog lights
- Electrically adjustable/heated body-colour door mirrors

- Electrically operated front windows with safety autoreverse and one-touch up/down facility
- Nearside and offside sliding side-access door with opening windows
- Daytime running lights
- Tailgate with heated rear window and wiper
- Body-colour bumpers, door handles and side-access door railcovers
- Body-colour side protection mouldings
- 16-inch alloy wheels with 205/60 R16 tyres
- Emergency tyre inflation kit

### Safety/security:

- Automatic emergency braking with pedestrian detection
- Electronic stability programme with traction control
- Anti-lock braking system
- Forward collision alert
- Emergency brake assist
- Lane keep assist with lane departure warning
- Automatic lighting control
- Cruise control with speed limiter
- Speed sign recognition
- Six airbags Driver drowsiness system





### **ELITE ON-THE-ROAD PRICES**


	5-seat MPV		Insurance	7-seat MPV		e 7-seat MPV		Insurance
	OTR RRP	CO <sub>2</sub> (g/km)	Group	OTR RRP	CO <sub>2</sub> (g/km)	Group		
Petrol								
1.2 (130PS) Turbo S/S auto	£28,500	160	11E	£29,000	163	12E		
Diesel								
1.5 (130PS) Turbo D S/S auto BlueInjection	£28,675	149	14E	£29,500	153	15E		
ELITE XL ON-THE-R	OAD PR	ICES						
Diesel								
1.5 (130PS) Turbo D S/S auto BlueInjection	-	_	-	£30,500	153	14E		

Please note: On-the-road recommended retail prices (RRP) include VAT at 20%, number plates and delivery to Retailer of £700.00 (inc. £116.67 VAT), 12 months' Vehicle Excise Duty and new vehicle first registration fee of £55.00. Excludes fuel and insurance.

S/S = Start/Stop.







### **FEATURES**

### Infotainment:

- Touchscreen infotainment system digital radio, Bluetooth<sup>®</sup> audio streaming, Bluetooth<sup>®</sup> mobile phone portal, USB audio connection
- 8-inch colour touchscreen
- Satellite navigation system
- Wireless charger for mobile devices
- Apple CarPlay<sup>™</sup>/Android Auto<sup>™</sup> Six speakers

### Interior convenience/styling:

- Dual-zone electronic climate control
- Heated front seats
- Steering wheel mounted audio controls
- Rear-view child-minder mirror
- Fold-flat front passenger seat
- 60/40 split-folding rear seat back (5-seat models)
- 33/33/33 split-folding second-row seats with fold-flat facility (7-seat models)
- Two individual split-folding and removable third-row seats (7-seat models)
- Sliding facility for third row seats (7-seat XL models only)
- Front-seat back pockets (7-seat models)
- Two foldable tables with cupholders (7-seat models)
- Luggage compartment cover
- Luggage restraint net

### **Exterior convenience/styling:**

- Keyless entry and start
- Automatic windscreen wipers High beam assist
- Front and rear parking sensors
- Electrically operated front windows
- Electrically operated rear windows
- Glazed tailgate with opening heated window and wash/wipe facility
- Body-colour bumpers, door handles and side-access door railcovers
- Alloy-effect protective front skid plate
- Electrically-foldable door mirrors
- Advanced Park Assist
- Dark-tinted rear windows Roof rails
- 17-inch alloy wheels with 205/55 R17 tyres
- Emergency tyre inflation kit

### Safety/security:

- Automatic emergency braking with pedestrian detection
- Forward collision alert
- Lane keep assist with lane departure warning
- Automatic lighting control Side blind spot alert
- Front fog lights
- Remote control security alarm system
- Cruise control with speed limiter
- Speed sign recognition
- Six airbags Driver drowsiness system

## **COMBO LIFE PRICES**

	Pack Code	Fuel Type	Price (£)	VAT (£)	Total (£)	On-the-road RRP (£)	Financial Year 2020/21 BiK 20% (£)	WLTP Combined CO <sub>2</sub> (g/km) <sup>#</sup> – pack code	Insurance Groups
DESIGN									
1.5 (100PS) Turbo D	DF26 HE5M	Diesel	17,629.17	3,525.83	21,155	22,125	112.92	142	9E
ENERGY									
1.2 (110PS) Turbo	DL26 EQ6O	Petrol	18,629.17	3,725.83	22,355	23,650	130.63	156	8E
1.2 (130PS) Turbo auto	DL26 EF8O	Petrol	20,545.83	4,109.17	24,655	25,950	143.67	157	11E
1.5 (100PS) Turbo D	DL26 HE5O	Diesel	18,795.83	3,759.17	22,555	23,525	120.15	143	9E
1.5 (130PS) Turbo D	DL26 HG6O	Diesel	19,712.50	3,942.50	23,655	24,625	125.83	144	12E
1.5 (130PS) Turbo D auto	DL26 HD8O	Diesel	20,962.50	4,192.50	25,155	26,125	137.88	148	12E
ENERGY (7-seat)									
1.2 (110PS) Turbo	DL26 EQ6Q	Petrol	19,045.83	3,809.17	22,855	24,150	133.47	159	159
1.2 (130PS) Turbo auto	DL26 EF8Q	Petrol	20,962.50	4,192.50	25,155	26,450	150.82	161	161
1.5 (100PS) Turbo D	DL26 HE5Q	Diesel	19,212.50	3,842.50	23,055	24,025	126.68	147	147
ENERGY XL									
1.2 (110PS) Turbo	DL26 EQ6R	Petrol	19,379.17	3,875.83	23,255	24,550	135.73	157	8E
1.5 (100PS) Turbo D	DL26 HE5R	Diesel	19,545.83	3,909.17	23,455	24,425	128.82	145	12E
ENERGY XL (7-seat)									
1.2 (110PS) Turbo	DL26 EQ6X	Petrol	19,879.17	3,975.83	23,855	25,150	143.23	161	8E
1.2 (130PS) Turbo auto	DL26 EF8X	Petrol	21,795.83	4,359.17	26,155	27,450	156.65	162	12E
1.5 (100PS) Turbo D	DL26 HE5X	Diesel	20,045.83	4,009.17	24,055	25,025	132.02	148	8E
ELITE									
1.2 (130PS) Turbo auto	DN26 EF8E	Petrol	22,670.83	4,534.17	27,205	28,500	162.77	160	11E
1.5 (130PS) Turbo D auto	DN26 HD8E	Diesel	23,087.50	4,617.50	27,705	28,675	151.48	149	14E
ELITE (7-seat)									
1.2 (130PS) Turbo auto	DN26 EF8F	Petrol	23,087.50	4,617.50	27,705	29,000	165.68	163	12E
1.5 (130PS) Turbo D auto	DN26 HD8F	Diesel	23,504.17	4,700.83	28,205	29,500	158.97	153	15E
ELITE XL (7-seat)									
1.5 (130PS) Turbo D auto	DN26 HD8G	Diesel	24,337.50	4,867.50	29,205	30,500	164.47	153	14E

#### Combo Life's petrol and diesel engines meet the Real Driving Emissions Step 2 (RDE2) standards.

#### WLTP Combined $CO_2$ (g/km) figures, valid 3 March 2020, are based on a configured vehicle as per pack code for UK with no options fitted.

<sup>#</sup>Fuel consumption and CO<sub>2</sub> figures are determined according to the WLTP test cycle. CO<sub>2</sub> figures, BiK values and RRP pricing shown above are for a standard vehicle without any additional optional equipment. CO<sub>2</sub> figures are used to calculate Vehicle Excise Duty (VED) for the first registration of the vehicle and BiK. The addition of optional extras could increase the certified CO<sub>2</sub> emission output. This in turn may affect the amount of VED payable upon registration, and, for company car drivers, the P11D value and the amount of Benefit in Kind (BiK) tax payable. Figures shown are for comparison purposes and should only be compared to the fuel consumption and CO<sub>2</sub> values of other cars tested to the same technical standard. The fuel consumption achieved, and CO<sub>2</sub> produced, in real world conditions will depend upon a number of factors including, but not limited to: the accessories fitted (pre and post registration); variations in weather; driving styles and vehicle load. The WLTP (Worldwide Harmonised Light Vehicles Test Procedure) is used to measure fuel consumption and CO<sub>2</sub> figures. Full data relating to WLTP test cycles can be found at: www.vauxhall.co.uk/wltp

Please note: On-the-road recommended retail prices (RRP) include number plates and delivery to Retailer of £700.00 (inc. £116.67 VAT), 12 months' Vehicle Excise Duty and new vehicle first registration fee of £55.00. Excludes fuel and insurance. Company Car Benefit in Kind (BiK) rates are monthly based on the standard paint price. Vauxhall Motors Limited reserves the right to change, amend or withdraw sales allowances and/or amend pricing at any point in time in anticipation of any tariffs, duties taxes or other costs that Vauxhall Motors believes may increase its cost of importation and/or supply of vehicles after the 31st December 2020.

### SAFETY

### **Driver/passenger airbags**

• Driver's airbag • Front passenger's airbag • Two front seat side-impact airbags • Full-size curtain airbag

### Seatbelts

- Lap and diagonal inertia-reel seatbelts (height-adjustable front)
- Front body-lock diagonal seatbelt pretensioner system Tightens the seatbelt during the early stage
- Drivers and front passenger's lap belt pretensioner system
- Front seatbelt force limiters Reduces potential upper body injuries during a frontal impact
- Anti-submarining ramps in front seats Help prevent occupants sliding underneath the lap belt durin
- 'Seatbelt unfastened' audible warning and warning light.

#### Child safety

- Deactivation switch for front passenger's front and side-impact airbags Permits the safe use of a ch
- ISOFIX child seat mountings incorporating top tether anchor points located on second-row rear seat child safety seats to be securely fixed into the car. The ISOFIX mounting system reduces forward move easier to install.
- Child-proof locks on rear doors

#### **Driver/passenger safety**

• Energy-absorbing steering column • Side-impact protection beams • Reinforced passenger safety c

#### **Braking and stability**

- Electronic stability programme Anti-lock braking system Corner stability control Traction contro
- Engine drag torque control Improves directional stability by preventing the driven wheels from locking the influence of engine braking.
- Emergency brake assist Electronic brakeforce distribution

#### Tyre pressure

Deflation detection system

	Option code	Design	Energy	Elite	Price (£) exc. VAT	Price (£ inc. VA
ags for driver and front and outer rear seat passengers		•	•	•		
ges of a frontal impact.		•	•	•		
ring a collision.						
child seat in the front passenger seat. ats (does not include child seat) – Allows ISOFIX ovement in an accident and makes the child seat		•	•	•		
cell • Deformation zones front and rear		•	•	•		
rol • Hill start assist king on slippery surfaces under		•	•	•		
		•	•	•		



### **DRIVER ASSISTANCE**

### Cruise control with speed limiter and intelligent speed adaptation

The cruise control feature enables you to maintain a constant speed – making it ideal for economical n set to ensure that you do not exceed the speed limit and can be easily overridden if required. Working new speed limit is detected a message appears in the driver information display. You can then set the press on a steering wheel button.

### Front camera system

A range of class-leading driver assistance and safety features are controlled by the front camera syste

### Lane keep assist with lane departure warning

If the driver has not actively steered or signalled, the lane departure warning system provides gentle st outside of lane markings at speeds above 40mph.

• Warning light in instrument cluster • Audible warning • Facia on/off switch

### Speed sign recognition

Detects and then displays speed limits, reducing uncertainty and the risk of speeding.

• Recognises different speed signs, including temporary speed restrictions • Displays reminder in the

#### **Driver drowsiness system**

The system monitors driving time and driving behaviour to help prevent accidents caused by tiredness

### Forward collision alert

The system operates automatically from 3mph and gives an audible warning as well as a visual warning

• = Standard equipment.

	Option code	Design	Energy	Elite	Price (£) exc. VAT	Price (£ inc. VA
motorway driving. The speed limiter function can be g in conjunction with speed sign recognition, when a e cruise control to the new speed limit with a simple		•	•	•		
tem.						
steering correction and warns when the car moves		•	•	•		
e instrument cluster						
ess.						
ng when approaching another vehicle too quickly.		•	•	•		
	1					



### DRIVER ASSISTANCE CONTINUED

### Automatic emergency braking with pedestrian detection

The system works automatically in conjunction with forward collision alert, at speeds between 3mph a If no avoiding action is taken by the driver, at speeds below 19mph the system automatically slows the At speeds from 19mph to 70mph it brakes automatically to reduce speed by a maximum of 30mph – T him/herself. The operational speed range of the system depends on the detected obstacle (mobile tar pedestrian: from 3 to 37mph). Vauxhall driver assistance systems are intended to support the driver with remains responsible for the driving task.

### **Parking sensors**

- Front and rear parking distance sensors with audible warning
- Rear parking distance sensors with audible warning

### **Parking Pack**

Intelligent ultrasonic sensors form part of the solution for today's crowded roads and car parks – Deli protecting you on the open road.

- Only available in conjunction with optional navigation unit.
- Front and rear parking distance sensors 180° panoramic rear-view camera Side blind spot alert
- Electrically operated rear windows Front fog lights

### **Parking Pack**

Intelligent ultrasonic sensors form part of the solution for today's crowded roads and car parks – Deli protecting you on the open road.

- Only available in conjunction with optional navigation unit.

• 180° panoramic rear-view camera • Side blind spot alert • Electrically foldable door mirrors • Electri

### Adaptive cruise control

- Diesel manual models. Only available in conjunction with Winter Pack.

	Option code	Design	Energy	Elite	Price (£) exc. VAT	Price (£ inc. VA
and 70mph, and detects both vehicles and pedestrians. The vehicle to a full stop with emergency braking of 0.9g. To reduce speed even further the driver must brake arget: from 3 to 53mph; fixed target: from 3 to 70mph; within the system-imminent limitations. The driver		•	•	•		
			•	•		
	UD7	0			166.67	200.00
elivering exceptional assistance both when parking and • Electrically foldable door mirrors	OL5	Ο			750.00	900.00
elivering exceptional assistance both when parking and	OL5		0	•	333.33	400.00
	K38		0		208.33	250.00



0

00

00

### DRIVER ASSISTANCE CONTINUED

### Advanced park assist

Advanced park assist not only detects suitable parking spaces but also expertly steers into them for yareverse and brake. The system works with both parallel and bay parking.

- Automatic pull-out function Ultrasonic side sensors identify suitable parking spaces at speeds up t
- Detailed forward/reverse instructions are shown in the instrument cluster
- Only available when the optional Parking Pack is specified.

### Head-up display

The head-up display projects key information onto the windscreen so that the driver's eyes remain on

The display is adjustable for height and brightness.

### Displays:

• Navigation directions (where fitted) • Speedometer • Rev counter • Set speed of cruise control and s

### **All Weather Pack**

For those drivers who regularly take their vehicle off road, this pack helps the driver cope with whatever **Please note:** The All Weather Pack option affects CO<sub>2</sub> emissions which may result in a change in Vehicle IntelliGrip: A choice of five selectable modes to suit the driving conditions: ESP on, ESP off, snow, many result in a change in Vehicle Option of the driver compared option of the driver compared option of the driver compared option.

### Sight and Light Pack

- High beam assist Rain-sensitive windscreen wipers
- Standard on automatic models.

### Automatic lighting control

	Option code	Design	Energy	Elite	Price (£) exc. VAT	Price (£ inc. VA
you. All you have to do is to drive forward or to 12mph • Fully automated steering	UFQ		0	•	166.67	200.00
n the road at all times. speed limiter • Forward collision alert	UV6		0	0	295.83	355.00
ever conditions they encounter. hicle Excise Duty. mud or sand • Includes all-weather tyres	PS4	0	0		341.67	410.00
	CWX	0	•	•	125.00	150.00



### SECURITY

### Standard security features

- Electronically protected audio equipment Engine deadlock immobiliser Visible Vehicle Identificat
- Locking wheel nuts (Energy models only)

### **Remote control central locking**

- Operates on doors, tailgate and fuel filler flap Deadlocking Driver's internal central locking activat
- Two folding keys, each with integral remote control function

### Remote control security alarm system

- Remote control (operates in conjunction with central locking) Bonnet protection Prevents access
- Visible security LED on facia Luggage protection Monitors the luggage compartment preventing
- Door protection Monitors the position of all doors
   Ultrasonic intrusion sensor
   Power alarm soun
- Vehicle theft attempt and diagnostic indication Shows in the display any attempt to enter or steal

### **DRIVER INFORMATION**

### Instrumentation

- Speedometer Rev counter Fuel gauge with low fuel level warning light Water temperature gauge
- Shift-up indication light (manual models only) Indicates when to change gear for optimum fuel ecor

#### Driver information display (centrally located in instrument cluster)

• Displays trip computer data • Total mileage • Service-due indicator • Deflation detection system • 3

#### Multi-function trip computer (displayed on driver information display)

• Trip mileage • Vehicle range based on remaining fuel • Average speed • Average fuel economy • Inst

#### Central facia display (format dependent on infotainment unit)

- Audio information Digital clock with automatic RDS time adjustment Outside air temperature wit
- Additional features dependent on infotainment unit (see infotainment for details)

	Option code	Design	Energy	Elite	Price (£) exc. VAT	Price (£ inc. VA
ation Number (VIN)		•	•	•		
ation switch		•	•	•		
s to the engine bay. g access. nder I the vehicle during driver absence.	PS6	0	0	•	166.67	200.00

ge with warning light onomy.	•	•	•	
3.5-inch colour information display		•	•	
stantaneous fuel economy	•	•	•	
with ice warning function		•		



### SEATING AND COMFORT

### Adjustable steering column

Reach and rake-adjustable steering column

### **Comfort front seats**

Driver's seat:

Height 
 Reach 
 Backrest 
 Manual lumbar adjustment 
 Armrest 
 Under seat storage 
 Four-way a

### Front passenger's seat:

• Reach • Backrest • Four-way adjustable head restraint

#### **Rear seating**

#### Second-row:

- Three-person layout 60/40 split-folding rear seat Height-adjustable and removable head restraints
- ISOFIX child seat mountings incorporating top tether anchor points located on rear seats (does not in to be securely fixed into the car. The ISOFIX mounting system reduces forward movement in an accid

• Three-person layout 33/33/33 individual split-folding second-row seats with sliding function (XL mod

- Height-adjustable and removable head restraints
- ISOFIX child seat mountings incorporating top tether anchor points located on rear seats (does not in

#### **Rear seating**

Third-row (7-seat models):

• Two individual removable/folding seats • Height-adjustable and removable head restraints

#### Seat trim:

• Mistral Grey with Curitiba fabric seat trim inserts

• Mistral Grey with Angora Stripe fabric seat trim inserts

• = Standard equipment.

	Option code	Design	Energy	Elite	Price (£) exc. VAT	Price (£ inc. VA
			•	•		
adjustable head restraint		•	•	•		
ts include child seat) – Allows ISOFIX child safety seats ident and makes the child seat easier to install		•	•			
odels only) plus fold-flat facility include child seat)				•		
			•	•		



### **HEATING AND VENTILATION**

### Air conditioning

• Air recirculation facility • Cabin particulate filter – Removes dust, airborne particles and pollen. • Mult

### Electronic climate control including air conditioning

- Dual-zone control Allowing different, temperature settings for driver and front passenger. Advanc
- Partial air recirculation Faster warm up/cool down. Cabin particulate filter Removes dust, airborr
- Automatic air direction and fan speed with manual override LCD temperature display Illuminated

### Winter Pack

- Heated leather-covered steering wheel Heated front seats
- Not available on automatic models.

### **INTERIOR CONVENIENCE AND STORAGE**

### Mirrors

• Dipping rear-view mirror • Driver's sunvisor incorporating vanity mirror with cover

#### **Front compartments**

- Two facia-mounted drinks holders Two drinks holders in centre console Large open storage pocke
- Small open storage compartment behind gear knob Two large and two small open door pockets •
- Full-width overhead storage shelf with ambient lighting

#### Sunroof/storage

- Full-length panoramic glass sunroof with overhead storage and ambient lighting
- Storage compartments above rear seats with additional access from rear load area
- Not available on XL models or 7-seat models.

#### **Rear compartments**

• Two door pockets

#### Luggage area

• Luggage compartment cover

• = Standard equipment. O = Optional at extra cost.

	Option code	Design	Energy	Elite	Price (£) exc. VAT	Price (£ inc. VA
ulti-speed fan • Illuminated controls		•	•			
nced predictive logic control system using sun sensors rne particles and pollen. d controls	CJ2	0	0	•	166.67	200.00
	XIBV	0	0		250.00	300.00

		•	•	•		
ket behind infotainment screen • Open storage compartment below glovebox		•	•	•		
	C2K		0		700.00	840.00
		•		•		



### INTERIOR CONVENIENCE AND STORAGE C

### **Child Pack**

- Rear-view child-minder mirror Located above the regular rear-view mirror and lets the driver as we and the tailgate whilst maintaining full concentration on the road ahead.
- Rear side window sunblind Fold-flat passenger seat Luggage restraint net Only available on 7-seat models.

### MECHANICAL

### **Front-wheel drive**

Five-speed manual gearbox – 1.5 (100PS) diesel models.

Six-speed manual gearbox – 1.2 Petrol/1.5 (130PS) diesel models.

Eight-speed automatic transmission – Available on 1.2 (130PS)/1.5 (130PS) models.

### INFOTAINMENT

### Radio

**Onboard features:** 

• AM/FM stereo radio • DAB Digital radio • RDS with Traffic Programme • 20 watts per channel output **Media connections:** 

• USB connection with iPod control • Bluetooth® A2DP audio streaming (Advanced Audio Distribution

### Mobile phone portal:

• Bluetooth<sup>®</sup> connectivity • Handsfree calls via steering wheel controls • Vehicle microphone

CONTINUED	Option code	Desig	Energ	Elite	Price (£) exc. VAT	Price (£ inc. VA
vell as the front seat passenger keep an eye on the kids	WV6		Ο		250.00	300.00
ut						
on Profile)						

 $\geq$ 



### **INFOTAINMENT CONTINUED**

### **Multimedia**

### **Onboard features:**

- 8-inch colour touchscreen AM/FM stereo radio with 25 Station presets DAB Digital radio
- RDS with Traffic Programme 20 watts per channel output Four speakers

### Media connections:

• USB connection with iPod control • Bluetooth® A2DP audio streaming (Advanced Audio Distribution

### Mobile phone portal:

- Bluetooth<sup>®</sup> connectivity Handsfree calls via steering wheel controls Vehicle microphone
- Phone book access Contacts/last calls/missed calls etc. are mirrored on the display and are easily n (features dependent on mobile phone).

### Smartphone interface:

 Apple CarPlay<sup>™</sup>
 Android Auto<sup>™</sup> – Smartphone projection that allows operations via voice comman music playback.

### Multimedia Navi Pro

### **Onboard features:**

- 8-inch colour touchscreen AM/FM stereo radio with 25 Station presets DAB Digital radio
- RDS with Traffic Programme 20 watts per channel output Four speakers

### Navigation features:

- Satellite navigation system 3D street level mapping European coverage Structured or one-box
- Points-of-interest search Eco routing Map updates via USB

### Media connections:

USB connection with iPod control
 Bluetooth<sup>®</sup> A2DP audio streaming (Advanced Audio Distribution)

### Mobile phone portal:

- Bluetooth<sup>®</sup> connectivity Handsfree calls via steering wheel controls Vehicle microphone
- Phone book access Contacts/last calls/missed calls etc. are mirrored on the display and are easily n (features dependent on mobile phone).

### Smartphone interface:

• Apple CarPlay<sup>™</sup> • Android Auto<sup>™</sup> – Smartphone projection that allows operations via voice comman music playback.

	Option code	Design	Energy	Elite	Price (£) exc. VAT	Price (£) inc. VAT
on Profile) navigated using the touchscreen and, touchscreen and buttons to control apps and	105	Ο			166.67	200.00
a destination entry on Profile) navigated using the touchscreen and, touchscreen and buttons to control apps and	106	Ο	Ο		541.67 375.00	650.00



### **INFOTAINMENT CONTINUED**

### Steering wheel mounted audio controls

### **Power supply**

- 12-volt electrical accessory socket in centre console 12-volt electrical accessory socket (passenger s
- USB charging point in glovebox USB charging/infotainment points Infotainment unit and rear of

### **230-volt electrical accessory socket**

• 230-volt electrical accessory socket – In lieu of passenger side 12-volt electrical accessory socket.

### Wireless charging

• Wireless charger for mobile devices – Inductive wireless charging facility in lower facia.

### **EXTERIOR STYLING AND CONVENIENCE**

### Body styling

- Chrome-effect front grille bar 
   Body-colour door handles/mirrors 
   Body-colour bumpers, side-prot
- Alloy-effect protective front skid plate
- Chrome-effect front grille bar Body-colour bumpers

### Windscreen/windows

- Solar heat-absorbing windscreen Two-speed windscreen wipers with variable intermittent wipe
- Electrically operated front windows with safety autoreverse and one-touch facility Tinted windows
- Heated rear window Intermittent rear window wash/wipe
- Dark-tinted rear windows
- Only available when Parking Pack and Tailgate with opening window options are specified.

	Option code	Design	Energy	Elite	Price (£) exc. VAT	Price (£ inc. VA
<sup>,</sup> side) f centre console.		•	•	•		
	KI5	0	0	0	41.67	50.00
	K4C	0	0	•	87.50	105.00
				·		

otection mouldings and sliding rail cover			•		
S		•	•		
	AKO		0	91.67	110.00



### **EXTERIOR STYLING AND CONVENIENCE C**

### **Door mirrors**

• Twin electrically adjustable/heated door mirrors • Manually folding door mirrors – Electrically foldable

• Electrically foldable door mirrors

### Tailgate

• Glazed tailgate with heated window and wash/wipe facility

- Glazed tailgate with opening heated window and wash/wipe facility
- Only available with Parking Pack and dark-tinted rear windows.

#### Tow bar

• Detachable tow bar • Trailer stability programme integrated into ESP system

#### **Roof rails**

ble door mirrors on Elite models.   Image: Construction of the models.   I	CONTINUED	Option code	Design	Energy	Elite	Price (£) exc. VAT	Price (£ inc. VA
	ole door mirrors on Elite models.		•		•		
			•	•	•		
J20 O • 254.17 305.0		J20		0	•	254.17	305.00
VQ9 O O O 500.00 600.0		VQ9	0	0	0	500.00	600.00
E2R O O • 125.00 150.0		E2R	0	0		125.00	150.00




\_\_\_\_\_

00

00

0

## **EXTERIOR COLOURS**



The colours reproduced may vary slightly from the actual paint colour. As a result they should be used as a guide only. Your Vauxhall Retailer has a comprehensive display of our paint samples.

• = Standard equipment. O = Optional at extra cost.

	Design	Energy	Elite	Price (£) exc. VAT	Price (£) inc. VAT
Jade_G2o	•	•			
oneGrey_G4o					
Grey_G4i	0	Ο	0	475.00	570.00



## WHEELS AND TYRES

Full-size steel spare wheel (in lieu of emergency tyre inflation kit)



### 16-inch steel wheels with full diameter wheel covers

- 205/60 R 16 tyres
- Emergency tyre inflation kit (in lieu of spare wheel)



### 16-inch seven-spoke alloy wheels

- 205/60 R 16 tyres
- Emergency tyre inflation kit (in lieu of spare wheel)



### 17-inch alloy wheels

- 205/55 R 17 tyres
- Emergency tyre inflation kit (in lieu of spare wheel)

Option code	Design	Energy	Elite	Price (£) exc. VAT	Price (£ inc. VA
RU9	0	0	0	91.67	110.00



## PERFORMANCE, FUEL ECONOMY AND EMISSIONS

		rmance urer's figures)		conomy es/100km) <sup>#</sup>	—	nissions ′km <sup>#</sup>		nicle e Duty*	BiK rates from
	Maximum speed (mph)	Acceleration 0-60mph (sec)	Combined Low	Combined High	Combined Low	Combined High	First year rate	Standard rate	– 2020/21 tax year
COMBO LIFE	·								
1.2 (110PS) Turbo	109	11.9	37.5 (7.5)	40.9 (6.9)	156	170	£540	£145	34%
1.2 (130PS) Turbo automatic	tba	tba	40.3 (7.0)	40.3 (7.0)	157	170	£540	£145	34%
1.5 (100PS) Turbo D BlueInjection	107	12.7	42.2 (6.7)	52.3 (5.4)	142	176	£215	£145	31%
1.5 (130PS) Turbo D BlueInjection	115	10.6	44.8 (6.3)	51.3 (5.5)	144	164	£215	£145	31%
1.5 (130PS) Turbo D BlueInjection automatic	114	11.4	45.2 (6.2)	50.4 (5.6)	142	164	£215	£145	32%
COMBO LIFE XL									
1.2 (110PS) Turbo	109	12.0	37.5 (7.5)	40.9 (6.9)	157	170	£540	£145	34%
1.5 (100PS) Turbo D BlueInjection	107	12.9	42.2 (6.7)	51.3 (5.5)	148	164	£215	£145	32%
COMBO LIFE (7-SEAT)**									
1.2 (110PS) Turbo	109	11.8	37.5 (7.5)	40.3 (7.0)	159	170	£540	£145	34%
1.2 (130PS) Turbo automatic	tba	tba	40.3 (7.0)	39.2 (7.2)	161	170	£540	£145	35%
1.5 (100PS) Turbo D BlueInjection	106	12.7	42.2 (6.7)	50.4 (5.6)	147	176	£215	£145	32%
1.5 (130PS) Turbo D BlueInjection automatic	114	11.4	45.2 (6.2)	48.7 (5.8)	153	164	£540	£145	33%
COMBO LIFE XL (7-SEAT)**	·								
1.2 (110PS) Turbo	109	12.0	37.5 (7.5)	39.8 (7.1)	161	170	£540	£145	35%
1.2 (130PS) Turbo automatic	tba	tba	40.3 (7.0)	39.2 (7.2)	157	170	£540	£145	35%
1.5 (100PS) Turbo D BlueInjection	106	13.0	42.2 (6.7)	49.5 (5.7)	148	176	£215	£145	32%
1.5 (130PS) Turbo D BlueInjection automatic	114	11.4	45.2 (6.2)	48.7 (5.8)	153	164	£540	£145	33%

<sup>#</sup>Figures shown are for comparison purposes and should only be compared to the fuel consumption and CO<sub>2</sub> values of other cars tested to the same technical standard. The fuel consumption achieved, and CO<sub>2</sub> produced, in real world conditions will depend upon a number of factors including, but not limited to: the accessories fitted (pre and post registration); variations in weather; driving styles and vehicle load. The WLTP (Worldwide Harmonised Light Vehicles Test Procedure) is used to measure fuel consumption and CO<sub>2</sub> figures. The CO<sub>2</sub> figures display a range

m

to reflect the highest value for the highest emitting version with all available options added, through to a minimum value to represent the lowest emitting version in standard specification.

<sup>\*</sup>Correct at time of publication. \*\*Available on Energy/Elite models only.

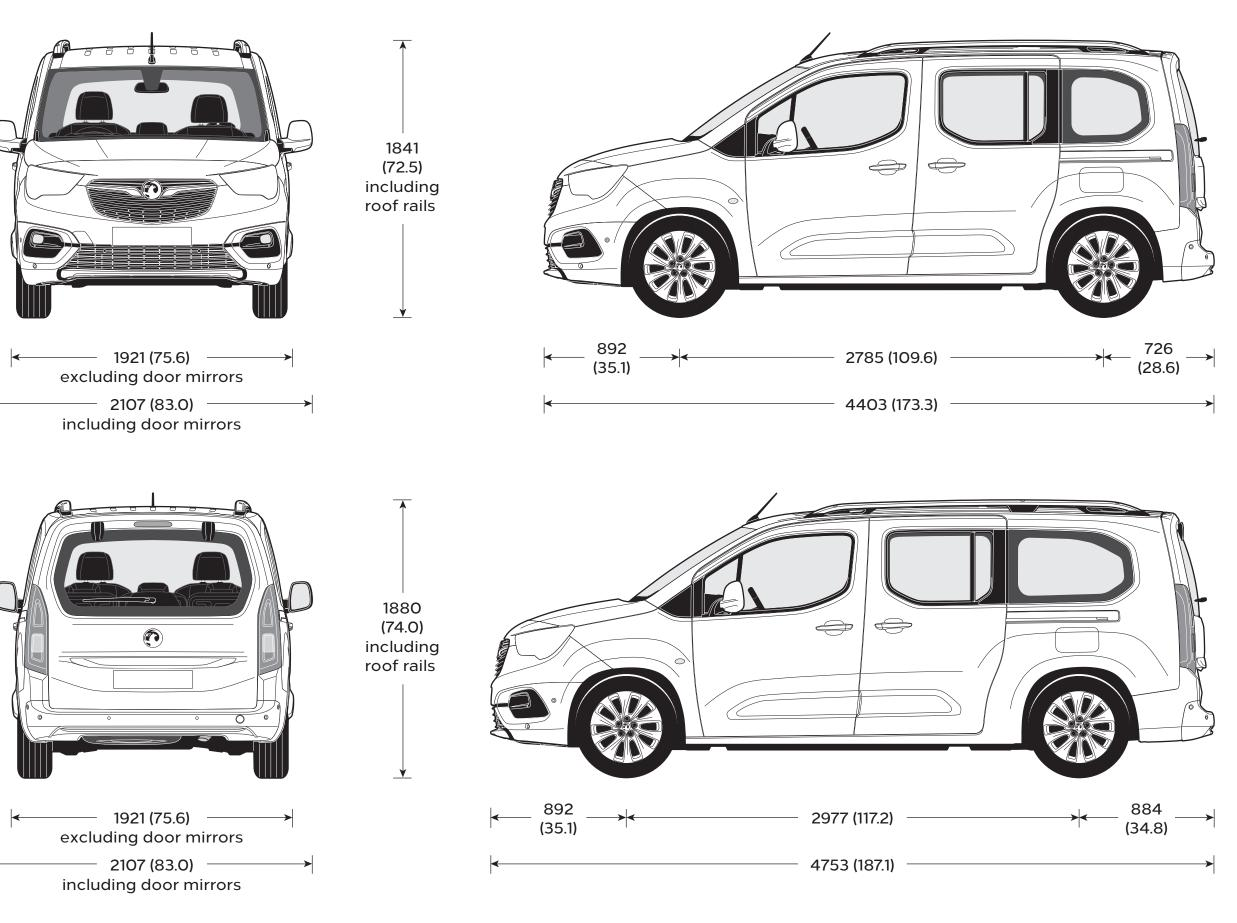
## DIMENSIONS

Loadspace Dimensions	LIFE	LIFE XL
Maximum load floor length – passenger seat folded	2700 (106.3)	3050 (120.1)
Maximum load length – behind front seats	1880 (74.0)	2230 (87.8)
Maximum load length – behind second-row seats	914 (36.0)	1350 (53.1)
Maximum load length – behind third-row seats*	236 (9.3)	418 (16.5) – 566 (22.3)
Maximum load height	1126 (44.3)	1119 (44.0)
Maximum load width	1195 (47.0)	1195 (47.0)
Maximum width between wheel arches	1149 (45.2)	1129 (44.4)
Loading height	584 (23.0)	620 (24.4)
Maximum tailgate aperture width	1087 (42.8) – 1241 (48.9)	1087 (42.8) – 1241 (48.9)
Maximum tailgate aperture height	1126 (44.3)	1126 (44.3)
Maximum height under raised tailgate	1892 (74.5)	1892 (74.5)
Maximum side-access aperture width	640 (25.2) – 745 (29.3)	640 (25.2) – 745 (29.3)
Maximum side-access aperture height	1145 (45.1)	1145 (45.1)
Luggage Capacities** litres (cu.ft.)		
Behind front-row seats to glassline	1414 (49.9)	1672 (59.0)
Behind front-row seats to roof	2126 (75.1)	2693 (95.1)
Behind second-row seats to glassline	597 (21.1)	850 (30.0)
Behind second-row seats to roof	983 (34.7)	1538 (54.3)
Behind third-row seats*	571 (20.2)	806 (28.5)

All measurements are in mm (inches) unless stated otherwise.

\*Energy/Elite models only.

\*\*Measured using the ECIE method.







## SPECIFICATIONS

### Transmission

**Five-speed manual gearbox:** 1.5 (100PS) Turbo D models.

Six-speed manual gearbox: 1.2 (110PS) Turbo/1.5 (130PS) Turbo D models.

**Eight-speed automatic transmission:** 1.2 (130PS) Turbo/1.5 (130PS) Turbo D models.

Replacing the traditional lever, the automatic transmission selection-mode dial/drive wheel is an innovation solution that is both elegant and intuitive. By simply twisting the dial, the following modes can be selected:

- Park, for when the vehicle is stationary and the wheels are locked
- Drive, for automatic forward motion
- Neutral, for when the vehicle is stationary, wheels are free
- Reverse, for automatic backward motion

### Fuel tank capacity

61 Litres (13.4 gallons) – Petrol models. 50 Litres (10.9 gallons) – Diesel models.

### AdBlue tank capacity

17 Litres (3.7 gallons).

### Steering

Turning circle (kerb-to-kerb) – 11.0m (36 ft) Life models, 11.8m (38.7 ft) Life XL models.

#### Weights and Towing Data kg

	Gross vehicle weight	Maximum towing weights Trailer with brakes (without brakes)
COMBO LIFE		
1.2 (110PS) Turbo	2050	1150 (720)
1.2 (130PS) Turbo automatic	2090	1200 (750)
1.5 (100PS) Turbo D	2095	1300 (750)
1.5 (130PS) Turbo D	2080	1420 (750)
1.5 (130PS) Turbo D automatic	2080	1320 (750)
1.2 (110PS) Turbo (7-seat)	2210	1000 (750)
1.5 (100PS) Turbo D (7-seat)	2255	1150 (750)
COMBO LIFE XL		
1.2 (110PS) Turbo	2070	1100 (750)
1.5 (100PS) Turbo D	2115	1250 (750)
1.2 (110PS) Turbo (7-seat)	2240	950 (750)
1.2 (130PS) Turbo automatic (7-seat)	2270	1000 (750)
1.5 (100PS) Turbo D (7-seat)	2285	1100 (750)
1.5 (130PS) Turbo D automatic (7-seat)	2320	1100 (750)

**Gross vehicle weight** is the total permissible weight of the vehicle including passengers and their luggage. The **maximum roof rack loading** should not exceed 100kg on all models. **The maximum towing weights** are based on the ability of the car, with two occupants of 75kg each, to restart on a 12% gradient, which is approximately 1 in 8.3, at sea level. The permitted trailer load applies up to the specified incline and up to an altitude of 1000 metres above sea level. The permissible gross train weight decreases by 10% for every 1000 metres of additional altitude. Any extra weight, such as luggage or additional passengers, should be deducted from the maximum towing weight. Always fit Vauxhall towing attachments and accessories available from your Vauxhall Retailer. They are designed specifically for Vauxhall models and carry a 12-month guarantee. During trailer towing do not exceed a maximum speed of 60mph. This speed limit is also applicable in countries with higher permitted speeds for trailer-vehicle combinations. Pay attention to the local speed limits. For trailers with low driving stability and caravans the use of an oscillation damper is strongly recommended.

## PETROL ENGINES

Engine	1.2 (110PS) Turbo Start/Stop	1.2 (130PS) Turbo Start/Stop
Capacity	1199сс	1199cc
Maximum power	110PS (81kW) @ 5500rpm	130PS (96kW) @ 5500rpm
Maximum torque	205Nm (151 lb.ft.) @ 1750rpm	230Nm (170 lb.ft.) @ 1750rpm
Configuration	3 cylinders, 4 valves per cylinder, double overhead camshafts	3 cylinders, 4 valves per cylinder, double overhead camshafts
Fuel/induction system	Turbocharger. Variable Valve Timing. Direct fuel injection	Turbocharger. Variable Valve Timing. Direct fuel injection
Emission compliance	Euro 6d	Euro 6d
Service interval	16,000 miles or 1 year (whichever occurs sooner)	16,000 miles or 1 year (whichever occurs sooner)

## **DIESEL ENGINES**

Engine	1.5 (100PS) Turbo D Start/Stop BlueInjection
Capacity	1499cc
Maximum power	100PS (75kW) @ 3500rpm
Maximum torque	250Nm (184 lb.ft.) @ 1750rpm
Configuration	4 cylinders, 4 valves per cylinder, double overhead camshafts
Fuel/induction system	Variable-nozzle turbocharger with electric switching. Common rail direct injection
Emission compliance	Euro 6d Diesel Particulate Filter
Service interval	20,000 miles or 1 year (whichever occurs sooner)

1.5 (130PS)	Turbo D	Start/Stor	o BlueInjection
			Biachijeetion

1499cc

130PS (96kW) @ 3750rpm

300Nm (221 lb.ft.) @ 1750rpm

4 cylinders, 4 valves per cylinder, double overhead camshafts

Variable-nozzle turbocharger with electric switching. Common rail direct injection

Euro 6d Diesel Particulate Filter

*c)* 20,000 miles or 1 year (whichever occurs sooner)

## ACCESSORIES

SAFETY	Total (inc. VAT)	
Safety Pack – first aid kit, hi-visibility	v vest	
and small warning triangle	£30	
Warning triangle – Small	£12	
Warning triangle – Large	£20	
First aid kit	£15	
Hi-visibility vest	£9	
PRACTICAL		
Spare bulb kit	£28	
Stretch tow rope – 3 tonne	£36	
Smokers pack	£37	
PROTECTION		
Carpet mats (set of 4)	£48	
Carpet mats for 3rd row seat	£18	
Rubber mats (set of 4)	£38	
Splash Guards – Rear	£64	
Front parking sensors	£437	
Rear parking sensors	£384	
Hard Cargo Liner	£57	
Dog Guard		
Without sunroof	£252	
With sunroof	£257	

TRANSPORT SYSTEMS	Total (inc. V
Roof base carrier <sup>1</sup> (set of 2 bars)	£
Additional roof base carrier (1 bar)	) <del>5</del>
Roof carriers (requires base carrie	er)
Bike roof carrier – Thule Freeride	532 <del>£</del>
Surf board roof carrier – Thule 833	3 £
Kayak roof carrier – Thule 837	£
Ski roof carrier (up to 4 pairs)	
Thule 7324	£
Ski roof carrier (up to 6 pairs)	
Thule 7326	£
Hard shell roof boxes (requires ba	se carrier)
Thule Ocean 80	
(320 litre/1330 x 860 x 370mm)	£
Thule Ocean 200	
(450 litre/1750 x 820 x 450mm)	£3
Thule Motion 800	
(460 litre/2050 x 840 x 450mm)	from £4
Thule Touring 200	
(400 litre/1720 x 820 x 450mm)	£3
Thule Touring 700	
(430 litre/1960 x 780 x 430mm)	£3

Please note: Prices shown are fully fitted and painted, where applicable and include VAT. Please check with your local Vauxhall Retailer for details. It is advisable to ensure your insurance policy is adequate to cover additional fitted accessories. Prices correct at time of publication.

<sup>1</sup>A dedicated T-Track adapter (Thule 697-4 or Thule 697-6) is required for the installation of specific roof boxes, contact your local Vauxhall Retailer for details. <sup>2</sup>Restrictions apply to the use of child seats, please consult your Vauxhall Retailer or request a copy of the Child seats brochure. <sup>3</sup>Without transponder.

VAT)	SECURITY	Total (inc. VAT)
£191	Privacy Shades – Side Rear Windows	5
£96	(tilt/turn window) – set of 2	£46
	Privacy Shades – Side Rear Windows	5
£78	(electric window) – set of 2	£46
£82	Privacy Shades – Quarter Side Rear	
£172	Set of 2	£46
	Privacy Shade – Rear Window	£46
£161	FLEXCONNECT RANGE	
E190	FlexConnect bracket	£28
	FlexConnect hook	£32
	FlexConnect coat hanger	£34
£154	FlexConnect folding table	£77
	FlexConnect iPad Mini cradle	£109
323	FlexConnect iPad (1-4) cradle	£118
	FlexConnect iPad Air cradle	£117
463	FlexConnect Samsung Galaxy cradle	e £107
	CHILD SEATS <sup>2</sup>	
338	BABY-SAFE <sup>3</sup> – 0-13kg/birth to 15 mc	onths £152
384	– ISOFIX base	£263
	DUO ISOFIX <sup>3</sup> – 9-18kg/9 months to 4	4 years
	with top tether kit	£402
	KID <sup>3</sup> – 15-36kg or 4 to 12 years	£182

## COMPANY CAR DRIVER AND FLEET INFORMATION

### High spec, low P11D

As a business and company car driver, you'll find all of our models are seriously fit for fleet; we're talking very low P11D values, generous standard specification and high-tech engines designed for great fuel economy and low emissions - and that's just to get you started.

To get access to even more spec as standard, simply take a step up in the range – low P11D values will continue to apply.

Drivers and businesses all have unique requirements and by taking advantage of low whole-life costs and low company car driver taxation you can get in the driving seat with the spec to suit.

### **Company Car Driver Free 3 Day Test Drive**

Our free\* 3 Day Test Drive programme is open to all Company Car Drivers which allows you to choose any model in the current Vauxhall lineup (exclusions apply). With full insurance cover provided, it gives you a meaningful length of time to make an informed decision about your next company car.

Search Vauxhall 3DTD to book your FREE\* test drive or click the link the below:

### Vauxhall 3 Day Test Drive

\*The free 3 Day Test Drive programme is open to Company Car Drivers and Fleet Decision Makers. Available for UK Mainland only. Terms and conditions apply. Full terms and conditions can be found at vauxhallfleet.co.uk/testdrive/index/terms.

Benefit in kind company car taxation** The car benefit charge will be the car's list price (including VAT, options and accessories fitted, delivery to Retailer and number plates, but excluding Vehicle Excise Duty and new vehicle first registration fee) multiplied by the		CO <sub>2</sub>	Percentage of cars price to be taxed	
		emissions in grams per kilometre	Non-Diesel <sup>††</sup> 2020-21 tax year	Diesel‡ 2020-21 tax year
percentage charge for the $CO_2$ emissions which the car falls (see table opposite). M		Up to 50	12%	_
which the car falls (see table opposite). Multiply this figure by your personal income tax rate (20% <sup>†</sup> for Basic Rate, 40% <sup>†</sup> for Higher Rate) to calculate your annual benefit in kind tax liability. <b>Example:</b>		51–54	13%	_
		55-59	14%	_
		60-64	15%	
Combo Life Design 1.5 (100PS) Turbo D S/S BlueInjection (CO2 emissions 142g/km)		65-69	16%	_
	21,125.00	70-74	17%	-
	(£215.00)	75–79	18%	22%
New vehicle first registration fee	(£55.00)	80-84	19%	23%
Effective list price £20	0,855.00	85-89	20%	24%
dd: Optional two-coat metallic paint	£570.00	90-94	21%	25%
	21,425.00	95-99	22%	26%
	6,642.00			
Senefit in kind tax liability (2020–21 tax year Sasic Rate (20%) tax payer £	) E1,328.40	100-104	23%	27%
	2,656.80	105–109	24%	28%
Please note this Price Guide provides taxation informa	ation as a	110–114	25%	29%
guide only. Vauxhall does not provide taxation guidance. Drivers should always take professional advice on their own tax position. <sup>†</sup> Excludes residents of Scotland.		115–119	26%	30%
		120-124	27%	31%
IK FOR SCOTTISH RESIDENTS ffective 6 April 2018 the Scottish Government have in	troduced	125–129	28%	32%
heir own BiK taxation structure. This only applies to Co ar Drivers that are Scottish taxpayers. HMRC will dete	ompany	130–134	29%	33%
whether or not an individual is a Scottish taxpayer based on		135–139	30%	34%
here their main place of residence is. <b>he BiK rates for Scotland are:</b>		140–144	31%	35%
<ul> <li>Over £12,500-£14,549 Starter Rate 19%</li> <li>Over £14,549-£24,994 Basic Rate 20%</li> </ul>		145–149	32%	36%
Over £24,994-£43,430 Intermediate Rate 21% Over £43,430-£150,000 Higher Rate 41%		150-154	33%	37%
Above £150,000 Top Rate 46%		155–159	34%	37%
		160–164	35%	37%
		165–169	36%	37%
o.uk/fleet		170+	37%	37%

### **Fleet Toolbox**

Discover the facts in our online Toolbox for both Company Car Drivers and Fleet Decision Makers. The Fleet Toolbox has a host of useful calculators, comparators, interactive listings and information. Search Vauxhall Fleet Tools or click the link below:

**Vauxhall Fleet Tool Box** 

### **Contact Vauxhall Fleet**

Please contact one of our dedicated sales teams who will be happy to help with your particular enquiry.

### **Company Car Drivers**

Call: 0345 111 2020 Email: company-car@vauxhallinfo.co.uk

### Telephone lines are open

- Monday to Friday 8:00am–9:00pm
- Saturday and Sunday 9:00am–6:00pm

### **Fleet Decision Makers**

Depending on the size of your fleet of vehicles, we have a dedicated team to handle your enquiries. The lines are open Monday to Friday excluding Bank Holidays.

### 1–24 vehicles

Call: 0845 076 2254 (8:30am-5:00pm)

### 25+ vehicles

Call: 0330 587 8222 (8:30am-5:00pm) Email: vauxhallfleet@vauxhall.co.uk

### **Special Vehicles (Police, Fire and Ambulance)** Call: 01582 409999 (8:30am-5:00pm) Email: vauxhallspecialvehicles@vauxhall.co.uk

<sup>††</sup>Also applies to diesel vehicles that meet the Real Driving Emissions Step 2 (RDE2). <sup>‡</sup>Applies to vehicles that do not meet the Real Driving Emissions Step 2 (RDE2).

To calculate your own personal liability, search: Vauxhall BiK, or click the link below: Vauxhall BiK Tool

## FURTHER INFORMATION

### **On-the-road prices**

To eliminate uncertainty about hidden costs when buying a new car, Vauxhall publishes onthe-road recommended retail prices (RRP) and these are shown in the pricing tables within this price guide. These prices include VAT, number plates and delivery to Retailer of £700.00 (including £116.67 VAT), 12 months' Government Vehicle Excise Duty (see opposite for details) and the DVLA new vehicle first registration fee of £55.00.\*

**Please note:** The on-the-road recommended retail price (RRP) does not include fuel supplied by the Retailer, motor insurance or any other goods or services supplied by agreement between the Retailer and the customer.

### **Price protection**

Order a new Vauxhall for build in the current model year (as confirmed by your Retailer) for delivery no more than three months in advance and the price you are quoted is the price you pay. This is irrespective of any subsequent price rises between placing your order and delivery of your new car, but you must take delivery as soon as the car is available. Vauxhall Motors Limited is not liable for price adjustments caused by Government changes in the rate of VAT (currently 20%), Vehicle Excise Duty, DVLA new vehicle first registration fee or by any other applicable legislation or regulations.

### In the event of an accident

Vauxhall Accident Management helps keep you mobile following an accident. Benefits include vehicle recovery, Vauxhall-approved repairs and contacting your insurer. For more details, visit www.vauxhall.co.uk/AccidentManagement

### Free2Move Lease

Whether you're a big company or a small busine looking for vehicle financing, Free2Move Lease, our business finance specialists, can deliver exactly what you need.

Free2Move Lease is one of the UK's largest lease companies and is also a member of the British Vehicle Rental and Leasing Association (BVRL)

With over 60,000 vehicles in the Free2Move Lease portfolio, Free2Move Lease is able to offer competitive vehicle solutions. In addition Free2Move Lease also offer innovative connected management of servicing and maintenance.

For further information, please contact your local Vauxhall Retailer or visit www.vauxhall.co.uk/offers-finance/ business-leasing.html

### Vehicle Excise Duty

The amount of Vehicle Excise Duty (road fund licence) payable on new cars varies depending on the level of carbon dioxide (CO<sub>2</sub>) emissions produced by the vehicle. CO<sub>2</sub> emissions are measured in grams per kilometre (g/km) travel and divided into 13 charging bands shown in the table opposite.

A 'first year rate' of Vehicle Excise Duty is payable on all new cars and in subsequent years the amount payable reverts to the 'standard rate'. From 1 April 2017 the breakpoints for each of these bands have been revised. Also, for vehicles with a list price over £40,000, including factoryfitted options, an additional £320 is payable for the first five years of standard rate payments.

	CO <sub>2</sub> emissions	Firster		
Band	in grams per kilometre	Petrol <sup>#</sup>	ear rate Diesel†	Standard rate
А	0	£O	£O	£O
В	1–50	£10	£25	£145
С	51-75	£25	£110	£145
D	76-90	£110	£135	£145
E	91–100	£135	£155	£145
F	101–110	£155	£175	£145
G	111–130	£175	£215	£145
Н	131–150	£215	£540	£145
I	151–170	£540	£870	£145
J	171–190	£870	£1,305	£145
K	191–225	£1,305	£1,850	£145
L	226-255	£1,850	£2,175	£145
М	Over 255	£2,175	£2,175	£145

\*Correct at time of issue

<sup>#</sup>Also applies to diesel vehicles that meet the Real Driving Emissions Step 2 (RDE2).

, <sup>†</sup>Applies to vehicles that do not meet the Real Driving Emissions Step 2 (RDE2).

## FURTHER INFORMATION

### **Customer Care Commitment**

For added peace of mind, Vauxhall has an innovative Customer Care Commitment that offers the following:

- Three-year vehicle warranty consisting of a oneyear/unlimited mileage manufacturer's warranty and a second and third year manufacturer's warranty with a 60,000 miles limitation
- Vauxhall Assistance for 12 months from first registration
- Six years' body panel anti-perforation warranty

Please note: Warranty is only available on vehicles sourced from Vauxhall Motors Limited. Terms and conditions apply – please see your Vauxhall Retailer for details.

### Vauxhall Assistance

Vauxhall Assistance is provided automatically with every new Vauxhall for 12 months from first registration and covers everything from accident assistance, roadside recovery and 'at home' service to flat tyres. With Vauxhall Assistance help is literally just a free\* phone call away, 24 hours a day, 365 days a year!

### Protecting the environment

Vauxhall's commitment to the environment is demonstrated by our products' many environmental awards. For even more information on Vauxhall's efforts to achieve an environmentally sustainable future, and how to dispose of your end-of-life vehicle, see www.vauxhall.co.uk/recycling

### Vauxhall Care

This all-inclusive service package is available on Vauxhalls under 10 months old (from date of first registration).

This package offers complete peace of mind for the first 3 years of your Vauxhall's life with fixed monthly payments for the plan duration.

- 3 years' Vauxhall servicing covers first, second and third annual services. Including a brake-fluid change in the second service
- 2 years' Vauxhall Roadside Assistance – first year from us
- First years' MOT\*\* free of charge by your local Vauxhall Retailer

For full terms and conditions and to sign up, visit: vauxhall.co.uk/vauxhallcare

\*Mobile phone users will be charged at their standard tariff.

\*\*First years' MOT is not available for Northern Ireland.

<sup>†</sup>Participating Retailers only.

<sup>++</sup>Should your car need repairing following an accident we provide a courtesy car (subject to availability) for the duration of the repair. Only genuine Vauxhall parts are used. Terms and conditions apply.

<sup>‡</sup>Calls may be recorded. Vauxhall Insurance Services is a trading name of Europa Group Limited which is authorised and regulated by the Financial Conduct Authority. Europa Group Limited's Financial Services Register number 309794. Registered as a limited company in England and Wales No 03279177. Registered Office: Europa House, Midland Way, Thornbury, Bristol, BS35 2JX.

### Vauxhall Service Club

Vauxhall Service Club is available for all Vauxhall owners, and it's free to join. Members benefit from the following:

- 15% off Vauxhall Approved Accessories
- Vauxhall's aged 2-3 Years = 15% off parts and labour
- Vauxhall's aged over 3 Years = 25% off parts and labour
- Half price MOT's (NI excluded)
- Free pre-MOT test inspection (NI only)
- Fixed price AdBlue Refills -Car = £14.99- Van = £24.99
- Access to the Vauxhall Accident Management Programme
- Online service booking available 24/7 with servicing appointments available within 3 days -**Book Online**
- Collection and delivery/onward mobility options
- Complimentary 'Wash and Vac' with all routine services<sup>†</sup>
- Vauxhall trained technicians
- Genuine Vauxhall parts
- Minimum 12 months warranty on parts and labour
- Regular newsletters with exclusive offers, discounts and competitions

Terms and conditions apply. To join visit: vauxhall.co.uk/serviceclub

#### Vauxhall Insurance with added reassurance

Comprehensive cover – Summary of benefits

- Competitive premiums
- Repairs by a Vauxhall-trained technician
- Genuine Vauxhall parts, guaranteed for five years when we repair your car within our Approved Repairer Network
- Free courtesy car as standard when using an Approved Repairer<sup>††</sup>
- 24 hour claims helpline
- Personal Accident benefit
- Cover for audio equipment
- Windscreen cover
- Call for a quote on 0330 678 1130<sup>‡</sup>

#### For more product information

For further information on the Vauxhall range or location of your nearest Vauxhall Retailer please call 0345 600 1500. Alternatively, details can be found on our website at vauxhall.co.uk



# Take the next step:



### Join us online:

### Discover the full Vauxhall range at vauxhall.co.uk >

Privacy Policy: For full details please visit vauxhall.co.uk/privacy

The invoice price, including delivery to Retailer, factory-fitted options, accessories fitted by the Retailer and number plates, is subject to VAT. Some feature descriptions in this guide may refer to, and some illustrations may show, optional equipment not included in the standard delivery. The information contained in this guide was accurate at the time of publication. We reserve the right to make changes in design and equipment. Please note that Vauxhall Retailers are not the agents of Vauxhall Motors Limited and are not authorised to bind Vauxhall Motors Limited by any specific or implied undertaking or representation. It is advisable to ensure that your motor insurance policy provides adequate cover for additional fitted options and accessories. The colours in this guide are only approximate actual colours. Illustrated optional equipment is available at extra charge. Availability, technical features and equipment provided on our vehicles can vary by model. For precise information on the equipment provided on our vehicles, please contact your local Vauxhall Retailer.

Published 5 June 2020 (Amended 6 October 2020) ©2020 Vauxhall Motors Limited Vauxhall Motors Limited, Luton LU4 9TT





