

CONTENTS To find the information you want use the links below to navigate around the guide:

RANGE HIGHLIGHTS >

Explore the New Combo Life range and find your perfect model.

MODELS >

Find all the information you need about your chosen model.

PRICES >

Find on-the-road recommended retail prices.

FEATURES/OPTIONS >

Tailor your chosen model to suit your needs with everything from satellite navigation to rear-view camera and parking sensors.

EXTERIOR COLOURS >

Add some sparkle to your car with a metallic paint.

WHEELS AND TYRES >

Why not upgrade to a set of distinctive alloy wheels to give your car more presence.

PERFORMANCE, FUEL ECONOMY AND EMISSIONS >

Know how many miles you will get around town, the CO₂ figures and the O-60 time.

DIMENSIONS >

Ensure your car will fit in the garage and know how much luggage you can take for a long weekend away.

SPECIFICATIONS >

Towing weights, engine details and other useful details you may need to know.

ACCESSORIES >

Add some practical touches to your car with our range of quality accessories.

COMPANY CAR INFORMATION >

Benefit in Kind company car tax, 3 day test drives and P11D.

FURTHER INFORMATION >

Price protection, vehicle excise duty, our range of additional products and much more.

COMBO LIFE RANGE HIGHLIGHTS



DESIGN OTR from £20,725

Standard features include:

Infotainment:

• AM/FM/DAB digital radio, Bluetooth®, USB audio connection with four speakers

Interior:

- Height-adjustable driver's seat
- 60/40 split-folding rear seat back
- Air conditioning
- Steering wheel mounted audio controls
- 3.5-inch colour display

Exterior:

- Electrically adjustable/heated door mirrors
- Electrically operated front windows
- Nearside and offside sliding side-access door with opening windows
- Daytime running lights
- Tailgate with heated rear window and wiper
- Body-colour front and rear bumpers
- Side protection mouldings
- Emergency tyre inflation kit

Safety/security:

- Automatic emergency braking with pedestrian detection
- Electronic stability programme with traction control
- Forward collision alert
- Lane keep assist with lane departure warning
- Automatic lighting control
- Keyless entry and start (on automatic models)
- Cruise control with speed limiter
- Speed sign recognition
- Six airbags Driver drowsiness system



ENERGY

OTR from £21,925

Features over Design:

Infotainment:

- Touchscreen infotainment system
- 8-inch colour touchscreen

Interior:

- Chrome-effect instrument rings
- Chrome-effect interior door handles
- Luggage compartment cover

Exterior:

- Body-colour exterior door mirrors and handles
- Front and rear parking sensors
- Front fog lights
- 16-inch alloy wheels with 205/60 R16 tyres
- Automatic windscreen wipers
- High beam assist
- Body-colour side-protection mouldings

7-SEAT

OTR from £22,425

7-seat models additionally feature:

- 60/40 split-folding second-row seats with fold-flat facility
- Two individual split-folding and removable third-row seats
- Sliding facility for third-row seats (XL models only)
- Front-seat back pockets
- Two foldable tables with cupholders



ELITE OTR from £26,775

Features over Energy:

Infotainment:

- Multimedia Navi Pro satellite navigation system
- Wireless charger for mobile devices

Interior:

- Rear-view child-minder mirror
- Fold-flat front passenger seat
- Dual-zone electronic climate control
- Heated front seats
- Electric parking brake
- Luggage restraint net

Exterior:

- 180° panoramic rear-view camera
- Electrically operated rear windows
- Electrically-foldable door mirrors
- Alloy-effect protective front skid plate
- Glazed tailgate with opening heated window and wash/wipe facility
- Dark-tinted rear windows Roof rails
- 17-inch alloy wheels with 205/55 R17 tyres

Safety/security:

- Side blind spot alert
- Front fog lights
- Remote control security alarm system

7-SEAT

OTR from £27,275

7-seat models additionally feature:

- 33/33/33 split-folding second-row seats with fold-flat facility
- Two individual split-folding and removable third-row seats



DESIGN ON-THE-ROAD PRICES

	5-sea	5-seat MPV			
	OTR RRP	CO ₂ (g/km)	Group		
Diesel					
1.5 (100PS) Turbo D S/S BlueInjection	£20,725	110	9E		

Please note: On-the-road recommended retail prices (RRP) include VAT at 20%, number plates and delivery to Retailer of £700.00 (inc. £116.67 VAT), 12 months' Vehicle Excise Duty and new vehicle first registration fee of £55.00. Excludes fuel and insurance.

S/S = Start/Stop.







FEATURES

Infotainment:

- AM/FM/DAB digital radio, Bluetooth® audio streaming, Bluetooth® mobile phone portal, USB audio connection
- 3.5-inch colour display
- Four speakers

Interior convenience/styling:

- Height-adjustable driver's seat
- Air conditioning
- Steering wheel mounted audio controls
- 60/40 split-folding rear seat back

Exterior convenience/styling:

- Keyless entry and start Standard on automatic models only
- Electrically adjustable/heated door mirrors
- Electrically operated front windows with safety autoreverse and one-touch up/down facility
- Nearside and offside sliding side-access door with opening windows
- Daytime running lights
- Tailgate with heated rear window and wiper
- Body-colour front and rear bumpers
- Moulded side-protection mouldings
- 16-inch steel wheels with 205/60 R16 tyres
- Full-diameter wheel covers
- Emergency tyre inflation kit

Safety/security:

- Automatic emergency braking with pedestrian detection
- Electronic stability programme with traction control
- Anti-lock braking system
- Forward collision alert
- Emergency brake assist
- Lane keep assist with lane departure warning
- Automatic lighting control
- Cruise control with speed limiter
- Speed sign recognition
- Six airbags
- Driver drowsiness system

ENERGY



ENERGY ON-THE-ROAD PRICES

	5-sea	t MPV	7-sea	t MPV	Insurance
	OTR RRP	CO₂(g/km)	OTR RRP	CO ₂ (g/km)	Group
Petrol					
1.2 (110PS) Turbo S/S	£21,925	125	£22,425	125	8E
1.2 (130PS) Turbo S/S auto	£24,225	122	£24,725	125	tbc
Diesel					
1.5 (100PS) Turbo D S/S BlueInjection	£22,125	110	£22,665 115		8E - 9E
1.5 (130PS) Turbo D S/S BlueInjection	£23,265	114	-	-	-
1.5 (130PS) Turbo D S/S auto BlueInjection	£24,765	114	-	-	-
ENERGY XL ON-THE-F	ROAD PRIC	CES			
Petrol					
1.2 (110PS) Turbo S/S	£22,825	124	£23,425	127	8E – 9E
1.2 (130PS) Turbo S/S auto	_	_	£25,725	125	tbc
Diesel					
1.5 (100PS) Turbo D S/S	£23,065	115	£23,665	115	9E

Please note: On-the-road recommended retail prices (RRP) include VAT at 20%, number plates and delivery to Retailer of £700.00 (inc. £116.67 VAT), 12 months' Vehicle Excise Duty and new vehicle first registration fee of £55.00. Excludes fuel and insurance.

S/S = Start/Stop.

BlueInjection







FEATURES

Infotainment:

- Touchscreen infotainment system digital radio, Bluetooth® audio streaming, Bluetooth® mobile phone portal, USB audio connection
- 8-inch colour touchscreen
- Apple CarPlay™/Android Auto™
 Six speakers

Interior convenience/styling:

- Height-adjustable driver's seat Air conditioning
- Steering wheel mounted audio controls
- Chrome-effect instrument rings
- Chrome-effect interior door handles
- 60/40 split-folding rear seat back (5-seat models)
- 35/30/35 split-folding second-row seats with fold-flat facility (7-seat models)
- Two individual split-folding and removable third-row seats (7-seat models)
- Sliding facility for third row seats (7-seat XL models only)
- Front-seat back pockets (7-seat models)
- Two foldable tables with cupholders (7-seat models)
- Luggage compartment cover

Exterior convenience/styling:

- Keyless entry and start Standard on automatic models only
- Automatic windscreen wipers High beam assist
- Front and rear parking sensors Front fog lights

- Electrically adjustable/heated body-colour door mirrors
- Electrically operated front windows with safety autoreverse and one-touch up/down facility
- Nearside and offside sliding side-access door with opening windows
- Daytime running lights
- Tailgate with heated rear window and wiper
- Body-colour bumpers, door handles and side-access door railcovers
- Body-colour side protection mouldings
- 16-inch alloy wheels with 205/60 R16 tyres
- Emergency tyre inflation kit

Safety/security:

- Automatic emergency braking with pedestrian detection
- Electronic stability programme with traction control
- Anti-lock braking system
- Forward collision alert
- Emergency brake assist
- Lane keep assist with lane departure warning
- Automatic lighting control
- Cruise control with speed limiter
- Speed sign recognition
- Six airbags Driver drowsiness system



ELITE ON-THE-ROAD PRICES	S
5	5-s


	5-sea	t MPV	7-sea	t MPV	Insurance
	OTR RRP	CO ₂ (g/km)	OTR RRP	CO ₂ (g/km)	Group
Petrol					
1.2 (130PS) Turbo S/S auto	£26,775	122	£27,275	125	tbc
Diesel					
1.5 (130PS) Turbo D S/S auto BlueInjection	£27,315	114	£27,815	116	tbc
ELITE XL ON-THE-ROA	D PRICES	5			
Diesel					
1.5 (130PS) Turbo D S/S auto BlueInjection	-	_	£28,815	116	tbc

Please note: On-the-road recommended retail prices (RRP) include VAT at 20%, number plates and delivery to Retailer of £700.00 (inc. £116.67 VAT), 12 months' Vehicle Excise Duty and new vehicle first registration fee of £55.00. Excludes fuel and insurance.

S/S = Start/Stop.







FEATURES

Infotainment:

- Touchscreen infotainment system digital radio, Bluetooth® audio streaming, Bluetooth® mobile phone portal, USB audio connection
- 8-inch colour touchscreen
- Satellite navigation system
- Wireless charger for mobile devices
- Apple CarPlay™/Android Auto™ Six speakers

Interior convenience/styling:

- Dual-zone electronic climate control
- Heated front seats
- Steering wheel mounted audio controls
- Rear-view child-minder mirror
- Fold-flat front passenger seat
- 60/40 split-folding rear seat back (5-seat models)
- 35/30/35 split-folding second-row seats with fold-flat facility (7-seat models)
- Two individual split-folding and removable third-row seats (7-seat models)
- Sliding facility for third row seats (7-seat XL models only)
- Front-seat back pockets (7-seat models)
- Two foldable tables with cupholders (7-seat models)
- Luggage compartment cover
- Luggage restraint net
- Electric parking brake

Exterior convenience/styling:

- Keyless entry and start
- Automatic windscreen wipers High beam assist
- Front and rear parking sensors
- Electrically operated front windows
- Electrically operated rear windows
- Glazed tailgate with opening heated window and wash/wipe facility
- Body-colour bumpers, door handles and side-access door railcovers
- Alloy-effect protective front skid plate
- Electrically-foldable door mirrors
- Advanced Park Assist
- Dark-tinted rear windows Roof rails
- 17-inch alloy wheels with 205/55 R17 tyres
- Emergency tyre inflation kit

Safety/security:

- Automatic emergency braking with pedestrian detection
- Forward collision alert
- Lane keep assist with lane departure warning
- Automatic lighting control
 Side blind spot alert
- Front fog lights
- Remote control security alarm system
- Cruise control with speed limiter
- Speed sign recognition
- Six airbags
 Driver drowsiness system

COMBO LIFE PRICES

	Price (£)	VAT (£)	Total (£)	On-the-road RRP (£)	BiK 20% (£)	CO ₂ (g/km)
DESIGN						
1.5 (100PS) Turbo D Start/Stop BlueInjection*	16,500.00	3,300.00	19,800.00	20,725.00	102.48	110
ENERGY						
1.2 (110PS) Turbo Start/Stop	17,500.00	3,500.00	21,000.00	21,925.00	104.87	125
1.2 (130PS) Turbo Start/Stop auto	19,416.67	3,883.33	23,300.00	24,225.00	111.98	122
Diesel						
1.5 (100PS) Turbo D Start/Stop BlueInjection*	17,666.67	3,533.33	21,200.00	22,125.00	109.48	110
1.5 (130PS) Turbo D Start/Stop BlueInjection*	18,583.33	3,716.67	22,300.00	23,265.00	114.98	114
1.5 (130PS) Turbo D Start/Stop auto BlueInjection*	19,833.33	3,966.67	23,800.00	24,765.00	122.48	114
ENERGY (7-seat)						
1.2 (110PS) Turbo Start/Stop	17,916.67	3,583.33	21,500.00	22,425.00	107.28	125
1.2 (130PS) Turbo Start/Stop auto	19,833.33	3,966.67	23,800.00	24,725.00	118.40	125
Diesel						
1.5 (100PS) Turbo D Start/Stop BlueInjection*	18,083.33	3,616.67	21,700.00	22,665.00	115.72	115
ENERGY XL						
1.2 (110PS) Turbo Start/Stop	18,250.00	3,650.00	21,900.00	22,825.00	105.45	124
Diesel						
1.5 (100PS) Turbo D Start/Stop BlueInjection*	18,416.67	3,683.33	22,100.00	23,065.00	117.78	115

	Price	VAT	Total	On-the-road	BiK	CO ₂
	(£)	(£)	(£)	RRP (£)	20% (£)	(g/km)
ENERGY XL (7-seat)						
1.2 (110PS) Turbo Start/Stop	18,750.00	3,750.00	22,500.00	23,425.00	112.12	127
1.2 (130PS) Turbo Start/Stop auto	20,666.67	4,133.33	24,800.00	25,725.00	123.23	125
Diesel						
1.5 (100PS) Turbo D Start/Stop BlueInjection*	18,916.67	3,783.33	22,700.00	23,665.00	120.88	115
ELITE						
1.2 (130PS) Turbo Start/Stop auto	21,541.67	4,308.33	25,850.00	26,775.00	123.88	122
Diesel						
1.5 (130PS) Turbo D Start/Stop auto BlueInjection*	21,958.33	4,391.67	26,350.00	27,315.00	135.23	114
ELITE (7-seat)						
1.2 (130PS) Turbo Start/Stop auto	21,958.33	4,391.67	26,350.00	27,275.00	130.73	125
Diesel						
1.5 (130PS) Turbo D Start/Stop auto BlueInjection*	22,375.00	4,475.00	26,850.00	27,815.00	142.33	116
ELITE XL (7-seat)						
Diesel						
1.5 (130PS) Turbo D Start/Stop auto BlueInjection*	23,208.33	4,641.67	27,850.00	28,815.00	147.50	116

S/S = Start/Stop.

Please note: On-the-road recommended retail prices (RRP) include number plates and delivery to retailer of £700.00 (inc. £116.67 VAT), 12 months' Vehicle Excise Duty and new vehicle first registration fee of £55.00. Excludes fuel and insurance. Company Car Benefit in Kind (BiK) rates are monthly based on the standard paint price.

^{*}Vehicles with BlueInjection technology will need regular AdBlue® top-ups also between servicing requirements. An indicator integrated into the on-board computer will warn you when you need to top up. More information under www.vauxhall.co.uk/adblue In accordance with regulations R (EC) No. 715/2007 and R (EC) No. 692/2008 (in the versions respectively applicable).

SAFETY	Option code	Design	Energy	Elite	Price (£) exc. VAT	Price (£) inc. VAT
 Driver/passenger airbags Driver's airbag • Front passenger's airbag • Two front seat side-impact airbags • Full-size curtain airbags for driver and front and outer rear seat passengers 		•	•	•		
 Seatbelts Lap and diagonal inertia-reel seatbelts (height-adjustable front) Front body-lock diagonal seatbelt pretensioner system – Tightens the seatbelt during the early stages of a frontal impact. Drivers and front passenger's lap belt pretensioner system Front seatbelt force limiters – Reduces potential upper body injuries during a frontal impact Anti-submarining ramps in front seats – Help prevent occupants sliding underneath the lap belt during a collision. 'Seatbelt unfastened' audible warning and warning light. 		•	•	•		
 Child safety Deactivation switch for front passenger's front and side-impact airbags – Permits the safe use of a child seat in the front passenger seat. ISOFIX child seat mountings incorporating top tether anchor points located on second-row rear seats (does not include child seat) – Allows ISOFIX child safety seats to be securely fixed into the car. The ISOFIX mounting system reduces forward movement in an accident and makes the child seat easier to install. Child-proof locks on rear doors 		•	•	•		
Driver/passenger safety • Energy-absorbing steering column • Side-impact protection beams • Reinforced passenger safety cell • Deformation zones front and rear		•	•	•		
 Braking and stability Electronic stability programme • Anti-lock braking system • Corner stability control • Traction control • Hill start assist Engine drag torque control – Improves directional stability by preventing the driven wheels from locking on slippery surfaces under the influence of engine braking. Emergency brake assist • Electronic brakeforce distribution 		•	•	•		
Tyre pressure • Deflation detection system		•	•	•		

DRIVER ASSISTANCE	Option code	Design	Energy	Elite	Price (£) exc. VAT	Price (£) inc. VAT
Cruise control with speed limiter and intelligent speed adaptation						
The cruise control feature enables you to maintain a constant speed – making it ideal for economical motorway driving. The speed limiter function can be set to ensure that you do not exceed the speed limit and can be easily overridden if required. Working in conjunction with speed sign recognition, when a new speed limit is detected a message appears in the driver information display. You can then set the cruise control to the new speed limit with a simple press on a steering wheel button.		•	•	•		
Front camera system						
A range of class-leading driver assistance and safety features are controlled by the front camera system.						
Lane keep assist with lane departure warning						
If the driver has not actively steered or signalled, the lane departure warning system provides gentle steering correction and warns when the car moves outside of lane markings at speeds above 40mph.		•	•	•		
• Warning light in instrument cluster • Audible warning • Facia on/off switch						
Speed sign recognition						
Detects and then displays speed limits, reducing uncertainty and the risk of speeding.						
• Recognises different speed signs, including temporary speed restrictions • Displays reminder in the instrument cluster						
Driver drowsiness system						
The system monitors driving time and driving behaviour to help prevent accidents caused by tiredness.						
Forward collision alert						
The system operates automatically from 3mph and gives an audible warning as well as a visual warning when approaching another vehicle too quickly.						

DRIVER ASSISTANCE CONTINUED	Option code	Design	Energy	Elite	Price (£) exc. VAT	Price (£) inc. VAT
Automatic emergency braking with pedestrian detection						
The system works automatically in conjunction with forward collision alert, at speeds between 3mph and 70mph, and detects both vehicles and pedestrians. If no avoiding action is taken by the driver, at speeds below 19mph the system automatically slows the vehicle to a full stop with emergency braking of 0.9g. At speeds from 19mph to 70mph it brakes automatically to reduce speed by a maximum of 30mph – To reduce speed even further the driver must brake him/herself. The operational speed range of the system depends on the detected obstacle (mobile target: from 3 to 53mph; fixed target: from 3 to 70mph; pedestrian: from 3 to 37mph). Vauxhall driver assistance systems are intended to support the driver within the system-imminent limitations. The driver remains responsible for the driving task.		•	•			
Parking sensors						
• Front and rear parking distance sensors with audible warning						
• Rear parking distance sensors with audible warning	UD7	0	•	•	166.67	200.00
Parking Pack		0				
Intelligent ultrasonic sensors form part of the solution for today's crowded roads and car parks – Delivering exceptional assistance both when parking and protecting you on the open road.	OL5				750.00	900.00
- Only available in conjunction with optional navigation unit.						
 Front and rear parking distance sensors • 180° panoramic rear-view camera • Side blind spot alert • Electrically foldable door mirrors Electrically operated rear windows • Front fog lights 						
Parking Pack						
Intelligent ultrasonic sensors form part of the solution for today's crowded roads and car parks – Delivering exceptional assistance both when parking and protecting you on the open road.	OL5		0	•	333.33	400.00
- Only available in conjunction with optional navigation unit.						
• 180° panoramic rear-view camera • Side blind spot alert • Electrically foldable door mirrors • Electrically operated rear windows						
Automatic cruise control	K38		0	0	208.33	250.00

DRIVER ASSISTANCE CONTINUED	Option code	Design	Energy	Elite	Price (£) exc. VAT	Price (£) inc. VAT
Advanced park assist Advanced park assist not only detects suitable parking spaces but also expertly steers into them for you. All you have to do is to drive forward or reverse and brake. The system works with both parallel and bay parking. • Automatic pull-out function • Ultrasonic side sensors identify suitable parking spaces at speeds up to 12mph • Fully automated steering • Detailed forward/reverse instructions are shown in the instrument cluster – Only available when the optional Parking Pack is specified.	UFQ		0	•	166.67	200.00
Head-up display The head-up display projects key information onto the windscreen so that the driver's eyes remain on the road at all times. The display is adjustable for height and brightness. Displays: Navigation directions (where fitted) • Speedometer • Rev counter • Set speed of cruise control and speed limiter • Forward collision alert	UV6		0	0	295.83	355.00
For those drivers who regularly take their vehicle off road, this pack helps the driver cope with whatever conditions they encounter. Please note: The All Weather Pack option affects CO ₂ emissions which may result in a change in Vehicle Excise Duty. • IntelliGrip: A choice of five selectable modes to suit the driving conditions: ESP on, ESP off, snow, mud or sand • Includes all-weather tyres	PS4	0	0		341.67	410.00
Sight and Light Pack • High beam assist • Rain-sensitive windscreen wipers - Standard on automatic models.	CWX	0	•	•	125.00	150.00
Automatic lighting control		•	•	•		

SECURITY	Option code	Design	Energy	Elite	Price (£) exc. VAT	Price (£) inc. VAT
Standard security features				_		
 Electronically protected audio equipment Engine deadlock immobiliser Visible Vehicle Identification Number (VIN) Locking wheel nuts (Energy models only) 						
Remote control central locking						
 Operates on doors, tailgate and fuel filler flap Deadlocking Driver's internal central locking activation switch Two folding keys, each with integral remote control function 		•	•	•		
Remote control security alarm system						
 Remote control (operates in conjunction with central locking) Bonnet protection – Prevents access to the engine bay. Visible security LED on facia Luggage protection – Monitors the luggage compartment preventing access. Door protection – Monitors the position of all doors Ultrasonic intrusion sensor Power alarm sounder Vehicle theft attempt and diagnostic indication – Shows in the display any attempt to enter or steal the vehicle during driver absence. 	PS6	0	0	•	166.67	200.00
DRIVER INFORMATION						
Instrumentation						
 Speedometer • Rev counter • Fuel gauge with low fuel level warning light • Water temperature gauge with warning light Shift-up indication light (manual models only) – Indicates when to change gear for optimum fuel economy. 		•	•	•		
Driver information display (centrally located in instrument cluster)						
• Displays trip computer data • Total mileage • Service-due indicator • Deflation detection system • 3.5-inch colour information display						
Multi-function trip computer (displayed on driver information display)						
• Trip mileage • Vehicle range based on remaining fuel • Average speed • Average fuel economy • Instantaneous fuel economy						
Central facia display (format dependent on infotainment unit)						
 Audio information Digital clock with automatic RDS time adjustment Outside air temperature with ice warning function Additional features dependent on infotainment unit (see infotainment for details) 		•		•		

SEATING AND COMFORT	Option code	Design	Energy	Price (£) Price (£) exc. VAT inc. VAT
Adjustable steering column Reach and rake-adjustable steering column		•	•	
Comfort front seats Driver's seat: • Height • Reach • Backrest • Manual lumbar adjustment • Armrest • Under seat storage • Four-way adjustable head restraint Front passenger's seat: • Reach • Backrest • Four-way adjustable head restraint		•	•	
Rear seating Second-row: • Three-person layout 60/40 split-folding rear seat • Height-adjustable and removable head restraints • ISOFIX child seat mountings incorporating top tether anchor points located on rear seats (does not include child seat) – Allows ISOFIX child safety seats to be securely fixed into the car. The ISOFIX mounting system reduces forward movement in an accident and makes the child seat easier to install		•	•	
 Three-person layout 33/33/33 individual split-folding second-row seats with sliding function (XL models only) plus fold-flat facility Height-adjustable and removable head restraints ISOFIX child seat mountings incorporating top tether anchor points located on rear seats (does not include child seat) 				•
Rear seating Third-row (7-seat models): • Two individual removable/folding seats • Height-adjustable and removable head restraints			•	
Seat trim: • Mistral Grey with Curitiba fabric seat trim inserts		•		
Mistral Grey with Angora Stripe fabric seat trim inserts			•	

HEATING AND VENTILATION	Option code	Design	Energy	Elite	Price (£) exc. VAT	Price (£) inc. VAT
Air conditioning • Air recirculation facility • Cabin particulate filter – Removes dust, airborne particles and pollen. • Multi-speed fan • Illuminated controls		•	•			
 Electronic climate control including air conditioning Dual-zone control – Allowing different, temperature settings for driver and front passenger. • Advanced predictive logic control system using sun sensors Partial air recirculation – Faster warm up/cool down. • Cabin particulate filter – Removes dust, airborne particles and pollen. Automatic air direction and fan speed with manual override • LCD temperature display • Illuminated controls 	CJ2	0	0	•	166.67	200.00
Winter Pack		0			250.00	
 Heated leather-covered steering wheel Heated front seats Only available when cruise control and Safety Pack are specified. Not available on automatic models. 	XIBV		0			300.00
INTERIOR CONVENIENCE AND STORAGE						
Mirrors • Dipping rear-view mirror • Driver's sunvisor incorporating vanity mirror with cover		•	•	•		
Front compartments • Two facia-mounted drinks holders • Two drinks holders in centre console • Large open storage pocket behind infotainment screen • Small open storage compartment behind gear knob • Two large and two small open door pockets • Open storage compartment below glovebox • Full-width overhead storage shelf with ambient lighting		•	•	•		
 Sunroof/storage Full-length panoramic glass sunroof with overhead storage and ambient lighting Storage compartments above rear seats with additional access from rear load area Not available on XL models or 7-seat models. 	C2K		0		700.00	840.00
Rear compartments		•	•	•		
• Two door pockets						
Luggage area • Luggage compartment cover			•	•		
						,

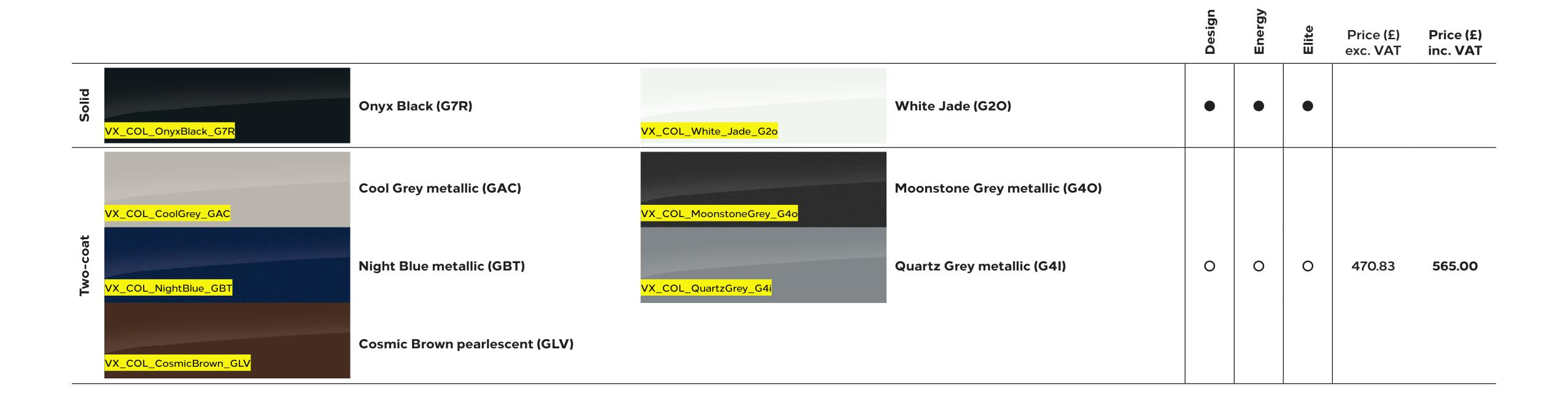
INTERIOR CONVENIENCE AND STORAGE CONTINUED	Option code	Design	Energy	Elite	Price (£) exc. VAT	Price (£) inc. VAT
Child Pack						
• Rear-view child-minder mirror – Located above the regular rear-view mirror and lets the driver as well as the front seat passenger keep an eye on the kids and the tailgate whilst maintaining full concentration on the road ahead.	WV6		0	•	250.00	300.00
Rear side window sunblind • Fold-flat passenger seat • Luggage restraint net - Only available on 7-seat models.						
MECHANICAL						
Front-wheel drive		•	•	•		
Five-speed manual gearbox - 1.5 (100PS) diesel models.		A	A			
Six-speed manual gearbox - 1.2 Petrol/1.5 (130PS) diesel models.		A	A			
Eight-speed automatic transmission – Available on 1.2 (130PS)/1.5 (130PS) models.		A	A			
INFOTAINMENT						
Radio						
Onboard features: • AM/FM stereo radio • DAB Digital radio • RDS with Traffic Programme • 20 watts per channel output						
Media connections: • USB connection with iPod control • Bluetooth® A2DP audio streaming (Advanced Audio Distribution Profile)		•				
Mobile phone portal: • Bluetooth® connectivity • Handsfree calls via steering wheel controls • Vehicle microphone						

INFOTAINMENT CONTINUED	Option code	Design	Energy	Elite	Price (£) exc. VAT	Price (£) inc. VAT
Multimedia Onboard features: • 8-inch colour touchscreen • AM/FM stereo radio with 25 Station presets • DAB Digital radio • RDS with Traffic Programme • 20 watts per channel output • Four speakers Media connections: • USB connection with iPod control • Bluetooth® A2DP audio streaming (Advanced Audio Distribution Profile)						
Mobile phone portal: • Bluetooth® connectivity • Handsfree calls via steering wheel controls • Vehicle microphone • Phone book access – Contacts/last calls/missed calls etc. are mirrored on the display and are easily navigated using the touchscreen (features dependent on mobile phone).	105	0	•		166.67	200.00
Smartphone interface: • Apple CarPlay™ • Android Auto™ – Smartphone projection that allows operations via voice command, touchscreen and buttons to control apps and music playback.						
Multimedia Navi Pro						
Onboard features: • 8-inch colour touchscreen • AM/FM stereo radio with 25 Station presets • DAB Digital radio • RDS with Traffic Programme • 20 watts per channel output • Four speakers						
Navigation features: • Satellite navigation system • 3D street level mapping • European coverage • Structured or one-box destination entry • Points-of-interest search • Eco routing • Map updates via USB		0			541.67	650.00
Media connections: • USB connection with iPod control • Bluetooth® A2DP audio streaming (Advanced Audio Distribution Profile)	106			•		
Mobile phone portal: • Bluetooth® connectivity • Handsfree calls via steering wheel controls • Vehicle microphone • Phone book access – Contacts/last calls/missed calls etc. are mirrored on the display and are easily navigated using the touchscreen (features dependent on mobile phone).			0		375.00	450.00
Smartphone interface: • Apple CarPlay™ • Android Auto™ – Smartphone projection that allows operations via voice command, touchscreen and buttons to control apps and music playback.						

INFOTAINMENT CONTINUED	Option code	Design	Energy	Elite	Price (£) exc. VAT	Price (£) inc. VAT
Steering wheel mounted audio controls		•	•	•		
 Power supply 12-volt electrical accessory socket in centre console • 12-volt electrical accessory socket (passenger side) USB charging point in glovebox • USB charging/infotainment points – Infotainment unit and rear of centre console. 		•	•	•		
 230-volt electrical accessory socket 230-volt electrical accessory socket – In lieu of passenger side 12-volt electrical accessory socket. 	KI5	0	0	0	41.67	50.00
Wireless charging • Wireless charger for mobile devices – Inductive wireless charging facility in lower facia.	K4C	0	0	•	87.50	105.00
EXTERIOR STYLING AND CONVENIENCE	•		•			
Body styling • Chrome-effect front grille bar • Body-colour door handles/mirrors • Body-colour bumpers, side-protection mouldings and sliding rail cover			•	•		
Alloy-effect protective front skid plate				•		
• Chrome-effect front grille bar • Body-colour bumpers		•				
 Windscreen/windows Solar heat-absorbing windscreen • Two-speed windscreen wipers with variable intermittent wipe Electrically operated front windows with safety autoreverse and one-touch facility • Tinted windows Heated rear window • Intermittent rear window wash/wipe 		•	•	•		
 Dark-tinted rear windows Only available when Parking Pack and Tailgate with opening window options are specified. 	AKO		0	•	91.67	110.00

EXTERIOR STYLING AND CONVENIENCE CONTINUED	Option code	Design	Energy	Elite	Price (£) exc. VAT	Price (£) inc. VAT
Door mirrors • Twin electrically adjustable/heated door mirrors • Manually folding door mirrors – Electrically foldable door mirrors on Elite models.		•	•	•		
• Electrically foldable door mirrors				•		
Tailgate • Glazed tailgate with heated window and wash/wipe facility		•	•	•		
 Glazed tailgate with opening heated window and wash/wipe facility Only available with Parking Pack and dark-tinted rear windows. 	J20		0	•	254.17	305.00
Tow bar • Detachable tow bar • Trailer stability programme integrated into ESP system	VQ9	0	0	0	500.00	600.00
Roof rails	E2R	0	0	•	125.00	150.00

EXTERIOR COLOURS



WHEELS AND TYRES

		Option code	Design	Energy	Elite	Price (£) exc. VAT	Price (£) inc. VAT
	Full-size steel spare wheel (in lieu of emergency tyre inflation kit)	RU9	0	0	0	91.67	110.00
VX_COM_28612_RRY	16-inch steel wheels with full diameter wheel covers • 205/60 R 16 tyres • Emergency tyre inflation kit (in lieu of spare wheel)		•				
VX_COM_28555_RRZ	 16-inch seven-spoke alloy wheels 205/60 R 16 tyres Emergency tyre inflation kit (in lieu of spare wheel) 						
VX_COM_28556_RSB	17-inch alloy wheels • 205/55 R 17 tyres • Emergency tyre inflation kit (in lieu of spare wheel)						

PERFORMANCE, FUEL ECONOMY AND EMISSIONS

				rmance ırer's figures)	Fuel economy mpg (litres/100km)#				nicle Duty**	Benefit in kind company car taxation rates
	Fuel Type	Wheel size (inches)	Maximum speed (mph)	Acceleration O-60mph (sec)	Combined Low	Combined High	CO₂ emissions g/km*	First year rate	Standard rate	- 2019/20 tax year
COMBO LIFE										
1.2 (110PS) Turbo S/S	Petrol	16	109	11.9	37.5 (7.5)	42.4 (6.7)	125	£170	£145	29%
1.2 (130PS) Turbo S/S automatic	Petrol	16/17	tbc	tbc	tbc	tbc	122	£170	£145	28%
1.5 (100PS) Turbo D S/S BlueInjection	Diesel	16	107	12.7	42.2 (6.7)	50.8 (5.6)	110	£170	£145	30%
1.5 (130PS) Turbo D S/S BlueInjection	Diesel	16	115	10.6	44.8 (6.3)	50.9 (5.6)	114	£210	£145	30%
1.5 (130PS) Turbo D S/S BlueInjection automatic	Diesel	16	114	11.4	45.2 (6.2)	50.7 (5.6)	114	£210	£145	30%
COMBO LIFE XL										
1.2 (110PS) Turbo S/S	Petrol	16	109	12.0	37.5 (7.5)	42.4 (6.7)	124	£170	£145	28%
1.5 (100PS) Turbo D S/S BlueInjection	Diesel	16	107	12.9	42.2 (6.7)	50.8 (5.6)	115	£210	£145	31%
COMBO LIFE (7-SEAT)†										
1.2 (110PS) Turbo S/S	Petrol	16	109	11.8	37.5 (7.5)	42.4 (6.7)	125	£170	£145	29%
1.2 (130PS) Turbo S/S automatic	Petrol	16/17	tbc	tbc	tbc	tbc	125	£170	£145	29%
1.5 (100PS) Turbo D S/S BlueInjection	Diesel	16	106	12.7	42.2 (6.7)	50.8 (5.6)	115	£210	£145	31%
COMBO LIFE XL (7-SEAT)†										
1.2 (110PS) Turbo S/S	Petrol	16	109	12.0	37.5 (7.5)	42.4 (6.7)	127	£170	£145	29%
1.2 (130PS) Turbo S/S automatic	Petrol	16/17	tbc	tbc	tbc	tbc	125	£170	£145	29%
1.5 (100PS) Turbo D S/S BlueInjection	Diesel	16	106	13.0	42.2 (6.7)	50.8 (5.6)	115	£210	£145	31%

S/S = Start/Stop

Figures are intended for comparability purposes only. The fuel consumption you achieve under real life driving conditions and CO₂ produced will depend upon a number of factors, including the accessories fitted after registration, variations in driving styles, weather conditions and vehicle load. Only compare fuel consumption and CO₂ with other vehicles tested using the same technical procedures. For more information contact your local Vauxhall Retailer.

[#]Fuel consumption figures are determined according to the WLTP test cycle. Full data relating to WLTP test cycles can be found at: www.vauxhall.co.uk/wltp

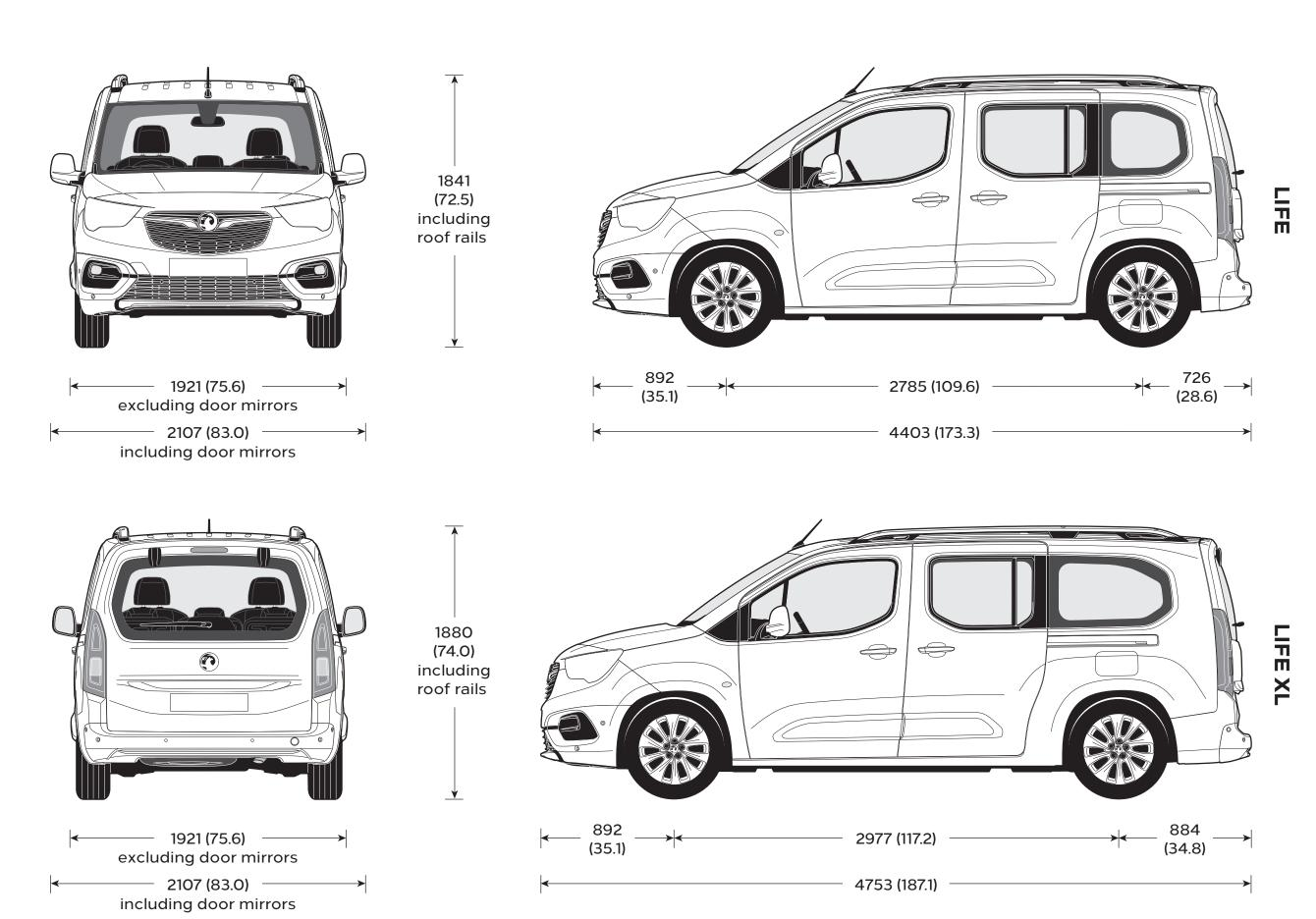
^{*}CO2 emissions figures are determined according to the WLTP test cycle however, a Government formula is then applied to translate these figures back to what they would have been under the outgoing NEDC test cycle, which WLTP replaces. The correct tax treatment is then applied.

^{**}Correct at time of publication.

[†]Available on Energy/Elite models only.

DIMENSIONS

Loadspace Dimensions	LIFE	LIFE XL
Maximum load floor length – passenger seat folded	2700 (106.3)	3050 (120.1)
Maximum load length – behind front seats	1880 (74.0)	2230 (87.8)
Maximum load length – behind second-row seats	914 (36.0)	1350 (53.1)
Maximum load length – behind third-row seats*	236 (9.3)	418 (16.5) – 566 (22.3)
Maximum load height	1126 (44.3)	1119 (44.0)
Maximum load width	1195 (47.0)	1195 (47.0)
Maximum width between wheel arches	1149 (45.2)	1129 (44.4)
Loading height	584 (23.0)	620 (24.4)
Maximum tailgate aperture width	1087 (42.8) – 1241 (48.9)	1087 (42.8) – 1241 (48.9)
Maximum tailgate aperture height	1126 (44.3)	1126 (44.3)
Maximum height under raised tailgate	1892 (74.5)	1892 (74.5)
Maximum side-access aperture width	640 (25.2) – 745 (29.3)	640 (25.2) – 745 (29.3)
Maximum side-access aperture height	1145 (45.1)	1145 (45.1)
Luggage Capacities** litres (cu.ft.)		
Behind front-row seats to glassline	1414 (49.9)	1672 (59.0)
Behind front-row seats to roof	2126 (75.1)	2693 (95.1)
Behind second-row seats to glassline	597 (21.1)	850 (30.0)
Behind second-row seats to roof	983 (34.7)	1538 (54.3)
Behind third-row seats*	571 (20.2)	806 (28.5)



All measurements are in mm (inches) unless stated otherwise.

^{*}Energy/Elite models only.

^{**}Measured using the ECIE method.

SPECIFICATIONS

Transmission

Five-speed manual gearbox: 1.5 (100PS) Turbo D models.

Six-speed manual gearbox: 1.2 (110PS) Turbo/1.5 (130PS) Turbo D models.

Eight-speed automatic transmission: 1.2 (130PS) Turbo/1.5 (130PS) Turbo D models.

Replacing the traditional lever, the automatic transmission selection-mode dial/drive wheel is an innovation solution that is both elegant and intuitive. By simply twisting the dial, the following modes can be selected:

- Park, for when the vehicle is stationary and the wheels are locked
- Drive, for automatic forward motion
- Neutral, for when the vehicle is stationary, wheels are free
- Reverse, for automatic backward motion

Fuel tank capacity

61 Litres (13.4 gallons) – Petrol models. 50 Litres (10.9 gallons) – Diesel models.

AdBlue tank capacity

17 Litres (3.7 gallons).

Steering

Turning circle (kerb-to-kerb) – 11.0m (36 ft) Life models, 11.8m (38.7 ft) Life XL models.

Weights and Towing Data kg

Gross vehicle weight	Maximum towing weights Trailer with brakes (without brakes)
2040	1150 (600)
tbc	tbc
2095	1300 (730)
2120	1500 (730)
2130	1500 (730)
2205	1100 (600)
2250	1150 (600)
2070	1100 (600)
2115	1250 (600)
tbc	tbc (tbc)
tbc	tbc (tbc)
2310	1250 (600)
	2040 tbc 2095 2120 2130 2205 2250 2070 2115 tbc tbc

Gross vehicle weight is the total permissible weight of the vehicle including passengers and their luggage. The maximum roof rack loading should not exceed 100kg on all models. The maximum towing weights are based on the ability of the car, with two occupants of 75kg each, to restart on a 12% gradient, which is approximately 1 in 8.3, at sea level. The permitted trailer load applies up to the specified incline and up to an altitude of 1000 metres above sea level. The permissible gross train weight decreases by 10% for every 1000 metres of additional altitude. Any extra weight, such as luggage or additional passengers, should be deducted from the maximum towing weight. Always fit Vauxhall towing attachments and accessories available from your Vauxhall Retailer. They are designed specifically for Vauxhall models and carry a 12-month guarantee. During trailer towing do not exceed a maximum speed of 60mph. This speed limit is also applicable in countries with higher permitted speeds for trailer-vehicle combinations. Pay attention to the local speed limits. For trailers with low driving stability and caravans the use of an oscillation damper is strongly recommended.

PETROL ENGINES

Engine	1.2 (110PS) Turbo Start/Stop	1.2 (130PS) Turbo Start/Stop	
Capacity	1199cc	1199cc	
Maximum power	110PS (81kW) @ 5500rpm	130PS (96kW) @ 5500rpm	
Maximum torque	205Nm (151 lb.ft.) @ 1750rpm	230Nm (170 lb.ft.) @ 1750rpm	
Configuration	3 cylinders, 4 valves per cylinder, double overhead camshafts	3 cylinders, 4 valves per cylinder, double overhead camshafts	
Fuel/induction system	Turbocharger. Variable Valve Timing. Direct fuel injection	Turbocharger. Variable Valve Timing. Direct fuel injection	
Emission compliance	Euro 6D (6.3)	Euro 6D (6.3)	
Service interval	16,000 miles or 1 year (whichever occurs sooner)	16,000 miles or 1 year (whichever occurs sooner)	

DIESEL ENGINES

Engine	1.5 (100PS) Turbo D Start/Stop BlueInjection	1.5 (130PS) Turbo D Start/Stop BlueInjection	
Capacity	1499cc	1499cc	
Maximum power	100PS (75kW) @ 3500rpm	130PS (96kW) @ 3750rpm	
Maximum torque	250Nm (184 lb.ft.) @ 1750rpm	300Nm (221 lb.ft.)	
Configuration	4 cylinders, 4 valves per cylinder, double overhead camshafts	4 cylinders, 4 valves per cylinder, double overhead camshafts	
Fuel/induction system	Variable-nozzle turbocharger with electric switching. Common rail direct injection	Variable-nozzle turbocharger with electric switching. Common rail direct injection	
Emission compliance	Euro 6d-TEMP (6.2). Diesel Particulate Filter	Euro 6d-TEMP (6.2). Diesel Particulate Filter	
Service interval	20,000 miles or 1 year (whichever occurs sooner)	20,000 miles or 1 year (whichever occurs sooner)	

ACCESSORIES

SAFETY	Total (inc. VAT
Safety Pack – first aid kit, hi-visibility	vest
and small warning triangle	£30
Warning triangle – Small	£12
Warning triangle – Large	£20
First aid kit	£15
Hi-visibility vest	£S
PRACTICAL	
Spare bulb kit	£28
Stretch tow rope – 3 tonne	£36
Smokers pack	£34
PROTECTION	
Carpet mats (set of 4)	£32
Rubber mats (set of 4)	£52
Splash Guards – Rear (fitted)	£6°
Front parking sensors	£418
Rear parking sensors	£365
Hard Cargo Liner	£57

Total (inc. VAT)
£191
£96
£78
£82
£172
£161
£190
carrier)
£154
£323
6 6463
from £463
6220
£338
£384
£364

SECURITY Total (inc. VA		
Privacy Shades – Side Rear Windows		
(tilt/turn window) – set of 2	£46	
Privacy Shades - Side Rear Windows		
(electric window) – set of 2	£46	
Privacy Shades - Quarter Side Rear V	Vindow	
Set of 2	£46	
Privacy Shade – Tailgate	£46	
FLEXCONNECT RANGE		
FlexConnect bracket	£28	
FlexConnect hook	£32	
FlexConnect coat hanger	£34	
FlexConnect folding table	£77	
FlexConnect iPad Mini cradle	£109	
FlexConnect iPad (1-4) cradle	£118	
FlexConnect iPad Air cradle	£117	
FlexConnect Samsung Galaxy cradle	£107	
CHILD SEATS ²		
BABY-SAFE ³ – 0-13kg/birth to 15 mo	nths £141	
– ISOFIX base	£244	
DUO ISOFIX ³ - 9-18kg/9 months to 4	years	
with top tether kit	£372	
KID ³ – 15-36kg or 4 to 12 years	£168	

Please note: Prices shown are fully fitted and painted, where applicable and include VAT. Please check with your local Vauxhall Retailer for details. It is advisable to ensure your insurance policy is adequate to cover additional fitted accessories. Prices correct at time of publication.

¹A dedicated T-Track adapter (Thule 697-4 or Thule 697-6) is required for the installation of specific roof boxes, contact your local Vauxhall Retailer for details. ²Restrictions apply to the use of child seats, please consult your Vauxhall Retailer or request a copy of the Child seats brochure. ³Without transponder.

COMPANY CAR DRIVER AND FLEET INFORMATION

Design and Tech Line High Spec Low P11D

Specifically developed for businesses and company car drivers alike, our Design and Tech Line Nav models are seriously fit for Fleet.

Design models all feature very low P11D values, generous standard specification, including Sat Nav on Design Nav models, and a choice of high tech ecoTEC engines for great fuel economy and low emissions.

For even more standard specification, step up to our Tech Line Nav range. Again you are guaranteed low P11D values, plus great standard kit including Sat Nav, Bluetooth®, USB connection, aux-in socket and digital radio.

With Design and Tech Line Nav you can take for granted low Whole Life Costs and low company car driver taxation.

Company Car Driver Free 3 Day Test Drive

Our free* 3 Day Test Drive programme is open to all Company Car Drivers which allows you to choose any model in the current Vauxhall line-up (exclusions apply). With full insurance cover provided, it gives you a meaningful length of time to make an informed decision about your next company car.

Search Vauxhall 3DTD to book your FREE* test drive or click the link the below:

Vauxhall 3 Day Test Drive

*The free 3 Day Test Drive programme is open to Company Car Drivers and Fleet Decision Makers. Available for UK Mainland only. Terms and conditions apply. Full terms and conditions can be found at vauxhallfleet.co.uk/testdrive/index/terms.

Benefit in kind company car taxation[†]

The car benefit charge will be the car's list price (including VAT, options and accessories fitted, delivery to Retailer and number plates, but excluding Vehicle Excise Duty and new vehicle first registration fee) multiplied by the percentage charge for the CO₂ emissions band in which the car falls (see table opposite). Multiply this figure by your personal income tax rate (20%†† for Basic Rate, 40%†† for Higher Rate) to calculate your annual benefit in kind tax liability.

Example:

Combo Life Design 1.5 (100PS) Turbo D S/S BlueInjection (CO₂ emissions 110g/km)

<u> </u>	
On-the-road RRP	£20,725.00
Deduct: Vehicle Excise Duty	(£170.00)
New vehicle first registration fee	(£55.00)
Effective list price	£20,500.00
Add: Optional two-coat metallic paint	£565.00
List price for tax purposes (P11D value)	£21,065.00
Car benefit charge 2019-20 tax year (30%	£6,320.00
Benefit in kind tax liability (2019–20 tax y	/ear)
Basic Rate (20%) tax payer	£1,264.00
Higher Rate (40%) tax payer	£2,528.00

†Please note this Price Guide provides taxation information as a guide only. Vauxhall does not provide taxation guidance. Drivers should always take professional advice on their own tax position. ††Excludes residents of Scotland.

BIK FOR SCOTTISH RESIDENTS

Effective 6 April 2018 the Scottish Government have introduced their own BIK taxation structure. This only applies to Company Car Drivers that are Scottish taxpayers. HMRC will determine whether or not an individual is a Scottish taxpayer based on where their main place of residence is.

The BIK rates for Scotland are:

- Over £12,500-£14,549 Starter Rate 19%
- Over £14,549-£24,994 Basic Rate 20%
- Over £24,994-£43,430 Intermediate Rate 21%
- Over £43,430-£150,000 Higher Rate 41%
- Above £150,000 Top Rate 46%

Benefit in kind company car taxation table

CO ₂	Percentage of cars price to be taxed			
emissions in grams per kilometre	Non-Diesel [‡] 2019-20 tax year	Diesel ^{‡‡} 2019-20 tax year		
Up to 50	16	20		
51-75	19	23		
76-94	22	26		
95-99	23	27		
100-104	24	28		
105-109	25	29		
110-114	26	30		
115-119	27	31		
120-124	28	32		
125-129	29	33		
130-134	30	34		
135-139	31	35		
140-144	32	36		
145-149	33	37		
150-154	34	37		
155-159	35	37		
160-164	36	37		
165-169	37	37		
170-174	37	37		
175-179	37	37		
180 and above	37	37		

[‡]Also applies to diesel vehicles that meet the Real Driving Emissions Step 2 (RDE2). ^{‡‡}Applies to vehicles that do not meet the Real Driving Emissions Step 2 (RDE2).

To calculate your own personal liability, search: Vauxhall BiK, or click the link below: Vauxhall BiK Tool

Fleet Toolbox

Discover the facts in our online Toolbox for both Company Car Drivers and Fleet Decision Makers. The Fleet Toolbox has a host of useful calculators, comparators, interactive listings and information.

Search Vauxhall Fleet Tools or click the link below: Vauxhall Fleet Tool Box

Contact Vauxhall Fleet

Please contact one of our dedicated sales teams who will be happy to help with your particular enquiry.

Company Car Drivers

Call: **0345 111 2020**

Email: company-car@vauxhallinfo.co.uk

Telephone lines are open

- Monday to Friday 8:00am-9:00pm
- Saturday and Sunday 9:00am-6:00pm

Fleet Decision Makers

Depending on the size of your fleet of vehicles, we have a dedicated team to handle your enquiries. The lines are open Monday to Friday excluding Bank Holidays.

1-24 vehicles

Call: **0845 076 2254** (8:30am-5:00pm)

25+ vehicles

Call: **0330 587 8222** (8:30am-5:00pm) Email: **vauxhallfleet@vauxhall.co.uk**

Special Vehicles (Police, Fire and Ambulance)

Call: **01582 409999** (8:30am-5:00pm)

Email: vauxhallspecialvehicles@vauxhall.co.uk

For more information visit www.vauxhall.co.uk/fleet

FURTHER INFORMATION

On-the-road prices

To eliminate uncertainty about hidden costs when buying a new car, Vauxhall publishes onthe-road recommended retail prices (RRP) and these are shown in the pricing tables within this price guide. These prices include VAT, number plates and delivery to Retailer of £700.00 (including £116.67 VAT), 12 months' Government Vehicle Excise Duty (see opposite for details) and the DVLA new vehicle first registration fee of £55.00.*

Please note: The on-the-road recommended retail price (RRP) does not include fuel supplied by the Retailer, motor insurance or any other goods or services supplied by agreement between the Retailer and the customer.

Price protection

Order a new Vauxhall for build in the current model year (as confirmed by your Retailer) for delivery no more than three months in advance and the price you are quoted is the price you pay. This is irrespective of any subsequent price rises between placing your order and delivery of your new car, but you must take delivery as soon as the car is available. Vauxhall Motors Limited is not liable for price adjustments caused by Government changes in the rate of VAT (currently 20%), Vehicle Excise Duty, DVLA new vehicle first registration fee or by any other applicable legislation or regulations.

Vauxhall Finance Leasing

Vauxhall Finance Leasing is a trading style of Vauxhall Finance plc. Working with the Vauxhall Retailer network we provide competitive car and van leasing solutions for business users and private individuals. We combine the support of a national contract with the convenience of a local contact.

For further information, please contact your local Vauxhall Retailer or visit www.vauxhall.co.uk/leasing

In the event of an accident

Vauxhall Accident Management helps keep you mobile following an accident. Benefits include vehicle recovery, Vauxhall-approved repairs and contacting your insurer. For more details, visit www.vauxhall.co.uk/AccidentManagement

Vehicle Excise Duty

The amount of Vehicle Excise Duty (road fund licence) payable on new cars varies depending on the level of carbon dioxide (CO₂) emissions produced by the vehicle. CO₂ emissions are measured in grams per kilometre (g/km) travelled and divided into 13 charging bands shown in the table opposite.

A 'first year rate' of Vehicle Excise Duty is payable on all new cars and in subsequent years the amount payable reverts to the 'standard rate'. From 1 April 2017 the breakpoints for each of these bands have been revised. Also, for vehicles with a list price over £40,000, including factory-fitted options, an additional £320 is payable for the first five years of standard rate payments.

Vehicle Excise Duty*

	CO₂ emissions			
	in grams	First year rate		
Band	per kilometre	Petrol#	Diesel [†]	Standard rate
Α	0	£O	£O	£O
В	1–50	£10	£25	£145
С	51–75	£25	£110	£145
D	76-90	£110	£130	£145
E	91–100	£130	£150	£145
F	101–110	£150	£170	£145
G	111–130	£170	£210	£145
Н	131–150	£210	£530	£145
I	151–170	£530	£855	£145
J	171–190	£855	£1,280	£145
K	191–225	£1,280	£1,815	£145
L	226–255	£1,815	£2,135	£145
M	over 255	£2,135	£2,135	£145

^{*}Correct at time of issue.

^{*}Also applies to diesel vehicles that meet the Real Driving Emissions Step 2 (RDE2).

[†]Applies to vehicles that do not meet the Real Driving Emissions Step 2 (RDE2).

FURTHER INFORMATION

Customer Care Commitment

For added peace of mind, Vauxhall has an innovative Customer Care Commitment that offers the following:

- Three-year vehicle warranty consisting of a oneyear/unlimited mileage manufacturer's warranty and a second and third year manufacturer's warranty with a 60,000 miles limitation
- Vauxhall Assistance for 12 months from first registration
- Six years' body panel anti-perforation warranty

Please note: Warranty is only available on vehicles sourced from Vauxhall Motors Limited. Terms and conditions apply – please see your Vauxhall Retailer for details.

Vauxhall Assistance

Vauxhall Assistance is provided automatically with every new Vauxhall for 12 months from first registration and covers everything from accident assistance, roadside recovery and 'at home' service to flat tyres. With Vauxhall Assistance help is literally just a free* phone call away, 24 hours a day, 365 days a year!

Protecting the environment

Vauxhall's commitment to the environment is demonstrated by our products' many environmental awards. For even more information on Vauxhall's efforts to achieve an environmentally sustainable future, and how to dispose of your end-of-life vehicle, see www.vauxhall.co.uk/recycling

Vauxhall Service Plan

- Fixed monthly payments for the plan duration
- Easy to budget and interest-free
- Genuine parts fitted by Vauxhall-trained technicians

Plus on Gold plans:

- Valet and courtesy car
- Vauxhall Roadside Assistance
- Engine flush and fuel treatments
- Litre of oil for top ups between services
 Full details can be obtained from your local participating
 Vauxhall Retailer.

Vauxhall Insurance with added reassurance

Comprehensive cover – Summary of benefits

- Competitive premiums
- Repairs by a Vauxhall-trained technician
- Genuine Vauxhall parts, guaranteed for five years when we repair your car within our Approved Repairer Network
- Free courtesy car as standard when using an Approved Repairer**
- 24 hour claims helpline
- Personal Accident benefit
- Cover for audio equipment
- Windscreen cover

Call for a quote on 0330 678 1130[†]

For more product information

For further information on the Vauxhall range or location of your nearest Vauxhall Retailer please call **0345 600 1500**. Alternatively, details can be found on our website at www.vauxhall.co.uk

†Calls may be recorded. Vauxhall Insurance Services is a trading name of Europa Group Limited which is authorised and regulated by the Financial Conduct Authority. Europa Group Limited's Financial Services Register number 309794. Registered as a limited company in England and Wales No 03279177. Registered Office: Europa House, Midland Way, Thornbury, Bristol, BS35 2JX.

^{*}Mobile phone users will be charged at their standard tariff.

^{**}Should your car need repairing following an accident we provide a courtesy car (subject to availability) for the duration of the repair. Only genuine Vauxhall parts are used. Terms and conditions apply.

Take the next step:









Join us online:

Discover the full Vauxhall range at vauxhall.co.uk >

Privacy Policy: For full details please visit vauxhall.co.uk/privacy

The invoice price, including delivery to Retailer, factory-fitted options, accessories fitted by the Retailer and number plates, is subject to VAT. Some feature descriptions in this guide may refer to, and some illustrations may show, optional equipment not included in the standard delivery. The information contained in this guide was accurate at the time of publication. We reserve the right to make changes in design and equipment. Please note that Vauxhall Retailers are not the agents of Vauxhall Motors Limited and are not authorised to bind Vauxhall Motors Limited by any specific or implied undertaking or representation. It is advisable to ensure that your motor insurance policy provides adequate cover for additional fitted options and accessories. The colours in this guide are only approximate actual colours. Illustrated optional equipment is available at extra charge. Availability, technical features and equipment provided on our vehicles can vary by model. For precise information on the equipment provided on our vehicles, please contact your local Vauxhall Retailer.

