

Mall-new Corsa

CONTENTS

Interior Style and Comfort

Choose your Trim Level	Infotainment	Dimensions and Capacities
Range Highlights	Exterior Colours	Accessories
Models	Wheels and Tyres	Company Car Information
Prices	Engines and Technical Data	Further Information
Features/Options	Performance, Economy and Emissions	

Specifications

CHOOSE YOUR TRIM LEVEL

SE

First in the line-up is the wonderfully well-equipped SE, with a Premium version available; SE and SE Premium.

CORSA-E SE NAV PREMIUM

Say hello to the new Corsa-e. It's 100% electric, 100% exciting.



SRi

This sporty number also comes with a Premium version available; SRi and SRi Premium.

CORSA-E SRI NAV PREMIUM

For even more style in your Corsa-e.



Elite

For even more features, designed to be the trim for 'comfort'. Elite Nav Premium gives you even more features; Elite, Elite Nav and Elite Nav Premium.

CORSA-E ELITE NAV PREMIUM

Say hello to the new Corsa-e. It's 100% electric, 100% exciting.





CORSA RANGE HIGHLIGHTS

SE

Standard features include:

- 7-inch colour touchscreen
- Multimedia infotainment system
- LED headlights with high beam assist
- 16-inch silver 8-spoke alloy wheels
- Air conditioning
- Cruise control with intelligent speed limiter
- Trip computer
- Driver's seat height adjuster
- Body-colour front and rear bumpers
- Remote control central locking
- Electrically operated front windows
- Electrically adjustable/heated door mirrors
- Lane departure warning with lane assist
- Speed sign recognition
- Leather-covered flat-bottom steering wheel
- Driver drowsiness system
- Automatic emergency city braking
- Anti-lock Braking System (ABS)
- Six airbags
- 60/40 split-folding rear seat back
- Electric parking brake (auto models only)

SRi

Features over SE models:

- Vauxhall Connect
- 7-inch digital instrument cluster
- Sports front and rear body styling
- Alloy-effect sports pedals
- Sport switch
- Sports-style front seats
- LED tail lights
- LED front fog lights
- Chrome-effect exhaust tailpipe extension
- Electrically operated rear windows
- Black roof and A-pillars
- High gloss black B-pillars
- Dark-tinted rear windows
- Rear parking distance sensors
- 17-inch diamond-cut gloss black
 5-twinspoke alloy wheels
- Remote control security alarm system
- Rain-sensitive windscreen wipers
- Automatic lighting control
- Automatic anti-dazzle rear-view mirror
- Black headliner

ELITE

Features over SE models:

- Vauxhall Connect
- 7-inch digital instrument cluster
- Heated front seats
- Heated steering wheel (excluding auto models)
- Rain-sensitive windscreen wipers
- Automatic lighting control
- Automatic anti-dazzle rear-view mirror
- Front passenger's seat height adjuster
- Centre armrest with storage
- Fabric/premium leather-effect seat trim
- Panoramic rear-view camera
- Front and rear parking distance sensors
- Electrically folding door mirrors
- Electrically operated rear windows
- Black roof and A-pillars
- High gloss black B-pillars
- Dark-tinted rear windows
- Chrome-effect lower side window trim
- 16-inch silver 4-twinspoke alloy wheels
- Remote control security alarm system

ULTIMATE NAV

Features over Elite models:

- Multimedia Navi Pro infotainment system
- Rear USB connection
- 10-inch colour touchscreen
- Electronic climate control
- Perforated leather seat trim inserts
- Driver's seat with electrical adjustment and massage function
- IntelliLux LED® Matrix headlights with LED tail lights
- 17-inch diamond-cut gloss black
 5-twinspoke alloy wheels
- Adaptive cruise control
- Keyless entry and start
- Electric parking brake
- Lane positioning assistant
- Black headliner
- Wireless mobile phone charger

CORSA-E RANGE HIGHLIGHTS

SE NAV PREMIUM

Standard features include:

- Multimedia Navi infotainment system
- 7-inch colour touchscreen
- Electronic climate control
- Rain-sensitive windscreen wipers
- Automatic lighting control
- Automatic anti-dazzle rear-view mirror
- Electric parking brake
- Rear parking distance sensors
- Keyless start
- 16-inch bi-colour alloy wheels
- High gloss black B-pillars
- Remote control security alarm system
- LED headlights with high beam assist
- Cruise control with intelligent speed limiter
- Trip computer
- Driver's seat height adjuster
- Body-colour front and rear bumpers
- Remote control central locking
- Electrically operated front and rear windows
- Electrically adjustable/heated door mirrors
- Lane departure warning with lane assist
- Speed sign recognition
- Leather-covered flat-bottom steering wheel
- Driver drowsiness system
- Automatic emergency city braking
- Anti-lock Braking System (ABS)
- Six airbags
- 60/40 split-folding rear seat back
- Vauxhall Connect
- 7-inch digital instrument cluster

SRI NAV PREMIUM

Features over SE Nav Premium models:

- Sports style front seats
- Black headliner
- Alloy-effect sports pedals
- LED tail lights
- Black roof and A-pillars
- Dark tinted rear windows
- 17-inch bi-colour alloy wheels

ELITE NAV PREMIUM

Features over SE Nav Premium models:

- Multimedia Navi Pro infotainment system
- 10-inch colour touchscreen
- IntelliLux LED® Matrix headlights
- Keyless entry and start
- 17-inch bi-colour alloy wheels
- Heated front seats
- Heated steering wheel
- Front passenger's seat height adjuster
- Centre armrest with storage
- Fabric/premium leather-effect seat trim
- Panoramic rear-view camera
- Front and rear parking distance sensors
- Electrically folding door mirrors
- Black roof and A-pillars
- Dark-tinted rear windows
- Chrome-effect lower side window trim

ALL-NEW CORSA SE



VX_COR_31499

SE OTR from £16,440

Infotainment:

- Multimedia system
- 7-inch colour touchscreen
- AM/FM/DAB digital radio
- Bluetooth® audio streaming
- Bluetooth® mobile phone portal
- Apple CarPlay™/Android Auto™
- USB audio connection
- Six speakers

Interior convenience/styling:

- Air conditioning
- Flat-bottomed leather-covered steering wheel
- Cruise control with intelligent speed limiter
- Trip computer
- Speed-sensitive power-assisted steering
- Steering column adjustable for reach/rake
- Steering wheel audio/phone/cruise controls
- Driver's seat height adjuster
- 60/40 split-folding rear seat back
- Electric parking brake (auto models only)

Exterior convenience/styling:

- LED headlights
- High beam assist
- 16-inch silver 8-spoke alloy wheels
- Remote control central locking
- Electrically operated front windows
- Electrically adjustable/heated door mirrors
- Body-colour front and rear bumpers

Safety/security features:

- Lane departure warning with lane assist
- Speed sign recognition
- Automatic emergency city braking
- Hill start assist
- ISOFIX child seat fixings on outer rear seats

SE PREMIUM OTR from £17,270

Features over SE

- Heated front seats
- Heated steering wheel (excluding auto models)
- Rain-sensitive windscreen wipers
- Automatic lighting control
- Automatic anti-dazzle rear-view mirror
- Rear parking distance sensors

ALL-NEW CORSA SRI



VX_COR_31498

OTR from £19,690

Infotainment:

SRi

- Multimedia system
- 7-inch colour touchscreen
- AM/FM/DAB digital radio
- Bluetooth® audio streaming
- Bluetooth® mobile phone portal
- Apple CarPlay™/Android Auto™
- USB audio connection
- Six speakers
- Vauxhall Connect

Interior convenience/styling:

- Air conditioning
- Flat-bottomed leather-covered steering wheel
- Steering column adjustable for reach/rake
- Steering wheel audio/phone/cruise controls
- Sport switch
- Sports-style front seats
- 7-inch digital instrument cluster
- Rain-sensitive windscreen wipers
- Automatic lighting control
- Automatic anti-dazzle rear-view mirror
- Black headliner
- Alloy-effect sports pedals

Exterior convenience/styling:

- LED head and tail lights
- LED front fog lights
- High beam assist
- 17-inch diamond-cut gloss black
 5-twinspoke alloy wheels
- Remote control central locking
- Electrically operated front and rear windows
- Electrically adjustable/heated door mirrors
- Chrome-effect exhaust tailpipe extension

- Black roof and A-pillars
- High gloss black B-pillars
- Dark-tinted rear windows
- Rear parking distance sensors

Safety/security features:

- Lane departure warning with lane assist
- Speed sign recognition
- Automatic emergency city braking
- Remote control security alarm system
- ISOFIX child seat fixings on outer rear seats

SRI PREMIUM OTR from £20,955

Features over SRi

- Heated front seats and steering wheel (Excluding auto models)
- Electric parking brake
- Electronic climate control
- Electrically folding door mirrors
- Keyless entry and start

This vehicle is covered by our Price Protection Guarantee. See 'Further Information' page for details.

ALL-NEW CORSA ELITE



Elite alloy wheel.

ELITE

OTR from £18,355

Infotainment:

- Multimedia system
- 7-inch colour touchscreen
- AM/FM/DAB digital radio
- Bluetooth® audio streaming
- Bluetooth® mobile phone portal
- Apple CarPlay™/Android Auto™
- USB audio connection
- Six speakers
- Vauxhall Connect

Interior convenience/styling:

- Air conditioning
- Flat-bottomed leather-covered steering wheel
- Heated front seats and steering wheel (excluding auto models)
- Rain-sensitive windscreen wipers
- Automatic lighting control
- Automatic anti-dazzle rear-view mirror
- Driver's and front passenger's seat height adjuster
- Centre armrest with storage
- Fabric/premium leather-effect seat trim
- Electric parking brake (auto models only)
- 7-inch digital instrument cluster

Exterior convenience/styling:

- LED headlights
- High beam assist
- 16-inch silver 4-twinspoke alloy wheels
- Panoramic rear-view camera
- Front and rear parking distance sensors
- Electrically adjustable/folding/heated door mirrors
- Remote control central locking
- Electrically operated front and rear windows
- LED front fog lights

- Black roof and A-pillars
- High gloss black B-pillars
- Dark-tinted rear windows
- Chrome-effect lower side window trim

Safety/security features:

- Lane departure warning with lane assist
- Traffic sign recognition with intelligent speed adaptation
- Automatic emergency city braking
- Remote control security alarm system
- ISOFIX child seat fixings on outer rear seats

ELITE NAV OTR from £18,855

Features over Elite

- Multimedia Navi system
- Satellite navigation system
- 2D/3D street level mapping
- European coverage
- Points-of-interest search

ELITE NAV PREMIUM

OTR from £21,475

Features over Elite Nav

- Multimedia Navi Pro system
- 10-inch colour touchscreen
- Keyless entry and start
- 17-inch diamond-cut gloss black
 5-twinspoke alloy wheels
- Electronic climate control
- Electric parking brake

This vehicle is covered by our Price Protection Guarantee. See 'Further Information' page for details.

ALL-NEW CORSA ULTIMATE NAV



VX_COR_31501

ULTIMATE NAV (

OTR £25,125

Infotainment:

- Multimedia Navi Pro system
- Satellite navigation
- 10-inch colour touchscreen
- 2D/3D street level mapping
- European coverage
- Points-of-interest search
- AM/FM/DAB digital radio
- Bluetooth® audio streaming
- Bluetooth® mobile phone portal
- Apple CarPlay™/Android Auto™
- USB audio connection
- Rear USB connection
- Six speakers
- Vauxhall Connect

Interior convenience/styling:

- Wireless mobile phone charger
- Electronic climate control
- Black headliner
- Flat-bottomed leather-covered steering wheel
- Heated front seats
- Rain-sensitive windscreen wipers
- Automatic lighting control
- Automatic anti-dazzle rear-view mirror
- Steering column adjustable for reach/rake
- Steering wheel audio/phone/cruise controls
- Alcantara seat trim
- Driver's seat with electrical adjustment and massage function
- Driver's and front passenger's seat height adjuster
- Centre armrest with storage
- 60/40 split-folding rear seat back
- Electric parking brake
- 7-inch digital instrument cluster

Exterior convenience/styling:

- IntelliLux LED® Matrix headlights with LED tail lights
- High beam assist
- 17-inch diamond-cut gloss black
 5-twinspoke alloy wheels
- Panoramic rear-view camera
- Front and rear parking distance sensors
- Electrically adjustable/folding/heated door mirrors
- Remote control central locking
- Electrically operated front and rear windows
- LED front fog lights
- Black roof and A-pillars
- High gloss black B-pillars
- Dark-tinted rear windows
- Keyless entry and start
- Chrome-effect lower side window trim

Safety/security features:

- Adaptive cruise control
- Automatic emergency braking
- Lane positioning assistant
- Traffic sign recognition with intelligent speed adaptation
- Driver drowsiness system
- LED daytime running lights
- Remote control security alarm system
- ISOFIX child seat fixings on outer rear seats

This vehicle is covered by our Price Protection Guarantee. See 'Further Information' page for details.

ALL-NEW CORSA-E SENAV PREMIUM



VX_COR_e_31568

SE NAV PREMIUM

OTR from £26,640*

Infotainment:

- Multimedia Navi system
- Satellite navigation
- 7-inch colour touchscreen
- 2D/3D street level mapping
- European coverage
- Points-of-interest search
- AM/FM/DAB digital radio
- Bluetooth® audio streaming
- Bluetooth® mobile phone portal
- Apple CarPlay™/Android Auto™
- USB audio connection
- Six speakers
- Vauxhall Connect

Interior convenience/styling:

- Electronic climate control
- Flat-bottomed leather-covered steering wheel
- Rain-sensitive windscreen wipers
- Automatic lighting control
- Automatic anti-dazzle rear-view mirror
- Cruise control with speed limiter
- Trip computer
- Speed-sensitive power-assisted steering
- Steering column adjustable for reach/rake
- Steering wheel audio/phone/cruise controls
- Driver's seat height adjuster
- 60/40 split-folding rear seat back
- Electric parking brake
- 7-inch digital instrument cluster

Exterior convenience/styling:

- LED headlights
- High beam assist
- 16-inch bi-colour alloy wheels
- High gloss black B-pillars
- Remote control central locking
- Electrically operated front and rear windows
- Electrically adjustable/heated door mirrors
- Body-colour front and rear bumpers
- Rear parking distance sensors
- Keyless start

Safety/security features:

- Lane departure warning with lane assist
- Speed sign recognition
- Driver drowsiness system
- Hill start assist
- Remote control security alarm system
- Automatic emergency city braking
- ISOFIX child seat fixings on outer rear seats

ALL-NEW CORSA-E SRI NAV PREMIUM



VX_COR_e_31567

SRI NAV PREMIUM

OTR from £27,890*

Infotainment:

- Multimedia Navi system
- Satellite navigation
- 7-inch colour touchscreen
- 2D/3D street level mapping
- European coverage
- Points-of-interest search
- AM/FM/DAB digital radio
- Bluetooth® audio streaming
- Bluetooth® mobile phone portal
- Apple CarPlay™/Android Auto™
- USB audio connection
- Six speakers
- Vauxhall Connect

Interior convenience/styling:

- Sports-style front seats
- Black headliner
- Alloy-effect sports pedals
- Electronic climate control
- Flat-bottomed leather-covered steering wheel
- Rain-sensitive windscreen wipers
- Automatic lighting control
- Automatic anti-dazzle rear-view mirror
- Cruise control with speed limiter
- Trip computer
- Speed-sensitive power-assisted steering
- Steering column adjustable for reach/rake
- Steering wheel audio/phone/cruise controls
- Driver's seat height adjuster
- 60/40 split-folding rear seat back
- Electric parking brake
- 7-inch digital instrument cluster

Exterior convenience/styling:

- LED headlights and tail lights
- High beam assist
- 17-inch bi-colour alloy wheels
- Remote control central locking
- Electrically operated front and rear windows
- Electrically adjustable/heated door mirrors
- Body-colour front and rear bumpers
- Rear parking distance sensors
- Keyless start
- Black roof and A-pillars
- High gloss black B-pillars
- Dark-tinted rear windows

Safety/security features:

- Lane departure warning with lane assist
- Speed sign recognition
- Driver drowsiness system
- Hill start assist
- Remote control security alarm system
- Automatic emergency city braking
- ISOFIX child seat fixings on outer rear seats

ALL-NEW CORSA-E ELITE NAV PREMIUM



VX_COR_e_29912

ELITE NAV PREMIUM

OTR from £30,045*

Infotainment:

- Multimedia Navi Pro system
- Satellite navigation
- 10-inch colour touchscreen
- 2D/3D street level mapping
- European coverage
- Points-of-interest search
- AM/FM/DAB digital radio
- Bluetooth® audio streaming
- Bluetooth® mobile phone portal
- Apple CarPlay™/Android Auto™
- USB audio connection
- Six speakers
- Vauxhall Connect

Interior convenience/styling:

- Electronic climate control
- Flat-bottomed leather-covered steering wheel
- Heated front seats and steering wheel
- Rain-sensitive windscreen wipers
- Automatic lighting control
- Automatic anti-dazzle rear-view mirror
- Driver's and front passenger's seat height adjuster
- Centre armrest with storage
- Fabric/premium leather-effect seat trim
- Electric parking brake
- 7-inch digital instrument cluster

Exterior convenience/styling:

- IntelliLux LED® Matrix headlights
- High beam assist with anti-glare
- 17-inch bi-colour diamond-cut alloy wheels
- Panoramic rear-view camera
- Front and rear parking distance sensors
- Electrically adjustable/folding/heated door mirrors
- Remote control central locking
- Electrically operated front and rear windows
- LED front fog lights
- Black roof and A-pillars
- High gloss black B-pillars
- Dark-tinted rear windows
- Keyless entry and start
- Chrome-effect lower side window trim

Safety/security features:

- Lane departure warning with lane assist
- Traffic sign recognition
- Driver drowsiness system
- Remote control security alarm system
- Automatic emergency city braking
- ISOFIX child seat fixings on outer rear seats

ALL-NEW CORSA PRICES

	Pack Code	Fuel Type	Price (£)	VAT (£)	Total (£)	On-the-road RRP (£)	Financial Year 2020/21	WLTP Combined CO ₂ (g/km)#	Insurance Groups
SE							BiK 20% (£)		
1.2 (75PS)	AC48 ED11	Petrol	12,925.00	2,585.00	15,510.00	16,440.00	70.23	118	10E
1.2 (100PS) Turbo	AC48 EU61	Petrol	13,591.67	2,718.33	16,310.00	17,240.00	73.70	117	16E
1.2 (100PS) Turbo auto	AC48 EE81	Petrol	15,033.33	3,006.67	18,040.00	18,970.00	84.32	121	16E
1.5 (102PS) Turbo D	AC48 HT61	Diesel	14,600.00	2,920.00	17,520.00	18,430.00	72.87	105	tba
SE PREMIUM									
1.2 (75PS)	AC48 ED1X	Petrol	13,616.67	2,723.33	16,340.00	17,270.00	73.83	118	10E
1.2 (100PS) Turbo	AC48 EU6X	Petrol	14,283.33	2,856.67	17,140.00	18,070.00	77.30	117	16E
1.2 (100PS) Turbo auto	AC48 EE8X	Petrol	15,725.00	3,145.00	18,870.00	19,800.00	88.05	122	16E
1.5 (102PS) Turbo D	AC48 HT6X	Diesel	15,291.67	3,058.33	18,350.00	19,260.00	76.18	106	tba
SRi									
1.2 (100PS) Turbo	AL48 EU61	Petrol	15,633.33	3,126.67	18,760.00	19,690.00	84.32	119	17E
1.2 (130PS) Turbo auto	AL48 EF81	Petrol	17,966.67	3,593.33	21,560.00	22,490.00	100.17	123	22E
1.5 (102PS) Turbo D	AL48 HT61	Diesel	16,641.67	3,328.33	19,970.00	20,880.00	82.67	107	18E
SRI PREMIUM									
1.2 (100PS) Turbo	AL48 EU6X	Petrol	16,687.50	3,337.50	20,025.00	20,955.00	93.25	120	17E
1.2 (130PS) Turbo auto	AL48 EF8X	Petrol	19,020.83	3,804.17	22,825.00	23,755.00	105.85	123	22E
1.5 (102PS) Turbo D	AL48 HT6X	Diesel	17,695.83	3,539.17	21,235.00	22,145.00	87.73	107	18E

Corsa's petrol and diesel engines meet the Real Driving Emissions Step 2 (RDE2) standards.

WLTP Combined CO₂ (g/km) figures are based on a configured vehicle as per pack code for UK with no options fitted.

*Provisional fuel consumption and CO_2 figures are determined according to the WLTP test cycle. CO_2 figures, BiK values and RRP pricing shown above are for a standard vehicle without any additional optional equipment. CO_2 figures are used to calculate Vehicle Excise Duty (VED) for the first registration of the vehicle and BiK. The addition of optional extras could increase the certified CO_2 emission output. This in turn may affect the amount of VED payable upon registration, and, for company car drivers, the P11D value and the amount of Benefit in Kind (BiK) tax payable. Figures shown are for comparison purposes and should only be compared to the fuel consumption and CO_2 values of other cars tested to the same technical standard. The fuel consumption achieved, and CO_2 produced, in real world conditions will depend upon a number of factors including, but not limited to: the accessories fitted (pre and post registration); variations in weather; driving styles and vehicle load. The WLTP (Worldwide Harmonised Light Vehicles Test Procedure) is used to measure fuel consumption and CO_2 figures. Full data relating to WLTP test cycles can be found at: www.vauxhall.co.uk/wltp

Please note: On-the-road recommended retail prices (RRP) include number plates and delivery to Retailer of £700.00 (inc. £116.67 VAT), 12 months' Vehicle Excise Duty and new vehicle first registration fee of £55.00. Excludes fuel and insurance. Company Car Benefit in Kind (BiK) rates are monthly based on the standard paint price.

ALL-NEW CORSA PRICES

	Pack Code	Fuel Type	Price (£)	VAT (£)	Total (£)	On-the-road RRP (£)	Financial Year 2020/21 BiK 20% (£)	WLTP Combined CO ₂ (g/km)#	Insurance Groups
ELITE							DIR 2070 (2)		
1.2 (75PS)	AE48 ED11	Petrol	14,520.83	2,904.17	17,425.00	18,355.00	78.53	119	12E
1.2 (100PS) Turbo	AE48 EU61	Petrol	15,187.50	3,037.50	18,225.00	19,155.00	82.00	118	18E
1.2 (100PS) Turbo auto	AE48 EE81	Petrol	16,629.17	3,325.83	19,955.00	20,885.00	92.93	122	16E
1.5 (102PS) Turbo D	AE48 HT61	Diesel	16,195.83	3,239.17	19,435.00	20,345.00	80.53	106	19E
ELITE NAV									
1.2 (75PS)	AK48 ED11	Petrol	14,937.50	2,987.50	17,925.00	18,855.00	80.70	119	12E
1.2 (100PS) Turbo	AK48 EU61	Petrol	15,604.17	3,120.83	18,725.00	19,655.00	84.17	118	17E
1.2 (100PS) Turbo auto	AK48 EE81	Petrol	17,045.83	3,409.17	20,455.00	21,385.00	95.18	122	17E
1.5 (102PS) Turbo D	AK48 HT61	Diesel	16,612.50	3,322.50	19,935.00	20,845.00	82.53	106	18E
ELITE NAV PREMIUM									
1.2 (100PS) Turbo	AK48 EU6X	Petrol	17,120.83	3,424.17	20,545.00	21,475.00	95.60	120	17E
1.2 (100PS) Turbo auto	AK48 EE8X	Petrol	18,562.50	3,712.50	22,275.00	23,205.00	103.38	123	17E
1.5 (102PS) Turbo D	AK48 HT6X	Diesel	18,129.17	3,625.83	21,755.00	22,665.00	89.82	107	18E
ULTIMATE NAV									
1.2 (100PS) Turbo	AM48 EU61	Petrol	20,162.50	4,032.50	24,195.00	25,125.00	107.87	119	17E
1.2 (130PS) Turbo auto	AM48 EF81	Petrol	22,612.50	4,522.50	27,135.00	28,065.00	125.25	123	23E

Corsa's petrol and diesel engines meet the Real Driving Emissions Step 2 (RDE2) standards.

WLTP Combined CO₂ (g/km) figures are based on a configured vehicle as per pack code for UK with no options fitted.

*Provisional fuel consumption and CO_2 figures are determined according to the WLTP test cycle. CO_2 figures, BiK values and RRP pricing shown above are for a standard vehicle without any additional optional equipment. CO_2 figures are used to calculate Vehicle Excise Duty (VED) for the first registration of the vehicle and BiK. The addition of optional extras could increase the certified CO_2 emission output. This in turn may affect the amount of VED payable upon registration, and, for company car drivers, the P11D value and the amount of Benefit in Kind (BiK) tax payable. Figures shown are for comparison purposes and should only be compared to the fuel consumption and CO_2 values of other cars tested to the same technical standard. The fuel consumption achieved, and CO_2 produced, in real world conditions will depend upon a number of factors including, but not limited to: the accessories fitted (pre and post registration); variations in weather; driving styles and vehicle load. The WLTP (Worldwide Harmonised Light Vehicles Test Procedure) is used to measure fuel consumption and CO_2 figures. Full data relating to WLTP test cycles can be found at: www.vauxhall.co.uk/wltp

Please note: On-the-road recommended retail prices (RRP) include number plates and delivery to Retailer of £700.00 (inc. £116.67 VAT), 12 months' Vehicle Excise Duty and new vehicle first registration fee of £55.00. Excludes fuel and insurance. Company Car Benefit in Kind (BiK) rates are monthly based on the standard paint price.

ALL-NEW CORSA-E PRICES

	Pack Code	Price (£)	VAT (£)	Total (£)	On-the-road RRP before PiCG (£)	On-the-road RRP after PiCG (£)	BiK 20% (£)	WLTP Combined CO ₂ (g/km) - pack code	Insurance groups
SE NAV PREMIUM 7.4kW				'	'				
Electric Propulsion (136PS)	AN48 9CQ1	24,070.83	4,814.17	28,885.00	29,640.00	26,640.00	Zero	0	24E
SE NAV PREMIUM 11kW									
Electric Propulsion (136PS)	AN48 9CQX	24,779.17	4,955.83	29,735.00	30,490.00	27,490.00	Zero	0	24E
SRI NAV PREMIUM 7.4KW									
Electric Propulsion (136PS)	AP48 9CQ1	25,112.50	5,022.50	30,135.00	30,890.00	27,890.00	Zero	0	24E
SRI NAV PREMIUM 11kW									
Electric Propulsion (136PS)	AP48 9CQX	25,820.83	5,164.17	30,985.00	31,740.00	28,740.00	Zero	0	24E
ELITE NAV PREMIUM 7.4kW									
Electric Propulsion (136PS)	AX48 9CQ1	26,908.33	5,381.67	32,290.00	33,045.00	30,045.00	Zero	0	25E
ELITE NAV PREMIUM 11kW									
Electric Propulsion (136PS)	AX48 9CQX	27,616.67	5,523.33	33,140.00	33,895.00	30,895.00	Zero	0	25E

WLTP Combined CO₂ (g/km) figures are based on a configured vehicle as per pack code for UK with no options fitted.

Please note: On-the-road recommended retail prices (RRP) include number plates and delivery to Retailer of £700.00 (inc. £116.67 VAT), 12 months' Vehicle Excise Duty and new vehicle first registration fee of £55.00. Excludes fuel and insurance. Company Car Benefit in Kind (BiK) rates are monthly based on the standard paint price. Price has been calculated using manufacturer estimates and includes a £3,000.00 OLEV grant which has been deducted from the price of the vehicle (OLEV Grant not available in the Isle of Man). The grant is a government incentive and is subject to withdrawal prior to delivery of your vehicle. Retailers may be required to carry out more than one credit check during the course of the order process. You may be required to place a deposit when placing your order with your supplying Retailer. In the event of a price change, deposit refunds will be governed by your supplying Retailer's policy and as such must be discussed with the supplying Retailer.

Corsa-e is not covered by our Price Protection Guarantee. See 'Further Information' page for details.

SAFETY

STANDARD FEATURES - The following features are standard across the entire all-new Corsa range.

Airbags

- Driver's airbag
- Front passenger's airbag
- Front seat side-impact airbags
- Full-size curtain airbags

Seating

• Height-adjustable head restraints

Seatbelts

- Inertia-reel lap and diagonal seatbelts
- 'Seatbelt unfastened' audible warning and warning light

Braking

 Automatic emergency city braking – The system works automatically in conjunction with forward collision alert, at speeds between 3mph and 53mph, and detects both vehicles and pedestrians. If no avoiding action is taken by the driver, at speeds below 19mph the system automatically slows the vehicle to a full stop with emergency braking of 0.9g. At speeds from 19mph to 53mph it brakes automatically to reduce speed by a maximum of 14mph – to reduce speed even further the driver must brake him/herself.

- Anti-lock Braking System (ABS)
- Emergency brake assist When emergency braking is detected the vehicle automatically applies the maximum possible braking assistance.
- Electronic brakeforce distribution Automatically apportions the optimum braking force to each wheel.
- Hill start assist Briefly maintains rear brake pressure to stop the vehicle rolling back when pulling away on an incline.

Child Safety

- Deactivation switch for front passenger's airbag
- ISOFIX child seat mountings incorporating top tether anchor points located on outer rear seats (does not include child seat)
 Allows ISOFIX child safety seats to be securely fixed into the car. The ISOFIX mounting system reduces forward movement in an accident and makes the child seat easier to install.
- Child-proof locks on rear doors
- Bonnet/headlight/wiper structure Designed to reduce pedestrian head and upper body injuries.
- Upper and lower bumper design Reduces upper and lower leg injuries.

VX_AST_23436

ISOFIX child seat mountings.

Stability

 Electronic Stability Programme (ESP)
 ESP monitors many different inputs to determine when the car starts to lose traction, it can then immediately respond by varying the brake pressure between up to three wheels and adjust the engine output to help correct the loss of traction and improve stability.

Additional ESP features

- Traction control
- Cornering brake control
- Straight line stability control
- Drag torque control Maintain stability on slippery roads when lifting off the accelerator or changing gear.

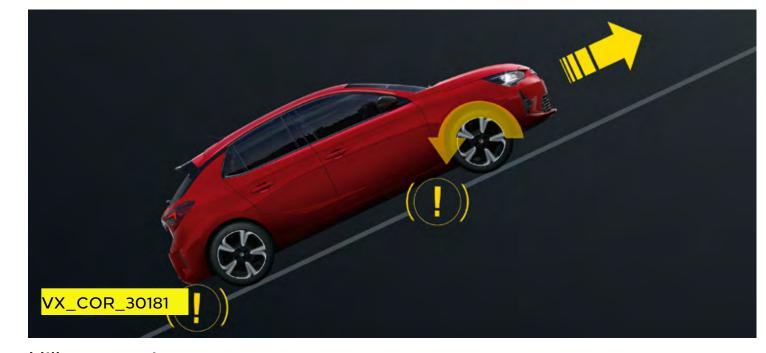
Tyre pressure

• Tyre pressure monitoring system.

Vauxhall driver assistance systems are intended to support the driver within the system-imminent limitations. The driver remains responsible for the driving task at all times.



Automatic emergency city braking.



Hill start assist.

DRIVER ASSISTANCE

STANDARD FEATURES - The following features are standard across the entire all-new Corsa range.

Specific features by model are outlined in the separate tabular information.

Cruise control with speed limiter

With steering wheel mounted controls. Enables you to maintain a constant speed, making it ideal for economical motorway driving.

Front camera system

A range of class-leading driver assistance and safety features are controlled by the front camera system.

Forward collision alert

The system operates automatically from 3mph and gives an audible warning as well as a visual warning when approaching another vehicle too quickly.

Lane departure warning with lane assist

If the driver has not actively steered or signalled, the lane departure warning system provides gentle steering correction and warns when the car moves outside of lane markings at speeds above 40mph.

- Warning light in instrument cluster
- Facia on/off switch

Driver drowsiness system

The system monitors driving time and driving behaviour to help prevent accidents caused by tiredness.

Speed sign recognition

Detects and then displays speed limits, reducing uncertainty and the risk of speeding.

- Recognises different speed signs, including temporary speed restrictions
- Displays reminder in the instrument cluster
- Works in conjunction with the cruise control/speed limiter to help the driver adapt to the recognised speed limit

MODEL SPECIFIC FEATURES

	SE	SE Premium	SRi	SRi Premium	Elite/Elite Nav	Elite Nav Premium	Ultimate Nav	Corsa-e SE Nav Premium	Corsa-e SRi Nav Premium	Corsa-e Elite Nav Premium
Rain-sensitive windscreen wipers		•	•	•	•	•	•	•	•	•
Automatic anti-dazzle rear-view mirror		•	•	•	•	•	•	•		
Rear parking distance sensors		•	•	•	•	•	•	•		
Front and rear parking distance sensors					•	•	•			
Panoramic rear-view camera					•	•	•			
Electrically folding door mirrors					•	•	•			
Adaptive cruise control							•			
Lane positioning assistant – identifies lane markings and steers the vehicle inside this lane to keep it in the lateral position chosen by the driver.							•			
Electric parking brake – Centre console switch in lieu of handbrake lever	Auto only	Auto only	Auto only	•	Auto only	•	•	•		

DRIVER INFORMATION AND SECURITY

STANDARD FEATURES - The following features are standard across the entire all-new Corsa range.

Specific features by model are outlined in the separate tabular information.

Driver Information

Instrumentation

- Speedometer and rev counter
- Fuel gauge with low fuel level warning light
- Water temperature gauge with warning light
- Shift-up indication light (manual models only)
- indicates when to change gear for optimum fuel economy.

Driver information display (centrally located in instrument cluster)

- Service-due indicator
- Deflation detection system

Multi-function trip computer (displayed on driver information display)

- Trip mileage
- Vehicle range based on remaining fuel
- Average speed
- Average fuel economy
- Instantaneous fuel economy

Central facia display (format dependent on infotainment unit)

- Audio information
- Digital clock with automatic RDS time adjustment
- Outside air temperature with ice warning function
- Additional features dependent on infotainment unit (see infotainment for details)

Security

- Electronic engine deadlock immobiliser
- Steering column lock
- Lockable fuel filler flap
- Remote control central door locking
- Two keys One folding with integral remote

MODEL SPECIFIC FEATURES

	SE	SE Premium	SRi	SRi Premium	Elite/Elite Nav	Elite Nav Premium	Ultimate Nav	Corsa-e SE Nav Premium	Corsa-e SRi Nav Premium	Corsa-e Elite Nav Premium
DRIVER INFORMATION										
3.5-inch colour instrument cluster	•	•								
7-inch digital instrument cluster			•	•	•	•	•	•		
SECURITY										
Remote control security alarm system			•	•	•	•	•	•		
Keyless start								•		
Keyless entry and start				•		•	•			•

CONVENIENCE

STANDARD FEATURES - The following features are standard across the entire all-new Corsa range.

Specific features by model are outlined in the separate tabular information.

Interior Convenience

- 12-volt electrical accessory socket
- Driver's and front passenger's sunvisors incorporating vanity mirrors with covers
 Illuminated glovebox with lid
- Interior courtesy light and front map reading lights

MODEL SPECIFIC FEATURES/OPTION

• Luggage compartment lighting • Two-litre open door pockets

Heating and Ventilation

- Cabin particulate filter removes dust, airborne particles and pollen
- Four-speed fan with illuminated controls
- Four adjustable facia vents
- Windscreen and side window demist vents

Exterior Convenience

- Solar heat-absorbing windscreen
- Two-speed windscreen wipers with variable intermittent wipe
- Electrically operated front windows with safety autoreverse and one-touch facility
- Glazed tailgate with heated window and wash/wipe facility
- Twin electrically adjustable/heated door mirrors
- Remote control central door locking

	SE	SE Premium	SRi	SRi Premium	Elite/Elite Nav	Elite Nav Premium	Ultimate Nav	Corsa-e SE Nav Premium	Corsa-e SRi Nav Premium	Corsa-e Elite Nav Premium
INTERIOR CONVENIENCE										
Front centre armrest with storage				•	•	•	•			
LED ambient lighting					•	•	•			
Wireless mobile phone charging							•			
Rear USB connection							•			
INTERIOR STYLE										
Black headliner			•	•			•		•	
HEATING AND VENTILATION										
Air conditioning with air recirculation facility	•	•	•	No-cost option [†]	•	No-cost option [†]				
Electronic climate control				•		•	•	•	•	•
Heated front seats and steering wheel*		•		•	•	•	•			•
EXTERIOR CONVENIENCE										
Electrically operated rear windows			•	•	•	•	•	•	•	
Fixed panoramic glass sunroof**			£500	£500	£500	£500	£500	£500	£500	£500

^{*}Heated steering wheel on manual models only. **Optional at extra cost including VAT. †In lieu of electronic climate control.

EXTERIOR STYLE AND LIGHTING

STANDARD FEATURES - The following features are standard across the entire all-new Corsa range.

Specific features by model are outlined in the separate tabular information.

Exterior Styling

- Body-colour front and rear bumpers
- Body-colour door handles and mirror housings
- Chrome logo bar

Exterior Lighting

- LED headlights High beam assist
- Lights-on audible warning
- LED daytime running lights


- Headlight levelling system
- Rear fog light
 Rear reversing light
- Centre rear brake light
- Hazard warning lights

MODEL SPECIFIC FEATURES

	SE	SE Premium	SRi	SRi Premium	Elite/Elite Nav	Elite Nav Premium	Ultimate Nav	Corsa-e SE Nav Premium	Corsa-e SRi Nav Premium	Corsa-e Elite Nav Premium
EXTERIOR STYLING										
Black roof and A-pillars			•	•	•	•	•			•
Body-colour roof and A-pillars	•	•	No-cost option	No-cost option	No-cost option	No-cost option	No-cost option	•	No-cost option	No-cost option
Black lower side window mouldings	•	•	•	•				•		
Chrome-effect lower side window trim					•	•	•			•
Sports front and rear body styling			•	•						
High gloss black B-pillars			•	•	•	•	•	•	•	•
Chrome-effect exhaust tailpipe extension			•	•						
Solar heat-absorbing windows	•	•			No-cost option*			•		
Dark-tinted rear side and tailgate windows			•	•	•	•	•			•
EXTERIOR LIGHTING									1	
Automatic lighting control		•	•	•	•	•	•	•	•	•
LED front fog lights			•	•	•	•	•		•	•
Automatic headlight levelling system							•			•
IntelliLux LED® Matrix headlights							•			
LED tail lights			•	•			•		•	•

^{*}No-cost option on Elite models only.

INTERIOR STYLING AND COMFORT



Steering wheel:

- Three-spoke design
- Flat-bottomed
- Leather-covered
- · Satin chrome-effect bezel

Facia and door trim:

- Mistral facia
- Jet Black door panels
- Chrome-effect interior door handles

Seat trim:

- Fresez Marvel Black fabric seat trim inserts
- Mistral fabric side bolsters and surrounds

Seating:

- Comfort front seats
- Driver's seat (six-way adjustable):
 - Height (up/down)
 - Reach (fore/aft)
- Backrest (upright/recline)
- Front passenger's seat (four-way adjustable):
 - Reach (fore/aft)
 - Backrest (upright/recline)
- 60/40 split folding rear seats

SE model illustrated.



Steering wheel:

- Three-spoke design
- Flat-bottomed
- Leather-covered
- Satin chrome-effect bezel

Facia and door trim:

- Liquid Palladium facia with Hot Red accents
- Liquid Palladium cloth inserts
- Chrome-effect interior door handles

Seat trim:

- Banda Marvel Black fabric seat trim inserts
- Mistral fabric side bolsters and surrounds
- Signal Red and Dark Titanium seat stitching

Seating:

- Sports-style front seats
- Driver's seat (six-way adjustable):
 - Height (up/down)
 - Reach (fore/aft)
- Backrest (upright/recline)
- Front passenger's seat (four-way adjustable):
 - Reach (fore/aft)
 - Backrest (upright/recline)
- 60/40 split folding rear seats

Pedals:

• Sports, alloy-effect

SRi model illustrated.

INTERIOR STYLING AND COMFORT



Steering wheel:

- Three-spoke design
- Leather-covered
- Satin chrome-effect bezel
- Reach and rake adjustable

Facia and door trim:

- Silent Black facia with Galvano Chrome inserts
- Silent Black door panels
- Chrome-effect interior door handles

Seat trim:

- Deep Blue/Mistral fabric seat trim inserts
- Premium leather-effect side bolsters and surrounds

Seating:

- Comfort front seats
- Driver's seat (six-way adjustable):
 - Height (up/down)
 - Reach (fore/aft)
- Backrest (upright/recline)
- Front passenger's seat (six-way adjustable):
 - Height (up/down)
 - Reach (fore/aft)
- Backrest (upright/recline)
- 60/40 split folding rear seats

Elite Nav Premium model illustrated.

ULTIMATE NAV MODELS



Steering wheel:

- Three-spoke design
- Leather-covered
- Satin chrome-effect bezel
- Reach and rake adjustable

Facia and door trim:

- Jet Black facia with Galvano Chrome inserts
- Jet Black door panels
- Chrome-effect interior door handles

Seat trim:

- Alcantara seat trim inserts
- Jet black side bolsters and surrounds

Seating:

- Driver's seat with electrical adjustment and massage function
- Driver's seat (six-way adjustable):
- Height (up/down)
- Reach (fore/aft)
- Backrest (upright/recline)
- Front passenger's seat (six-way manual adjustable):
 - Height (up/down)
 - Reach (fore/aft)
- Backrest (upright/recline)
- 60/40 split folding rear seats

INFOTAINMENT

STANDARD FEATURES

MULTIMEDIA

STANDARD ON SE, SE PREMIUM, SRi, SRi PREMIUM AND ELITE MODELS

Onboard features:

- 7-inch colour touchscreen
- DAB Digital radio
- RDS with Traffic Programme
- AM/FM stereo radio with 25 station presets
- Six speakers
- 20 watts per channel output

Media connections:

- USB connection with iPod control
- Bluetooth® A2DP audio streaming (Advanced Audio Distribution Profile)

Mobile phone portal:

- Bluetooth® connectivity
- Vehicle microphone
- Handsfree calls via steering wheel controls
- Phone book access Contacts/last calls/missed calls etc. are mirrored on the display and are easily navigated using the touchscreen (features dependent on mobile phone).

Smartphone interface:

- Apple CarPlay™
- Android Auto™
- Smartphone projection that allows operations via voice command, touchscreen and buttons to control apps and music playback.

Additional features:

- Steering wheel-mounted audio controls
- Flexible roof-mounted aerial





Please note, Apple CarPlay screen illustrated on 10-inch colour touchscreen.

INFOTAINMENT

NAV MODEL FEATURES

MULTIMEDIA NAVI WITH 7-INCH TOUCHSCREEN

STANDARD ON ELITE NAV MODELS
OPTIONAL ON SE AND SRI MODELS
AT £500 INCLUDING VAT
STANDARD ON CORSA-E SE NAV PREMIUM
AND SRI NAV PREMIUM MODELS

Features as Multimedia, with the addition of navigation features:

Onboard features:

• 7-inch colour touchscreen

Navigation features:

- Satellite navigation system
- 2D/3D street level mapping
- European coverage
- Points-of-interest search
- Map updates via USB

VAUXHALL CONNECT*

STANDARD ON SRI/SRI PREMIUM, ELITE/ELITE NAV/
ELITE NAV PREMIUM AND ULTIMATE NAV MODELS
STANDARD ON CORSA-E SE NAV PREMIUM/
SRI NAV PREMIUM AND ELITE NAV PREMIUM MODELS

e-Call and b-Call:

Help when you need it, 24/7, 365 days a year, that's what you get with new Vauxhall Connect. In an emergency or breakdown, you'll be put in touch with a trained advisor, with just the touch of a button.

MULTIMEDIA NAVI PRO WITH 10-INCH TOUCHSCREEN

STANDARD ON ELITE NAV PREMIUM
AND ULTIMATE NAV MODELS
STANDARD ON CORSA-E ELITE NAV PREMIUM

Onboard features:

• 10-inch colour touchscreen

Navigation features:

- Satellite navigation system
- 2D/3D street level mapping
- European coverage
- Points-of-interest search
- Map updates via USB

Live navigation** and more:

You can also access live navigation services, receive vehicle diagnostic info plus there's a host of remote convenience features available through the MyVauxhall app.

- **Peace of mind:** emergency call, breakdown call and regular vehicle status and information
- Convenience: remote functions (e.g. lock/unlock the door).
- Our additional services for electric vehicles: trip planning, remote settings or public charging solutions – we keep you going!
- **Smart driving:** enjoy a relaxed ride thanks to live navigation and trip management





^{*}Services may require a subscription/fee and are subject to mobile network coverage and availability. Live navigation services are included for 3 years and thereafter are subject to an additional subscription fee.

^{**}Only available on models with satellite navigation.

EXTERIOR COLOURS

Navy Blue (G4B)* Two-coat metallic paint



VX_COR_30164

Diamond Black (G7o)** Two-coat metallic paint £550



Jade White (G2o)† Brilliant paint £320



VX_COR_30169

Power Orange (GPQ)† Two-coat premium paint £650



VX_COR_30170

Quartz Grey (G4i)† Two-coat metallic paint £550



VX_COR_30165

Hot Red (G1R)† Two-coat premium paint £650



VX_COR_30163

Voltaic Blue (G6L)† Two-coat metallic paint £550



VX_COR_30167

WHEELS AND TYRES

	SE	SE Premium	SRi	SRi Premium	Elite/Elite Nav	Elite Nav Premium	Ultimate Nav
16-inch silver 8-spoke alloy wheels 195/55 R 16 tyres. Emergency tyre inflation kit (in lieu of spare wheel).	•	•					
17-inch diamond-cut gloss black 5-twinspoke alloy wheels 205/45 R 17 tyres. Emergency tyre inflation kit (in lieu of spare wheel).			•				
16-inch silver 4-twinspoke alloy wheels 195/55 R 16 ultra low rolling resistance tyres. Emergency tyre inflation kit (in lieu of spare wheel).							
Provision for spare wheel fitment (spare wheel is Retailer-fit)*	£20	£20	£20	£20	£20	£20	£20

WHEELS AND TYRES

		Corsa-e SE Nav Premium	Corsa-e SRi Nav Premium	Corsa-e Elite Nav Premium
VX_COR_30174	16-inch silver bi-colour alloy wheels 195/55 R 16 ultra low rolling resistance tyres. Emergency tyre inflation kit (in lieu of spare wheel).			
VX_COR_30178	17-inch bi-colour alloy wheels 205/45 R 17 tyres. Emergency tyre inflation kit (in lieu of spare wheel).			

PETROL ENGINES

	1.2 (75PS)	1.2 (100PS) Turbo	1.2 (130PS) Turbo automatic
Capacity	1199cc	1199cc	1199cc
Maximum power	75PS (55kW) @ 5750rpm	100PS (74kW) @ 5500rpm	130PS (96kW) @ 5500rpm
Maximum torque	118Nm (87 lb.ft.) @ 2750rpm	205Nm (151 lb.ft.) @ 1750rpm	230Nm (169 lb.ft.) @1750rpm
Configuration	3 cylinders, 4 valves per cylinder, double overhead camshafts	3 cylinders, 4 valves per cylinder, double overhead camshafts	3 cylinders, 4 valves per cylinder, double overhead camshafts
Fuel/induction system	Naturally aspirated with Variable Valve Timing. Multi-point sequential fuel injection	Turbocharger. Multi-point sequential fuel injection	Turbocharger. Multi-point sequential fuel injection
Emission compliance	Euro 6d	Euro 6d	Euro 6d
Service interval	12,500 miles or 1 year (whichever occurs sooner)	12,500 miles or 1 year (whichever occurs sooner)	12,500 miles or 1 year (whichever occurs sooner)

DIESEL ENGINE

	1.5 (102PS) Turbo D BlueInjection
Capacity	1499cc
Maximum power	102PS (75kW) @ 3500rpm
Maximum torque	250Nm (184lb.ft.) @ 1750rpm
Configuration	4 cylinders, 4 valves per cylinder, double overhead camshafts
Fuel/induction system	Turbocharger with intercooler. Variable Valve Timing. Multi-point sequential fuel injection
Emission compliance	Euro 6d
Service interval	20,000 miles or 1 year (whichever occurs sooner)

PERFORMANCE, FUEL ECONOMY AND EMISSIONS

		mance rer's figures)		conomy s/100km)#	CO₂ emiss	ions g/km [#]	Vehicle Ex	cise Duty*	BiK rates from
	Maximum speed (mph)	Acceleration 0-60mph (sec)	Combined Low	Combined High	Combined Low	Combined High	First year rate	Standard rate	- 2020/21 tax year
1.2 (75PS)	108	12.4	47.8 (5.9)	53.3 (5.3)	118	133	£175	£145	26%
1.2 (100PS) Turbo	121	9.3	47.9 (5.9)	52.3 (5.4)	117	134	£175	£145	26%
1.5 (102PS) Turbo D	117	9.6	62.8 (4.5)	70.6 (4.0)	105	107	£155	£145	24%
1.2 (100PS) Turbo automatic	119	10.2	45.7 (6.2)	48.7 (5.8)	121	140	£215	£145	27%
1.2 (130PS) Turbo automatic	129	8.2	47.1 (6.0)	50.4 (5.6)	123	136	£175	£145	27%

WEIGHTS AND TOWING DATA kg

	Gross vehicle weight	Maximum towing weights Trailer with brakes (without brakes)
1.2 (75PS)	1550	500 (500)
1.2 (100PS) Turbo	1620	1200 (580)
1.5 (102PS) Turbo D	1660	1200 (580)
1.2 (100PS) Turbo automatic	1645	1200 (580)
1.2 (130PS) Turbo automatic	1650	1200 (580)

[#]Figures shown are for comparison purposes and should only be compared to the fuel consumption and CO₂ values of other cars tested to the same technical standard. The fuel consumption achieved, and CO₂ produced, in real world conditions will depend upon a number of factors including, but not limited to: the accessories fitted (pre and post registration); variations in weather; driving styles and vehicle load. The WLTP (Worldwide Harmonised Light Vehicles Test Procedure) is used to measure fuel consumption and CO₂ figures. The CO₂ figures display a range to reflect the highest value for the highest emitting version with all available options added, through to a minimum value to represent the lowest emitting version in standard specification.

Please note: Gross vehicle weight is the total permissible weight of the vehicle including passengers and their luggage. The maximum roof rack loading should not exceed 70kg. The maximum towing weights are based on the ability of the car, with two occupants of 75kg each, to restart on a 12% gradient, which is approximately 1 in 8.3, at sea level. The permitted trailer load applies up to the specified incline and up to an altitude of 1000 metres above sea level. The permissible gross train weight decreases by 10% for every 1000 metres of additional altitude. At altitudes above 1500 metres, the engine output may drop with a corresponding reduction in towing capability. Any extra weight, such as luggage or additional passengers, should be deducted from the maximum towing weight. With a trailer fully loaded, maximum noseweight should not exceed 55kg. Always fit Vauxhall towing attachments and accessories available from your Vauxhall models and carry a 12-month guarantee. With a trailer fully loaded, maximum noseweight should not exceed 75kg. Always fit Vauxhall towing attachments and accessories available from your Vauxhall Retailer. They are designed specifically for Vauxhall models and carry a 12-month guarantee. During trailer towing do not exceed a maximum speed of 60mph. This speed limit is also applicable in countries with higher permitted speeds for trailer-vehicle combinations. Pay attention to the local speed limits. For trailers with low driving stability and caravans the use of an oscillation damper is strongly recommended.

^{*}Correct at time of publication.

SPECIFICATIONS

Transmission

- Front-wheel drive
- Five-speed manual gearbox
- Available on 1.2 (75PS) models.
- Six-speed manual gearbox
- Available on 1.2 (100PS) Turbo/1.5 (102PS) Turbo D models.
- Eight-speed automatic transmission
- Available on 1.2 (100PS) Turbo /1.2 (130PS) Turbo models.

Steering

• Speed-sensitive power-assisted steering

Brakes

- Anti-lock Braking System (ABS)
- Electronic brakeforce distribution
- Emergency brake assist
- Cornering brake control
- Straight line stability control

1.2i (75PS)

Front ventilated discs: 356mm diameter

Rear drums: 203mm diameter

1.2i (100PS)/1.5 (102PS) Turbo D

Front ventilated discs: 381mm diameter

Rear discs: 356mm diameter

Fuel tank capacity

- 1.2 (75PS) 40 litres
- 1.2 (100PS) Turbo/1.2 (130PS) Turbo 44 litres
- 1.5 (102PS) Turbo D 41 litres

Start/Stop technology

New Corsa's Start/Stop system offers real benefits by improving fuel economy and reducing CO₂ emissions, particularly in town. It does this by automatically stopping the engine when you come to a standstill, and then restarting as you prepare to move off.

Before automatically stopping the engine a number of system checks are carried out to ensure that it is both safe and practical to do so. To ensure safety, the driver must depress the clutch pedal, shift in to neutral, and then release the clutch pedal.

System checks carried out before Auto Stop activates include:

- Start/Stop system is not manually deactivated via the facia button
- Sufficient brake vacuum is available to prevent the car rolling down an incline
- Battery is in good condition and charged
- Outside air temperature and engine temperature are above specified minima
- Electronic climate control (where fitted) is not in maximum heating or maximum cooling mode
- Self-cleaning function of the diesel particulate filter is not active

If all of these conditions are satisfied then the vehicle will Auto Stop.

When you are ready to pull away from standstill, Auto Restart is activated by depressing the clutch pedal.

Whilst at a standstill the vehicle is continually monitored. If necessary, the engine will automatically be restarted. Conditions that would initiate an Auto Restart include:

- Low battery level
- Brake vacuum below specified minimum
- Start/Stop system is manually deactivated
- Stationary for 5.5 minutes

CORSA-E SPECIFICATIONS

Single-speed electronic drive selector

As the motor is an all-electric single-speed drive unit, there is no need for multiple gears. Instead, the shifter lets the driver select from the following:

- Park
- Reverse
- Neutral
- Drive
- Braking (for increased regenerative braking)

Drive Mode Selector

The driver can determine the driving style through selecting one of the following modes:

- **Sport:** for a dynamic drive with a responsive throttle and the highest top speed and torque.
- **Normal:** for a balanced drive that offers a compromise between performance and energy efficiency
- **ECO**: for maximum range and energy efficiency. The ECO mode deactivates all unnecessary energy-consuming features and reduces the top speed, torque and overall performance

Drivetrain	Corsa-e
CO ₂ emissions	0g/km
Maximum power kW/PS	100/136
Maximum torque Nm/lb. ft.	260/192
Acceleration 0-60mph (sec)	7.6
Maximum speed mph	93
Transmission	Automatic electric drive with fixed gear ratio
Service interval	Initial inspection at 8,000 miles/ 1 year (whichever comes sooner). Thereafter 16,000 miles/2 years (whichever comes sooner)

CORSA-E SPECIFICATIONS*

Charging

Corsa-e comes fitted with a 7.4kW on-board charger as standard together with a Mode 3, 7.4kW cable. Additional charging Accessories are available at extra-cost, see Accessories page for further details, or consult your Retailer.

There are also variants equipped with alternative 11kW on-board chargers. However, availability of these variants is strictly limited and deliveries are not expected until late-2020 at best.

The charging flap's Padlock LED lights up when the cable is correctly plugged in and locked and then acts as a user interface to show the charging status via coloured LED lights:

- White: welcome light that helps to light up the area, especially useful in dark conditions
- Flashing green: charging in progress
- Solid green: charging complete
- Solid blue: delayed charging toggled; changes to flashing green when charging commences
- Solid red: malfunction

The driver may also choose from two settings:

- Immediate charging (the standard setting): Starts charging as soon as the vehicle is docked for charging
- **Delayed charging:** This is especially useful for when cheaper electric rates are desired, e.g. charging at night. Simply enter a charging start time


Battery	On-board charger 7.4kW	On-board charger 11kW	
Battery energy kWh	50		
EV Range (WLTP High)	209 miles		
Battery consumption (Combined low/high)	16.5-16.8kWh/100km		
Battery warranty	8 years/100,000 miles/70% capacity		
Time to charge			
Domestic Wallbox - Accelerated charger 7kW	7 h 30 min (0–100% battery capacity)	7 h 30 min (0–100% battery capacity)	
Public Charging - Accelerated charger 22kW	5 h (15-80%)	3h 20 min (15-80%)	
Rapid Charger 50kW**	45 min (15–80%)†	45 min (15–80%)†	
Rapid Charger 100kW**	30 min (15–80%)†	30 min (15–80%)†	




The Corsa-e is a battery electric vehicle requiring mains electricity for charging. Range data given has been determined according to WLTP test procedure methodology. The figures shown are intended for comparability purposes only and should only be compared other cars tested to the same technical standard. The range you achieve under real world driving conditions will depend upon a number of factors, including but not limited to: the accessories fitted (pre and post registration); charging frequency; personal driving style; vehicle load and route characteristics; variations in weather; heating/air conditioning; pre-conditioning and battery condition. For more information, contact your local Vauxhall Retailer.

*Provisional data. **You can obtain 15-80% of the vehicle charge in 30 minutes from a 100kW rapid charging station. You can obtain 15-80% of the vehicle charge in 45 minutes from a 50kW rapid charging station. Rapid charging stations are widely available across the UK at various locations and their power rating varies, typically from 50kW and sometimes up to 350kW. †The charging to the type and power of the charging station, the outside temperature at the charging point and the battery temperature.

DIMENSIONS AND CAPACITIES All measurements in mm (inches) unless stated otherwise.





LOADSPACE DIMENSIONS mm (in)	
Maximum length behind rear seats	885 (34.8)
Maximum length rear seats folded	1697 (66.8)
Maximum width	867 (34.1)
Maximum height	574 (22.5)

LUGGAGE CAPACITIES Litres (cu.ft.)	
Rear seats up (under luggage compartment cover)	309 (10.9)
Rear seats folded (to roof)	1118 (39.4)

ACCESSORIES

CHILD SEATS ¹	Total (inc. VAT)
Age Group 0	
- up to 13kg/approx. 24 months	£182.00
ISOFIX Base for Age Group 0	£230.00
Age Group 1	
- 9-18kg/approx. 1-3.5 years	£510.00
Age Group 2/3	
- 15-36kg/approx. 3-12 years²	£186.00
SAFETY	

SAFETY	
Privacy shades – rear and rear side windows	£158
Parking sensors	
- Rear	£399
– Front	£424
Rear view camera	£712
Safety Pack – first aid kit, hi-visibility vest	
and small warning triangle	£30
Warning triangle – Small	£12
Warning triangle – Large	£20
First aid kit	£15
Hi-visibility vest	£9
Fire extinguisher with strap – 1kg	£31
Under seat bracket for fire extinguisher ³	£46
Emergency seat belt cutter and hammer	£17
Philips ADR620 Dash Cam	£107
Puncture repair kit	£100
Spare Wheel ^{3,4}	£167

FLEXCONNECT RANGE	
FlexConnect bracket	£22
FlexConnect hook	£32
FlexConnect coat hanger	£34
FlexConnect folding table	£77
FlexConnect iPad Mini cradle	£109
FlexConnect iPad (2,3 and 4) cradle	£118
FlexConnect iPad Air (1 and 2) cradle	£117
FlexConnect Samsung Galaxy Tab 10.1 cradle	£107

PRACTICAL	Total (inc. VAT)
Rear seat cup holder Foldable front armrest with storage Wind deflectors – Front	£53 £143 £75
Boot organiser Wireless phone charger Fragrance diffuser Fragrance cartridge	£56 £229 £23 £17
PROTECTION	
Carpet floor mats – set of four Rubber floor mats – set of four Velour floor mats – set of four Boot liner – Rubber Boot Liner – Reversible (carpet/rubb	£32 £51 £73 £65 eer) £80

Rear bumper protection film

Rear seat cover

Boot area cover

Splash Guards – front and rear set³

TRANSPORT SYSTEMS	Total (inc. VAT)
Roof base carrier⁵	£145
Roof carriers (requires base carrier)	
Bike roof carrier – Thule Freeride 53:	2 £75
Bike roof carrier – Thule Expert 298	£125
Ski roof carrier (up to 4 pairs)	
– Thule Deluxe 7324	£134
Ski roof carrier (up to 6 pairs)	
– Thule 7326	£176
Hard shell roof boxes (requires base	carrier)
Thule Ocean 80	
(320 litre/1330 x 860 x 370mm)	£246
Thule Ocean 200	
(450 litre/1750 x 820 x 450mm)	£374
Thule Motion 800	
(460 litre/2050 x 840 x 450mm)	from £622
Thule Touring 200	
(400 litre/1750 x 820 x 450mm)	£428
Thule Touring 700	
(430 litre/2320 x 700 x 420mm)	£492
Tow bar carrier system	
Tow bar with removable tow ball ^{3,6}	£414

STYLING Total	(inc. VAT)
Decal kit – roof and bonnet racing stripes	; ,
black or white	£208
Sport pedal covers	
– Manual	£61
- Auto	£43
Body styling kit ⁶ – front and rear bumper	
attachments and side skirts	£1,320
17-inch Diamond-Cut Bi-Colour Alloy Wh	
- Set of four ³	£1,163
Available in Gloss Black, Summit White,	
Hot Red, Voltaic Blue or Carbon fibre-eff	
	18 – £120
- Grille bar	£164
– Wheel inserts ^{8,9} Each	£13
Set of four	£13
	£56 – £61
- Interior facia inserts ⁸	£170
– Manual gear knobs ¹⁰	£78
	•
CHARGING	
Mode 2 Emergency Charging Cable	
– Type G	£584
Mode 3 Charging Cable 7.4 kW	£331
Mode 3 Charging Cable 11 kW	£371
Mode 3 Charging Cable 22 kW	£438
Cable Bag – Mode 2/3	£49
	_
Mode 2 Universal Charger UK Kit 22 kW	£1,555
Universal Charger UK Kit 22 kW Universal Charger – Wall Bracket Universal Charger – Bag	£1,555 £105 £65

£20

£318

£358

£120

Universal Charger – Safety Lock

Universal Charger – Adapter Type 2

Universal Charger – Adapter Type 3c

Universal Charger - Adapter (various)

Please note: Prices shown are fully fitted and painted, where applicable and include VAT. Please check with your local Vauxhall Retailer for details. It is advisable to ensure your insurance policy is adequate to cover additional fitted accessories. Prices correct at time of publication. Some products may not be available immediately.

¹Restrictions apply to the use of child seats, please consult your Vauxhall Retailer. ²Without transponder. ³Available on petrol and diesel models only. ⁴Vehicle must be ordered with spare wheel fixing option (T7Y) in order to accommodate the spare wheel. ⁵T-Track adapters may be required for certain Thule roof attachments. Please consult your Vauxhall Retailer for details. ⁶Not compatible with SRi models. ⁷Not available in Carbon fibre-effect. ⁹Only available with 17-inch diamond-cut bi-colour alloy wheels. ¹⁰Available in red and blue only.

£36

£100 £38

£52

COMPANY CAR DRIVER AND FLEET INFORMATION

Benefit in kind company car taxation*

The car benefit charge will be the car's list price (including VAT, options and accessories fitted, delivery to Retailer and number plates, but excluding Vehicle Excise Duty and new vehicle first registration fee) multiplied by the percentage charge for the CO₂ emissions band in which the car falls (see table opposite). Multiply this figure by your personal income tax rate (20%** for Basic Rate, 40%** for Higher Rate) to calculate your annual benefit in kind tax liability.

Example:

Corsa SE 1.5 (102PS) Turbo D Start/Stop
(CO ₂ emissions 105g/km)

£18,430.00
(£155.00)
(£55.00)
£18,220.00
£550.00
£18,770.00
£4,505.00
rear)
£901.00
£1,802.00

^{*}Lease note this Price Guide provides taxation information as a guide only. Vauxhall does not provide taxation guidance. Drivers should always take professional advice on their own tax position. **Excludes residents of Scotland.

BIK FOR SCOTTISH RESIDENTS

Effective 6 April 2018 the Scottish Government have introduced their own BiK taxation structure. This only applies to Company Car Drivers that are Scottish taxpayers. HMRC will determine whether or not an individual is a Scottish taxpayer based on where their main place of residence is.

The BiK rates for Scotland are:

- Over £12,500-£14,549 Starter Rate 19%
- Over £14,549-£24,994 Basic Rate 20%
- Over £24,994-£43,430 Intermediate Rate 21%
- Over £43,430-£150,000 Higher Rate 41%
- Above £150,000 Top Rate 46%

CO ₂	Percentage of cars price to be taxed		
emissions in grams per kilometre	Non-Diesel [†] 2020-21 tax year	Diesel ^{††} 2020-21 tax year	
Up to 50	12%	_	
51-54	13%	_	
55-59	14%	_	
60-64	15%	_	
65-69	16%	_	
70-74	17%	_	
75–79	18%	22%	
80-84	19%	23%	
85-89	20%	24%	
90-94	21%	25%	
95-99	22%	26%	
100-104	23%	27%	
105–109	24%	28%	
110-114	25%	29%	
115–119	26%	30%	
120-124	27%	31%	
125–129	28%	32%	
130-134	29%	33%	
135–139	30%	34%	
140-144	31%	35%	
145–149	32%	36%	
150-154	33%	37%	
155-159	34%	37%	
160-164	35%	37%	
165–169	36%	37%	
170+	37%	37%	

CO ₂ emissions in grams per kilometre	Electric range (miles)	Petrol, Electric, RDE2 Diesel ^{††}	
0	_	0%	
1–50	130+	0%	
1–50	70-129	3%	
1–50	40-69	6%	
1–50	30-39	10%	
1–50	<30	12%	

[†]Also applies to diesel vehicles that meet the Real Driving Emissions Step 2 (RDE2). ^{††}Applies to vehicles that do not meet the Real Driving Emissions Step 2 (RDE2).

To calculate your own personal liability, search: Vauxhall BiK, or click the link below: Vauxhall BiK Tool

Company Car Driver Free 3 Day Test Drive

Our free[‡] 3 Day Test Drive programme is open to all Company Car Drivers which allows you to choose any model in the current Vauxhall lineup (exclusions apply). With full insurance cover provided, it gives you a meaningful length of time to make an informed decision about your next company car.

Search Vauxhall 3DTD to book your FREE[‡] test drive or click the link the below:

Vauxhall 3 Day Test Drive

[‡]The free 3 Day Test Drive programme is open to Company Car Drivers and Fleet Decision Makers. Available for UK Mainland only. Terms and conditions apply. Full terms and conditions can be found at vauxhallfleet.co.uk/testdrive/index/terms.

Fleet Toolbox

Discover the facts in our online Toolbox for both Company Car Drivers and Fleet Decision Makers. The Fleet Toolbox has a host of useful calculators, comparators, interactive listings and information.

Search Vauxhall Fleet Tools or click the link below: Vauxhall Fleet Tool Box

Contact Vauxhall Fleet

Please contact one of our dedicated sales teams who will be happy to help with your particular enquiry.

Company Car Drivers

Call: **0345 111 2020**

Email: company-car@vauxhallinfo.co.uk

Telephone lines are open

- Monday to Friday 8:00am-9:00pm
- Saturday and Sunday 9:00am-6:00pm

Fleet Decision Makers

Depending on the size of your fleet of vehicles, we have a dedicated team to handle your enquiries. The lines are open Monday to Friday excluding Bank Holidays.

1-24 vehicles

Call: **0845 076 2254** (8:30am-5:00pm)

25+ vehicles

Call: **0330 587 8222** (8:30am–5:00pm) Email: **vauxhallfleet@vauxhall.co.uk**

Special Vehicles (Police, Fire and Ambulance)

Call: **01582 409999** (8:30am-5:00pm)

Email: vauxhallspecialvehicles@vauxhall.co.uk

For more information visit www.vauxhall.co.uk/fleet

FURTHER INFORMATION

On-the-road prices

To eliminate uncertainty about hidden costs when buying a new car, Vauxhall publishes onthe-road recommended retail prices (RRP) and these are shown in the pricing tables within this price guide. These prices include VAT, number plates and delivery to Retailer of £700.00 (including £116.67 VAT), 12 months' Government Vehicle Excise Duty (see opposite for details) and the DVLA new vehicle first registration fee of £55.00.*

Please note: The on-the-road recommended retail price (RRP) does not include fuel supplied by the Retailer, motor insurance or any other goods or services supplied by agreement between the Retailer and the customer.

Price protection

Order a new Vauxhall for build in the current model year (as confirmed by your Retailer) for delivery no more than three months in advance and the price you are quoted is the price you pay. This is irrespective of any subsequent price rises between placing your order and delivery of your new car, but you must take delivery as soon as the car is available.

Please note: Price protection does not apply to Corsa-e/Grandland X hybrid models. Vauxhall Motors Limited is not liable for price adjustments caused by Government changes in the rate of VAT (currently 20%), Vehicle Excise Duty, DVLA new vehicle first registration fee or by any other applicable legislation or regulations.

In the event of an accident

Vauxhall Accident Management helps keep you mobile following an accident. Benefits include vehicle recovery, Vauxhall-approved repairs and contacting your insurer. For more details, visit www.vauxhall.co.uk/AccidentManagement

Free2Move Lease

Whether you're a big company or a small business looking for vehicle financing, Free2Move Lease, our business finance specialists, can deliver exactly what you need.

Free2Move Lease is one of the UK's largest leasing companies and is also a member of the British Vehicle Rental and Leasing Association (BVRLA).

With over 60,000 vehicles in the Free2Move Lease portfolio, Free2Move Lease is able to offer competitive vehicle solutions. In addition, Free2Move Lease also offer innovative connected management of servicing and maintenance.

For further information, please contact your local Vauxhall Retailer or visit www.vauxhall.co.uk/offers-finance/business-leasing.html

Vehicle Excise Duty

The amount of Vehicle Excise Duty (road fund licence) payable on new cars varies depending on the level of carbon dioxide (CO₂) emissions produced by the vehicle. CO₂ emissions are measured in grams per kilometre (g/km) travelled and divided into 13 charging bands shown in the table opposite.

A 'first year rate' of Vehicle Excise Duty is payable on all new cars and in subsequent years the amount payable reverts to the 'standard rate'. From 1 April 2017 the breakpoints for each of these bands have been revised. Also, for vehicles with a list price over £40,000, including factory-fitted options, an additional £320 is payable for the first five years of standard rate payments.

Vehicle Excise Duty*

	CO ₂ emissions	First year rate			Standard rate
Band	in grams per kilometre	Petrol#	Diesel [†]	Standard rate	Electric
Α	0	£O	£O	£O	£O
В	1–50	£10	£25	£145	£O
С	51–75	£25	£110	£145	£O
D	76-90	£110	£135	£145	£O
E	91–100	£135	£155	£145	£O
F	101–110	£155	£175	£145	£O
G	111–130	£175	£215	£145	£O
Н	131–150	£215	£540	£145	£O
I	151–170	£540	£870	£145	£O
J	171–190	£870	£1,305	£145	£O
K	191–225	£1,305	£1,850	£145	£O
L	226-255	£1,850	£2,175	£145	£O
M	Over 255	£2,175	£2,175	£145	£O

^{*}Correct at time of issue.

^{*}Also applies to diesel vehicles that meet the Real Driving Emissions Step 2 (RDE2).

[†]Applies to vehicles that do not meet the Real Driving Emissions Step 2 (RDE2).

FURTHER INFORMATION

Customer Care Commitment

For added peace of mind, Vauxhall has an innovative Customer Care Commitment that offers the following:

- Three-year vehicle warranty consisting of a oneyear/unlimited mileage manufacturer's warranty and a second and third year manufacturer's warranty with a 60,000 miles limitation
- Vauxhall Assistance for 12 months from first registration
- Six years' body panel anti-perforation warranty

Please note: Warranty is only available on vehicles sourced from Vauxhall Motors Limited. Terms and conditions apply – please see your Vauxhall Retailer for details.

Vauxhall Assistance

Vauxhall Assistance is provided automatically with every new Vauxhall for 12 months from first registration and covers everything from accident assistance, roadside recovery and 'at home' service to flat tyres. For even more peace of mind, on Corsa-e models the cover is extended* to 8 years or 100,000 miles, whichever comes first. Even more reason for you to stay calm and let us take care of everything should the need arise. With Vauxhall Assistance help is literally just a free** phone call away, 24 hours a day, 365 days a year!

Protecting the environment

Vauxhall's commitment to the environment is demonstrated by our products' many environmental awards. For even more information on Vauxhall's efforts to achieve an environmentally sustainable future, and how to dispose of your end-of-life vehicle, see www.vauxhall.co.uk/recycling

Vauxhall Care

This all-inclusive service package is available on Vauxhalls under 10 months old (from date of first registration).

This package offers complete peace of mind for the first 3 years of your Vauxhall's life with fixed monthly payments for the plan duration.

- 3 years' Vauxhall servicing covers first, second and third annual services. Including a brake-fluid change in the second service
- 2 years' Vauxhall Roadside Assistance
 first year from us
- First years' MOT† free of charge by your local Vauxhall Retailer

For full terms and conditions and to sign up, visit: vauxhall.co.uk/vauxhallcare

Vauxhall Service Club

Vauxhall Service Club is available for all Vauxhall owners, and it's free to join. Members benefit from the following:

- 15% off Vauxhall Approved Accessories
- Vauxhall's aged 2-3 Years = 15% off parts and labour
- Vauxhall's aged over 3 Years = 25% off parts and labour
- Half price MOT's (NI excluded)
- Free pre-MOT test inspection (NI only)
- Fixed price AdBlue Refills
- Car = £14.99
- Van = £24.99
- Access to the Vauxhall Accident Management Programme
- Online service booking available 24/7 with servicing appointments available within 3 days – Book Online
- Collection and delivery/onward mobility options
- Complimentary 'Wash and Vac' with all routine services^{††}
- Vauxhall trained technicians
- Genuine Vauxhall parts
- Minimum 12 months warranty on parts and labour
- Regular newsletters with exclusive offers, discounts and competitions

Terms and conditions apply. To join visit: vauxhall.co.uk/serviceclub

Vauxhall Insurance with added reassurance

Comprehensive cover – Summary of benefits

- Competitive premiums
- Repairs by a Vauxhall-trained technician
- Genuine Vauxhall parts, guaranteed for five years when we repair your car within our Approved Repairer Network
- Free courtesy car as standard when using an Approved Repairer[‡]
- 24 hour claims helpline
- Personal Accident benefit
- Cover for audio equipment
- Windscreen cover

Call for a quote on 0330 678 1130^{‡‡}

For more product information

For further information on the Vauxhall range or location of your nearest Vauxhall Retailer please call **0345 600 1500**. Alternatively, details can be found on our website at **vauxhall.co.uk**

^{*}Terms and conditions apply. Please click <u>here</u> for full terms and conditions.

^{**}Mobile phone users will be charged at their standard tariff.

[†]First years' MOT is not available for Northern Ireland.

^{††}Participating Retailers only.

^{\$\}frac{1}{2}\$Should your car need repairing following an accident we provide a courtesy car (subject to availability) for the duration of the repair. Only genuine Vauxhall parts are used. Terms and conditions apply.

[‡]Calls may be recorded. Vauxhall Insurance Services is a trading name of Europa Group Limited which is authorised and regulated by the Financial Conduct Authority. Europa Group Limited's Financial Services Register number 309794. Registered as a limited company in England and Wales No 03279177. Registered Office: Europa House, Midland Way, Thornbury, Bristol, BS35 2JX.

For more information call **0345** 600 1500

For Fleet enquiries call **0330 587 8222**

Discover the full Vauxhall range at vauxhall.co.uk

Join us online

The invoice price, including delivery to Retailer, factory-fitted options, accessories fitted by the Retailer and number plates, is subject to VAT. Some feature descriptions in this guide may refer to, and some illustrations may show, optional equipment not included in the standard delivery. The information contained in this guide was accurate at the time of publication. We reserve the right to make changes in design and equipment. Please note that Vauxhall Retailers are not the agents of Vauxhall Motors Limited and are not authorised to bind Vauxhall Motors Limited by any specific or implied undertaking or representation. It is advisable to ensure that your motor insurance policy provides adequate cover for additional fitted options and accessories. The colours in this guide are only approximate actual colours. Illustrated optional equipment is available at extra charge. Availability, technical features and equipment provided on our vehicles can vary by model. For precise information on the equipment provided on our vehicles, please contact your local Vauxhall Retailer.

