# ALL-NEW CORSA

Price and Specification Guide | 1 August 2019 | Model Year 2020





# CONTENTS

| Choose your Trim Level | Interior Style and |
|------------------------|--------------------|
| Range Highlights       | Infotainment       |
| Models                 | Exterior Colours   |
| Prices                 | Wheels and Tyres   |
| Features/Options       | Engines and Tech   |

| Comfort     | Performance, Economy and Emissions |
|-------------|------------------------------------|
|             | Specifications                     |
|             | Dimensions                         |
| 5           | Company Car Information            |
| nnical Data | Further Information                |
|             |                                    |

# CHOOSE YOUR TRIM LEVEL



First in the line-up is the wonderfully well-equipped SE, with Premium and Nav versions available; SE, SE Premium, SE Nav and SE Premium Nav.

#### **CORSA-E SE NAV**

Say hello to the new Corsa-e. It's 100% electric, 100% exciting.



VX\_COR\_29984

# **Elite Nav**

Both Elite Nav models come with sat nav as standard, with Elite Nav Premium giving you even more styling and technology features; Elite Nav, Elite Nav Premium.

#### **CORSA-E ELITE NAV**

Say hello to the new Corsa-e. It's 100% electric, 100% exciting.



# SRi

This sporty number also comes with Premium and Nav versions available; SRi, SRi Premium, SRi Nav and SRi Premium Nav.




VX\_COR\_29973

# **Ultimate Nav**

All you could ask for; our range-topping Ultimate Nav model completes the range.





# **CORSA RANGE HIGHLIGHTS**

### SE

#### Standard features include:

- 7-inch colour touchscreen
- Multimedia infotainment system
- LED headlights with high beam assist
- 16-inch silver 4-twinspoke alloy wheels
- Air conditioning
- Cruise control with intelligent speed limiter
- Trip computer
- Driver's seat height adjuster
- Body-colour front and rear bumpers
- Remote control central locking
- Electrically operated front windows
- Electrically adjustable/heated door mirrors
- Lane departure warning with lane assist
- Speed sign recognition
- Leather-covered flat-bottom steering wheel
- Driver drowsiness system
- Automatic emergency city braking
- Anti-lock Braking System (ABS)
- Six airbags
- 60/40 split-folding rear seat back
- Electric parking brake (auto models only)

### SRi

#### Features over SE models:

- Vauxhall Connect
- Sports front and rear body styling
- Alloy-effect sports pedals
- Sport switch
- Sports-style front seats
- LED tail lights
- LED front fog lights
- Chrome-effect exhaust tailpipe extension
- Electrically operated rear windows
- Black roof and A-pillars
- High gloss black B-pillars and roof spoiler
- Dark-tinted rear windows
- Rear parking distance sensors
- 16-inch silver Hurricane 4-twinspoke alloy wheels
- Remote control security alarm system

### **ELITE NAV**

#### Features over SE models:

- Multimedia Navi infotainment system
- Vauxhall Connect
- Heated front seats
- Heated steering wheel (excluding auto models)
- Rain-sensitive windscreen wipers
- Automatic headlight control
- Automatic anti-dazzle rear-view mirror
- Front passenger's seat height adjuster
- Centre armrest with storage
- Fabric/premium leather-effect seat trim
- Panoramic rear-view camera
- Side blind spot alert and flank guard
- Front parking distance sensors
- Electrically folding door mirrors
- Electrically operated rear windows
- Black roof and A-pillars
- High gloss black B-pillars and roof spoiler
- Dark-tinted rear windows
- Chrome-effect lower side window trim
- 16-inch silver 8-spoke alloy wheels
- Remote control security alarm system

# **ULTIMATE NAV**

#### Features over Elite Nav models:

- Multimedia Navi Pro infotainment system
- 7-inch digital instrument cluster
- Electronic climate control
- Perforated leather seat trim inserts
- Driver's seat with electrical adjustment and massage function
- IntelliLux LED<sup>®</sup> Matrix headlights with LED tail lights
- 17-inch diamond-cut gloss black 5-twinspoke alloy wheels
- Adaptive cruise control
- Keyless entry and start
- Electric parking brake



#### **CORSA-E RANGE HIGHLIGHTS ELITE NAV SE NAV** Features over SE Nav models: **Standard features include:** Multimedia Navi Pro infotainment system Multimedia Navi infotainment system • 7-inch colour touchscreen • 10-inch colour touchscreen Electronic climate control • 7-inch digital instrument cluster Rain-sensitive windscreen wipers • IntelliLux LED<sup>®</sup> Matrix headlights • Keyless entry and start • Automatic anti-dazzle rear-view mirror • 17-inch bi-colour alloy wheels Heated front seats • Electric parking brake Rear parking distance sensors • Heated steering wheel • Keyless start • Front passenger's seat • 16-inch bi-colour alloy wheels height adjuster Centre armrest with storage Remote control security alarm system • Fabric/premium leather-effect seat trim Cruise control with intelligent speed limiter Panoramic rear-view camera • Trip computer • Front parking distance sensors • Driver's seat height adjuster • Electrically folding door mirrors Body-colour front and rear bumpers Black roof and A-pillars Remote control central locking • High gloss black B-pillars and roof spoiler • Side blind spot alert and flank guard • Electrically operated front and rear windows • Electrically adjustable/heated door mirrors • Dark-tinted rear windows • Lane departure warning with lane assist Chrome-effect lower side window trim Speed sign recognition Leather-covered flat-bottom steering wheel • Driver drowsiness system Automatic emergency city braking Anti-lock Braking System (ABS) • Six airbags • 60/40 split-folding rear seat back Vauxhall Connect

- Automatic headlight control

- LED headlights with high beam assist





VX\_COR\_29984

### OTR from £15,550

#### Infotainment:

#### • Multimedia

SE

- 7-inch colour touchscreen
- AM/FM/DAB digital radio
- Bluetooth<sup>®</sup> audio streaming
- Bluetooth<sup>®</sup> mobile phone portal
- Apple CarPlay<sup>™</sup>/Android Auto<sup>™</sup>
- USB audio connection
- Six speakers

#### Interior convenience/styling:

- Air conditioning
- Flat-bottomed leather-covered steering wheel
- Cruise control with intelligent speed limiter
- Trip computer
- Speed-sensitive power-assisted steering
- Steering column adjustable for reach/rake
- Steering wheel audio/phone/cruise controls
- Driver's seat height adjuster
- 60/40 split-folding rear seat back
- Electric parking brake (auto models only)

#### **Exterior convenience/styling:**

- LED headlights
- 16-inch silver 4-twinspoke alloy wheels
- Remote control central locking
- Electrically operated front windows
- Electrically adjustable/heated door mirrors
- High beam assist
- Body-colour front and rear bumpers

#### Safety/security features:

- Lane departure warning with lane assist
- Speed sign recognition
- Automatic emergency city braking
- Hill start assist
- ISOFIX child seat fixings on outer rear seats

### SE NAV OTR from £16,290

#### Features over SE

- Multimedia Navi
- Satellite navigation system
- 7-inch colour touchscreen
- 2D/3D street level mapping
- European coverage
- Points-of-interest search
- Vauxhall Connect

### SE PREMIUM OTR from £16,330

#### Features over SE


- Heated front seats
- Heated steering wheel (excluding auto models)
- Rain-sensitive windscreen wipers
- Automatic headlight control
- Automatic anti-dazzle rear-view mirror
- Rear parking distance sensors

# SE NAVOTR fromPREMIUM£17,070

#### Features over SE Premium

- Multimedia Navi
- Satellite navigation system
- 7-inch colour touchscreen
- 2D/3D street level mapping
- European coverage
- Points-of-interest search
- Vauxhall Connect

This vehicle is covered by our Price Protection Guarantee. See 'Further Information' page for details.



# **ALL-NEW CORSA SRi**



VX\_COR\_29973

### SRi

### OTR £18,700

#### Infotainment:

#### • Multimedia

- 7-inch colour touchscreen
- AM/FM/DAB digital radio
- Bluetooth<sup>®</sup> audio streaming
- Bluetooth<sup>®</sup> mobile phone portal
- Apple CarPlay<sup>™</sup>/Android Auto<sup>™</sup>
- USB audio connection
- Six speakers Vauxhall Connect

#### Interior convenience/styling:

- Air conditioning
- Flat-bottomed leather-covered steering wheel
- Steering column adjustable for reach/rake
- Steering wheel audio/phone/cruise controls
- Sport switch Sports-style front seats

#### **Exterior convenience/styling:**

- LED head and tail lights
- LED front fog lights
- 16-inch silver Hurricane 4-twinspoke alloy wheels
- Remote control central locking
- Electrically operated front and rear windows
- Electrically adjustable/heated door mirrors
- Chrome-effect exhaust tailpipe extension
- Black roof and A-pillars
- High gloss black B-pillars and roof spoiler
- Dark-tinted rear windows
- Rear parking distance sensors

#### Safety/security features:

- Lane departure warning with lane assist
- Speed sign recognition
- Automatic emergency city braking
- Remote control security alarm system
- ISOFIX child seat fixings on outer rear seats

### SRi NAV OTR from £19,200

#### Features over SRi

- Multimedia Navi
- Satellite navigation system
- 7-inch colour touchscreen
- 2D/3D street level mapping
- European coverage
- Points-of-interest search

### SRi PREMIUM OTR from £19,940

#### Features over SRi

- Heated front seats and steering wheel
- Rain-sensitive windscreen wipers
- Automatic headlight control
- Automatic anti-dazzle rear-view mirror
- Electronic climate control
- Electrically folding door mirrors
- Keyless entry and start


### SRI NAV PREMIUM

### from OTR £20,440

#### Features over SRi Premium

- Multimedia Navi
- Satellite navigation system
- 7-inch colour touchscreen
- 2D/3D street level mapping
- European coverage
- Points-of-interest search

This vehicle is covered by our Price Protection Guarantee. See 'Further Information' page for details.



# ALL-NEW CORSA ELITE NAV





Elite Nav alloy wheel.

VX\_COR\_30107

## ELITE NAV OTR from £18,990

#### Infotainment:

- Multimedia Navi
- Satellite navigation system
- 7-inch colour touchscreen
- 2D/3D street level mapping
- European coverage
- Points-of-interest search
- AM/FM/DAB digital radio
- Bluetooth<sup>®</sup> audio streaming
- Bluetooth<sup>®</sup> mobile phone portal
- Apple CarPlay™/Android Auto™
- USB audio connection
- Six speakers
- Vauxhall Connect

#### Interior convenience/styling:

- Air conditioning
- Flat-bottomed leather-covered steering wheel
- Heated front seats and steering wheel (excluding auto models)
- Rain-sensitive windscreen wipers
- Automatic headlight control
- Automatic anti-dazzle rear-view mirror
- Driver's and front passenger's seat height adjuster
- Centre armrest with storage
- Fabric/premium leather-effect seat trim
- Electric parking brake (auto models only)

#### **Exterior convenience/styling:**

- LED headlights
- 16-inch silver 8-spoke alloy wheels
- Panoramic rear-view camera
- Front and rear parking distance sensors
- Electrically adjustable/folding/heated door mirrors

- Remote control central locking
- Electrically operated front and rear windows
- LED front fog lights
- Black roof and A-pillars
- High gloss black B-pillars and roof spoiler
- Dark-tinted rear windows
- Chrome-effect lower side window trim

### Safety/security features:

- Lane departure warning with lane assist
- Traffic sign recognition with intelligent speed adaptation
- Side blind spot alert and flank guard
- Automatic emergency city braking
- Remote control security alarm system
- ISOFIX child seat fixings on outer rear seats

## ELITE NAV PREMIUM

### from OTR £20,350

#### Features over Elite Nav

- Multimedia Navi Pro
- Satellite navigation system
- 10-inch colour touchscreen
- 2D/3D street level mapping
- European coverage
- Points-of-interest search
- Keyless entry and start
- 17-inch diamond-cut gloss black
   5-twinspoke alloy wheels
- Electronic climate control





# ALL-NEW CORSA ULTIMATE NAV



VX\_COR\_29991

### ULTIMATE NAV

### OTR £25,990

#### Infotainment:

- Multimedia Navi Pro
- Satellite navigation system
- 10-inch colour touchscreen
- 2D/3D street level mapping
- European coverage
- Points-of-interest search
- AM/FM/DAB digital radio
- Bluetooth<sup>®</sup> audio streaming
- Bluetooth<sup>®</sup> mobile phone portal
- Apple CarPlay<sup>™</sup>/Android Auto<sup>™</sup>
- USB audio connection
- Six speakers
- Vauxhall Connect

#### Interior convenience/styling:


- Electronic climate control
- Flat-bottomed leather-covered steering wheel
- Heated front seats
- Rain-sensitive windscreen wipers
- Automatic headlight control
- Automatic anti-dazzle rear-view mirror
- Steering column adjustable for reach/rake
- Steering wheel audio/phone/cruise controls
- Perforated leather seat trim inserts
- Driver's seat with electrical adjustment and massage function
- Driver's and front passenger's seat height adjuster
- Centre armrest with storage
- 60/40 split-folding rear seat back
- Electric parking brake

#### **Exterior convenience/styling:**

- IntelliLux LED<sup>®</sup> Matrix headlights with LED tail lights
- 17-inch diamond-cut gloss black
   5-twinspoke alloy wheels
- Panoramic rear-view camera
- Front and rear parking distance sensors
- Electrically adjustable/folding/heated door mirrors
- Remote control central locking
- Electrically operated front and rear windows
- LED front fog lights
- High beam assist
- Black roof and A-pillars
- High gloss black B-pillars and roof spoiler
- Dark-tinted rear windows
- Keyless entry and start
- Chrome-effect lower side window trim

#### Safety/security features:

- Adaptive cruise control
- Automatic emergency braking
- Lane departure warning with lane assist
- Traffic sign recognition with intelligent speed adaptation
- Side blind spot alert and flank guard
- Driver drowsiness system
- LED daytime running lights
- Remote control security alarm system
- ISOFIX child seat fixings on outer rear seats



# ALL-NEW CORSA-E SENAV



VX\_COR\_e\_29985

### **SE NAV**

### OTR from £26,490\*

#### Infotainment:

- Multimedia Navi
- Satellite navigation system
- 7-inch colour touchscreen
- 2D/3D street level mapping
- European coverage
- Points-of-interest search
- AM/FM/DAB digital radio
- Bluetooth<sup>®</sup> audio streaming
- Bluetooth<sup>®</sup> mobile phone portal
- Apple CarPlay™/Android Auto™
- USB audio connection
- Six speakers
- Vauxhall Connect

#### Interior convenience/styling:

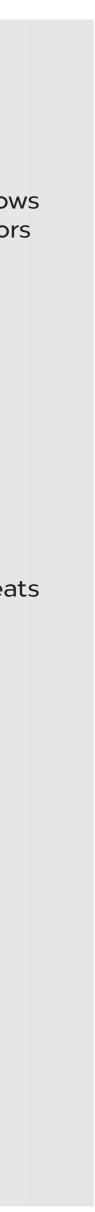
- Electronic climate control
- Flat-bottomed leather-covered steering wheel
- Rain-sensitive windscreen wipers
- Automatic headlight control
- Automatic anti-dazzle rear-view mirror
- Cruise control with speed limiter
- Trip computer
- Speed-sensitive power-assisted steering
- Steering column adjustable for reach/rake
- Steering wheel audio/phone/cruise controls
- Driver's seat height adjuster
- 60/40 split-folding rear seat back
- Electric parking brake

### **Exterior convenience/styling:**

- LED headlights
- 16-inch bi-colour alloy wheels
- Remote control central locking
- Electrically operated front and rear windows
- Electrically adjustable/heated door mirrors
- High beam assist
- Body-colour front and rear bumpers
- Rear parking distance sensors
- Keyless start

#### Safety/security features:

- Lane departure warning with lane assist
- Speed sign recognition
- Driver drowsiness system
- Hill start assist
- Remote control security alarm system
- Automatic emergency city braking
- ISOFIX child seat fixings on outer rear seats



# ALL-NEW CORSA-E ELITE NAV



VX\_COR\_e\_29912

### ELITE NAV OTR from £29,810\*

#### Infotainment:

- Multimedia Navi Pro
- Satellite navigation system
- 10-inch colour touchscreen
- 2D/3D street level mapping
- European coverage
- Points-of-interest search
- AM/FM/DAB digital radio
- Bluetooth<sup>®</sup> audio streaming
- Bluetooth<sup>®</sup> mobile phone portal
- Apple CarPlay<sup>™</sup>/Android Auto<sup>™</sup>
- USB audio connection
- Six speakers
- 7-inch digital instrument cluster
- Vauxhall Connect

#### Interior convenience/styling:


- Electronic climate control
- Flat-bottomed leather-covered steering wheel
- Heated front seats and steering wheel
- Rain-sensitive windscreen wipers
- Automatic headlight control
- Automatic anti-dazzle rear-view mirror
- Driver's and front passenger's seat height adjuster
- Centre armrest with storage
- Fabric/premium leather-effect seat trim
- Electric parking brake

#### **Exterior convenience/styling:**

- IntelliLux LED<sup>®</sup> Matrix headlights
- 17-inch bi-colour diamond-cut alloy wheels
- Panoramic rear-view camera
- Front and rear parking distance sensors
- Electrically adjustable/folding/heated door mirrors
- Remote control central locking
- Electrically operated front and rear windows
- LED front fog lights
- Black roof and A-pillars
- High gloss black B-pillars and roof spoiler
- Dark-tinted rear windows
- Keyless entry and start
- Chrome-effect lower side window trim

#### Safety/security features:

- Lane departure warning with lane assist
- Traffic sign recognition
- Side blind spot alert and flank guard
- Driver drowsiness system
- Remote control security alarm system
- Automatic emergency city braking
- ISOFIX child seat fixings on outer rear seats



# **ALL-NEW CORSA PRICES**

|                        | Price<br>(£) | VAT<br>(£) | Total<br>(£) | On-the-road<br>RRP (£) | BiK<br>20% (£) | CO₂<br>(g/km)* |                        | Price<br>(£) | VAT<br>(£) | Total<br>(£) | On-the-road<br>RRP (£) | BiK<br>20% (£) | CO₂<br>(g/km) |
|------------------------|--------------|------------|--------------|------------------------|----------------|----------------|------------------------|--------------|------------|--------------|------------------------|----------------|---------------|
| SE                     |              |            |              |                        |                |                | SRi                    |              |            |              |                        |                |               |
| 1.2 (75PS)             | 12,220.83    | 2,444.17   | 14,665.00    | 15,550.00              | 56.33          | 93             | 1.2 (100PS) Turbo      | 14,845.83    | 2,969.17   | 17,815.00    | 18,700.00              | 70.97          | 96            |
| 1.2 (100PS) Turbo      | 12,887.50    | 2,577.50   | 15,465.00    | 16,350.00              | 61.95          | 96             | SRi NAV                |              |            |              |                        |                |               |
| 1.2 (100PS) Turbo auto | 14,329.17    | 2,865.83   | 17,195.00    | 18,080.00              | 68.58          | 99             | 1.2 (100PS) Turbo      | 15,262.50    | 3,052.50   | 18,315.00    | 19,200.00              | 72.88          | 96            |
| Diesel                 |              |            |              |                        |                |                | SRI PREMIUM            |              |            |              |                        |                |               |
| 1.5 (102PS) Turbo D    | 13,895.83    | 2,779.17   | 16,675.00    | 17,560.00              | 75.28          | 85             | 1.2 (100PS) Turbo      | 15,879.17    | 3,175.83   | 19,055.00    | 19,940.00              | 75.72          | 96            |
| SENAV                  |              |            |              |                        |                |                | SRI NAV PREMIUM        |              |            |              |                        |                |               |
| 1.2 (75PS)             | 12,837.50    | 2,567.50   | 15,405.00    | 16,290.00              | 59.05          | 93             | 1.2 (100PS) Turbo      | 16,295.84    | 3,259.16   | 19,555.00    | 20,440.00              | 77.63          | 96            |
| 1.2 (100PS) Turbo      | 13,504.17    | 2,700.83   | 16,205.00    | 17,090.00              | 64.80          | 96             | ELITENAV               |              |            |              |                        |                |               |
| 1.2 (100PS) Turbo auto | 14,945.84    | 2,989.16   | 17,935.00    | 18,820.00              | 71.43          | 99             | 1.2 (100PS) Turbo      | 15,087.50    | 3,017.50   | 18,105.00    | 18,990.00              | 72.08          | 96            |
| Diesel                 |              |            |              |                        |                |                | 1.2 (100PS) Turbo auto | 16,529.17    | 3,305.83   | 19,835.00    | ,                      | 78.72          | 99            |
| 1.5 (102PS) Turbo D    | 14,512.50    | 2,902.50   | 17,415.00    | 18,300.00              | 78.48          | 85             | Diesel                 | 10,020       | 0,000.00   | 10,000.00    |                        | 10.1 L         |               |
| SEPREMIUM              |              |            |              |                        |                |                | 1.5 (102PS) Turbo D    | 16,095.83    | 3,219.17   | 19,315.00    | 20,200.00              | 86.72          | 85            |
| 1.2 (75PS)             | 12,870.84    | 2,574.16   | 15,445.00    | 16,330.00              | 59.18          | 93             | ELITE NAV PREMIUM      | ,            |            |              | ,                      |                |               |
| 1.2 (100PS) Turbo      | 13,537.50    | 2,707.50   | 16,245.00    | 17,130.00              | 64.95          | 96             | 1.2 (100PS) Turbo      | 16,220.84    | 3,244.16   | 19,465.00    | 20,350.00              | 77.28          | 96            |
| 1.2 (100PS) Turbo auto | 14,979.17    | 2,995.83   | 17,975.00    | 18,860.00              | 71.58          | 99             | 1.2 (100PS) Turbo auto | 17,662.50    | 3,532.50   | 21,195.00    | ,                      | 83.92          | 99            |
| Diesel                 |              |            |              |                        |                |                | Diesel                 | 11,002.50    | 5,552.50   | 21,135.00    | 22,000.00              | 05.52          | 55            |
| 1.5 (102PS) Turbo D    | 14,545.84    | 2,909.16   | 17,455.00    | 18,340.00              | 78.67          | 85             | 1.5 (102PS) Turbo D    | 17,229.17    | 3,445.83   | 20.675.00    | 21,560.00              | 92.62          | 85            |
| SE NAV PREMIUM         |              |            |              |                        |                |                |                        | ,            |            |              |                        |                |               |
| 1.2 (75PS)             | 13,487.50    | 2,697.50   | 16,185.00    | 17,070.00              | 61.90          | 93             | 1.2 (100PS) Turbo auto | 20,920.84    | 4,184.16   | 25,105.00    | 25,990.00              | 98.92          | 99            |
| 1.2 (100PS) Turbo      | 14,154.17    | 2,830.83   | 16,985.00    | 17,870.00              | 67.78          | 96             |                        | 20,920.04    | 4,104.10   | 23,103.00    | 23,990.00              | 90.92          | 55            |
| 1.2 (100PS) Turbo auto | 15,595.84    | 3,119.16   | 18,715.00    | 19,600.00              | 74.42          | 99             |                        |              |            |              |                        |                |               |
| Diesel                 |              |            |              |                        |                |                |                        |              |            |              |                        |                |               |
| 1.5 (102PS) Turbo D    | 15,162.50    | 3,032.50   | 18,195.00    | 19,080.00              | 81.87          | 85             |                        |              |            |              |                        |                |               |

All diesel models feature BlueInjection. Vehicles with BlueInjection technology will need regular AdBlue® top-ups also between servicing requirements. An indicator integrated into the on-board computer will warn you when you need to top up. More information see www.vauxhall.co.uk/adblue In accordance with regulations R (EC) No. 715/2007 and R (EC) No. 692/2008 (in the versions respectively applicable).

Please note: On-the-road recommended retail prices (RRP) include number plates and delivery to Retailer of £700.00 (inc. £116.67 VAT), 12 months' Vehicle Excise Duty and new vehicle first registration fee of £55.00. Excludes fuel and insurance. Company Car Benefit in Kind (BiK) rates are monthly based on the standard paint price. Price shown is indicative and is subject to change. This change may result in an increase of the vehicle. You may be required to place a deposit when placing your order dependent on the agreement with your supplying Retailer. In the event of a price change, deposit refunds will be governed by your supplying Retailer's policy and as such must be discussed with the supplying Retailer. \*Provisional data.

These vehicles, with the exception of Corsa-e, are covered by our Price Protection Guarantee. See 'Further Information' page for details.

2 **m)**\*

# **ALL-NEW CORSA-E PRICES**

|                             | Price<br>(£) | VAT<br>(£) | Total<br>(£) | On-the-road<br>RRP before PiCG (£) | On-the-road<br>RRP after PiCG (£) | BiK<br>20% (£)    | CO₂<br>(g/km)* |
|-----------------------------|--------------|------------|--------------|------------------------------------|-----------------------------------|-------------------|----------------|
| SENAV                       |              |            |              |                                    |                                   |                   |                |
| Electric Propulsion (136PS) | 24,362.50    | 4,872.50   | 29,235.00    | 29,990.00                          | 26,490.00                         | Zero <sup>#</sup> | 0              |
| ELITE NAV                   |              |            |              |                                    |                                   |                   |                |
| Electric Propulsion (136PS) | 27,129.17    | 5,425.83   | 32,555.00    | 33,310.00                          | 29,810.00                         | Zero <sup>#</sup> | 0              |

<sup>#</sup>Zero % BiK applies to vehicles registered from April 2020. Corsa-e registrations prior to this date will be 16% BiK.

Please note: On-the-road recommended retail prices (RRP) include number plates and delivery to Retailer of £700.00 (inc. £116.67 VAT), 12 months' Vehicle Excise Duty and new vehicle first registration fee of £55.00. Excludes fuel and insurance. Company Car Benefit in Kind (BiK) rates are monthly based on the standard paint price. Price shown is indicative and is subject to change may result in an increase of the on-the-road (OTR) price of the vehicle. OTR after PiCG price has been calculated using manufacturer estimates and includes a £3,500 Office for Low Emission Vehicles (OLEV) Plug in Car Grant (PiCG) which has been deducted from the price of the vehicle. Corsa-e is expected to be a qualifying model for this grant subject to acceptance by OLEV. Please check with your Retailer for latest status. The grant is a government incentive and is subject to withdrawal or review prior to delivery of your vehicle. You may be required to place a deposit when placing your order dependent on the agreement with your supplying Retailer. In the event of a price change, deposit refunds will be governed by your supplying Retailer's policy and as such must be discussed with the supplying Retailer. \*Provisional data.

Corsa-e is not covered by our Price Protection Guarantee. See 'Further Information' page for details.





# SAFETY

# **STANDARD FEATURES** – The following features are standard across the entire all-new Corsa range.

#### Airbags

- Driver's airbag
- Front passenger's airbag
- Front seat side-impact airbags
- Full-size curtain airbags

#### Seating

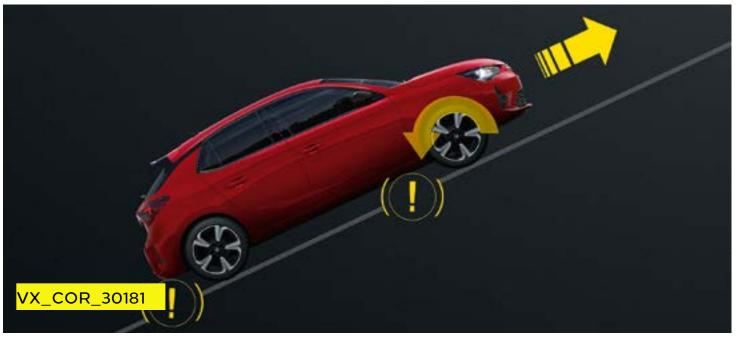
• Height-adjustable head restraints

#### **Seatbelts**

- Inertia-reel lap and diagonal seatbelts
- 'Seatbelt unfastened' audible warning and warning light

#### Braking

• Automatic emergency city braking – The system works automatically in conjunction with forward collision alert, at speeds between 3mph and 53mph, and detects both vehicles and pedestrians. If no avoiding action is taken by the driver, at speeds below 19mph the system automatically slows the vehicle to a full stop with emergency braking of 0.9g. At speeds from 19mph to 53mph it brakes automatically to reduce speed by a maximum of 14mph - to reduce speed even further the driver must brake him/herself.



Hill start assist.

- Emergency brake assist When emergency braking is detected the vehicle automatically applies the maximum possible braking assistance.
- Electronic brakeforce distribution Automatically apportions the optimum braking force to each wheel.
- Hill start assist Briefly maintains rear brake pressure to stop the vehicle rolling back when pulling away on an incline.

#### Tyre pressure

• Tyre pressure monitoring system

#### **Child Safety**

- Deactivation switch for front passenger's airbag
- ISOFIX child seat mountings incorporating top tether anchor points located on outer rear seats (does not include child seat) - Allows ISOFIX child safety seats to be securely fixed into the car. The ISOFIX mounting system reduces forward movement in an accident and makes the child seat easier to install.
- Child-proof locks on rear doors
- Bonnet/headlight/wiper structure Designed to reduce pedestrian head and upper body injuries.
- Upper and lower bumper design Reduces upper and lower leg injuries.



ISOFIX child seat mountings.

#### **Stability**

- Electronic Stability Programme (ESP)
- ESP monitors many different inputs to determine when the car starts to lose traction, it can then immediately respond by varying the brake pressure between up to three wheels and adjust the engine output to help correct the loss of traction and improve stability.

#### Additional ESP features

- Traction control
- Cornering brake control
- Straight line stability control
- Drag torque control Maintain stability on slippery roads when lifting off the accelerator or changing gear.

Vauxhall driver assistance systems are intended to support the driver within the system-imminent limitations. The driver remains responsible for the driving task at all times.



Automatic emergency city braking.





# DRIVER ASSISTANCE

# **STANDARD FEATURES**

The following features are standard across the entire all-new Corsa range. Specific features by model are outlined in the separate tabular information.

#### **Cruise control with speed limiter and intelligent** speed adaptation

With steering wheel mounted controls. Enables you to maintain a constant speed, making it ideal for economical motorway driving.

#### Front camera system

A range of class-leading driver assistance and safety features are controlled by the front camera system.

#### Forward collision alert

The system operates automatically from 3mph and gives an audible warning as well as a visual warning when approaching another vehicle too quickly.

#### Lane departure warning with lane assist

If the driver has not actively steered or signalled, the lane departure warning system provides gentle steering correction and warns when the car moves outside of lane markings at speeds above 40mph.

- Warning light in instrument cluster
- Facia on/off switch

|  | SE Premium<br>SE Nav Premium | SRi<br>SRi Nav | SRi Premium<br>SRi Nav Premium | Elite Nav | Elite Nav<br>Premium | Ultimate Nav | Corsa-e<br>SE Nav | Corsa-e<br>Elite Nav |
|--|------------------------------|----------------|--------------------------------|-----------|----------------------|--------------|-------------------|----------------------|
| Rain-sensitive windscreen wipers       | •                            |                | •                              | •         | •                    | •            | •                 | •                    |
| Automatic headlight control            | •                            |                | •                              | •         | •                    | •            | •                 | •                    |
| Automatic anti-dazzle rear-view mirror | •                            |                | •                              | •         | •                    | •            | •                 | •                    |
| Rear parking distance sensors          | •                            | ٠              | •                              | •         | •                    | •            | •                 | •                    |
| Panoramic rear-view camera             |                              |                |                                | •         | •                    | •            |                   | •                    |
| Front and rear parking sensors         |                              |                |                                | •         | •                    | •            |                   | •                    |
| Electrically folding door mirrors      |                              |                |                                | •         | •                    | •            |                   | •                    |
| Side blind spot alert and flank guard  |                              |                |                                | •         | •                    | •            |                   | •                    |
| Adaptive cruise control                |                              |                |                                |           |                      | •            |                   |                      |

# **MODEL SPECIFIC FEATURES**

#### **Driver drowsiness system**

The system monitors driving time and driving behaviour to help prevent accidents caused by tiredness.

#### **Speed sign recognition**

Detects and then displays speed limits, reducing uncertainty and the risk of speeding.

- Recognises different speed signs, including temporary speed restrictions
- Displays reminder in the instrument cluster
- Works in conjunction with the cruise control/speed limiter to help the driver adapt to the recognised speed limit

#### Electric parking brake (automatic models only)

• Centre console switch in lieu of handbrake lever



# DRIVER INFORMATION AND SECURITY

# **STANDARD FEATURES**

The following features are standard across the entire all-new Corsa range. Specific features by model are outlined in the separate tabular information.

## **Driver Information**

#### Instrumentation

- Speedometer and rev counter
- Fuel gauge with low fuel level warning light
- Water temperature gauge with warning light
- Shift-up indication light (manual models only) - indicates when to change gear for optimum fuel economy.

#### **Driver information display** (centrally located in instrument cluster)

- Service-due indicator
- Deflation detection system
- 3.5-inch colour information display

# **MODEL SPECIFIC FEATURES**

#### **SRi Premium** SRi **SRi Nav** SRi Nav Premium **DRIVER INFORMATION** 7-inch digital instrument cluster SECURITY Remote control security alarm system **Keyless start** Keyless entry and start

#### **Multi-function trip computer** (displayed on driver information display)

- Trip mileage
- Vehicle range based on remaining fuel
- Average speed
- Average fuel economy
- Instantaneous fuel economy

#### Central facia display (format dependent on infotainment unit)

- Audio information

- (see infotainment for details)

• Digital clock with automatic RDS time adjustment • Outside air temperature with ice warning function Additional features dependent on infotainment unit

### Security

- Electronic engine deadlock immobiliser
- Steering column lock
- Lockable fuel filler flap
- Remote control central door locking
- Two keys One folding with integral remote

| Elite Nav | Elite Nav<br>Premium | Ultimate Nav | Corsa-e<br>SE Nav | Corsa-e<br>Elite Nav |
|-----------|----------------------|--------------|-------------------|----------------------|
|           |                      |              |                   |                      |
|           |                      |              |                   | •                    |
|           |                      |              |                   |                      |
|           |                      |              | •                 | •                    |
|           |                      |              | •                 |                      |
|           | •                    | •            |                   | •                    |



# CONVENIENCE

# **STANDARD FEATURES**

The following features are standard across the entire all-new Corsa range. Specific features by model are outlined in the separate tabular information.

### **Interior Convenience**

- 12-volt electrical accessory socket
- Driver's and front passenger's sunvisors incorporating vanity mirrors with covers
- Illuminated glovebox with lid

- Luggage compartment lighting
- Two-litre open door pockets

## **Heating and Ventilation**

- Air conditioning with air recirculation facility
- Cabin particulate filter removes dust, airborne particles and pollen
- Four-speed fan with illuminated controls • Four adjustable facia vents • Windscreen and side window demist vents

## **MODEL SPECIFIC FEATURES**

|   | SE Premium<br>SE Nav Premium | SRi<br>SRi Nav | SRi Premium<br>SRi Nav Premium | Elite Nav | Elite Nav<br>Premium | Ultimate Nav | Corsa-e<br>SE Nav | Corsa-e<br>Elite Nav |
|---|------------------------------|----------------|--------------------------------|-----------|----------------------|--------------|-------------------|----------------------|
| INTERIOR CONVENIENCE  |                              |                |                                |           |                      |              |                   |                      |
| Front centre armrest with storage   |                              |                |                                |           |                      | •            |                   | •                    |
| LED ambient lighting  |                              |                |                                |           | •                    | •            |                   | •                    |
| HEATING AND VENTILATION   | •                            |                |                                |           |                      |              | 1                 |                      |
| <ul> <li>Electronic climate control</li> <li>Single-zone control • Cabin charcoal filter</li> <li>Predictive logic control system using sun sensor</li> <li>Automatic air direction and fan speed with<br/>manual override • LCD temp. display</li> <li>Six-speed fan • Illuminated controls</li> </ul> |                              |                |                                |           |                      |              |                   |                      |
| Heated front seats  | •                            |                | •                              |           | •                    | •            |                   | •                    |
| Heated steering wheel (excluding auto models)   | •                            |                |                                |           | •                    | •            |                   | •                    |
| EXTERIOR CONVENIENCE  |                              | I              |                                |           | 1                    | 1            | 1                 | 1                    |
| Electrically operated rear windows  |                              |                |                                |           |                      |              |                   | •                    |

• Interior courtesy light and front map reading lights

## **Exterior Convenience**

- Solar heat-absorbing windscreen and windows
- Two-speed windscreen wipers with variable intermittent wipe
- Electrically operated front windows with safety autoreverse and one-touch facility
- Glazed tailgate with heated window and wash/wipe facility
- Twin electrically adjustable/heated door mirrors
- Remote control central door locking



# **EXTERIOR STYLE AND LIGHTING**

# **STANDARD FEATURES**

The following features are standard across the entire all-new Corsa range. Specific features by model are outlined in the separate tabular information.

## **Exterior Styling**

- Body-colour front and rear bumpers
- Body-colour door handles and mirror housings

# **MODEL SPECIFIC FEATURES**

- Chrome logo bar
- Integrated tailgate spoiler

# **Exterior Lighting**

- LED headlights
- High beam assist
- Lights-on audible warning

|   | SE<br>SE Nav | SE Premium<br>SE Nav Premium | SRi<br>SRi Nav | SRi Premium<br>SRi Nav Premium | Elite Nav      | Elite Nav<br>Premium | Ultimate Nav   | Corsa-e<br>SE Nav | Corsa-e<br>Elite Nav |
|---|--------------|------------------------------|----------------|--------------------------------|----------------|----------------------|----------------|-------------------|----------------------|
| EXTERIOR STYLING                              |              |                              |                |                                |                |                      |                |                   |                      |
| High gloss black B-pillars                    |              |                              |                | •                              |                |                      |                |                   | •                    |
| Black roof and A-pillars                      |              |                              | •              | •                              | •              | •                    | •              |                   | •                    |
| Body-colour roof and A-pillars                | ٠            | •                            | No-cost option | No-cost option                 | No-cost option | No-cost option       | No-cost option | •                 | No-cost option       |
| Black lower side window mouldings             | •            | •                            |                | •                              |                |                      |                | •                 |                      |
| Chrome-effect lower side window trim          |              |                              |                |                                |                |                      |                |                   |                      |
| Sports front and rear body styling            |              |                              |                |                                |                |                      |                |                   |                      |
| Sports tailgate spoiler – auto models only    | •            |                              |                |                                |                |                      |                | •                 |                      |
| Dark-tinted rear side and tailgate windows    |              |                              |                |                                |                |                      |                |                   | •                    |
| Chrome-effect exhaust tailpipe extension      |              |                              |                |                                |                |                      |                |                   |                      |
| EXTERIOR LIGHTING                             |              |                              |                |                                |                |                      |                |                   |                      |
| Automatic lighting control                    |              |                              |                |                                |                |                      |                |                   | •                    |
| LED front fog lights                          |              |                              | •              | •                              | •              | •                    | •              |                   | •                    |
| Automatic headlight levelling system          |              |                              |                |                                |                |                      |                |                   |                      |
| IntelliLux LED <sup>®</sup> Matrix headlights |              |                              |                |                                |                |                      |                |                   | •                    |
| LED tail lights                               |              |                              |                |                                |                |                      |                |                   |                      |

- LED daytime running lights
- Headlight levelling system
- Rear fog light
- Rear reversing light
- Centre rear brake light
- Hazard warning lights



# INTERIOR STYLING AND COMFORT

### **SE MODELS**



#### **Steering wheel:**

- Three-spoke design
- Flat-bottomed
- Leather-covered
- Satin chrome-effect bezel
- Reach and rake adjustable

#### Facia and door trim:

- Mistral facia
- Jet Black door panels
- Chrome-effect interior door handles

#### Seat trim:

- Fresez Marvel Black fabric seat trim inserts
- Mistral fabric side bolsters and surrounds

#### Seating:

- Comfort front seats
- Driver's seat (six-way adjustable):
  - Height (up/down)
  - Reach (fore/aft)
  - Backrest (upright/recline)
- Front passenger's seat (four-way adjustable):
  - Reach (fore/aft)
  - Backrest (upright/recline)
- 60/40 split folding rear seats

SE model illustrated.

### **SRi MODELS**



#### **Steering wheel:**

- Three-spoke design
- Flat-bottomed
- Leather-covered
- Satin chrome-effect bezel

#### Facia and door trim:

- Liquid Palladium facia with Hot Red accents
- Liquid Palladium cloth inserts
- Chrome-effect interior door handles

#### Seat trim:

- Banda Marvel Black fabric seat trim inserts
- Mistral fabric side bolsters and surrounds
- Signal Red and Dark Titanium seat stitching

#### Seating:

- Sports-style front seats
- Driver's seat (six-way adjustable):
  - Height (up/down) Reach (fore/aft)
- Backrest (upright/recline)
- Front passenger's seat (four-way adjustable):
- Reach (fore/aft)
- Backrest (upright/recline)
- 60/40 split folding rear seats

SRi model illustrated.



# **INTERIOR STYLING AND COMFORT**

### **ELITE NAV MODELS**



#### **Steering wheel:**

- Three-spoke design
- Leather-covered
- Satin chrome-effect bezel
- Reach and rake adjustable

#### Facia and door trim:

- Silent Black facia with Galvano Chrome inserts
- Silent Black door panels
- Chrome-effect interior door handles

#### Seat trim:

- Deep Blue/Mistral fabric seat trim inserts
- Premium leather-effect side bolsters and surrounds

#### Seating:

- Comfort front seats
- Driver's seat (six-way adjustable):
  - Height (up/down)
  - Reach (fore/aft)
  - Backrest (upright/recline)
- Front passenger's seat (six-way adjustable):
  - Height (up/down) Reach (fore/aft)
  - Backrest (upright/recline)
- 60/40 split folding rear seats

Elite Nav Premium model illustrated.



#### **Steering wheel:**

- Three-spoke design
- Leather-covered
- Satin chrome-effect bezel
- Reach and rake adjustable

#### Facia and door trim:

- Jet Black facia with Galvano Chrome inserts
- Jet Black door panels
- Chrome-effect interior door handles

#### Seat trim:

- Mistral perforated leather seat trim inserts
- Mistral premium leather-effect side bolsters and surrounds

#### Seating:

- Driver's seat with electrical adjustment and massage function
- Driver's seat (six-way adjustable):
  - Height (up/down) Reach (fore/aft)
- Backrest (upright/recline)
- Front passenger's seat (six-way manual adjustable):
- Height (up/down) Reach (fore/aft)
- Backrest (upright/recline)
- 60/40 split folding rear seats

# INFOTAINMENT

# **STANDARD FEATURES**

### **MULTIMEDIA**

**STANDARD ON SE, SE PREMIUM, SRi AND SRi PREMIUM MODELS** 

#### **Onboard features:**

- 7-inch colour touchscreen
- DAB Digital radio
- RDS with Traffic Programme
- AM/FM stereo radio with 25 station presets
- Six speakers
- 20 watts per channel output

#### Media connections:

- USB connection with iPod control
- Bluetooth<sup>®</sup> A2DP audio streaming (Advanced Audio Distribution Profile)

### Mobile phone portal:

- Bluetooth<sup>®</sup> connectivity
- Vehicle microphone
- Handsfree calls via steering wheel controls

### **Smartphone interface:**

- Apple CarPlay<sup>™</sup>
- Android Auto<sup>™</sup>
- music playback.

#### **Additional features:**

- Steering wheel-mounted audio controls
- Flexible roof-mounted aerial

• Phone book access – Contacts/last calls/missed calls etc. are mirrored on the display and are easily navigated using the touchscreen (features dependent on mobile phone).

• Smartphone projection that allows operations via voice command, touchscreen and buttons to control apps and





Please note, Apple CarPlay screen illustrated on 10-inch colour touchscreen.



# INFOTAINMENT

# **NAV MODEL FEATURES**

### **MULTIMEDIA NAVI WITH 7-INCH TOUCHSCREEN**

STANDARD ON SE NAV, SE NAV PREMIUM, SRI NAV, SRI NAV PREMIUM AND ELITE NAV MODELS **STANDARD ON CORSA-E SE NAV MODELS** 

#### **Onboard features:**

7-inch colour touchscreen

#### **Navigation features:**

- Satellite navigation system
- 2D/3D street level mapping
- European coverage
- Points-of-interest search
- Map updates via USB

### **VAUXHALL CONNECT\***

#### e-Call and b-Call:

Help when you need it, 24/7, 365 days a year, that's what you get with new Vauxhall Connect. In an emergency or breakdown, you'll be put in touch with a trained advisor, with just the touch of a button.

### MULTIMEDIA NAVI PRO WITH 10-INCH TOUCHSCREEN

**STANDARD ON ELITE NAV PREMIUM AND ULTIMATE NAV MODELS STANDARD ON CORSA-E ELITE NAV MODELS** 

#### **Onboard features:**

- 10-inch colour touchscreen

#### **Navigation features:**

- Satellite navigation system
- 2D/3D street level mapping
- European coverage
- Points-of-interest search
- Map updates via USB

#### Live navigation and more:

You can also access live navigation services, receive regular vehicle diagnostic info plus there's a host of remote convenience features available through the MyVauxhall app.\*\*

- vehicle status and information
- you going!
- and trip management

\*Services may require a subscription/fee and are subject to mobile network coverage and availability. Live navigation services are included for 3 years and thereafter are subject to an additional subscription fee.

• 7-inch digital instrument cluster (Corsa-e models only)




• Peace of mind: emergency call, breakdown call and regular

• **Convenience:** remote functions (e.g. lock/unlock the door). • Our additional services for electric vehicles: trip planning, remote settings or public charging solutions - we keep

• Smart driving: enjoy a relaxed ride thanks to live navigation





<sup>\*\*</sup>Progressively available from January 2020, ask your Retailer for details.

# **EXTERIOR COLOURS**

**Navy Blue (G4B)\*** Two-coat metallic paint Summit White (GAZ)\*\* Brilliant paint £340



VX\_COR\_30164

**Voltaic Blue (G6L)\*\*** Two-coat metallic paint **£565** 



VX\_COR\_30167



VX\_COR\_30169

**Diamond Black (G7o)\*\*** Two-coat metallic paint **£565** 



VX\_COR\_30168

**Quartz Grey (G4i)\*\*** Two-coat metallic paint **£565** 

VX\_COR\_30165

**Power Orange (GPQ)\*\*** Two-coat premium paint **£650** 



VX\_COR\_30170

Moonstone Grey (G4o)\*\* Two-coat metallic paint £565



VX\_COR\_30166

Hot Red (G1R)\*\* Two-coat premium paint £650



VX\_COR\_30163

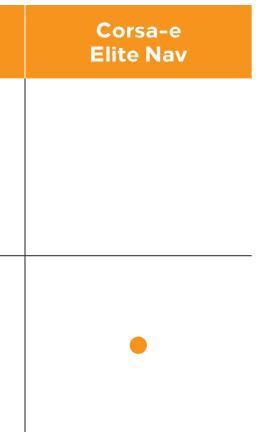
# WHEELS AND TYRES

|  | SE<br>SE Nav | SE Premium<br>SE Nav Premium | SRi<br>SRi Nav | SRi Premium<br>SRi Nav Premium | Elite Nav | Elite Nav<br>Premium | Ultimate Nav |
|--|--------------|------------------------------|----------------|--------------------------------|-----------|----------------------|--------------|
| VX_COR_3017116-inch silver 4-twinspoke alloy wheels195/55 R 16 ultra low rolling resistance tyres.<br>Emergency tyre inflation kit (in lieu of spare wheel).           | •            | •                            |                |                                |           |                      |              |
| VX_COR_3017316-inch silver Hurricane 4-twinspoke alloy wheels195/55 R 16 ultra low rolling resistance tyres.<br>Emergency tyre inflation kit (in lieu of spare wheel). |              |                              |                | •                              |           |                      |              |
| <b>16-inch silver 8-spoke alloy wheels</b><br>195/55 R 16 tyres.<br>Emergency tyre inflation kit (in lieu of spare wheel).   |              |                              |                |                                |           |                      |              |
| VX_COR_3017717-inch diamond-cut gloss black 5-twinspoke alloy wheels<br>205/45 R 17 tyres.<br>Emergency tyre inflation kit (in lieu of spare wheel).                   |              |                              |                |                                |           |                      |              |
| Emergency 15-inch steel spare wheel*   | £110         | £110                         | £110           | £110                           | £110      | £110                 | £110         |



# WHEELS AND TYRES

|              |   | Corsa-e<br>SE Nav |
|--------------|---|-------------------|
| VX_COR_30174 | <b>16-inch silver bi-colour alloy wheels</b><br>195/55 R 16 ultra low rolling resistance tyres.<br>Emergency tyre inflation kit (in lieu of spare wheel). | •                 |
| VX_COR_30178 | <b>17-inch bi-colour alloy wheels</b><br>205/45 R 17 tyres.<br>Emergency tyre inflation kit (in lieu of spare wheel).                                     |                   |



# **ENGINES\***

# **Petrol engines**

|                       | 1.2 (75PS) Start/Stop  | 1.2 (100) |
|-----------------------|--|-----------|
| Capacity              | 1199cc   | 1199cc    |
| Maximum power         | 75PS (55kW) @ 5750rpm  | 100PS (7  |
| Maximum torque        | 118Nm (87 lb.ft.)  | 205Nm     |
| Configuration         | 3 cylinders, 4 valves per cylinder, double overhead camshafts                            | 3 cylinde |
| Fuel/induction system | Naturally aspirated with Variable Valve Timing.<br>Multi-point sequential fuel injection | Turboch   |
| Emission compliance   | Euro 6d  | Euro 6d   |
| Service interval      | 16,000 miles or 1 year (whichever occurs sooner)   | 16,000 r  |

## **Diesel engines**

|                            | 1.5 (102PS) Turbo D Start/Stop BlueInjection   |
|----------------------------|--|
| Capacity                   | 1499cc   |
| Maximum power              | 102PS (75kW) @ 3500rpm   |
| Maximum torque             | 250Nm (184lb.ft.) @ 1750rpm  |
| Configuration              | 4 cylinders, 4 valves per cylinder, double overhead camshafts                                  |
| Fuel/induction system      | Turbocharger with intercooler. Variable Valve Timing.<br>Multi-point sequential fuel injection |
| <b>Emission compliance</b> | Euro 6d-TEMP   |
| Service interval           | 16,000 miles or 1 year (whichever occurs sooner)   |

### OPS) Turbo Start/Stop

(74kW) @ 5500rpm

n (151 lb.ft.) @ 1750rpm

ders, 4 valves per cylinder, double overhead camshafts

charger. Multi-point sequential fuel injection

) miles or 1 year (whichever occurs sooner)

# PERFORMANCE, FUEL ECONOMY AND EMISSIONS<sup>†</sup>

|                             | Wheel size<br>(inches) |                        | mance<br>rer's figures)          |                 | Fuel economy<br>mpg (litres/100km)# |                           | Vehicle Excise Duty** |                  | Benefit in kind  |
|-----------------------------|------------------------|------------------------|----------------------------------|-----------------|-------------------------------------|---------------------------|-----------------------|------------------|--|
|                             |                        | Maximum<br>speed (mph) | Acceleration<br>0-60mph<br>(sec) | Combined<br>Low | Combined<br>High                    | CO2<br>emissions<br>g/km* | First year<br>rate    | Standard<br>rate | <ul> <li>company car<br/>taxation rates</li> <li>2019/20<br/>tax year</li> </ul> |
| 1.2 (75PS)                  | 16                     | 108                    | 12.4                             | 47.8 (5.9)      | 53.3 (5.3)                          | 93                        | £130                  | £145             | 22%  |
| 1.2 (100PS) Turbo           | 16/17                  | 121                    | 9.3                              | 47.9 (5.9)      | 52.3 (5.4)                          | 96                        | £130                  | £145             | 23%  |
| 1.5 (102PS) Turbo D         | 16/17                  | 117                    | 9.6                              | 62.8 (4.5)      | 70.6 (4.0)                          | 85                        | £130                  | £145             | 26%  |
| 1.2 (100PS) Turbo automatic | 16/17                  | 119                    | 10.2                             | 45.6 (6.2)      | 48.7 (5.8)                          | 99                        | £130                  | £145             | 23%  |

# 

|                             | Gross vehicle weight | Maxiı<br>Tı<br>( |
|-----------------------------|----------------------|------------------|
| 1.2 (75PS)                  | 1550                 |                  |
| 1.2 (100PS) Turbo           | 1620                 |                  |
| 1.5 (102PS) Turbo D         | 1660                 |                  |
| 1.2 (100PS) Turbo automatic | 1645                 |                  |

\*Fuel consumption figures are determined according to the WLTP test cycle. Full data relating to WLTP test cycles can be found at: www.vauxhall.co.uk/wltp

\*CO2 emissions figures are determined according to the WLTP test cycle however, a Government formula is then applied to translate these figures back to what they would have been under the outgoing NEDC test cycle, which WLTP replaces. The correct tax treatment is then applied. Figures are intended for comparability purposes only. The fuel consumption you achieve under real life driving conditions and CO<sub>2</sub> produced will depend upon a number of factors, including the accessories fitted after registration, variations in driving styles, weather conditions and vehicle load. Only compare fuel consumption and CO<sub>2</sub> with other vehicles tested using the same technical procedures. For more information contact your local Vauxhall Retailer.

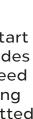
\*\*Correct at time of publication. <sup>†</sup>Provisional data.

Please note: Gross vehicle weight is the total permissible weight of the vehicle including passengers and their luggage. The maximum roof rack loading should not exceed 70kg. The maximum towing weights are based on the ability of the car, with two occupants of 75kg each, to restart on a 12% gradient, which is approximately 1 in 8.3, at sea level. The permitted trailer load applies up to the specified incline and up to an altitude of 1000 metres above sea level. The permissible gross train weight decreases by 10% for every 1000 metres of additional altitude. At altitudes above 1500 metres, the engine output may drop with a corresponding reduction in towing capability. Any extra weight, such as luggage or additional passengers, should be deducted from the maximum towing weight. With a trailer fully loaded, maximum noseweight should not exceed 55kg. Always fit Vauxhall towing attachments and accessories available from your Vauxhall Retailer. They are designed specifically for Vauxhall models and carry a 12-month guarantee. With a trailer fully loaded, maximum noseweight should not exceed 75kg. Always fit Vauxhall towing attachments and accessories available from your Vauxhall Retailer. They are designed specifically for Vauxhall models and carry a 12-month guarantee. During trailer towing do not exceed a maximum speed of 60mph. This speed limit is also applicable in countries with higher permitted speeds for trailer-vehicle combinations. Pay attention to the local speed limits. For trailers with low driving stability and caravans the use of an oscillation damper is strongly recommended.



imum towing weights railer with brakes (without brakes) 500 (500) 1200 (580) 1200 (580) 1200 (580)





# SPECIFICATIONS

# **Transmission**

- Front-wheel drive
- Five-speed manual gearbox - Available on 1.2 (75PS) models.
- Six-speed manual gearbox - Available on 1.2 (100PS) Turbo/1.5 (102PS) Turbo D models.
- Eight-speed automatic transmission - Available on 1.2 (100PS) Turbo models.

# Steering

Speed-sensitive power-assisted steering

# **Brakes**

- Anti-lock Braking System (ABS)
- Electronic brakeforce distribution
- Emergency brake assist
- Cornering brake control
- Straight line stability control

### 1.2i (75PS)

Front ventilated discs: 356mm diameter Rear drums: 203mm diameter

### 1.2i (102PS)/1.5 (100PS) Turbo D

Front ventilated discs: 381mm diameter Rear discs: 356mm diameter

- Twin electrically adjustable/heated door mirrors
- Remote control central door locking

# **Fuel tank capacity**

• 40-44 litres (8.7-9.6 gallons) – drivetrain dependent

# Start/Stop technology

New Corsa's Start/Stop system offers real benefits by improving fuel economy and reducing CO<sub>2</sub> emissions, particularly in town. It does this by automatically stopping the engine when you come to a standstill, and then restarting as you prepare to move off.

Before automatically stopping the engine a number of system checks are carried out to ensure that it is both safe and practical to do so. To ensure safety, the driver must depress the clutch pedal, shift in to neutral, and then release the clutch pedal.

System checks carried out before Auto Stop activates include:

- facia button
- rolling down an incline
- Battery is in good condition and charged
- above specified minima
- heating or maximum cooling mode
- not active

• Start/Stop system is not manually deactivated via the

• Sufficient brake vacuum is available to prevent the car

• Outside air temperature and engine temperature are

• Electronic climate control (where fitted) is not in maximum

• Self-cleaning function of the diesel particulate filter is

If all of these conditions are satisfied then the vehicle will Auto Stop.

When you are ready to pull away from standstill, Auto Restart is activated by depressing the clutch pedal.

Whilst at a standstill the vehicle is continually monitored. If necessary, the engine will automatically be restarted. Conditions that would initiate an Auto Restart include:

- Low battery level
- Brake vacuum below specified minimum
- Start/Stop system is manually deactivated
- Stationary for 5.5 minutes

# **CORSA-E SPECIFICATIONS\***

# **Single-speed electronic drive selector**

As the motor is an all-electric single-speed drive unit, there is no need for multiple gears. Instead, the shifter lets the driver select from the following:

- Park
- Reverse
- Neutral
- Drive
- Increased regenerative braking

## **Drive Mode Selector**

The driver can determine the driving style through selecting one of the following modes:

- range by around 10 %.
- between performance and energy efficiency
- performance

These figures were obtained after the battery had been fully charged. The Corsa-e is a battery electric vehicle requiring mains electricity for charging. There is a new test for fuel consumption, CO<sub>2</sub> and electric range figures. The electric range shown was achieved using the new test procedure.

Figures are intended for comparability purposes only. The electric range you achieve under real life driving conditions will depend upon a number of factors, including the accessories fitted after registration, variations in driving styles, weather conditions and vehicle load. Only compare electric range and CO<sub>2</sub> with other vehicles tested using the same technical procedures. For more information contact your local Vauxhall Retailer.

• **Sport:** for a dynamic drive with a responsive throttle and the highest top speed and torque. Impacts the overall

• **Normal:** for a balanced drive that offers a compromise

• ECO: for maximum range and energy efficiency. The ECO mode deactivates all unnecessary energy-consuming features and reduces the top speed, torque and overall

| Corsa-e   |
|---|
|   |
| 0g/km   |
| 100/136   |
| 260/192   |
| 7.6   |
| 93  |
| Automatic electric drive w fixed gear ratio     |
| 16,000 miles/2 year<br>(whichever occurs soone) |
|   |



# **CORSA-E SPECIFICATIONS\***

# Charging

Corsa-e comes fitted with a 7.4kW on-board charger as standard together with a Mode 3.7.4kW cable.

The charging flap's Padlock LED lights up when the cable is correctly plugged in and locked and then acts as a user interface to show the charging status via coloured LED lights:

- White: welcome light that helps to light up the area, especially useful in dark conditions
- Flashing green: charging in progress
- Solid green: charging complete
- Solid blue: delayed charging toggled; changes to flashing green when charging commences
- Solid red: malfunction

The driver may also choose from two settings:

- Immediate charging (the standard setting): Starts charging as soon as the vehicle is docked for charging
- Delayed charging: This is especially useful for when cheaper electric rates are desired, e.g. charging at night. Simply enter a charging start time

These figures were obtained after the battery had been fully charged. The Corsa-e is a battery electric vehicle requiring mains electricity for charging. There is a new test for fuel consumption, CO<sub>2</sub> and electric range figures. The electric range shown was achieved using the new test procedure.

Figures are intended for comparability purposes only. The electric range you achieve under real life driving conditions will depend upon a number of factors, including the accessories fitted after registration, variations in driving styles, weather conditions and vehicle load. Only compare electric range and CO<sub>2</sub> with other vehicles tested using the same technical procedures. For more information contact your local Vauxhall Retailer.

\*Provisional data. \*\*You can obtain 15-80% of the vehicle charge in 30 minutes from a 100kW rapid charging station. You can obtain 15-80% of the vehicle charge in 45 minutes from a 50kW rapid charging station. Rapid charging stations are widely available across the UK at various locations and their power rating varies, typically from 50kW and sometimes up to 350kW.<sup>†</sup>The charging time may vary according to the type and power of the charging station, the outside temperature at the charging point and the battery temperature.




| Battery                                      | Corsa-e                             |
|--|-------------------------------------|
| Battery energy kWh                           | 50                                  |
| EV Range                                     | 205 miles/330 km                    |
| Battery warranty                             | 8 years/100,000 miles/70 % capacit  |
| Time to charge                               |                                     |
| Domestic Wallbox – Accelerated charger 7.4kW | 7 h 30 min (0-100% battery capacity |
| Public Charging – Accelerated charger 22kW   | 5 h (15-80%)                        |
| Rapid Charger 50kW**                         | 45 min (15-80%)†                    |
| Rapid Charger 100kW**                        | 30 min (15-80%)†                    |






# DIMENSIONS AND CAPACITIES All measurements in mm (inches) unless stated otherwise.



# LOADSPACE DIMENSIONS mm (in) Maximum length behind rear seats

Maximum length behind rear seats885 (34.8)Maximum length rear seats folded1697 (66.8)Maximum width867 (34.1)Maximum height574 (22.5)

| LUGGAGE CAPACITIES Litres (cu.ft.)              |             |
|---|-------------|
| Rear seats up (under luggage compartment cover) | 309 (10.9)  |
| Rear seats folded (to roof)                     | 1118 (39.4) |



# **COMPANY CAR DRIVER AND FLEET INFORMATION**

#### High spec, low P11D

As a business and company car driver, you'll find all of our models are seriously fit for fleet; we're talking very low P11D values, generous standard specification and high-tech engines designed for great fuel economy and low emissions - and that's just to get you started.

To get access to even more spec as standard, simply take a step up in the range - low P11D values will continue to apply.

Drivers and businesses all have unique requirements and by taking advantage of low whole-life costs and low company car driver taxation you can get in the driving seat with the spec to suit.

#### **Company Car Driver Free 3 Day Test Drive**

Our free\* 3 Day Test Drive programme is open to all Company Car Drivers which allows you to choose any model in the current Vauxhall lineup (exclusions apply). With full insurance cover provided, it gives you a meaningful length of time to make an informed decision about your next company car.

Search Vauxhall 3DTD to book your FREE\* test drive or click the link the below: Vauxhall 3 Day Test Drive

\*The free 3 Day Test Drive programme is open to Company Car Drivers and Fleet Decision Makers. Available for UK Mainland only. Terms and conditions apply. Full terms and conditions can be found at vauxhallfleet.co.uk/testdrive/index/terms.

#### towationt

| Benefit in kind company car taxation <sup>†</sup>   | Benefit in kind company car taxation table |  |  |   |  |
|---|--|--|--|---|--|
| The car benefit charge will be the car's list<br>price (including VAT, options and accessories<br>fitted, delivery to Retailer and number plates,<br>but excluding Vehicle Excise Duty and new<br>vehicle first registration fee) multiplied by the<br>percentage charge for the $CO_2$ emissions band in<br>which the car falls (see table opposite). Multiply<br>this figure by your personal income tax rate<br>(20% <sup>††</sup> for Basic Rate, 40% <sup>††</sup> for Higher Rate) to<br>calculate your annual benefit in kind tax liability. |  | CO2                                    | Percentage of cars<br>price to be taxed        |   |  |
|   |  | emissions<br>in grams<br>per kilometre | Non-Diesel <sup>‡</sup><br>2019-20<br>tax year | Diesel <sup>‡‡</sup><br>2019-20<br>tax year |  |
|   |  | Up to 50                               | 16   | 20  |  |
|   |  | 51-75                                  | 19   | 23  |  |
|   |  | 76-94                                  | 22   | 26  |  |
| Example:  | 95-99                                      | 23                                     | 27   |   |  |
| Corsa SE 1.5 (102PS) Turbo D Start/Stop<br>(CO2 emissions 85g/km)   | 100-104                                    | 24                                     | 28   |   |  |
|   | £17,560.00                                 | 105-109                                | 25   | 29  |  |
| Deduct: Vehicle Excise Duty   | (£130.00)                                  | 110-114                                | 26   | 30  |  |
| New vehicle first registration fee  | (£55.00)                                   | 115-119                                | 27   | 31  |  |
| Effective list price<br>Add: Optional two-coat metallic paint   | £17,375.00<br>£565.00                      | 120-124                                | 28   | 32  |  |
|   | £17,940.00                                 | 125-129                                | 29   | 33  |  |
| Car benefit charge 2019–20 tax year (26%)   | 130-134                                    | 30                                     | 34   |   |  |
| Benefit in kind tax liability (2019–20 tax y<br>Basic Rate (20%) tax payer  | ear)<br>£932.80                            | 135-139                                | 31   | 35  |  |
| Higher Rate (40%) tax payer   | £1,865.60                                  | 140-144                                | 32   | 36  |  |
| <sup>†</sup> Please note this Price Guide provides taxation info  |  | 145-149                                | 33   | 37  |  |
| guide only. Vauxhall does not provide taxation guidance. Drivers<br>should always take professional advice on their own tax position.<br><sup>++</sup> Excludes residents of Scotland.<br><b>BIK FOR SCOTTISH RESIDENTS</b><br>Effective 6 April 2018 the Scottish Government have introduced<br>their own BIK taxation structure. This only applies to Company<br>Car Drivers that are Scottish taxpayers. HMRC will determine<br>whether or not an individual is a Scottish taxpayer based on<br>where their main place of residence is.          |  | 150-154                                | 34   | 37  |  |
|   |  | 155-159                                | 35   | 37  |  |
|   |  | 160-164                                | 36   | 37  |  |
|   |  | 165-169                                | 37   | 37  |  |
|   |  | 170-174                                | 37   | 37  |  |
| The BIK rates for Scotland are:   |  | 175-179                                | 37   | 37  |  |
| • Over £12,500-£14,549 Starter Rate 19%<br>• Over £14,549-£24,994 Basic Rate 20%<br>• Over £24,994-£43,430 Intermediate Rate 21%  |  | 180 and above                          | 37   | 37  |  |

- Over £24,994-£43,430 Intermediate Rate 21%
- Over £43,430-£150,000 Higher Rate 41%
- Above £150,000 Top Rate 46%

**6** • • • • • 

<sup>‡</sup>Also applies to diesel vehicles that meet the Real Driving Emissions Step 2 (RDE2). <sup>‡‡</sup>Applies to vehicles that do not meet the Real Driving Emissions Step 2 (RDE2).

To calculate your own personal liability, search: Vauxhall BiK, or click the link below: Vauxhall BiK Tool

#### Fleet Toolbox

Discover the facts in our online Toolbox for both Company Car Drivers and Fleet Decision Makers. The Fleet Toolbox has a host of useful calculators, comparators, interactive listings and information.

Search Vauxhall Fleet Tools or click the link below: Vauxhall Fleet Tool Box

#### **Contact Vauxhall Fleet**

Please contact one of our dedicated sales teams who will be happy to help with your particular enquiry.

#### **Company Car Drivers**

Call: 0345 111 2020 Email: company-car@vauxhallinfo.co.uk

#### Telephone lines are open

- Monday to Friday 8:00am-9:00pm
- Saturday and Sunday 9:00am–6:00pm

#### **Fleet Decision Makers**

Depending on the size of your fleet of vehicles, we have a dedicated team to handle your enquiries. The lines are open Monday to Friday excluding Bank Holidays.

#### 1–24 vehicles

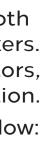
Call: 0845 076 2254 (8:30am-5:00pm)

#### 25+ vehicles

Call: 0330 587 8222 (8:30am-5:00pm) Email: vauxhallfleet@vauxhall.co.uk

#### Special Vehicles (Police, Fire and Ambulance)

Call: 01582 409999 (8:30am-5:00pm) Email: vauxhallspecialvehicles@vauxhall.co.uk



# FURTHER INFORMATION

#### **On-the-road prices**

To eliminate uncertainty about hidden costs when buying a new car, Vauxhall publishes onthe-road recommended retail prices (RRP) and these are shown in the pricing tables within this price guide. These prices include VAT, number plates and delivery to Retailer of £700.00 (including £116.67 VAT), 12 months' Government Vehicle Excise Duty (see opposite for details) and the DVLA new vehicle first registration fee of £55.00.\*

**Please note:** The on-the-road recommended retail price (RRP) does not include fuel supplied by the Retailer, motor insurance or any other goods or services supplied by agreement between the Retailer and the customer.

#### Price protection

Order a new Vauxhall for build in the current model year (as confirmed by your Retailer) for delivery no more than three months in advance and the price you are quoted is the price you pay. This is irrespective of any subsequent price rises between placing your order and delivery of your new car, but you must take delivery as soon as the car is available.

Please note: Price protection does not apply to Corsa-e/Grandland X hybrid models. Vauxhall Motors Limited is not liable for price adjustments caused by Government changes in the rate of VAT (currently 20%), Vehicle Excise Duty, DVLA new vehicle first registration fee or by any other applicable legislation or regulations.

#### Free2Move Lease

Whether you're a big company or a small busine looking for vehicle financing, Free2Move Lease our business finance specialists, can deliver exactly what you need.

Free2Move Lease is one of the UK's largest leas companies and is also a member of the British Vehicle Rental and Leasing Association (BVRL)

With over 60,000 vehicles in the Free2Move Lease portfolio, Free2Move Lease is able to offer competitive vehicle solutions. In addition Free2Move Lease also offer innovative connected management of servicing and maintenance.

For further information, please contact your local Vauxhall Retailer or visit www.vauxhall.co.uk/offers

#### In the event of an accident

Vauxhall Accident Management helps keep yo mobile following an accident. Benefits include vehicle recovery, Vauxhall-approved repairs ar contacting your insurer. For more details, visit www.vauxhall.co.uk/AccidentManagement

#### Vehicle Excise Duty

The amount of Vehicle Excise Duty (road fund licence) payable on new cars varies depending on the level of carbon dioxide (CO<sub>2</sub>) emissions produced by the vehicle. CO<sub>2</sub> emissions are measured in grams per kilometre (g/km) travelled and divided into 13 charging bands shown in the table opposite.

A 'first year rate' of Vehicle Excise Duty is payable on all new cars and in subsequent years the amount payable reverts to the 'standard rate'. From 1 April 2017 the breakpoints for each of these bands have been revised. Also, for vehicles with a list price over £40,000, including factoryfitted options, an additional £320 is payable for the first five years of standard rate payments.

|                        | Venicle Exci | Venicle Excise Duty       |                     |                     |               |               |  |  |  |
|------------------------|--------------|---------------------------|---------------------|---------------------|---------------|---------------|--|--|--|
| ness<br>se,            |              | CO <sub>2</sub> emissions | First ye            | ear rate            |               | Standard rate |  |  |  |
|                        | Band         | in grams<br>per kilometre | Petrol <sup>#</sup> | Diesel <sup>†</sup> | Standard rate | Electric      |  |  |  |
| asing                  | Α            | 0                         | £O                  | £O                  | £O            | £O            |  |  |  |
| h<br>L <b>A)</b> .     | В            | 1–50                      | £10                 | £25                 | £145          | £O            |  |  |  |
|                        | С            | 51-75                     | £25                 | £110                | £145          | £O            |  |  |  |
| on,                    | D            | 76-90                     | £110                | £130                | £145          | £O            |  |  |  |
|                        | E            | 91–100                    | £130                | £150                | £145          | £O            |  |  |  |
|                        | F            | 101–110                   | £150                | £170                | £145          | £O            |  |  |  |
|                        | G            | 111–130                   | £170                | £210                | £145          | £O            |  |  |  |
|                        | Н            | 131–150                   | £210                | £530                | £145          | £O            |  |  |  |
| you<br>le<br>and<br>it | l            | 151–170                   | £530                | £855                | £145          | £O            |  |  |  |
|                        | J            | 171–190                   | £855                | £1,280              | £145          | £O            |  |  |  |
|                        | K            | 191–225                   | £1,280              | £1,815              | £145          | £O            |  |  |  |
|                        | L            | 226-255                   | £1,815              | £2,135              | £145          | £O            |  |  |  |
| d                      | Μ            | over 255                  | £2,135              | £2,135              | £145          | £O            |  |  |  |
| ng                     |              |                           |                     | 1                   | 1             | 1             |  |  |  |

#### Vehicle Excise Duty\*

\*Correct at time of issue

<sup>#</sup>Also applies to diesel vehicles that meet the Real Driving Emissions Step 2 (RDE2).

<sup>†</sup>Applies to vehicles that do not meet the Real Driving Emissions Step 2 (RDE2).



# **FURTHER INFORMATION**

#### **Customer Care Commitment**

For added peace of mind, Vauxhall has an innovative Customer Care Commitment that offers the following:

- Three-year vehicle warranty consisting of a oneyear/unlimited mileage manufacturer's warranty and a second and third year manufacturer's warranty with a 60,000 miles limitation
- Vauxhall Assistance for 12 months from first registration
- Six years' body panel anti-perforation warranty

Please note: Warranty is only available on vehicles sourced from Vauxhall Motors Limited. Terms and conditions apply – please see your Vauxhall Retailer for details.

#### Vauxhall Assistance

Vauxhall Assistance is provided automatically with every new Vauxhall for 12 months from first registration and covers everything from accident assistance, roadside recovery and 'at home' service to flat tyres. With Vauxhall Assistance help is literally just a free\* phone call away, 24 hours a day, 365 days a year!

#### **Protecting the environment**

Vauxhall's commitment to the environment is demonstrated by our products' many environmental awards. For even more information on Vauxhall's efforts to achieve an environmentally sustainable future, and how to dispose of your end-of-life vehicle, see www.vauxhall.co.uk/recycling

#### Vauxhall Care

This all-inclusive service package is available on Vauxhalls under 10 months old (from date of first registration).

This package offers complete peace of mind for the first 3 years of your Vauxhall's life with fixed monthly payments for the plan duration.

- 3 years' Vauxhall servicing covers first, second and third annual services. Including a brake-fluid change in the second service
- 2 years' Vauxhall Roadside Assistance – first year from us
- First years' MOT\*\* free of charge by your local Vauxhall Retailer

For full terms and conditions and to sign up, visit: vauxhall.co.uk/vauxhallcare

\*Mobile phone users will be charged at their standard tariff.

\*\*First years' MOT is not available for Northern Ireland.

<sup>†</sup>Participating Retailers only.

<sup>++</sup>Should your car need repairing following an accident we provide a courtesy car (subject to availability) for the duration of the repair. Only genuine Vauxhall parts are used. Terms and conditions apply.

<sup>‡</sup>Calls may be recorded. Vauxhall Insurance Services is a trading name of Europa Group Limited which is authorised and regulated by the Financial Conduct Authority. Europa Group Limited's Financial Services Register number 309794. Registered as a limited company in England and Wales No 03279177. Registered Office: Europa House, Midland Way, Thornbury, Bristol, BS35 2JX.

#### Vauxhall Service Club

Vauxhall Service Club is available for all Vauxhall owners, and it's free to join. Members benefit from the following:

- 15% off Vauxhall Approved Accessories
- Vauxhall's aged 2-3 Years = 15% off parts and labour
- Vauxhall's aged over 3 Years = 25% off parts and labour
- Half price MOT's (NI excluded)
- Free pre-MOT test inspection (NI only)
- Fixed price AdBlue Refills -Car = £14.99
- Van = £24.99
- Access to the Vauxhall Accident Management Programme
  - Online service booking available 24/7 with servicing appointments available within 3 days -**Book Online**
  - Collection and delivery/onward mobility options
  - Complimentary 'Wash and Vac' with all routine services<sup>†</sup>
  - Vauxhall trained technicians
  - Genuine Vauxhall parts
  - Minimum 12 months warranty on parts and labour
  - Regular newsletters with exclusive offers, discounts and competitions

Terms and conditions apply. To join visit: vauxhall.co.uk/serviceclub

#### Vauxhall Insurance with added reassurance

Comprehensive cover – Summary of benefits

- Competitive premiums
- Repairs by a Vauxhall-trained technician
- Genuine Vauxhall parts, guaranteed for five years when we repair your car within our Approved Repairer Network
- Free courtesy car as standard when using an Approved Repairer<sup>††</sup>
- 24 hour claims helpline
- Personal Accident benefit
- Cover for audio equipment
- Windscreen cover

#### Call for a quote on 0330 678 1130<sup>‡</sup>

#### For more product information

For further information on the Vauxhall range or location of your nearest Vauxhall Retailer please call **0345 600 1500**. Alternatively, details can be found on our website at vauxhall.co.uk

## **TRUST VAUXHALL**

### **Company Car Driver Free 3 Day Test Drive:**

Our free\* 3 Day Test Drive programme is open to all Company Car Drivers. It allows you to choose most models in the current Vauxhall line-up (exclusions apply). With full insurance cover provided, it gives you a meaningful length of time to make an informed decision about your next company car. To book your free\* test drive just log on to vauxhall3dtd.co.uk or call 0330 587 8221\*\*.

Our dedicated support services for fleet decision-makers include factory demonstrators and information on whole life costs, company car taxation and finance. For further information please call 0330 587 8222

# **TAKE THE NEXT STEP**



## JOIN US ONLINE

### Discover the full Vauxhall range at vauxhall.co.uk >

\*The free 3 Day Test Drive programme is open to Company Car Drivers and Fleet Decision-Makers. Available for UK Mainland only. Terms and Conditions apply. Full terms and conditions can be found at vauxhallfleet.co.uk/testdrive/index/terms. \*\*Telephone lines open Monday-Friday 9.00am to 5.00pm excluding Bank Holidays. Calls may be recorded or monitored for quality and/or training purposes.

Privacy Policy: For full details please visit vauxhall.co.uk/privacy

The invoice price, including delivery to Retailer, factory-fitted options, accessories fitted by the Retailer and number plates, is subject to VAT. Some feature descriptions in this guide may refer to, and some illustrations may show, optional equipment not included in the standard delivery. The information contained in this guide was accurate at the time of publication. We reserve the right to make changes in design and equipment. Please note that Vauxhall Retailers are not the agents of Vauxhall Motors Limited and are not authorised to bind Vauxhall Motors Limited by any specific or implied undertaking or representation. It is advisable to ensure that your motor insurance policy provides adequate cover for additional fitted options and accessories. The colours in this guide are only approximate actual colours. Illustrated optional equipment is available at extra charge. Availability, technical features and equipment provided on our vehicles can vary by model. For precise information on the equipment provided on our vehicles, please contact your local Vauxhall Retailer.

Published 1 August 2019 (Amended 15 November 2019) ©2019 Vauxhall Motors Limited Vauxhall Motors Limited, Luton LU4 9TT





# **Fleet Customer Services:**

## **For More Product Information:**

For further information on the Vauxhall range or location of your nearest Vauxhall Retailer please call 0345 600 1500.

