

Mew Crossland

Contents

Infotainment

| Choose your Trim Level | Interior Style and Comfort | Dimensions and Capacities |
|------------------------|------------------------------------|---------------------------|
| Range Highlights | Exterior Colours | Company Car Information |
| Models | Wheels and Tyres | Further Information |
| Prices | Engines and Technical Data | |
| Features/Options | Performance, Economy and Emissions | |

Specifications

Choose Your Trim Level

SE

The range starts with a highly equipped SE, stepping up to the SE Nav Premium.



SRi Nav

For the sporty choice opt for the SRi Nav with contrast colour roof, 17-inch bi-colour alloy wheels and much more.



Elite

Elite and Elite Nav models offer a premium look and feel with rear-view camera, heated front seats and steering wheel.



Ultimate Nav

Top of the range is the Ultimate Nav which builds on the features from the Elite models adding Alcantara seat trim, Silver roof rails and keyless entry and start.



New Crossland Range Highlights

SE

Standard features include:

- Multimedia infotainment system
- 7-inch colour touchscreen
- AM/FM/DAB digital radio
- Bluetooth® audio streaming
- Bluetooth® mobile phone portal
- Apple CarPlay™/Android Auto™
- USB connection
- Six speakers
- Vauxhall Connect
- Air conditioning
- Leather-covered steering wheel
- Cruise control with speed limiter
- Steering column adjustable for reach/rake
- Black upper window moulding
- 60/40 split-folding rear seat back
- Automatic lighting control
- Rain-sensitive windscreen wipers
- Automatic anti-dazzle rear-view mirror
- LED headlights
- 16-inch diamond-cut bi-colour five twin-spoke alloy wheels
- Black-painted door mirrors
- Electrically operated front and rear windows
- Electrically adjustable/heated door mirrors
- Hill start assist
- Speed sign recognition
- Lane departure warning

SRi Nav

Features over SE models:

- Multimedia Navi Pro infotainment system
- 8-inch colour touchscreen
- Satellite navigation
- -2 x USB connections
- 3.5-inch colour instrument display
- Dual-zone electronic climate control
- Rear parking distance sensors
- Centre rear seat head restraint
- Sliding 60/40 rear seat with centre rear seat armrest
- Load floor compartment FlexFloor with cargo under floor divider
- Front centre armrest with storage
- Storage pockets on front seat backs
- Ambient lighting
- Automatic high beam control
- Automatic headlight levelling system
- Ergonomic active front seats (AGR-approved*)
- 17-inch diamond-cut bi-colour five twin-spoke alloy wheels
- Contrast colour roof
- Dark-tinted rear side and tailgate windows
- Silver-effect roof rails
- Red or chrome upper window moulding depending on roof colour
- LED tail lights
- LED front fog lights
- Remote control security alarm system
- 12v rear seat power outlet

*AGR (The Campaign for Healthier Backs) is an independent centre of excellence for ergonomics, based in Germany.

Elite

Features over SE models:

- Dual-zone electronic climate control
- Ergonomic active driver's seat (AGR-approved*)
- Automatic high beam control
- Automatic headlight levelling system
- Heated front seats
- Heated steering wheel
- Storage pockets on front seat backs
- Ambient lighting
- 3.5-inch colour instrument display
- Front and rear parking distance sensors
- Rear-view camera
- 17-inch diamond-cut bi-colour five twin-spoke alloy wheels
- Contrast colour roof
- Dark-tinted rear side and tailgate windows
- LED tail lights
- LED front fog lights
- Remote control security alarm system
- Chrome-effect upper window moulding
- Driver's seat armrest

Ultimate Nav

Features over Elite models:

- Multimedia Navi Pro infotainment system
- 8-inch colour touchscreen
- Satellite navigation
- -2 x USB connections
- Wireless mobile phone charger
- Silver-effect side door mouldings
- Alcantara interior trim
- Keyless entry and start
- Silver-effect roof rails
- Panoramic rear-view camera
- Centre rear seat head restraint
- Sliding 60/40 rear seat with centre rear seat armrest
- Load floor compartment FlexFloor with cargo under floor divider
- Front centre armrest with storage
- 12v rear seat power outlet

New Crossland SE



SE OTR from £19,060

Infotainment:

- Multimedia system
- 7-inch colour touchscreen
- AM/FM/DAB digital radio
- Bluetooth® audio streaming
- Bluetooth® mobile phone portal
- Apple CarPlay™/Android Auto™
- USB connection
- Six speakers
- Vauxhall Connect

Interior convenience/styling:

- Air conditioning
- Leather-covered steering wheel
- Cruise control with speed limiter
- Trip computer
- Steering column adjustable for reach/rake
- 60/40 split-folding rear seat back
- Automatic lighting control
- Rain-sensitive windscreen wipers
- Automatic anti-dazzle rear-view mirror

Exterior convenience/styling:

- LED headlights
- 16-inch diamond-cut bi-colour five twin-spoke alloy wheels
- Black-painted door mirrors
- Electrically operated front and rear windows
- Electrically adjustable/heated door mirrors
- Black upper window moulding

Safety/security features:

- Lane departure warning
- Speed sign recognition
- Hill start assist


SE Nav OTR from Premium £20,260

Features over SE

- Multimedia Navi Pro system
- 8-inch colour touchscreen
- Satellite navigation
- -2 x USB connections
- Front and rear parking distance sensors
- Panoramic rear-view camera
- LED front fog lights
- Ergonomic active driver's seat (AGR-approved*)
- Remote control security alarm system
- Driver's seat armrest

*AGR (The Campaign for Healthier Backs) is an independent centre of excellence for ergonomics, based in Germany.

New Crossland SRi Nav



SRi Nav

OTR from £21,410

Infotainment:

- Multimedia Navi Pro system
- Satellite navigation
- 8-inch colour touchscreen
- AM/FM/DAB digital radio
- Bluetooth® audio streaming
- Bluetooth® mobile phone portal
- Apple CarPlay™/Android Auto™
- -2x USB connections
- Six speakers
- Vauxhall Connect

Interior convenience/styling:

- 3.5-inch colour instrument display
- Dual-zone electronic climate control
- Leather-covered steering wheel
- Cruise control with speed limiter
- Trip computer
- Steering column adjustable for reach/rake
- Automatic lighting control
- Rain-sensitive windscreen wipers
- Automatic anti-dazzle rear-view mirror
- Versatility Pack
- Sliding 60/40 rear seat with centre rear seat armrest
- Centre rear seat head restraint
- Load floor compartment FlexFloor with cargo under floor divider
- Front centre armrest with storage
- Storage pockets on front seat backs
- Ambient lighting
- Ergonomic active front seats (AGR-approved*)
- 12v rear seat power outlet

*AGR (The Campaign for Healthier Backs) is an independent centre of excellence for ergonomics, based in Germany.


Exterior convenience/styling:

- LED headlights
- 17-inch diamond-cut bi-colour five twin-spoke alloy wheels
- Black-painted door mirrors
- Electrically operated front and rear windows
- Electrically adjustable/heated door mirrors
- Automatic high beam control
- Automatic headlight levelling system
- Contrast colour roof
- Dark-tinted rear side and tailgate windows
- Silver-effect roof rails
- Red or chrome upper window moulding depending on exterior colour
- LED tail lights
- LED front fog lights
- Rear parking distance sensors
- Alloy-effect skid plates

Safety/security features:

- Lane departure warning
- Speed sign recognition
- Hill start assist
- Remote control security alarm system

New Crossland Elite



Elite

OTR from £21,560

Infotainment:

- Multimedia system
- 7-inch colour touchscreen
- AM/FM/DAB digital radio
- Bluetooth® audio streaming
- Bluetooth® mobile phone portal
- Apple CarPlay™/Android Auto™
- USB connection
- Six speakers
- Vauxhall Connect

Interior convenience/styling:

- 3.5-inch colour instrument display
- Dual-zone electronic climate control
- Cruise control with speed limiter
- Trip computer
- Steering column adjustable for reach/rake
- Automatic lighting control
- Rain-sensitive windscreen wipers
- Automatic anti-dazzle rear-view mirror
- Ergonomic active driver's seat (AGR-approved*)
- Winter Pack
- Heated front seats
- Heated leather-covered steering wheel
- Driver's seat armrest
- Storage pockets on front seat backs
- Ambient lighting

*AGR (The Campaign for Healthier Backs) is an independent centre of excellence for ergonomics, based in Germany.

Exterior convenience/styling:

- LED headlights
- 17-inch diamond-cut bi-colour five twin-spoke alloy wheels
- Contrast colour roof
- Dark-tinted rear side and tailgate windows
- Black-painted door mirrors
- Electrically operated front and rear windows
- Electrically adjustable/heated door mirrors
- Automatic high beam control
- Automatic headlight levelling system
- Front and rear parking distance sensors
- Rear-view camera
- Chrome-effect upper window moulding
- LED tail lights
- LED front fog lights
- Alloy-effect skid plates

Safety/security features:

- Lane departure warning
- Speed sign recognition
- Hill start assist
- Remote control security alarm system

Elite Nav

OTR from £22,110

Features over Elite

- Multimedia Navi Pro system
- Satellite navigation
- 8-inch colour touchscreen
- -2x USB connections
- Wireless mobile phone charger
- Panoramic rear-view camera

New Crossland Ultimate Nav



Ultimate Nav

OTR £25,665

Infotainment:

- Multimedia Navi Pro system
- Satellite navigation
- 8-inch colour touchscreen
- AM/FM/DAB digital radio
- Bluetooth® audio streaming
- Bluetooth® mobile phone portal
- Apple CarPlay™/Android Auto™
- -2 x USB connections
- Six speakers
- Vauxhall Connect

Interior convenience/styling:

- 3.5-inch colour instrument display
- Dual-zone electronic climate control
- Cruise control with speed limiter
- Trip computer
- Steering column adjustable for reach/rake
- Automatic lighting control
- Rain-sensitive windscreen wipers
- Automatic anti-dazzle rear-view mirror
- Ergonomic active front seats (AGR-approved*)
- Versatility Pack
- Sliding 60/40 rear seat with centre rear seat armrest
- Centre rear seat head restraint
- Load floor compartment FlexFloor with cargo under floor divider
- Winter Pack
- Heated front seats
- Heated leather-covered steering wheel

*AGR (The Campaign for Healthier Backs) is an independent centre of excellence for ergonomics, based in Germany.

- Front centre armrest with storage
- Storage pockets on front seat backs
- Ambient lighting
- Wireless mobile phone charger
- Alcantara interior seat trim
- 12v rear seat power outlet

Exterior convenience/styling:

- LED headlights
- 17-inch diamond-cut bi-colour five twin-spoke alloy wheels
- Contrast colour roof
- Dark-tinted rear side and tailgate windows
- Black-painted door mirrors
- Electrically operated front and rear windows
- Electrically adjustable/heated door mirrors
- · Automatic high beam control
- Automatic headlight levelling system
- Front and rear parking distance sensors
- Panoramic rear-view camera
- LED tail lights
- LED front fog lights
- Silver-effect roof rails
- Silver-effect side door mouldings
- Chrome-effect upper window moulding
- Alloy-effect skid plates

Safety/security features:

- Lane departure warning
- Speed sign recognition
- Hill start assist
- Remote control security alarm system
- Keyless entry and start

New Crossland Prices

| | Pack Code | Fuel Type | Price (£) | VAT (£) | Total (£) | On-the-road RRP (£) | Financial Year 2020/21 BiK 20% (£) | WLTP Combined CO ₂ (g/km)# | Insurance groups |
|--------------------------|--------------|--------------|--------------|------------|--------------|------------------------|--|---------------------------------------|---------------------|
| SE** | | | | | ' | ' | | | |
| 1.2 (83PS) | GD75 E1G1 | Petrol | 15,075.00 | 3,015.00 | 18,090.00 | 19,060.00 | 93.93 | 135 | 8E |
| 1.2 (110PS) Turbo | GD75 EL61 | Petrol | 16,058.33 | 3,211.67 | 19,270.00 | 20,240.00 | 96.52 | 131 | 14E |
| 1.2 (130PS) Turbo auto | GD75 EGF1 | Petrol | 17,891.67 | 3,578.33 | 21,470.00 | 22,440.00 | 110.83 | 137 | 19D |
| I.5 (110PS) Turbo D | GD75 HS61 | Diesel | 16,991.67 | 3,398.33 | 20,390.00 | 21,320.00 | 94.90 | 120 | 15E |
| I.5 (120PS) Turbo D auto | GD75 HCF1 | Diesel | 18,725.00 | 3,745.00 | 22,470.00 | 23,400.00 | 111.98 | 130 | 15E |
| SE Nav Premium** | | | | | | | | | |
| .2 (83PS) | GE75 E1G1 | Petrol | 16,075.00 | 3,215.00 | 19,290.00 | 20,260.00 | 99.93 | 135 | 8E |
| .2 (110PS) Turbo | GE75 EL61 | Petrol | 17,058.33 | 3,411.67 | 20,470.00 | 21,440.00 | 102.32 | 131 | 14E |
| I.2 (130PS) Turbo | GE75 EKF1 | Petrol | 17,725.00 | 3,545.00 | 21,270.00 | 22,200.00 | 106.18 | 130 | 18E |
| I.2 (130PS) Turbo auto | GE75 EGF1 | Petrol | 18,933.33 | 3,786.67 | 22,720.00 | 23,690.00 | 117.08 | 137 | 17E |
| I.5 (110PS) Turbo D | GE75 HS61 | Diesel | 17,991.67 | 3,598.33 | 21,590.00 | 22,520.00 | 100.30 | 120 | 16E |
| 1.5 (120PS) Turbo D auto | GE75 HCF1 | Diesel | 19,720.83 | 3,944.17 | 23,665.00 | 24,595.00 | 117.75 | 130 | 15E |
| SRi Nav | | | | | | | | | |
| l.2 (83PS) | GG75 E1G1 | Petrol | 17,033.33 | 3,406.67 | 20,440.00 | 21,410.00 | 105.68 | 137 | 10E |
| I.2 (110PS) Turbo | GG75 EL61 | Petrol | 18,016.67 | 3,603.33 | 21,620.00 | 22,590.00 | 107.87 | 134 | 16E |
| .2 (130PS) Turbo | GG75 EK61 | Petrol | 18,683.33 | 3,736.67 | 22,420.00 | 23,390.00 | 111.73 | 132 | 19E |
| .2 (130PS) Turbo auto | GG75 EGF1 | Petrol | 19,850.00 | 3,970.00 | 23,820.00 | 24,790.00 | 122.58 | 139 | 18E |
| .5 (110PS) Turbo D | GG75 HS61 | Diesel | 18,950.00 | 3,790.00 | 22,740.00 | 23,670.00 | 105.47 | 123 | 17E |
| I.5 (120PS) Turbo D auto | GG75 HCF1 | Diesel | 20,683.33 | 4,136.67 | 24,820.00 | 25,790.00 | 123.33 | 133 | 16E |

Crossland's petrol and diesel engines meet the Real Driving Emissions Step 2 (RDE2) standards.

*Fuel consumption and CO_2 figures are determined according to the WLTP test cycle. CO_2 figures, BiK values and RRP pricing shown above are for a standard vehicle without any additional optional equipment. CO_2 figures are used to calculate Vehicle Excise Duty (VED) for the first registration of the vehicle and BiK. The addition of optional extras could increase the certified CO_2 emission output. This in turn may affect the amount of VED payable upon registration, and, for company car drivers, the P11D value and the amount of Benefit in Kind (BiK) tax payable. Figures shown are for comparison purposes and should only be compared to the fuel consumption and CO_2 values of other cars tested to the same technical standard. The fuel consumption achieved, and CO_2 produced, in real world conditions will depend upon a number of factors including, but not limited to: the accessories fitted (pre and post registration); variations in weather; driving styles and vehicle load. The WLTP (Worldwide Harmonised Light Vehicles Test Procedure) is used to measure fuel consumption and CO_2 figures. Full data relating to WLTP test cycles can be found at: www.vauxhall.co.uk/wltp

Please note: On-the-road recommended retail prices (RRP) include number plates and delivery to Retailer of £700.00 (inc. £116.67 VAT), 12 months' Vehicle Excise Duty and new vehicle first registration fee of £55.00. Excludes fuel and insurance. Company Car Benefit in Kind (BiK) rates are monthly based on the standard paint price. On-the-road prices feature a VED based on preliminary CO₂ information.

^{**}Please note, SE and SE Nav Premium models are due for start of production March 2021.

New Crossland Prices

| | Pack Code | Fuel Type | Price (£) | VAT (£) | Total (£) | On-the-road RRP (£) | Financial Year 2020/21 BiK 20% (£) | WLTP Combined CO ₂ (g/km)# | Insurance groups |
|--------------------------|--------------|--------------|--------------|------------|--------------|------------------------|--|---------------------------------------|---------------------|
| Elite | | | | | | | | | |
| 1.2 (83PS) | GH75 E1G1 | Petrol | 17,158.33 | 3,431.67 | 20,590.00 | 21,560.00 | 106.43 | 136 | 10E |
| 1.2 (110PS) Turbo | GH75 EL61 | Petrol | 18,141.67 | 3,628.33 | 21,770.00 | 22,740.00 | 108.60 | 133 | 16E |
| 1.2 (130PS) Turbo | GH75 EK61 | Petrol | 18,808.33 | 3,761.67 | 22,570.00 | 23,540.00 | 112.47 | 131 | 19E |
| 1.2 (130PS) Turbo auto | GH75 EGF1 | Petrol | 19,975.00 | 3,995.00 | 23,970.00 | 24,940.00 | 123.33 | 138 | 18E |
| 1.5 (110PS) Turbo D | GH75 HS61 | Diesel | 19,075.00 | 3,815.00 | 22,890.00 | 23,820.00 | 106.15 | 122 | 17E |
| 1.5 (120PS) Turbo D auto | GH75 HCF1 | Diesel | 20,808.33 | 4,161.67 | 24,970.00 | 25,940.00 | 124.07 | 132 | 16E |
| Elite Nav | | | | | | | | | |
| 1.2 (83PS) | Gi75 E1G1 | Petrol | 17,616.67 | 3,523.33 | 21,140.00 | 22,110.00 | 109.18 | 136 | 10E |
| 1.2 (110PS) Turbo | Gi75 EL61 | Petrol | 18,600.00 | 3,720.00 | 22,320.00 | 23,290.00 | 111.25 | 133 | 16E |
| 1.2 (130PS) Turbo | Gi75 EK61 | Petrol | 19,266.67 | 3,853.33 | 23,120.00 | 24,090.00 | 115.12 | 131 | 19E |
| 1.2 (130PS) Turbo auto | Gi75 EGF1 | Petrol | 20,433.33 | 4,086.67 | 24,520.00 | 25,490.00 | 126.08 | 138 | 18E |
| 1.5 (110PS) Turbo D | Gi75 HS61 | Diesel | 19,533.33 | 3,906.67 | 23,440.00 | 24,370.00 | 108.62 | 122 | 17E |
| 1.5 (120PS) Turbo D auto | Gi75 HCF1 | Diesel | 21,266.67 | 4,253.33 | 25,520.00 | 26,490.00 | 126.72 | 132 | 16E |
| Ultimate Nav | | | | | | | | | |
| 1.2 (130PS) Turbo | GU75 EK61 | Petrol | 20,579.17 | 4,115.83 | 24,695.00 | 25,665.00 | 122.73 | 132 | 19E |
| 1.2 (130PS) Turbo auto | GU75 EGF1 | Petrol | 21,745.83 | 4,349.17 | 26,095.00 | 27,065.00 | 133.97 | 139 | 19E |
| 1.5 (110PS) Turbo D | GU75 HS61 | Diesel | 20,470.83 | 4,094.17 | 24,565.00 | 25,495.00 | 113.68 | 123 | 17E |
| 1.5 (120PS) Turbo D auto | GU75 HCF1 | Diesel | 22,091.67 | 4,418.33 | 26,510.00 | 27,480.00 | 131.50 | 133 | 17E |

Crossland's petrol and diesel engines meet the Real Driving Emissions Step 2 (RDE2) standards.

*Fuel consumption and CO_2 figures are determined according to the WLTP test cycle. CO_2 figures, BiK values and RRP pricing shown above are for a standard vehicle without any additional optional equipment. CO_2 figures are used to calculate Vehicle Excise Duty (VED) for the first registration of the vehicle and BiK. The addition of optional extras could increase the certified CO_2 emission output. This in turn may affect the amount of VED payable upon registration, and, for company car drivers, the P11D value and the amount of Benefit in Kind (BiK) tax payable. Figures shown are for comparison purposes and should only be compared to the fuel consumption and CO_2 values of other cars tested to the same technical standard. The fuel consumption achieved, and CO_2 produced, in real world conditions will depend upon a number of factors including, but not limited to: the accessories fitted (pre and post registration); variations in weather; driving styles and vehicle load. The WLTP (Worldwide Harmonised Light Vehicles Test Procedure) is used to measure fuel consumption and CO_2 figures. Full data relating to WLTP test cycles can be found at: www.vauxhall.co.uk/wltp

Please note: On-the-road recommended retail prices (RRP) include number plates and delivery to Retailer of £700.00 (inc. £116.67 VAT), 12 months' Vehicle Excise Duty and new vehicle first registration fee of £55.00. Excludes fuel and insurance. Company Car Benefit in Kind (BiK) rates are monthly based on the standard paint price. On-the-road prices feature a VED based on preliminary CO₂ information.

Safety

Standard Features - The following features are standard across the entire New Crossland range.

Airbags

- Driver's airbag Front passenger's airbag
- Front seat side-impact airbags Full-size curtain airbags

Seating

- Height-adjustable front seat head restraints
- Height-adjustable outer rear seat head restraints
- Anti-submarining ramps in front seats

Seatbelts

- Inertia-reel lap and diagonal seatbelts for all seats
- Dual seatbelt pretensioners on front seats
- Pretensioners on outer rear seatbelt retractors
- Load limiters on front and outer rear seatbelt retractors
- Smart seatbelt reminder for front and rear seats

Braking

- Anti-lock Braking System (ABS)
- Electronic brakeforce distribution Automatically apportions the optimum braking force to each wheel
- Hydraulic brake assist Hydraulic brake boost
- Hill start assist Briefly maintains rear brake pressure to stop the vehicle rolling back on an incline



Hill start assist.

Child safety


- Deactivation switch for front passenger's front and side-impact airbags
- ISOFIX child seat mountings incorporating top tether anchor points located on outer rear seats (does not include child seat) – Allows ISOFIX child safety seats to be securely fixed into the car. The ISOFIX mounting system reduces forward movement in an accident and makes the child seat easier to install
- Child-proof locks on rear doors

Driver/passenger safety

- Energy-absorbing steering column
- Side-impact protection beams
- Reinforced passenger safety cell
- Deformation zones front and rear

Pedestrian safety

- Collapsible windscreen wiper system Designed to reduce pedestrian head injuries.
- Upper and lower bumper design Reduces upper and lower leg injuries.



ISOFIX child seat mountings.

Stability

 Electronic Stability Programme (ESP) – ESP monitors many different inputs to determine when the car starts to lose traction, it can then immediately respond by varying the brake pressure between up to three wheels and adjust the engine output to help correct the loss of traction and improve stability

Additional ESP features

- Traction control
- Corner stability control
- Engine drag torque control Improves directional stability by preventing the driven wheels from locking on slippery surfaces under the influence of engine braking.

Tyre pressure

• Tyre pressure monitoring system

Vauxhall driver assistance systems are intended to support the driver within the system-imminent limitations. The driver remains responsible for the driving task at all times.



Lane departure warning (see next page for feature description).

Driver Assistance

Standard Features – The following features are standard across the entire New Crossland range. Specific features by model are outlined in the separate tabular information.

Cruise control with speed limiter

With steering wheel mounted controls. Enables you to maintain a constant speed, making it ideal for economical motorway driving.

Steering

- Speed sensitive power-assisted steering
- Reach and rake adjustable steering column

Wipers

- Rain-sensitive windscreen wipers
- Intermittent rear window wash/wipe

Automatic anti-dazzle rear-view mirror

Automatically dimming anti-dazzle rear-view mirror

Speed sign recognition

Detects and then displays speed limits, reducing uncertainty and the risk of speeding.

- Recognises different speed signs, including temporary speed restrictions
- Displays reminder in the instrument cluster

Lane departure warning

If the driver has not actively steered or signalled, the lane departure warning system warns when the car moves outside of lane markings at speeds above 37mph.

- Warning light in instrument cluster
- Audible warning
- Facia on/off switch

Model Specific Features/Option

| | SE | SE Nav Premium | SRi Nav | Elite | Elite Nav | Ultimate Nav |
|---|----|----------------|---------|-------|-----------|--------------|
| Safety | | | | | | |
| Driver drowsiness system/Forward collision alert/ Automatic emergency braking with pedestrian detection | | £500* | £500* | £500* | £500* | £500* |
| Driver Assistance | • | • | | | | |
| Rear parking distance sensors | | | • | | | |
| Front and rear parking distance sensors | | • | | • | • | • |
| Rear-view camera | | | | • | | |
| Panoramic rear-view camera | | • | | | • | • |

Driver Information and Security

Standard Features – The following features are standard across the entire New Crossland range. Specific features by model are outlined in the separate tabular information.

Instrumentation

- Speedometer and rev counter
- Fuel gauge with low fuel level warning light
- Water temperature gauge with warning light
- Shift-up/down indication light Indicates when to change gear for optimum fuel economy.

Driver information display (centrally located in instrument cluster)

- Trip computer data
- Total mileage
- Service-due indicator
- Oil life
- Tyre pressure monitoring system

Multi-function trip computer (displayed on driver information display)

- Trip mileage
- Vehicle range based on remaining fuel
- Average speed
- Average fuel economy
- Instantaneous fuel economy

Central facia display (format dependent on infotainment unit)

- Audio information
- Digital clock with automatic RDS time adjustment
- Outside air temperature with ice warning function
- Additional features dependent on infotainment unit (see infotainment for details)

Security

- Electronically protected audio equipment
- Engine deadlock immobiliser
- Visible Vehicle Identification Number (VIN)
- Locking wheel bolts for alloy wheels
- Luggage area cover

Remote control central locking

- Operates on doors, tailgate and fuel filler flap
- Deadlocking
- Central locking activation switch on driver's door

Model Specific Features

| | SE | SE Nav Premium | SRi Nav | Elite | Elite Nav | Ultimate Nav |
|---|----|----------------|---------|-------|-----------|--------------|
| Driver Information | | | | | | |
| Segmented instrument display | • | | | | | |
| Driver information display (centrally located in instrument cluster) – 3.5-inch monochrome display | | • | | • | • | • |
| Security | | | | | | |
| Remote control security alarm system | | • | • | • | • | • |
| Keyless entry and start | | | | | | • |

Convenience

Standard Features - The following features are standard across the entire New Crossland range. Specific features by model are outlined in the separate tabular information.

Interior convenience

- Front 12-volt electrical accessory socket
- Driver's and front passenger's illuminated vanity mirrors with flip-up cover
- Reach and rake-adjustable steering
- Steering wheel mounted audio/phone/cruise controls
- Front USB connection

Interior storage

- Glovebox with lid
- Front door pockets with 1.5-litre bottle holder
- Two drinks holders in centre console
- Rear door pockets with 0.5-litre bottle holder
- Open storage compartment in centre console

Luggage area

- Luggage compartment foldable cover
- Illuminated luggage area
- Fully carpeted luggage area

Interior lighting

- Central front courtesy light
- Central rear courtesy lights
- Fade up/fade down

Model Specific Features

| | SE | SE Nav Premium | SRi Nav | Elite | Elite Nav | Ultimate Nav |
|--|----|----------------|---------|-------|-----------|--------------|
| Interior Convenience and Storage | | | | | | |
| Driver's seat armrest | | • | | • | • | |
| Front centre armrest with storage | | | • | | | • |
| 12v rear seat power outlet | | | | | | • |
| Storage pockets on front seat backs | | • | | | • | • |
| 2 x USB connections | | • | | | • | • |
| Wireless charger for mobile devices | | | | | • | • |
| Courtesy lighting | • | | | | | |
| Ambient lighting | | | | | • | • |
| 60/40 split-folding rear seat back | • | • | | | • | |
| Versatility Pack - Sliding 60/40 rear seat back with centre rear seat armrest/Centre rear head restraint/Load floor compartment FlexFloor with cargo under floor divider | | | | | | • |

Convenience

Standard Features - The following features are standard across the entire New Crossland range. Specific features by model are outlined in the separate tabular information.

Heating and ventilation

- Air recirculation facility
- Cabin particulate filter Removes dust, airborne particles and pollen
- Multi-speed fan
- Illuminated controls
- Four adjustable facia vents
- Windscreen demist vents
- Side window demist vents

Exterior convenience

Door mirrors

• Twin electrically adjustable/heated door mirrors

Windows

- Electrically operated front and rear windows with safety autoreverse and one-touch up/down facility
- Heated rear window
- Tinted windows
- Solar heat-absorbing windscreen

Model Specific Features/Option

| | SE | SE Nav Premium | SRi Nav | Elite | Elite Nav | Ultimate Nav |
|--|-------|----------------|---------|-------|-----------|--------------|
| Heating and Ventilation | | ' | | | | |
| Air conditioning | • | • | | | | |
| Dual-zone electronic climate control | | | | • | • | • |
| Winter Pack - Heated front seats/Heated steering wheel | £335* | £335* | £335* | • | • | • |
| Exterior Convenience | • | | | | | |
| Solar heat-absorbing windows | • | | | | | |

Exterior Style and Lighting

Standard Features – The following features are standard across the entire New Crossland range. Specific features by model are outlined in the separate tabular information.

Exterior Styling

- Body-colour front and rear bumpers
- Body-colour door handles
- Black painted door mirrors
- Integrated tailgate spoiler

Exterior Lighting

- LED headlights
- LED daytime running lights
- LED side repeat indicators
- Lights-on audible warning When driver's door is opened an audible warning sounds to alert the lights have been left on.
- Rear fog light
- Reversing light
- Hazard warning lights
- Automatic lighting control

Model Specific Features

| | SE | SE Nav Premium | SRi Nav | Elite | Elite Nav | Ultimate Nav |
|--|----|----------------|---------|-------|-----------|--------------|
| Exterior Styling | | | | | | |
| Dark-tinted rear side and tailgate windows | | | • | • | • | • |
| Silver-effect side door mouldings | | | | | | • |
| Silver-effect roof rails | | | • | | | • |
| Exterior Lighting | • | | , | ' | | <u>'</u> |
| Automatic high beam control with cornering light | | | • | • | • | • |
| LED tail lights | | | • | • | • | • |
| Manual headlight levelling system | • | • | | | | |
| Automatic headlamp levelling system | | | • | • | • | |
| LED front fog lights | | • | • | • | • | • |

Infotainment

Standard Features

Multimedia with 7-inch touchscreen

Standard on SE and Elite

Onboard features:

- 7-inch colour touchscreen
- DAB Digital radio
- RDS with Traffic Programme
- AM/FM stereo radio with 36 station presets
- Six speakers

Media connections:

- USB connection
- Bluetooth® A2DP audio streaming (Advanced Audio Distribution Profile)

Mobile phone portal:

- Bluetooth® connectivity
- Vehicle microphone
- Handsfree calls via steering wheel controls
- Phone book access Contacts/last calls/missed calls etc. are mirrored on the display and are easily navigated using the touchscreen (features dependent on mobile phone).
- SMS read out and reply

Smartphone interface:

- Apple CarPlay™
- Android Auto™
- Smartphone projection that allows operations via voice command, touchscreen and buttons to control apps and music playback.

Additional features:

- Steering wheel mounted audio controls
- Flexible roof-mounted aerial

Multimedia Navi Pro with 8-inch Touchscreen

Standard on SE Nav Premium, SRi Nav, Elite Nav and Ultimate Nav Premium

Features as Multimedia, with the addition of:

- Satellite navigation system
- 2D/3D street level mapping
- European coverage
- Points-of-interest search
- Map updates via USB
- 1 extra USB connection

Vauxhall Connect*


e-Call and b-Call:

Help when you need it, 24/7, 365 days a year, that's what you get with new Vauxhall Connect. In an emergency or breakdown, you'll be put in touch with a trained advisor, with just the touch of a button.

Live Navigation Plus and more:

You can also access live navigation services, receive regular vehicle diagnostic info plus there's a host of remote convenience features available through the MyVauxhall app.

- **Peace of mind:** emergency call, breakdown call and regular vehicle status and information
- Convenience: remote functions (e.g. lock/unlock the door).
- Our additional services for electric vehicles: trip planning, remote settings or public charging solutions – we keep you going!
- **Smart driving:** enjoy a relaxed ride thanks to live navigation and trip management
- **Traffic alerts:** Live Navigation Plus introduces speed camera, traffic light camera and accident hotspot alerts





Please note, Apple CarPlay™ screen illustrated on 8-inch colour touchscreen on multimedia Navi Pro audio unit.

Please note that compatibility and certain functions may be different depending on the type of device and operating system you're using with the Multimedia systems. Apple CarPlay™ is a trademark of Apple Inc. Apple and iPhone are trademarks of Apple Inc., registered in the U.S. and other countries. *Services may require a subscription/fee and are subject to mobile network coverage and availability. Standard on Nav models only. Live navigation services are included for 3 years and thereafter are subject to an additional subscription fee.

Interior Styling and Comfort



Steering wheel:

- Three-spoke design
- Leather-covered steering wheel
- Satin chrome-effect bezel

Facia and door trim:

- Black facia with silver trim inserts
- Black trim inserts on front doors

Seating:

- Driver's seat (four-way adjustable)
 - Height Reach Backrest
 - Head restraint
- Front passenger's seat (two-way adjustable)
 - Reach Backrest Head restraint
- 60/40 split-folding rear seat back

Seat trim:

- Jet black fabric seat trim inserts
- Jet black fabric side bolsters



Steering wheel:

- Three-spoke design
- Leather-covered steering wheel
- Satin chrome-effect bezel

Facia and door trim:

- Black facia with silver trim inserts
- Black trim inserts on front doors


Seating:

- Ergonomic active driver's seat (AGR-approved*) (eight-way adjustable)
- Height Reach Backrest
- Seat cushion extension
- Lumbar adjustment (four-way electrical)
- Head restraint (two-way)
- Front passenger's seat (two-way adjustable)
- Reach Backrest Head restraint
- 60/40 split-folding rear seat back

Seat trim:

- Jet black fabric seat trim inserts
- Jet black premium leather-effect side bolsters

Interior Styling and Comfort



Steering wheel:

- Three-spoke design
- Leather-covered steering wheel
- Satin chrome-effect bezel

Facia and door trim:

- Black facia with red trim inserts
- Red trim inserts on front doors

Seating:

- Ergonomic active driver's and front passenger's seat (AGR-approved*) (eight-way adjustable)
- Height Reach Backrest
- Seat cushion extension
- Lumbar adjustment (four-way electrical)
- Head restraint
- Sliding 60/40 split-folding rear seat back with centre rear seat armrest

Seat trim:

- Jet black/Rubar red fabric seat trim inserts
- Jet black premium leather-effect side bolsters



Steering wheel:

- Three-spoke design
- Heated leather-covered steering wheel
- Satin chrome-effect bezel

Facia and door trim:

- Black facia with silver trim inserts
- Black trim inserts on front doors

Seating:

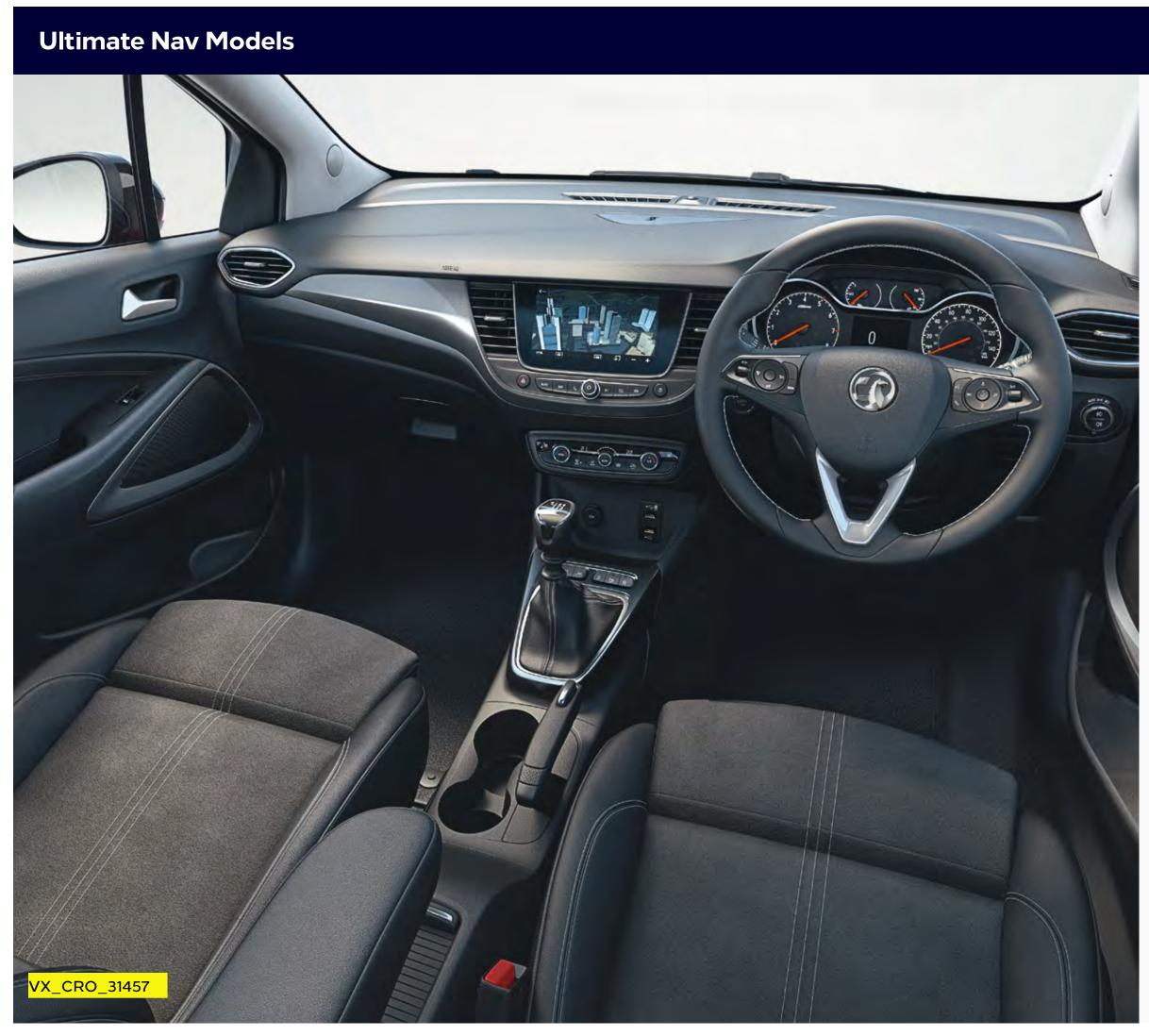
- Ergonomic active driver's seat (AGR-approved*) (eight-way adjustable)
- Height Reach Backrest
- Seat cushion extension
- Lumbar adjustment (four-way electrical)
- Head restraint
- Front passenger's seat (two-way adjustable)
- 60/40 split-folding rear seat back
- Heated front seats

Seat trim:

- Jet black fabric seat trim inserts
- Jet black premium leather-effect side bolsters

Elite Nav model illustrated.

Interior Styling and Comfort



Steering wheel:

- Three-spoke design
- Heated leather-covered steering wheel
- Satin chrome-effect bezel

Facia and door trim:

- Black facia with silver trim inserts
- Black trim inserts on front doors

Seating:

- Ergonomic active driver's and front passenger's seat (AGR-approved*) (eight-way adjustable)
- Height Reach Backrest
- Seat cushion extension
- Lumbar adjustment (four-way electrical)
- Head restraint
- Sliding 60/40 split-folding rear seat back with centre rear seat armrest
- Heated front seats

Seat trim:

- Alcantara seat trim inserts
- Jet black premium leather-effect side bolsters

Exterior Colours

Navy Blue (G4B)*
Two-coat metallic paint



Diamond Black (G7O)**
Two-coat metallic paint £550†



White Jade (G2O)**
Brilliant paint £320†



Power Orange (GPQ)**
Two-coat premium paint £650†



Quartz Grey (G4I)**
Two-coat metallic paint £550†



Hot Red (G1R)**
Two-coat premium paint £650†



Moonstone Grey (G4O)**
Two-coat metallic paint £550†



Roof, door mirrors and window moulding colours

| | SE | SE Nav Premium | SRi Nav | Elite | Elite Nav | Ultimate Nav |
|-------------------------------------|-------|----------------|-------------|---------|-----------|--------------|
| Roof Colours | | | | | | |
| Body-coloured roof | | | No-cost | No-cost | No-cost | No-cost |
| Black roof* | £400‡ | £400‡ | • | • | • | |
| White roof and door mirrors** | £400‡ | £400‡ | £400‡ | £400‡ | £400‡ | £400‡ |
| Window Moulding Colours | • | | | | | |
| Black upper window moulding | | | | | | |
| Red upper window moulding | | | • † | | | |
| Chrome-effect upper window moulding | | | ● †† | • | • | • |



^{*}Standard with Diamond Black body colour.

^{**}Standard with White Jade (SE/SE Nav Premium models) and Diamond Black (SRi Nav/Elite/Elite Nav/Ultimate Nav only) body colours. Not available on Hot Red and Power Orange body colours.

 $^{^\}dagger Not$ available with Hot Red, Power Orange and Navy Blue body colours on SRi Nav models.

^{††}Standard with Hot Red, Power Orange and Navy Blue body colours on SRi Nav models.

[‡]Optional at extra cost including VAT.

Wheels and Tyres

| | SE | SE Nav Premium | SRi Nav | Elite | Elite Nav | Ultimate Nav |
|--|------|----------------|---------|-------|-----------|--------------|
| 16-inch diamond-cut bi-colour five twin-spoke alloy wheels • 195/60 R 16 Tyres • Emergency tyre inflation kit (in lieu of spare wheel) | • | | | | | |
| 17-inch diamond-cut bi-colour five twin-spoke alloy wheels • 215/50 R 17 tyres • Emergency tyre inflation kit (in lieu of spare wheel) | | | | | | |
| 17-inch black five twin-spoke alloy wheels • 215/50 R 17 tyres • Emergency tyre inflation kit (in lieu of spare wheel) | | | No-cost | | | |
| Provision for spare wheel fitment (spare wheel is Retailer-fit) | £20* | £20* | £20* | £20* | £20* | £20* |

Petrol Engines

| | 1.2 (83PS) | 1.2 (110PS) Turbo | 1.2 (130PS) Turbo |
|-----------------------|--|---|--|
| Capacity | 1199cc | 1199cc | 1199cc |
| Maximum power | 83PS (61kW) @ 5750rpm | 110PS (81kW) @ 5500rpm | 130PS (96kW) @ 5500rpm |
| Maximum torque | 118Nm (87 lb.ft.) @ 1750rpm | 205Nm (151 lb.ft.) @ 1750rpm | 230Nm (169 lb.ft.) @1750rpm |
| Configuration | 3 cylinders, 4 valves per cylinder, double overhead camshafts | 3 cylinders, 4 valves per cylinder, double overhead camshafts | 3 cylinders, 4 valves per cylinder, double overhead camshafts |
| Fuel/induction system | Naturally aspirated with Variable Valve Timing. Multi-point sequential electronic fuel injection | Turbocharger. Variable Valve Timing. Direct fuel injection | Turbocharger with intercooler. Multi-point sequential fuel injection |
| Emission compliance | Euro 6d | Euro 6d | Euro 6d |
| Service interval | 16,000 miles or 1 year (whichever occurs sooner) | 16,000 miles or 1 year (whichever occurs sooner) | 16,000 miles or 1 year (whichever occurs sooner) |

Diesel Engines

| | 1.5 (110PS) Turbo D with 6-speed manual | 1.5 (120PS) Turbo D with 6-speed automatic |
|-----------------------|---|---|
| Capacity | 1499cc | 1499cc |
| Maximum power | 110PS (81kW) @ 3500rpm | 120PS (88kW) @ 3750rpm |
| Maximum torque | 250Nm (184lb.ft.) @ 1750rpm | 250Nm (184lb.ft.) @ 1750rpm |
| Configuration | 4 cylinders, 4 valves per cylinder, double overhead camshafts | 4 cylinders, 4 valves per cylinder, double overhead camshafts |
| Fuel/induction system | Turbocharger. Direct fuel injection | Turbocharger. Direct fuel injection |
| Emission compliance | Euro 6d | Euro 6d |
| Service interval | 20,000 miles or 1 year (whichever occurs sooner) | 20,000 miles or 1 year (whichever occurs sooner) |

Performance, Fuel Economy and Emissions

| | Performance (manufacturer's figures) | | Fuel economy mpg (litres/100km)# | | CO₂ emissions g/km# | | Vehicle Excise Duty | | BiK rates from |
|--------------------------|---|----------------------------------|-------------------------------------|------------------|---------------------|------------------|---------------------|------------------|-----------------------|
| | Maximum speed (mph) | Acceleration 0-60mph (sec) | Combined Low | Combined High | Combined Low | Combined High | First year rate | Standard rate | - 2020/21 tax year |
| 1.2 (83PS) | 106 | 14.0 | 46.3 (6.1) | 47.9 (5.9 | 135 | 137 | £215 | £145 | 30% |
| 1.2 (110PS) Turbo | 116 | 10.5 | 47.9 (5.9) | 48.7 (5.8) | 131 | 134 | £215 | £145 | 29% |
| 1.2 (130PS) Turbo | 125 | 9.5 | 48.7 (5.8) | 49.5 (5.7) | 130 | 132 | £215 | £145 | 29% |
| 1.2 (130PS) Turbo auto | 123 | 9.9 | 45.6 (6.2) | 46.3 (6.1) | 137 | 139 | £215 | £145 | 30% |
| 1.5 (110PS) Turbo D | 115 | 11.4 | 60.1 (4.7) | 61.4 (4.6) | 120 | 123 | £175 | £145 | 27% |
| 1.5 (120PS) Turbo D auto | 114 | 11.1 | 55.4 (5.1 | 57.7 (4.9) | 130 | 133 | £215 | £145 | 29% |

Weights and Towing Datakg**

| | Gross vehicle weight | Maximum towing weights Trailer with brakes (without brakes) |
|--------------------------|----------------------|--|
| 1.2 (83PS) | 1690 | 650 (560) |
| 1.2 (110PS) Turbo | 1770 | 840 (600) |
| 1.2 (130PS) Turbo | 1790 | 840 (600) |
| 1.2 (130PS) Turbo auto | 1835 | 840 (600) |
| 1.5 (110PS) Turbo D | 1820 | 840 (620) |
| 1.5 (120PS) Turbo D auto | 1855 | 870 (650) |

#Figures shown are for comparison purposes and should only be compared to the fuel consumption and CO₂ values of other cars tested to the same technical standard. The fuel consumption achieved, and CO₂ produced, in real world conditions will depend upon a number of factors including, but not limited to: the accessories fitted (pre and post registration); variations in weather; driving styles and vehicle load. The WLTP (Worldwide Harmonised Light Vehicles Test Procedure) is used to measure fuel consumption and CO₂ figures. The CO₂ figures display a range to reflect the highest value for the highest emitting version with all available options added, through to a minimum value to represent the lowest emitting version in standard specification. *Correct at time of publication.

Please note: Gross vehicle weight is the total permissible weight of the vehicle including passengers and their luggage. The maximum roof rack loading should not exceed 70kg. The maximum towing weights are based on the ability of the car, with two occupants of 75kg each, to restart on a 12% gradient, which is approximately 1 in 8.3, at sea level. The permitted trailer load applies up to the specified incline and up to an altitude of 1000 metres above sea level. The permissible gross train weight decreases by 10% for every 1000 metres of additional altitude. At altitudes above 1500 metres, the engine output may drop with a corresponding reduction in towing capability. Any extra weight, such as luggage or additional passengers, should be deducted from the maximum towing weight. With a trailer fully loaded, maximum noseweight should not exceed 55kg. Always fit Vauxhall towing attachments and accessories available from your Vauxhall models and carry a 12-month guarantee. With a trailer fully loaded, maximum noseweight should not exceed 75kg. Always fit Vauxhall towing attachments and accessories available from your Vauxhall Retailer. They are designed specifically for Vauxhall models and carry a 12-month guarantee. During trailer towing do not exceed a maximum speed of 60mph. This speed limit is also applicable in countries with higher permitted speeds for trailer-vehicle combinations. Pay attention to the local speed limits. For trailers with low driving stability and caravans the use of an oscillation damper is strongly recommended.

Specifications

Transmission

Five-speed manual gearbox:

Petrol engines: 1.2 (83PS)

Six-speed manual gearbox

Petrol engines: 1.2 (110/130PS) Turbo models Diesel engines: 1.5 (110PS) Turbo D models

Six-speed automatic transmission

Petrol engines: 1.2 (130PS) Turbo models Diesel engines: 1.5 (120PS) Turbo D models

Steering

- Speed-sensitive electric power-assisted steering
- Turning circle (wall-to-wall): 11.21m (36.7ft)

Suspension

Front: Independent. Lightweight MacPherson struts with gas-pressure dampers and coil springs. Anti-roll bar.

Rear: Compound crank with coil springs and hydraulic dampers.

Braking and stability

- Switchable Electronic Stability Programme (ESP)
- Anti-lock Braking System (ABS)
- Corner stability control
- Traction control
- Hill start assist
- Engine drag torque control
- Hydraulic brake assist
- Hydraulic brake boost
- Electronic brakeforce distribution

1.2 (83PS)/1.5 (102PS) Turbo D models

Front ventilated discs: 266mm diameter

Rear discs: 249mm diameter

1.2 (110PS) Turbo/1.2 (130PS) Turbo

Front ventilated discs: 283mm diameter

Rear discs: 249mm diameter

Fuel tank capacity

• 45 litres (9.9 gallons)

Adblue® Tank Capacity

• 14.8 litres (3.2 gallons)

Body

Aerodynamic drag co-efficient: Cd 0.31

Start/Stop technology

Crossland's Start/Stop system, fitted as standard to all models, offers real benefits by improving fuel economy and reducing CO₂ emissions, particularly in town. It does this by automatically stopping the engine when you come to a standstill, and then restarting as you prepare to move off.

Before automatically stopping the engine a number of system checks are carried out to ensure that it is both safe and practical to do so. To ensure safety, the driver must depress the clutch pedal, shift in to neutral, and then release the clutch pedal. System checks carried out before Auto Stop activates include:

- Start/Stop system is not manually deactivated via the facia button
- Sufficient brake vacuum is available to prevent the car rolling down an incline
- Battery is in good condition and charged
- Outside air temperature and engine temperature are above specified minima
- Electronic climate control (where fitted) is not in maximum heating or maximum cooling mode
- Self-cleaning function of the diesel particulate filter is not active

If all of these conditions are satisfied then the vehicle will Auto Stop.


When you are ready to pull away from standstill, Auto Restart is activated by depressing the clutch pedal.

Whilst at a standstill the vehicle is continually monitored. If necessary, the engine will automatically be restarted. Conditions that would initiate an Auto Restart include:

- Low battery level
- Brake vacuum below specified minimum
- Start/Stop system is manually deactivated
- Stationary for 5.5 minutes

Dimensions and Capacities All measurements in mm (inches) unless stated otherwise.





| Loadspace Dimensions mm (in) | |
|----------------------------------|-------------|
| Maximum length behind rear seats | 793 (31.2) |
| Maximum length rear seats folded | 1483 (58.4) |
| Maximum width | 1000 (39.4) |
| Maximum height | 894 (35.2) |

| Luggage Capacities Litres (cu.ft.) | |
|---|-------------|
| Rear seats up (under luggage compartment cover) | 410 (14.5) |
| Rear seats up with optional sliding rear seats in forward-most position | 520 (184) |
| Rear seats folded (to roof) | 1255 (44.3) |

Company Car Driver and Fleet Information

Benefit in kind company car taxation*

The car benefit charge will be the car's list price (including VAT, options and accessories fitted, delivery to Retailer and number plates, but excluding Vehicle Excise Duty and new vehicle first registration fee) multiplied by the percentage charge for the CO₂ emissions band in which the car falls (see table opposite). Multiply this figure by your personal income tax rate (20%** for Basic Rate, 40%** for Higher Rate) to calculate your annual benefit in kind tax liability.

Example:

New Crossland SE 1.5 (110PS) Turbo D Start/Stop (CO₂ emissions 120g/km)

| £21,320.00 |
|------------|
| (£175.00) |
| (£55.00) |
| £21,090.00 |
| £550.00 |
| £21,640.00 |
| £5,843.00 |
| ar) |
| £1,168.60 |
| £2,337.20 |
| |

^{*}Lease note this Price Guide provides taxation information as a guide only. Vauxhall does not provide taxation guidance. Drivers should always take professional advice on their own tax position. **Excludes residents of Scotland.

BiK for Scottish Residents

Effective 6 April 2018 the Scottish Government have introduced their own BiK taxation structure. This only applies to Company Car Drivers that are Scottish taxpayers. HMRC will determine whether or not an individual is a Scottish taxpayer based on where their main place of residence is.

The BiK rates for Scotland are:

- Over £12,500-£14,549 Starter Rate 19%
- Over £14,549-£24,994 Basic Rate 20%
- Over £24,994–£43,430 Intermediate Rate 21%
- Over £43,430-£150,000 Higher Rate 41%
- Above £150,000 Top Rate 46%

| | Percentage of cars price to be taxed | | | |
|--|--|---|--|--|
| CO ₂ emissions in grams per kilometre | Non-Diesel [†] 2020-21 tax year | Diesel ^{††} 2020-21 tax year | | |
| Up to 50 | 12% | | | |
| 51-54 | 13% | _ | | |
| 55-59 | 14% | | | |
| 60-64 | 15% | | | |
| 65-69 | 16% | _ | | |
| 70-74 | 17% | _ | | |
| 75–79 | 18% | 22% | | |
| 80-84 | 19% | 23% | | |
| 85-89 | 20% | 24% | | |
| 90-94 | 21% | 25% | | |
| 95-99 | 22% | 26% | | |
| 100-104 | 23% | 27% | | |
| 105–109 | 24% | 28% | | |
| 110-114 | 25% | 29% | | |
| 115–119 | 26% | 30% | | |
| 120-124 | 27% | 31% | | |
| 125–129 | 28% | 32% | | |
| 130–134 | 29% | 33% | | |
| 135–139 | 30% | 34% | | |
| 140-144 | 31% | 35% | | |
| 145–149 | 32% | 36% | | |
| 150-154 | 33% | 37% | | |
| 155–159 | 34% | 37% | | |
| 160–164 | 35% | 37% | | |
| 165–169 | 36% | 37% | | |
| 170+ | 37% | 37% | | |

Fleet Toolbox

Discover the facts in our online Toolbox for both Company Car Drivers and Fleet Decision Makers. The Fleet Toolbox has a host of useful calculators, comparators, interactive listings and information.

Search Vauxhall Fleet Tools or click the link below: Vauxhall Fleet Tool Box

Contact Vauxhall Fleet

Please contact one of our dedicated sales teams who will be happy to help with your particular enquiry.

Company Car Drivers

Call: **0345 111 2020**

Email: company-car@vauxhallinfo.co.uk

Telephone lines are open

- Monday to Friday 8:00am-9:00pm
- Saturday and Sunday 9:00am-6:00pm

Fleet Decision Makers

Depending on the size of your fleet of vehicles, we have a dedicated team to handle your enquiries. The lines are open Monday to Friday excluding Bank Holidays.

1-24 vehicles

Call: 0845 076 2254 (8:30am-5:00pm)

25+ vehicles

Call: **0330 587 8222** (8:30am-5:00pm) Email: **vauxhallfleet@vauxhall.co.uk**

Special Vehicles (Police, Fire and Ambulance)

Call: **01582 409999** (8:30am-5:00pm)
Email: vauxhallspecialvehicles@vauxhall.co.uk

[†]Also applies to diesel vehicles that meet the Real Driving Emissions Step 2 (RDE2). ^{††}Applies to vehicles that do not meet the Real Driving Emissions Step 2 (RDE2).

To calculate your own personal liability, search: Vauxhall BiK, or click the link below: Vauxhall BiK Tool

For more information visit www.vauxhall.co.uk/fleet

Further Information

On-the-road prices

To eliminate uncertainty about hidden costs when buying a new car, Vauxhall publishes on-the-road recommended retail prices (RRP) and these are shown in the pricing tables within this price guide. These prices include VAT, number plates and delivery to Retailer of £700.00 (including £116.67 VAT), 12 months' Government Vehicle Excise Duty (see opposite for details) and the DVLA new vehicle first registration fee of £55.00.*

Please note: The on-the-road recommended retail price (RRP) does not include fuel supplied by the Retailer, motor insurance or any other goods or services supplied by agreement between the Retailer and the customer.

Price protection

Order a new Vauxhall for build in the current model year (as confirmed by your Retailer) for delivery no more than three months in advance and the price you are quoted is the price you pay. This is irrespective of any subsequent price rises between placing your order and delivery of your new car, but you must take delivery as soon as the car is available.

In the event of an accident

Vauxhall Accident Management helps keep you mobile following an accident. Benefits include vehicle recovery, Vauxhall-approved repairs and contacting your insurer. For more details, visit www.vauxhall.co.uk/AccidentManagement

Free2Move Lease

Whether you're a big company or a small business looking for vehicle financing, Free2Move Lease, our business finance specialists, can deliver exactly what you need.

Free2Move Lease is one of the UK's largest leasing companies and is also a member of the British Vehicle Rental and Leasing Association (BVRLA).

With over 60,000 vehicles in the Free2Move Lease portfolio, Free2Move Lease is able to offer competitive vehicle solutions. In addition, Free2Move Lease also offer innovative connected management of servicing and maintenance.

For further information, please contact your local Vauxhall Retailer or visit www.vauxhall.co.uk/offers-finance/business-leasing.html

Vehicle Excise Duty

The amount of Vehicle Excise Duty (road fund licence) payable on new cars varies depending on the level of carbon dioxide (CO₂) emissions produced by the vehicle. CO₂ emissions are measured in grams per kilometre (g/km) travelled and divided into 13 charging bands shown in the table opposite.

A 'first year rate' of Vehicle Excise Duty is payable on all new cars and in subsequent years the amount payable reverts to the 'standard rate'. From 1 April 2017 the breakpoints for each of these bands have been revised. Also, for vehicles with a list price over £40,000, including factory-fitted options, an additional £320 is payable for the first five years of standard rate payments.

Vehicle Excise Duty*

| renicie Excise Duty" | | | | | |
|----------------------|---------------------------|---------------------|---------------------|---------------|--|
| | CO ₂ emissions | First ye | | | |
| Band | in grams per kilometre | Petrol [#] | Diesel [†] | Standard rate | |
| Α | 0 | £O | £O | £O | |
| В | 1–50 | £10 | £25 | £145 | |
| С | 51–75 | £25 | £110 | £145 | |
| D | 76-90 | £110 | £135 | £145 | |
| Е | 91–100 | £135 | £155 | £145 | |
| F | 101–110 | £155 | £175 | £145 | |
| G | 111–130 | £175 | £215 | £145 | |
| Н | 131–150 | £215 | £540 | £145 | |
| I | 151–170 | £540 | £870 | £145 | |
| J | 171–190 | £870 | £1,305 | £145 | |
| K | 191–225 | £1,305 | £1,850 | £145 | |
| L | 226-255 | £1,850 | £2,175 | £145 | |
| М | Over 255 | £2,175 | £2,175 | £145 | |

^{*}Correct at time of issue.

^{*}Also applies to diesel vehicles that meet the Real Driving Emissions Step 2 (RDE2).

[†]Applies to vehicles that do not meet the Real Driving Emissions Step 2 (RDE2).

Further Information

Customer Care Commitment

For added peace of mind, Vauxhall has an innovative Customer Care Commitment that offers the following:

- Three-year vehicle warranty consisting of a oneyear/unlimited mileage manufacturer's warranty and a second and third year manufacturer's warranty with a 60,000 miles limitation
- Vauxhall Assistance for 12 months from first registration
- Six years' body panel anti-perforation warranty

 Please note: Warranty is only available on
 vehicles sourced from Vauxhall Motors Limited.

 Terms and conditions apply please see your
 Vauxhall Retailer for details.

Vauxhall Assistance

Vauxhall Assistance is provided automatically with every new Vauxhall for 12 months from first registration and covers everything from accident assistance, roadside recovery and 'at home' service to flat tyres. Even more reason for you to stay calm and let us take care of everything should the need arise. With Vauxhall Assistance help is literally just a free* phone call away, 24 hours a day, 365 days a year!

Protecting the environment

Vauxhall's commitment to the environment is demonstrated by our products' many environmental awards. For even more information on Vauxhall's efforts to achieve an environmentally sustainable future, and how to dispose of your end-of-life vehicle, see www.vauxhall.co.uk/recycling

Vauxhall Care

This all-inclusive service package is available on Vauxhalls under 10 months old (from date of first registration).

This package offers complete peace of mind for the first 3 years of your Vauxhall's life with fixed monthly payments for the plan duration.

- 3 years' Vauxhall servicing covers first, second and third annual services. Including a brake-fluid change in the second service
- 2 years' Vauxhall Roadside Assistance
 first year from us
- First years' MOT ** free of charge by your local Vauxhall Retailer

For full terms and conditions and to sign up, visit: vauxhall.co.uk/vauxhallcare

Vauxhall Service Club

Vauxhall Service Club is available for all Vauxhall owners, and it's free to join. Members benefit from the following:

- 15% off Vauxhall Approved Accessories
- Vauxhall's aged 2-3 Years = 15% off parts and labour
- Vauxhall's aged over 3 Years = 25% off parts and labour
- Half price MOT's (NI excluded)
- Free pre-MOT test inspection (NI only)
- Fixed price AdBlue[®] Refills
- Car = £14.99
- Van = £24.99
- Access to the Vauxhall Accident Management Programme
- Online service booking available 24/7 with servicing appointments available within 3 days – Book Online
- Collection and delivery/onward mobility options
- Complimentary 'Wash and Vac' with all routine services[†]
- Vauxhall trained technicians
- Genuine Vauxhall parts
- Minimum 12 months warranty on parts and labour
- Regular newsletters with exclusive offers, discounts and competitions

Terms and conditions apply. To join visit: vauxhall.co.uk/serviceclub

Vauxhall Insurance with added reassurance

Comprehensive cover – Summary of benefits

- Competitive premiums
- Repairs by a Vauxhall-trained technician
- Genuine Vauxhall parts, guaranteed for five years when we repair your car within our Approved Repairer Network
- Free courtesy car as standard when using an Approved Repairer^{††}
- 24 hour claims helpline
- Personal Accident benefit
- Cover for audio equipment
- Windscreen cover

Call for a quote on 0330 678 1130[‡]

For more product information

For further information on the Vauxhall range or location of your nearest Vauxhall Retailer please call **0345 600 1500**. Alternatively, details can be found on our website at **vauxhall.co.uk**

^{*}Mobile phone users will be charged at their standard tariff.

^{**}First years' MOT is not available for Northern Ireland.

[†]Participating Retailers only.

[†]Should your car need repairing following an accident we provide a courtesy car (subject to availability) for the duration of the repair. Only genuine Vauxhall parts are used. Terms and conditions apply.

[‡]Calls may be recorded. Vauxhall Insurance Services is a trading name of Europa Group Limited which is authorised and regulated by the Financial Conduct Authority. Europa Group Limited's Financial Services Register number 309794. Registered as a limited company in England and Wales No 03279177. Registered Office: Europa House, Midland Way, Thornbury, Bristol, BS35 2JX.

For more information call **0345** 600 1500

For Fleet enquiries call **0330 587 8222**

Discover the full Vauxhall range at vauxhall.co.uk

Join us online

The invoice price, including delivery to Retailer, factory-fitted options, accessories fitted by the Retailer and number plates, is subject to VAT. Some feature descriptions in this guide may refer to, and some illustrations may show, optional equipment not included in the standard delivery. The information contained in this guide was accurate at the time of publication. We reserve the right to make changes in design and equipment. Please note that Vauxhall Retailers are not the agents of Vauxhall Motors Limited and are not authorised to bind Vauxhall Motors Limited by any specific or implied undertaking or representation. It is advisable to ensure that your motor insurance policy provides adequate cover for additional fitted options and accessories. The colours in this guide are only approximate actual colours. Illustrated optional equipment is available at extra charge. Availability, technical features and equipment provided on our vehicles can vary by model. For precise information on the equipment provided on our vehicles, please contact your local Vauxhall Retailer.

