LCV RANGE

Price and Specification Guide | 12 June 2020 | Model Year 2020/2021







CONTENTS To find the information you want use the links below to navigate around the guide:

NEW COMBO CARGO

Range Highlights >

Models >

Prices, Weights, Fuel Economy and Emissions >

Features/Options >

Exterior Colours >

Wheels and Tyres >

Specifications >

Dimensions >

NEW VIVARO

Range Highlights >

Models >

Prices, Weights, Fuel Economy and Emissions >

Features/Options >

Exterior Colours >

Wheels and Tyres >

Specifications >

Dimensions >

NEW MOVANO

Range Highlights >

Prices, Weights, Fuel Economy and Emissions >

Features/Options >

Exterior Colours >

Wheels and Tyres >

Specifications >

Dimensions >

GLOSSARY OF TERMS >

FURTHER INFORMATION >



NEW COMBO CARGO RANGE HIGHLIGHTS



VX COMV 29785.ps

OTR from £18,483.33*

Standard features include:

Infotainment:

EDITION

- AM/FM/DAB digital radio, Bluetooth[®] audio streaming, Bluetooth[®] mobile phone portal, USB audio connection with 3.5-inch display
- Vauxhall Connect

Interior convenience/styling:

• Steering column adjustable for reach and rake

Exterior convenience/styling:

- Electrically adjustable/heated door mirrors
- Electrically operated front windows
- Nearside sliding side-access door L1 models
- Nearside and offside sliding side-access doors – L2 models
- Twin solid rear doors
- Emergency tyre inflation kit
- Side-protection mouldings

Safety/security:

- Driver's airbag
- Anti-lock braking system
- Hill start assist
- Full-height steel bulkhead
- Daytime running lights
- Automatic lighting control
- Remote control central deadlocking
- Keyless entry and start standard on automatic models
- Engine deadlock immobiliser
- Electronically protected audio equipment



**For specific warranty details see Combo 4x4 prices page.



VX_COMV_28911.psc

SPORTIVE OTR from £19,833.33*

Features over Edition:

Interior convenience/styling:

- Steering wheel mounted audio controls
- Air conditioning
- Driver's top-lidded glovebox
- Height-adjustable driver's seat
- Four-way adjustable passenger's seat
- Driver's seat with manual lumbar adjustment
- Electronic cruise control

Exterior convenience/styling:

- Rear parking distance sensors
- Body-colour front and rear bumpers
- Metallic paint
- 16-inch steel wheels with 185/65 R16 tyres with full-diameter wheel trims

Security:

• Remote control security alarm system

Crew Van (Edition and Sportive) models additionally feature:

- Two-position moveable ladder frame bulkhead
- Three-seat second-row bench
- Lap and diagonal inertia-reel seatbelts
- Nearside and offside sliding side-access doors

4x4 (Edition and Sportive) models** additionally feature:

- Selectable 4x4 drive system with viscous-coupling
- ECO front-wheel drive mode
- Increased ground clearance 185mm
- Underbody protection for engine, gearbox and fuel tank



LE NAV

OTR from £21,558.33*

Features over Sportive:

Infotainment:

Navi IntelliLink

- 8-inch colour touchscreen
- Satellite navigation system

Exterior convenience/styling:

- Body-colour side-protection mouldings
- Body-colour door handles
- Body-colour sliding side-access door rail cover
- Front fog lights
- Protective front skid plate
- 16-inch alloy wheels with 205/60 R16 tyres



L1 PANEL VAN ON-THE-ROAD PRICES

	OTR RRP	CO ₂	Insurance
EURO 6D (6.3)	exc. VAT	(g/km)	Group
Petrol			
2000 1.2 (110PS) Turbo Start/Stop	£18,533.33	123	tba
EURO 6D TEMP (6.2)			
Diesel			
2000 1.5 (75PS) Turbo D Start/Stop	£18,483.33	109	30A
2000 1.5 (100PS) Turbo D Start/Stop	£19,008.33	107	30A
2000 1.5 (130PS) Turbo D Start/Stop	£19,658.33	117	31A
2000 1.5 (130PS) Turbo D Start/Stop automatic	£21,608.33	114	32A
2300 1.5 (75PS) Turbo D Start/Stop	£18,833.33	109	30A
2300 1.5 (100PS) Turbo D Start/Stop	£19,358.33	108	30A
2300 1.5 (130PS) Turbo D Start/Stop	£20,008.33	117	31A
2300 1.5 (130PS) Turbo D Start/Stop automatic	£21,958.33	114	32A
2300 1.5 (130PS) Turbo D Start/Stop 4x4**	£36,163.33	144	tba
L2 PANEL VAN ON-THE-ROAD PRICES			
EURO 6D TEMP (6.2)			
Diesel			
2300 1.5 (100PS) Turbo D Start/Stop	£20,558.33	108	30A
2300 1.5 (130PS) Turbo D Start/Stop automatic	£23,158.33	114	30A
2300 1.5 (130PS) Turbo D Start/Stop 4x4**	£37,363.33	144	tba

Please note: On-the-road recommended retail prices (RRP) include number plates and delivery to Retailer of £583.33, 12 months' Vehicle Excise Duty (£265.00) and new vehicle first registration fee of £55.00. Excludes fuel and insurance.







FEATURES

Infotainment:

- AM/FM/DAB digital radio
- Bluetooth[®] audio streaming
- Bluetooth[®] mobile phone portal
- USB audio connection
- Four speakers
- Vauxhall Connect

Interior convenience/styling:

- Steering column adjustable for reach and rake
- Full-width overhead storage shelf
- Four-way adjustable driver's seat
- Front passenger's seat with underseat storage

Exterior convenience/styling:

- Electrically adjustable/heated door mirrors
- Electrically operated front windows with one-touch facility
- Nearside sliding side-access door
- Twin solid rear doors
- Emergency tyre inflation kit
- Side-protection mouldings
- 15-inch steel wheels with 195/65 R15 tyres with centre caps (2000 models)
- 16-inch steel wheels with 205/60 R16 tyres with centre caps (2300 models)

Safety/security:

- Driver's airbag
- Height-adjustable front lap and diagonal inertia-reel seatbelts
- Electronic stability programme with traction control
- Anti-lock braking system
- Full-height steel bulkhead
- Hill start assist
- Daytime running lights
- Remote control central deadlocking
- Keyless entry and start standard on automatic models
- Engine deadlock immobiliser
- Electronically protected audio equipment

SPORTIVE



L1 PANEL VAN ON-THE-ROAD PRICES			
	OTR RRP	CO ₂	Insurance
EURO 6D (6.3)	exc. VAT	(g/km)	Group
Petrol			
2000 1.2 (110PS) Turbo Start/Stop	£19,883.33	121	tba
EURO 6D TEMP (6.2)			
Diesel			
2000 1.5 (75PS) Turbo D Start/Stop	£19,833.33	109	tba
2000 1.5 (100PS) Turbo D Start/Stop	£20,358.33	106	30E
2000 1.5 (130PS) Turbo D Start/Stop	£21,008.33	117	30E
2000 1.5 (130PS) Turbo D Start/Stop automatic	£22,908.33	114	30E
2300 1.5 (100PS) Turbo D Start/Stop	£20,708.33	108	28E
2300 1.5 (130PS) Turbo D Start/Stop 4x4**	£37,513.33	144	tba
L2 PANEL VAN ON-THE-ROAD PRICES			
EURO 6D TEMP (6.2)			
Diesel			
2300 1.5 (100PS) Turbo D Start/Stop	£21,908.33	108	29A

Please note: On-the-road recommended retail prices (RRP) include number plates and delivery to Retailer of £583.33, 12 months' Vehicle Excise Duty (£265.00) and new vehicle first registration fee of £55.00. Excludes fuel and insurance.





V__COMV_28952.tif

FEATURES

Infotainment:

- AM/FM/DAB digital radio
- Bluetooth[®] audio streaming
- Bluetooth[®] mobile phone portal
- USB audio connection
- Four speakers
- Vauxhall Connect

Interior convenience/styling:

- Air conditioning
- Driver's top-lidded glovebox
- Six-way adjustable driver's seat with manual lumbar adjustment and armrest
- Four-way adjustable front passenger's seat
- Full-width overhead storage shelf
- Electronic cruise control
- Steering wheel mounted audio controls
- Steering column adjustable for reach and rake

Exterior convenience/styling:

- Electrically adjustable/heated door mirrors
- Electrically operated front windows with one-touch facility
- Nearside sliding side-access door
- Rear parking distance sensors
- Body-colour front and rear bumpers
- Twin solid rear doors Metallic paint
- 16-inch steel wheels with 185/65 R16 tyres with full-diameter wheel trims
- Emergency tyre inflation kit

Safety/security:

- Driver's airbag
- Height-adjustable front lap and diagonal inertia-reel seatbelts
- Electronic stability programme with traction control
- Anti-lock braking system
- Full-height steel bulkhead Hill start assist
- Daytime running lights
- Remote control central deadlocking
- Remote control security alarm system
- Keyless entry and start standard on automatic models
- Engine deadlock immobiliser
- Electronically protected audio equipment



LIMITED EDITION NAV



VX_COMV_28954.psd

L1 PANEL VAN ON-THE-ROAD PRICES			
EURO 6D TEMP (6.2)	OTR RRP exc. VAT	CO₂ (g/km)	Insurance Group
Diesel			
2000 1.5 (100PS) Turbo D Start/Stop	£21,558.33	106	29A
2000 1.5 (130PS) Turbo D Start/Stop	£22,208.33	117	tba
2300 1.5 (100PS) Turbo D Start/Stop	£21,908.33	108	30A
L2 PANEL VAN ON-THE-ROAD PRICES			
EURO 6D TEMP (6.2)			
Diesel			
2300 1.5 (100PS) Turbo D Start/Stop	£23,108.33	108	30A

Please note: On-the-road recommended retail prices (RRP) include number plates and delivery to Retailer of £583.33, 12 months' Vehicle Excise Duty (£265.00) and new vehicle first registration fee of £55.00. Excludes fuel and insurance.



FEATURES

Infotainment:

- Navi IntelliLink system
- Fully integrated European sat nav system
- 8-inch colour touchscreen
- Voice control
- AM/FM/DAB digital radio
- Bluetooth[®] audio streaming
- Bluetooth[®] mobile phone portal
- USB audio connection
- Second USB charging connection
- Four speakers
- Vauxhall Connect

Interior convenience/styling:

- Air conditioning
- Driver's top-lidded glovebox
- Six-way adjustable driver's seat with manual lumbar adjustment and armrest
- Four-way adjustable front passenger's seat
- Full-width overhead storage shelf
- Electronic cruise control
- Steering wheel mounted audio controls
- Steering column adjustable for reach and rake

Exterior convenience/styling:

- Electrically adjustable/heated door mirrors
- Electrically operated front windows with one-touch facility
- Nearside sliding side-access door
- Rear parking distance sensors
- Body-colour door mirrors
- Body-colour side-protection mouldings
- Body-colour door handles
- Body-colour sliding side-access door rail cover
- Body-colour front and rear bumpers
- Front fog lights
- Protective front skid plate
- Twin solid rear doors Metallic paint
- 16-inch alloy wheels with 205/60 R16 tyres

Safety/security:


- Driver's airbag
- Height-adjustable front lap and diagonal inertia-reel seatbelts
- Electronic stability programme with traction control
- Anti-lock braking system
- Full-height steel bulkhead Hill start assist
- Daytime running lights
- Remote control central deadlocking
- Remote control security alarm system
- Engine deadlock immobiliser
- Electronically protected audio equipment



L2 CREW VAN EDITION ON-THE-RC	DAD PRICES		
	OTR RRP	CO ₂	Insurance
EURO 6D TEMP (6.2)	exc. VAT	(g/km)	Group
Diesel			
2300 1.5 (100PS) Turbo D Start/Stop	£21,558.33	111	tba
L2 CREW VAN SPORTIVE ON-THE-F	ROAD PRICES		
EURO 6D TEMP (6.2)			
Diesel			
2300 1.5 (100PS) Turbo D Start/Stop	£22,908.33	111	tba

Please note: On-the-road recommended retail prices (RRP) include number plates and delivery to Retailer of £583.33, 12 months' Vehicle Excise Duty (£265.00) and new vehicle first registration fee of £55.00. Excludes fuel and insurance.

The Combo Crew Van is classified as a Commercial Vehicle (Category N). It is not pre-approved for VAT reclaimable status and it is advisable that customers consult their local HMRC Office or visit www.hmrc.gov.uk for further details



- USB audio connection
- Four speakers
- Vauxhall Connect

Interior convenience/styling:

- Steering column adjustable for reach and rake
- Full-width overhead storage shelf
- Four-way adjustable driver's seat
- Four-way adjustable, folding front passenger's seat
- Three-seat second-row bench
- Vinyl load floor covering

Exterior convenience/styling:

- Electrically adjustable/heated door mirrors
- Electrically operated front windows with one-touch facility
- Nearside and offside sliding side-access doors
- Twin solid rear doors Emergency tyre inflation kit
- Side-protection mouldings
- 16-inch steel wheels with 205/60 R16 tyres with centre caps

Safety/security:

- Driver's airbag
- Height-adjustable front lap and diagonal inertia-reel seatbelts

- Hill start assist Daytime running lights
- Remote control central deadlocking
- Engine deadlock immobiliser
- Electronically protected audio equipment

SPORTIVE MODELS ADDITIONALLY FEATURE

Security:

• Remote control security alarm system

Interior convenience/styling:

- Steering wheel mounted audio controls
- Air conditioning
- Driver's top-lidded glovebox
- Height-adjustable driver's seat
- Manual lumbar adjustment
- Electronic cruise control

Exterior convenience/styling:

- Rear parking distance sensors
- Body-colour front and rear bumpers
- Metallic paint
- 16-inch steel wheels with 205/60 R16 tyres with full-diameter wheel trims

NEW COMBO CARGO PANEL VAN PRICES/WEIGHTS

		Plated weights (kg)										
	Pack Code	Minimum Mass (kg)*	Maximum indicative payload (kg)*	Gross Vehicle Weights (GVW) (kg)	Front axle	Rear axle	Towing weights (kg) Braked	Plated Gross Combination Weights (GCW) (kg)	Price (£) exc. VAT	On-the-road RRI (£) exc. VAT		
L1 EDITION PANEL VAN EURO 6D (6.3)												
2000 1.2 (110PS) Start/Stop	DF05 EQ6B	1209	731	1940	1110	1075	1200	3140	17,630.00	18,533.33		
L1 EDITION PANEL VAN EURO 6D TEMP (6.2)												
2000 1.5 (75PS) Turbo D Start/Stop	DF05 HG5B	1320	650	1970	1110	1075	1230	3200	17,580.00	18,483.33		
2000 1.5 (100PS) Turbo D Start/Stop	DF05 HE5B	1320	665	1985	1200	1075	1350	3335	18,105.00	19,008.33		
2000 1.5 (130PS) Turbo D Start/Stop	DF05 HG6B	1362	658	2020	1110	1075	1500	3520	18,755.00	19,658.33		
2000 1.5 (130PS) Turbo D Start/Stop automatic	DF05 HD8B	1376	654	2030	1200	1075	1350	3380	20,705.00	21,608.33		
2300 1.5 (75PS) Turbo D Start/Stop	DF05 HG5C	1320	1000	2320	1200	1400	880	3200	17,930.00	18,833.33		
2300 1.5 (100PS) Turbo D Start/Stop	DF05 HE5C	1347	998	2345	1200	1400	1000	3345	18,455.00	19,358.33		
2300 1.5 (130PS) Turbo D Start/Stop	DF05 HG6C	1368	1002	2370	1200	1400	1200	3570	19,105.00	20,008.33		
2300 1.5 (130PS) Turbo D Start/Stop automatic	DF05 HD8D	1380	1000	2380	1200	1400	1000	3380	21,055.00	21,958.33		
	-											

Please note: On-the-road recommended retail prices (RRP) include number plates and delivery to Retailer of £583.33, 12 months' Vehicle Excise Duty (£265.00) and new vehicle first registration fee of £55.00. Excludes fuel and insurance. All Combo Vans include BlueInjection. Vehicles with BlueInjection technology will need regular AdBlue® top-ups also between servicing requirements. An indicator integrated into the on-board computer will warn you when you need to top up. More information under www.vauxhall.co.uk/adblue. In accordance with regulations R (EC) No. 715/2007 and R (EC) No. 692/2008 (in the versions respectively applicable). Gross plated weights (including axle weights) quoted on the vehicle plate are to UK plated weight specification and must never be exceeded. Unbraked towing weight 600kg – all models. *Minimum Mass for standard vehicles include coolant, oil and 90% full fuel tank. They will vary according to the vehicle specification (including trim, options and accessories) with a corresponding variation in payload.

NEW COMBO CARGO PANEL VAN PRICES/WEIGHTS

					Plated weights (kg)					
	Pack Code	Minimum Mass (kg)*	Maximum indicative payload (kg)*	Gross Vehicle Weights (GVW) (kg)	Front axle	Rear axle	Towing weights (kg) Braked	Plated Gross Combination Weights (GCW) (kg)	Price (£) exc. VAT	On-the-road RRI (£) exc. VAT
L1 SPORTIVE PANEL VAN EURO 6D (6.3)										
2000 1.2 (110PS) Start/Stop	DL05 EQ6S	1209	731	1940	1110	1075	1200	3140	18,980.00	19,883.33
L1 SPORTIVE PANEL VAN EURO 6D TEMP (6.2)										
2000 1.5 (75PS) Turbo D Start/Stop	DL05 HG5S	1320	650	1970	1110	1075	1230	3200	18,930.00	19,833.33
2000 1.5 (100PS) Turbo D Start/Stop	DL05 HE5S	1320	665	1985	1200	1075	1350	3335	19,455.00	20,358.33
2000 1.5 (130PS) Turbo D Start/Stop	DL05 HG6S	1362	658	2020	1110	1075	1500	3520	20,105.00	21,008.33
2000 1.5 (130PS) Turbo D Start/Stop automatic	DL05 HD8S	1376	654	2030	1200	1075	1350	3380	22,005.00	22,908.33
2300 1.5 (100PS) Turbo D Start/Stop	DL05 HE5T	1347	998	2345	1200	1400	1000	3345	19,805.00	20,708.33
L1 LIMITED EDITION NAV PANEL VAN EURO 6D	TEMP (6.2)									
2000 1.5 (100PS) Turbo D Start/Stop	DL05 HE5L	1320	665	1985	1200	1075	1350	3335	20,655.00	21,558.33
2000 1.5 (130PS) Turbo D Start/Stop	DL05 HG6L	1362	658	2020	1110	1075	1500	3520	21,305.00	22,208.33
2300 1.5 (100PS) Turbo D Start/Stop	DL05 HE5J	1347	998	2345	1200	1400	1000	3345	21,005.00	21,908.33

Please note: On-the-road recommended retail prices (RRP) include number plates and delivery to Retailer of £583.33, 12 months' Vehicle Excise Duty (£265.00) and new vehicle first registration fee of £55.00. Excludes fuel and insurance. All Combo Vans include BlueInjection. Vehicles with BlueInjection technology will need regular AdBlue[®] top-ups also between servicing requirements. An indicator integrated into the on-board computer will warn you when you need to top up. More information under www.vauxhall.co.uk/adblue. In accordance with regulations R (EC) No. 715/2007 and R (EC) No. 692/2008 (in the versions respectively applicable). Gross plated weights (including axle weights) quoted on the vehicle plate are to UK plated weight specification and must never be exceeded. Unbraked towing weight 600kg – all models. *Minimum Mass for standard vehicles include coolant, oil and 90% full fuel tank. They will vary according to the vehicle specification (including trim, options and accessories) with a corresponding variation in payload.

NEW COMBO CARGO PANEL VAN PRICES/WEIGHTS

					Plated weights (kg)					
	Pack Code	Minimum Mass (kg)*	Maximum indicative payload (kg)*	Gross Vehicle Weights (GVW) (kg)	Front axle	Rear axle	Towing weights (kg) Braked	Plated Gross Combination Weights (GCW) (kg)	Price (£) exc. VAT	On-the-road RRI (£) exc. VAT
L2 EDITION PANEL VAN EURO 6D TEMP (6.2)										
2300 1.5 (100PS) Turbo D Start/Stop	DF05 HE5D	1402	953	2355	1200	1400	1000	3355	19,655.00	20,558.33
2300 1.5 (130PS) Turbo D Start/Stop automatic	DF05 HD8F	1430	950	2380	1200	1400	1000	3380	22,255.00	23,158.33
L2 SPORTIVE PANEL VAN EURO 6D TEMP (6.2)										
2300 1.5 (100PS) Turbo D Start/Stop	DL05 HE5U	1402	953	2355	1200	1400	1000	3355	21,005.00	21,908.33
L2 LIMITED EDITION NAV PANEL VAN EURO 6	D TEMP (6.2)									
2300 1.5 (100PS) Turbo D Start/Stop	DL05 HE5K	1402	953	2355	1200	1400	1000	3355	22,205.00	23,108.33
	•									

Please note: On-the-road recommended retail prices (RRP) include number plates and delivery to Retailer of £583.33, 12 months' Vehicle Excise Duty (£265.00) and new vehicle first registration fee of £55.00. Excludes fuel and insurance. All Combo Vans include BlueInjection. Vehicles with BlueInjection technology will need regular AdBlue[®] top-ups also between servicing requirements. An indicator integrated into the on-board computer will warn you when you need to top up. More information under www.vauxhall.co.uk/adblue. In accordance with regulations R (EC) No. 715/2007 and R (EC) No. 692/2008 (in the versions respectively applicable). Gross plated weights (including axle weights) quoted on the vehicle plate are to UK plated weight specification and must never be exceeded. Unbraked towing weight 600kg – all models. *Minimum Mass for standard vehicles include coolant, oil and 90% full fuel tank. They will vary according to the vehicle specification (including trim, options and accessories) with a corresponding variation in payload.

NEW COMBO CARGO CREW VAN PRICES/WEIGHTS

		Plated weights (kg)										
	Pack Code	Minimum Mass (kg)*	Maximum indicative payload (kg)*	Gross Vehicle Weights (GVW) (kg)	Front axle	Rear axle	Towing weights (kg) Braked	Plated Gross Combination Weights (GCW) (kg)	Price (£) exc. VAT	On-the-road RRI (£) exc. VAT		
L2 EDITION CREW VAN EURO 6D TEMP (6.2)												
2300 1.5 (100PS) Turbo D Start/Stop	DMC5 HE5D	1475	900	2375	1200	1400	1050	3425	20,655.00	21,558.33		
L2 SPORTIVE CREW VAN EURO 6D TEMP (6.2	2)											
2300 1.5 (100PS) Turbo D Start/Stop	DMC5 HE5S	1475	900	2375	1200	1400	1050	3425	22,005.00	22,908.33		

Please note: On-the-road recommended retail prices (RRP) include number plates and delivery to Retailer of £58.3.3, 12 months' Vehicle Excise Duty (£265.00) and new vehicle first registration fee of £55.00. Excludes fuel and insurance. The Combo Crew Van is classified as a Commercial Vehicle (Category N). It is not pre-approved for VAT reclaimable status and it is advisable that customers consult their local HMRC Office or visit www.hmrc.gov.uk for further details. All Combo Vans include BlueInjection. Vehicles with BlueInjection technology will need regular AdBlue® top-ups also between servicing requirements. An indicator integrated into the on-board computer will warn you when you need to top up. More information under www.vauxhall.co.uk/adblue. In accordance with regulations R (EC) No. 715/2007 and R (EC) No. 692/2008 (in the versions respectively applicable). Gross plated weights (including axle weights) quoted on the vehicle plate are to UK plated weight specification and must never be exceeded. Unbraked towing weight 600kg – all models. *Minimum Mass for standard vehicles include coolant, oil and 90% full fuel tank. They will vary according to the vehicle specification (including trim, options and accessories) with a corresponding variation in payload.

NEW COMBO CARGO 4X4 PRICES/WEIGHTS

					Plated weights (kg)					
	Pack Code	Minimum Mass (kg)*	Maximum indicative payload (kg)*	Gross Vehicle Weights (GVW) (kg)	Front axle	Rear axle	Towing weights (kg) Braked	Plated Gross Combination Weights (GCW) (kg)	Price (£) exc. VAT	On-the-road RRI (£) exc. VAT
L1 EDITION PANEL VAN EURO 6D TEMP (6.2)										
2300 1.5 (130PS) Turbo D Start/Stop 4x4	DF05 HG6X	1478	892	2370	1200	1400	1200	3570	35,260.00	36,163.33
L1 SPORTIVE PANEL VAN EURO 6D TEMP (6.2)										
2300 1.5 (130PS) Turbo D Start/Stop 4x4	DL05 HG6X	1478	892	2370	1200	1400	1200	3570	36,610.00	37,513.33
L2 EDITION PANEL VAN EURO 6D TEMP (6.2)										
2300 1.5 (130PS) Turbo D Start/Stop 4x4	DF05 HG6Z	1532	848	2380	1200	1400	1200	3580	36,460.00	37,363.33

Combo 4x4 Combo 4x4 is an approved 3rd party conversion that is included in this guide for ease of ordering:
 Converter warranty is 3 years/60k miles and is equivalent to base vehicle
 Oil servicing transfer box/rear axle 16k miles or 2 years
For Aftersales/Warranty information Contact: assistance@dangel.com or +33 3 89 38 98 89

Please note: On-the-road recommended retail prices (RRP) include number plates and delivery to Retailer of £583.33, 12 months' Vehicle Excise Duty (£265.00) and new vehicle first registration fee of £55.00. Excludes fuel and insurance. All Combo Vans include BlueInjection. Vehicles with BlueInjection technology will need regular AdBlue[®] top-ups also between servicing requirements. An indicator integrated into the on-board computer will warn you when you need to top up. More information under www.vauxhall.co.uk/adblue. In accordance with regulations R (EC) No. 715/2007 and R (EC) No. 692/2008 (in the versions respectively applicable). Gross plated weights (including axle weights) quoted on the vehicle plate are to UK plated weight specification and must never be exceeded. Unbraked towing weight 600kg – all models. *Minimum Mass for standard vehicles include coolant, oil and 90% full fuel tank. They will vary according to the vehicle specification (including trim, options and accessories) with a corresponding variation in payload.

NEW COMBO CARGO FUEL ECONOMY/EMISSIONS

	NEDC F	uel economy mpg (litres	s/100km)#		WLTP Fuel econom			
					Combined	Combined	CO ₂ (g/km)##
	Urban	Extra-urban	Combined	CO₂ (g/km) [#]		High	High	Low
L1 EDITION PANEL VAN EURO 6D (6.3)					·			
2000 1.2 (110PS) Turbo Start/Stop	44.8 (6.3)	57.6 (4.9)	52.3 (5.4)	123	44.0 (6.4)	51.0 (5.5)	160	145
L1 EDITION PANEL VAN EURO 6D TEMP (6.2)								
2000 1.5 (75PS) Turbo D Start/Stop	62.7 (4.5)	72.4 (3.9)	68.8 (4.1)	109	53.3 (5.3)	49.5 (5.7)	150	139
2000 1.5 (100PS) Turbo D Start/Stop	65.6 (4.3)	72.4 (3.9)	68.8 (4.1)	107	46.3 (6.1)	54.3 (5.2)	160	137
2000 1.5 (130PS) Turbo D Start/Stop	55.3 (5.1)	70.6 (4.0)	64.2 (4.4)	117	44.1 (6.4)	50.4 (5.6)	168	146
2000 1.5 (130PS) Turbo D Start/Stop automatic	61.4 (4.6)	68.6 (4.1)	65.6 (4.3)	114	42.8 (6.6)	48.7 (5.8)	173	152
2300 1.5 (75PS) Turbo D Start/Stop	62.7 (4.5)	72.4 (3.9)	68.8 (4.1)	109	53.3 (5.3)	49.5 (5.7)	150	139
2300 1.5 (100PS) Turbo D Start/Stop	64.2 (4.4)	72.4 (3.9)	68.8 (4.1)	108	46.3 (6.1)	54.3 (5.2)	160	137
2300 1.5 (130PS) Turbo D Start/Stop	55.3 (5.1)	70.6 (4.0)	64.2 (4.4)	117	44.1 (6.4)	50.4 (5.6)	168	146
2300 1.5 (130PS) Turbo D Start/Stop automatic	61.4 (4.6)	68.8 (4.1)	65.6 (4.3)	114	42.8 (6.6)	48.7 (5.8)	173	152
2300 1.5 (130PS) Turbo D Start/Stop 4x4	46.6 (6.1)	55.2 (5.1)	51.7 (5.5)	144	tba	41.3 (6.8)	179	tba
L1 SPORTIVE PANEL VAN EURO 6D (6.3)								-
2000 1.2 (110PS) Turbo Start/Stop	45.5 (6.2)	58.5 (4.8)	53.3 (5.3)	121	44.0 (6.4)	51.0 (5.5)	160	145
L1 SPORTIVE PANEL VAN EURO 6D TEMP (6.2)								
2000 1.5 (75PS) Turbo D Start/Stop	62.7 (4.5)	72.4 (3.9)	68.8 (4.1)	109	53.3 (5.3)	49.5 (5.7)	150	139
2000 1.5 (100PS) Turbo D Start/Stop	65.6 (4.3)	74.3 (3.8)	70.6 (4.0)	106	46.3 (6.1)	54.3 (5.2)	160	137
2000 1.5 (130PS) Turbo D Start/Stop	55.3 (5.1)	70.6 (4.0)	64.2 (4.4)	117	44.1 (6.4)	50.4 (5.6)	168	146
2000 1.5 (130PS) Turbo D Start/Stop automatic	61.4 (4.6)	68.6 (4.1)	65.6 (4.3)	114	42.8 (6.6)	48.7 (5.8)	173	152
2300 1.5 (100PS) Turbo D Start/Stop	64.2 (4.4)	72.4 (3.9)	68.8 (4.1)	108	46.3 (6.1)	54.3 (5.2)	160	137
2300 1.5 (130PS) Turbo D Start/Stop 4x4	46.6 (6.1)	55.2 (5.1)	51.7 (5.5)	144	tba	41.3 (6.8)	179	tba

For fuel economy and CO₂ two sets of data are provided. All engines are validated to emissions standard Euro 6D Temp (6.2) which uses the newer WLTP cycle. This cycle is intended to be a closer representation to economy achieved in the real world and is included for this transparency. NEDC figures are not from the older cycle but in fact are a derived back-correlation calculation from the WLTP test data. Some systems and protocols such as the 2020 CO₂ target will use this figure, and hence it is included for this, and also to enable comparison to outgoing models.

[#]Fuel consumption and CO₂ emission data are determined using the Worldwide harmonised Light vehicles Test Procedure (WLTP), and the relevant values are translated back to allow the comparability into NEDC, according to regulations R (EC) No. 715/2007, R (EU) No. 2017/1153 and R (EU) No. 2017/1151. The values do not take into account in particular use and driving conditions, equipment or options and may vary depending on the format of tyres. For more information on official fuel consumption and CO₂ emission values, please read the guidelines at http://vanfueldata.dft.gov.uk/

^{##}Fuel consumption and CO₂ emission data are determined according to the WLTP test cycle. Full data relating to WLTP test cycles can be found at: www.vauxhall.co.uk/wltp

NEW COMBO CARGO FUEL ECONOMY/EMISSIONS

	NEDC F	uel economy mpg (litres	s/100km)#		WLTP Fuel econom	y mpg (litres/100km) ^{##}	:	
					Combined	Combined		g/km)##
	Urban	Extra-urban	Combined	CO₂ (g/km) [#]		High	High	Low
L1 LIMITED EDITION NAV PANEL VAN EURO 6D TEMP (6.2)							
2000 1.5 (100PS) Turbo D Start/Stop	65.5 (4.3)	74.3 (3.8)	70.6 (4.0)	106	46.3 (6.1)	54.3 (5.2)	160	137
2000 1.5 (130PS) Turbo D Start/Stop	55.3 (5.1)	70.6 (4.0)	64.2 (4.4)	117	44.1 (6.4)	50.4 (5.6)	168	146
2300 1.5 (100PS) Turbo D Start/Stop	64.2 (4.4)	72.4 (3.9)	68.8 (4.1)	108	46.3 (6.1)	54.3 (5.2)	160	137
L2 EDITION PANEL VAN EURO 6D TEMP (6.2)								
2300 1.5 (100PS) Turbo D Start/Stop	64.2 (4.4)	72.4 (3.9)	68.8 (4.1)	108	46.3 (6.1)	54.3 (5.2)	160	137
2300 1.5 (130PS) Turbo D Start/Stop automatic	61.4 (4.6)	68.6 (4.1)	65.6 (4.3)	114	42.8 (6.6)	48.7 (5.8)	173	152
2300 1.5 (130PS) Turbo D Start/Stop 4x4	46.6 (6.1)	55.2 (5.1)	51.7 (5.5)	144	tba	41.3 (6.8)	179	tba
L2 SPORTIVE PANEL VAN EURO 6D TEMP (6.2)								
2300 1.5 (100PS) Turbo D Start/Stop	64.2 (4.4)	72.4 (3.9)	68.8 (4.1)	108	46.3 (6.1)	54.3 (5.2)	160	137
L2 LIMITED EDITION NAV PANEL VAN EURO 6D TEMP ((6.2)							
2300 1.5 (100PS) Turbo D Start/Stop	64.2 (4.4)	72.4 (3.9)	68.8 (4.1)	108	46.3 (6.1)	54.3 (5.2)	160	137
L2 EDITION CREW VAN EURO 6D TEMP (6.2)								
2300 1.5 (100PS) Turbo D Start/Stop	62.7 (4.5)	70.6 (4.0)	67.2 (4.2)	111	46.3 (6.1)	54.3 (5.2)	160	137
L2 SPORTIVE CREW VAN EURO 6D TEMP (6.2)								
2300 1.5 (100PS) Turbo D Start/Stop	62.7 (4.5)	70.6 (4.0)	67.2 (4.2)	111	46.3 (6.1)	54.3 (5.2)	160	137

For fuel economy and CO₂ two sets of data are provided. All engines are validated to emissions standard Euro 6D Temp (6.2) which uses the newer WLTP cycle. This cycle is intended to be a closer representation to economy achieved in the real world and is included for this transparency. NEDC figures are not from the older cycle but in fact are a derived back-correlation calculation from the WLTP test data. Some systems and protocols such as the 2020 CO₂ target will use this figure, and hence it is included for this, and also to enable comparison to outgoing models.

[#]Fuel consumption and CO₂ emission data are determined using the Worldwide harmonised Light vehicles Test Procedure (WLTP), and the relevant values are translated back to allow the comparability into NEDC, according to regulations R (EC) No. 715/2007, R (EU) No. 2017/1153 and R (EU) No. 2017/1151. The values do not take into account in particular use and driving conditions, equipment or options and may vary depending on the format of tyres. For more information on official fuel consumption and CO₂ emission values, please read the guidelines at http://vanfueldata.dft.gov.uk/

^{##}Fuel consumption and CO₂ emission data are determined according to the WLTP test cycle. Full data relating to WLTP test cycles can be found at: www.vauxhall.co.uk/wltp

DRIVER ASSISTANCE

Mechanical parking brake

• Floor-mounted handbrake lever

Electronic cruise control with speed limiter

Adaptive Cruise Control with speed limiter and intelligent speed adaptation

- Diesel manual models. Only available in conjunction with Winter and Safety Pack

Parking sensors

Rear parking distance sensors
 Audible warning

Parking Pack


Intelligent ultrasonic sensors form part of the solution for today's crowded roads and car parks. Delive protecting you on the open road

- Only available in conjunction with solid rear doors and Multimedia/Multimedia Navi Pro. Not available
- Front and rear parking distance sensors
- Surround rear vision
- Electrically adjustable/heated/power-folding door mirrors
- Front fog lights (standard on LE Nav)

Sight and Light Pack

- High beam assist Rain-sensitive windscreen wipers 3.5-inch colour information display Include
- Automatic anti-dazzle rear-view mirror Only available when glazed rear door option is specified Standard on automatic models

	Option code	Edition	Sportive	LE Nav	Price (£) exc. VAT	Price (£ inc. VA
		•	•	•		
	K33	0			150.00	180.00
	K38	0	0	0	250.00	300.00
	UD7	0	•	•	200.00	240.00
ivering exceptional assistance both when parking and able on Crew Van	OLC	Ο	Ο	Ο	666.67	800.00
les driver drowsiness indicator	CWX	0	Ο	0	145.83	175.00



DRIVER ASSISTANCE CONTINUED

Head-up display


- Navigation directions Speedometer Rev counter Set speed of cruise control and speed limiter
- Only available in conjunction with optional audio units. Projects key information onto the windscree the driver's eyes remain on the road at all times. The display is adjustable for height and brightness

Construction Pack with IntelliGrip

Improved protection and grip with engine sump guard/shield and Michelin Latitude Tour Mud and Sr increase grip in difficult conditions without the additional weight of a conventional four-wheel drive s provides improved traction on certain terrain and conditions through a combination of optimised to through the electronic stability programme

- Underride protection 215/65 R16 tyres Increased chassis height (+30mm)
- IntelliGrip: A choice of five selectable modes to suit the driving conditions: ESP on, ESP off, snow, n
- Not available on 4x4 models

	Option code	Edition	Sportive	LE Nav	Price (£) exc. VAT	Price (£ inc. VA
• Forward collision alert en so that	UV6		0	0	300.00	360.00
Snow tyres. IntelliGrip traction control is designed to e system. It's an innovative grip control system that orque distribution and limited wheel spin, managed mud, sand	HMG (includes PS4)	Ο			775.00	930.00



SAFETY

Driver/passenger airbags

- Driver's airbag
- Driver and front passenger's airbag
- Standard on automatic models and when keyless entry and start is specified on LE Nav models.

• Driver and front passenger's side-impact airbags

• Driver and front passenger's side-impact and curtain airbags – Not available on Crew Van.

Seatbelts

- Height-adjustable lap and diagonal inertia-reel front seatbelts Three lap and diagonal inertia-reel re
- Front body-lock diagonal seatbelt pretensioner system Tightens the seatbelt during the early stage
- Drivers and front passenger's lap belt pretensioner system
- Front seatbelt force limiters Reduces potential upper body injuries during a frontal impact.
- Anti-submarining ramps in front seats Help prevent occupants sliding underneath the lap belt durir

Child safety

- Deactivation switch for front passenger's front and side-impact airbags (when specified)
- Permits the safe use of a child seat in the front passenger seat.

Driver/passenger safety

• Energy-absorbing steering column • Side-impact protection beams • Reinforced passenger safety c

Braking and stability

- Electronic stability programme Anti-lock braking system Corner stability control Traction control
- Engine drag torque control Improves directional stability by preventing the driven wheels from lock under the influence of engine braking. • Emergency brake assist • Electronic brakeforce distribution

Tyre pressure

• Deflation detection system

Overload indicator

Prevents risk of overloading. Avoids risk of a fine for exceeding the load limit.

- Not available on 4x4 or Crew Van models.

• = Standard equipment. \bigcirc = Optional at extra cost.

	Option code	Edition	Sportive	LE Nav	Price (£) exc. VAT	Price (£) inc. VAT
		•	•	•		
	AK5	0	0	0	120.00	144.00
	AJ7	0	0	0	390.00	468.00
	AKB	0	0	0	490.00	588.00
rear seatbelts (Crew Van) ges of a frontal impact. ring a collision.		•	•	•		
		•	•	•		
cell • Deformation zones front and rear		•	•	•		
rol • Hill start assist king on slippery surfaces		•	•	•		
	OLO	0	0	0	185.00	222.00
	J89	0	0	0	260.00	312.00



SAFETY CONTINUED

Bulkhead

Full-height steel bulkhead

- Full-height steel bulkhead with window Panel Van.
- Two-position moveable ladder frame bulkhead Crew Van.

Safety Pack

- Standard on automatic models. Requires electronic cruise control or adaptive cruise control with sp Not available on 4x4 models

Front camera system

A range of class-leading driver assistance and safety features are controlled by the front camera syst

Lane keep assist with lane departure warning

If the driver has not actively steered or signalled, the lane departure warning system provides gentle outside of lane markings at speeds above 40mph.

• Warning light in instrument cluster • Audible warning • Facia on/off switch

Speed sign recognition

Detects and then displays speed limits, reducing uncertainty and the risk of speeding.

Driver drowsiness system

The system monitors driving time and driving behaviour to help prevent accidents caused by tiredne

Forward collision alert

The system operates automatically from 3mph and gives an audible warning as well as a visual warnir

Automatic emergency braking with pedestrian detection

The system works automatically in conjunction with forward collision alert, at speeds between 3mph pedestrians. If no avoiding action is taken by the driver, at speeds below 19mph the system automatic braking of 0.9g. At speeds from 19mph to 70mph it brakes automatically to reduce speed by a maxim driver must brake him/herself. The operational speed range of the system depends on the detected target: from 3 to 70mph; pedestrian: from 3 to 37mph). Vauxhall driver assistance systems are intended limitations. The driver remains responsible for the driving task.

• = Standard equipment. O = Optional at extra cost.

	Option code	Edition	Sportive	LE Nav	Price (£) exc. VAT	Price (£) inc. VAT
		•	•	•		
	AX9	0	0	0	175.00	210.00
ess. ing when approaching another vehicle too quickly. h and 70mph, and detects both vehicles and tically slows the vehicle to a full stop with emergency mum of 30mph – to reduce speed even further the d obstacle (mobile target: from 3 to 53mph; fixed ded to support the driver within the system-imminent	B26	Ο	Ο	Ο	570.00	684.00
- ·						



SECURITY

Standard security features

- Electronically protected audio equipment Engine deadlock immobiliser
- Visible Vehicle Identification Number (VIN) Locking wheel bolts for alloy wheels (where fitted)

Remote control central locking

- Operates on all doors and fuel filler flap Deadlocking
- Driver's internal central locking activation switch
- Two folding keys, each with integral remote control function

Remote control security alarm system

- Remote control Operates in conjunction with central locking.
- Bonnet protection Prevents access to the engine bay.
- Visible security LED on facia
- Load area protection Monitors the load compartment preventing access.
- Door protection Monitors the position of all doors.
- Ultrasonic intrusion sensor Power alarm sounder
- Vehicle theft attempt and diagnostic indication Shows in the display any attempt to enter or steal

Keyless entry and start

Standard on automatic models. Only available on LE Nav models when one of the FlexCargo options is

	Option code	Edition	Sportive	LE Nav	Price (£) exc. VAT	Price (£) inc. VAT
		•	•	•		
		•	•	•		
l the vehicle during driver absence.	PS6	0	•	•	150.00	180.00
is specified.	ATH			0	200.00	240.00



DRIVER INFORMATION

Instrumentation

- Speedometer
 Rev counter
- Fuel gauge with low fuel level warning light
- Water temperature gauge with warning light
- Shift-up indication light (manual models only) Indicates when to change gear for optimum fuel ecor

Driver information display

Centrally located in instrument cluster.

• Displays trip computer data • Total mileage • Service-due indicator

Multi-function trip computer

Displayed on driver information display.

- Trip mileage Vehicle range based on remaining fuel
- Average speed
 Average fuel economy
- Instantaneous fuel economy

Central facia display

Format dependent on infotainment unit.

- Audio information Digital clock with automatic RDS time adjustment
- Outside air temperature with ice warning function
- Additional features dependent on infotainment unit See infotainment for details

	Option code	Edition	Sportive	LE Nav	Price (£) exc. VAT	Price (£ inc. VA
onomy.		•	•	•		
		•	•	•		
		•	•	•		
		•	•	•		



SEATING AND COMFORT

Adjustable steering column

• Reach and rake-adjustable steering column

Driver's seat

4-way adjustable.

Reach
 Backrest recline

Driver's seat

6-way adjustable.

Height
 Reach
 Manual lumbar adjustment
 Armrest

Front passenger's seat

4-way adjustable.

Reach
 Backrest recline
 Manual lumbar adjustment

Front passenger's seat

• Fixed • Underseat storage

Front passenger's seat – Crew Van models.

4-way adjustable and foldable.

Reach
 Backrest recline

Second-row – Crew Van models.

- Three-person layout 60/40 split-folding rear seat Fold and tumble facility
- Height-adjustable and removable head restraints

Seat trim

• Mistral Grey with Curitiba fabric seat trim inserts

Option code	Edition	Sportive	LE Nav	Price (£) exc. VAT	Price (£ inc. VA
	•				
XFCF (was AM1)	Ο	•	•	250.00	300.00
	•				
	•	•			
		•			
	•	•	•		



SEATING AND COMFORT CONTINUED

FlexCargo Pack

Panel Van.

- Dual front passengers' fixed bench seat Fold-flat centre seat backrest with table
- Two-way foldable outer seat Load-through bulkhead Electric parking brake
- 'Seatbelt unfastened' audible warning and warning light
- Manual models only. Includes 6-way adjustable driver's seat on Edition models

FlexCargo Glazed Pack

Panel Van.

- Dual front passengers' fixed bench seat Fold-flat centre seat backrest with table
- Two-way foldable outer seat Load-through glazed bulkhead Electric parking brake
- 'Seatbelt unfastened' audible warning and warning light
- Manual models only. Available only when glazed rear door option is specified Includes 6-way adjustable driver's seat on Edition models

Option code	Edition	Sportive	LE Nav	Price (£) exc. VAT	Price (£ inc. VA
AYW	Ο	Ο	0	510.00	612.00
AYV	Ο	Ο	Ο	575.00	690.00



HEATING AND VENTILATION

Cab heating

- Six-speed fan Illuminated controls Four adjustable facia vents
- Windscreen demist vents Side window demist vents

Air conditioning

- Air recirculation facility
- Cabin particulate filter Removes dust, airborne particles and pollen

Electronic climate control including air conditioning

- Dual-zone control allowing different temperature settings for driver and front passenger
- Advanced predictive logic control system using sun sensors
- Partial air recirculation faster warm up/cool down.
- Cabin particulate filter removes dust, airborne particles and pollen
- Automatic air direction and fan speed with manual override LCD temperature display
- Illuminated controls
- Only available when the Sight and Light Pack is specified

Winter Pack

- Heated outer front seats Heated leather-covered steering wheel
- Only available when cruise control and Safety Pack are specified. Not available on automatic or Cre

	Option code	Edition	Sportive	LE Nav	Price (£) exc. VAT	Price (£ inc. VA
		•	•	•		
	C60	0	•	•	600.00	720.00
	CJ2		0	0	200.00	240.00
ew Van models	XIBV		0	0	208.33	250.00



INTERIOR CONVENIENCE AND STORAGE

Mirrors

- Dipping rear-view mirror When glazed bulkhead and rear doors are specified
- Driver's and front passenger's sunvisors Vanity mirror on rear of driver's sunvisor

Front compartments

- Two facia-mounted drinks holders
- Two drinks holders in centre console
- Large open storage pocket behind infotainment screen
- Small open storage compartment behind gear lever
- Two large and two small open door pockets
- Open storage compartment below glovebox
- Full-width overhead storage shelf with ambient lighting

Option code	Edition	Sportive	LE Nav	Price (£) exc. VAT	Price (£ inc. VA ⁻
	•	•	•		
	•	•	•		



LOAD AREA

Load floor covering – Panel Van only.

- Plywood load floor covering
- Vinyl load floor covering Standard on Crew Van models

Illuminated load area

Fixed floor-mounted load restraint lashing eyes – Six.

LED illuminated load area – Panel Van only.

Side access – Unglazed.

• Nearside sliding side-access door – L1 models

• Nearside and offside sliding side-access doors – Standard on L2 and Crew Van models.

Side access – Glazed. Panel Van only.

- Fixed window in nearside sliding side-access door Fixed window in opposite panel
- L1 models

Side access – Glazed. Panel Van only.

Offside sliding side-access door
 Fixed window in nearside sliding side-access door
 Fixed window
 L1 models

Side access – Glazed. Panel Van only.

Fixed window in nearside sliding side-access door
 Fixed window in offside sliding side-access door
 L2 models

Rear access - Unglazed.

• Twin solid rear doors

Rear access - Glazed.

• Twin glazed rear doors – Only available with glazed bulkhead options

	Option code	Edition	Sportive	LE Nav	Price (£) exc. VAT	Price (£) inc. VAT
	CRJ	0	0	0	180.00	216.00
	CRK	0	0	0	60.00	72.00
	8G8	0	0	0	200.00	240.00
		•	•	•		
	CVM	0	0	0	220.00	264.00
	BSB	0	0	0	320.00	384.00
v in offside sliding side-access door	BSA	0	0	0	540.00	648.00
r	BSB	0	0	0	320.00	384.00
		•	•	•		
	J1X	0	0	0	160.00	192.00

INFOTAINMENT

Radio

Onboard features:

• AM/FM stereo radio • DAB Digital radio • RDS with Traffic Programme • 20 watts per channel outpu

Media connections:

• USB connection with iPod control • Bluetooth® A2DP audio streaming (Advanced Audio Distribution

Mobile phone portal:

• Bluetooth[®] connectivity • Handsfree calls via steering wheel controls • Vehicle microphone

Multimedia

Onboard features:

- 8-inch colour touchscreen AM/FM stereo radio with 25 station presets DAB Digital radio RDS w
- 20 watts per channel output Four speakers

Media connections:

• USB connection with iPod control • Bluetooth® A2DP audio streaming (Advanced Audio Distribution

Mobile phone portal:

- Bluetooth[®] connectivity Handsfree calls via steering wheel controls Vehicle microphone
- Phone book access Contacts/last calls/missed calls etc. are mirrored on the display and are easily n (features dependent on mobile phone).

Smartphone interface:

- Apple CarPlay[™]
- Android Auto[™] Smartphone projection that allows operations via voice command, touchscreen and

	Option code	Edition	Sportive	LE Nav	Price (£) exc. VAT	Price (£) inc. VAT
out • Four speakers on Profile)			•			
with Traffic Programme on Profile) navigated using the touchscreen nd buttons to control apps and music playback.	i05	Ο	Ο		300.00	360.00



INFOTAINMENT CONTINUED

Multimedia Navi Pro - Requires electronic cruise control or adaptive cruise control with speed limiter

Onboard features:

- 8-inch colour touchscreen AM/FM stereo radio with 25 station presets DAB Digital radio RDS w
- 20 watts per channel output Four speakers

Navigation features:

- Satellite navigation system 3D street level mapping European coverage Structured or one-box
- Points-of-interest search Eco routing Map updates via USB

Media connections:

• USB connection with iPod control • Bluetooth® A2DP audio streaming (Advanced Audio Distribution

Mobile phone portal:

- Bluetooth[®] connectivity Handsfree calls via steering wheel controls Vehicle microphone
- Phone book access Contacts/last calls/missed calls etc. are mirrored on the display and are easily n (features dependent on mobile phone)

Smartphone interface:

- Apple CarPlay[™]
- Android Auto[™] Smartphone projection that allows operations via voice command, touchscreen and

Steering wheel mounted audio controls

- Standard on automatic Edition models.
- 12-volt electrical accessory socket Centre console.
- 12-volt electrical accessory socket Passenger side.
- USB charging point in glovebox
- USB charging/infotainment points Infotainment unit and rear of centre console

230-volt electrical accessory socket – In lieu of passenger side 12-volt electrical accessory socket.

Wireless charger for mobile devices – Inductive wireless charging facility in lower facia.

Vauxhall Connect

	Option code	Edition	Sportive	LE Nav	Price (£) exc. VAT	Price (£) inc. VAT
r and intelligent speed adaptation.						
with Traffic Programme						
x destination entry						
on Profile)	106	0	0	•	700.00	840.00
navigated using the touchscreen						
nd buttons to control apps and music playback						
			•	•		
		•	•	•		
	KI5	0	0	0	100.00	120.00
	K4C	0	0	0	80.00	96.00

EXTERIOR STYLING AND CONVENIENCE

Body styling

• Nearside sliding side-access door • Twin solid rear doors • Side-protection mouldings

• Body-colour front and rear bumper

Body-colour door mirrors
Body-colour side-protection mouldings
Body-colour door handles
Protective front skid plate
Body-colour sliding side-access door rail cover

Windscreen/windows

- Solar heat-absorbing windscreen Two-speed windscreen wipers with variable intermittent wipe
- Electrically operated front windows with safety autoreverse and one-touch facility Tinted windows

Door mirrors

• Twin electrically adjustable/heated door mirrors • Manually folding door mirrors

Front fog lights

Tow bar pre-installation kit

- Not available on 4x4 models.

Tow bar – Requires Tow bar pre-installation kit.

- Not available on 4x4 models.

Roof rails

4x4 Plus Pack (4x4 models only)

• Rear differential locking • Increased ride height +20 mm (Indicative 205mm ground clearance) • Tyre

	Option code	Edition	Sportive	LE Nav	Price (£) exc. VAT	Price (£ inc. VA
		•	•	•		
				•		
		•	•			
5						
		•	•	•		
	JNK	0	0	0	410.00	492.00
	VTO	0	0	0	210.00	252.00
	E2R	0	0	0	125.00	150.00
res – Mud & Snow (3PMSF) 215/65 R 16	XZSW	0	0		3,166.67	3,800.0



NEW COMBO CARGO EXTERIOR COLOURS



The colours reproduced may vary slightly from the actual paint colour. As a result they should be used as a guide only. Your Vauxhall Retailer has a comprehensive display of our paint samples.

• = Standard equipment. \bigcirc = Optional at extra cost. N/C = No-cost option.

		Edition	Sportive	LE Nav	Price (£) exc. VAT	Price (£) inc. VAT
Jade_G2o.psd	Jade White (G2O)			•		
lue_GBT.psd	Night Blue metallic (GBT)	Ο	N/C	N/C	475.00	570.00



NEW COMBO CARGO WHEELS AND TYRES

15-inch steel spare wheel • 185/65 R 15 tyres • In lieu of emergency tyre inflation

16-inch steel spare wheel • 205/60 R 16 tyres • In lieu of emergency tyre inflation



15-inch steel wheels with centre caps (2000 models)

- 185/65 R 15 tyres
- Emergency tyre inflation kit (in lieu of spare wheel)

16-inch steel wheels with centre caps (2300 models)

- 205/60 R 16 tyres
- Emergency tyre inflation kit (in lieu of spare wheel)



16-inch steel wheels with full-diameter wheel trims (2300 models)

- 205/60 R 16 tyres
- Emergency tyre inflation kit (in lieu of spare wheel)



16-inch alloy wheels

- 205/60 R 16 tyres
- Emergency tyre inflation kit (in lieu of spare wheel)

	Option code	Edition	Sportive	LE Nav	Price (£) exc. VAT	Price (£) inc. VAT
n kit (2000 models)		N/C			No-cost	option
on kit (2300/Sportive/LE Nav models)		N/C	N/C	N/C	No-cost	option
		•				
			•			
	RRZ		0		400.00	480.00



NEW COMBO CARGO 4X4 WHEELS AND TYRES



16-inch steel wheels with centre caps

• 215/65 R 16 worksite tyres

• Emergency tyre inflation kit (in lieu of spare wheel)

• = Standard equipment.

Option code	Edition	Sportive	Price (£) exc. VAT	Price (£ inc. VA1



NEW COMBO CARGO SPECIFICATIONS

Transmission

- Front-wheel drive
- Five-speed manual gearbox 1.5 (75/100PS) Turbo D models
- Six-speed manual gearbox 1.5 (130PS) Turbo D/1.2 (110PS) Turbo models
- Eight-speed automatic transmission available on 1.5 (130PS) Turbo D/1.2 (130PS) Turbo* models

Replacing the traditional lever, the automatic transmission selection-mode dial/drive wheel is an innovative solution that is both elegant and intuitive. By simply twisting the dial, the following modes can be selected:

- Park, for when the vehicle is stationary and the wheels are locked
- Drive, for automatic forward motion
- Neutral, for when the vehicle is stationary, wheels are free
- Reverse, for automatic backward motion

For an extra experience of dynamism, the shift paddles for automatic transmissions are located behind the steering wheel, offering drivers an extra level of control that is highly ergonomic and intuitive. The shift paddles function in the following way:

- To go up a gear, the driver must pull the right lever towards themselves
- To go down a gear, the driver must pull the left lever towards themselves**

Steering

- Speed-sensitive electric power-assisted system
- Turning circle (kerb-to-kerb) -11.0m (36 ft) L1 models, 11.8m (38.7 ft) L2 models

Suspension

Front: Independent. MacPherson struts with gas-pressure dampers and linear-rate coil springs. Anti-roll bar

Rear: Torsion beam with gas-pressure dampers and constant-rate coil springs (variable-rate on 2300 models)

Roof Loads

• New Combo roof load should not exceed 100kg including the weight of the roof rack/carrier

Fuel Tank Capacity

- 61 litres (13.0 gallons) Petrol models*
- 50 litres (10.9 gallons) Diesel models

AdBlue Tank Capacity • 17 Litres (3.7 gallons)

NEW COMBO CARGO PETROL ENGINE

Engine	1.2 (110PS) Turbo Start/Stop
Capacity	1199сс
Maximum power	110PS (81kW) @ 5500rpm
Maximum torque	205Nm (151 lb.ft.) @ 1750rpm
Configuration	3 cylinders, 4 valves per cylinder, double overhead camshafts
Fuel/induction system	Turbocharger. Variable Valve Timing. Direct fuel injection
Emission compliance	Euro 6D (6.3)
Service interval	12,500 miles or 1 year (whichever occurs sooner)

)

NEW COMBO CARGO DIESEL ENGINES

Engine	1.5 (75PS) Turbo D Start/Stop BlueInjection	1.5 (100PS) Turbo D Start/Stop BlueInjection	1.5 (130PS) Turbo D Start/Stop BlueInjection
Capacity	1499cc	1499cc	1499cc
Maximum power	75PS (55kW) @ 3500rpm	100PS (75kW) @ 3500rpm	130PS (96kW)
Maximum torque	230Nm (170 lb.ft.) @ 1750rpm	250Nm (184 lb.ft.) @ 1750rpm	300Nm (221 lb.ft.) @ 1750rpm
Configuration	4 cylinders, 4 valves per cylinder, double overhead camshafts	4 cylinders, 4 valves per cylinder, double overhead camshafts	4 cylinders, 4 valves per cylinder, double overhead camshafts
Fuel/induction system	Turbocharger with intercooler. Common rail fuel injection	Variable-nozzle turbocharger with electric switching. Common rail direct injection	Variable-nozzle turbocharger with electric switching Common rail direct injection
Emission compliance	Euro 6d-TEMP (6.2) with Diesel Particulate Filter	Euro 6d-TEMP (6.2) with Diesel Particulate Filter	Euro 6d-TEMP (6.2)
Service interval	25,000 miles or 2 years (whichever occurs sooner)	25,000 miles or 2 years (whichever occurs sooner)	25,000 miles or 2 years (whichever occurs sooner)

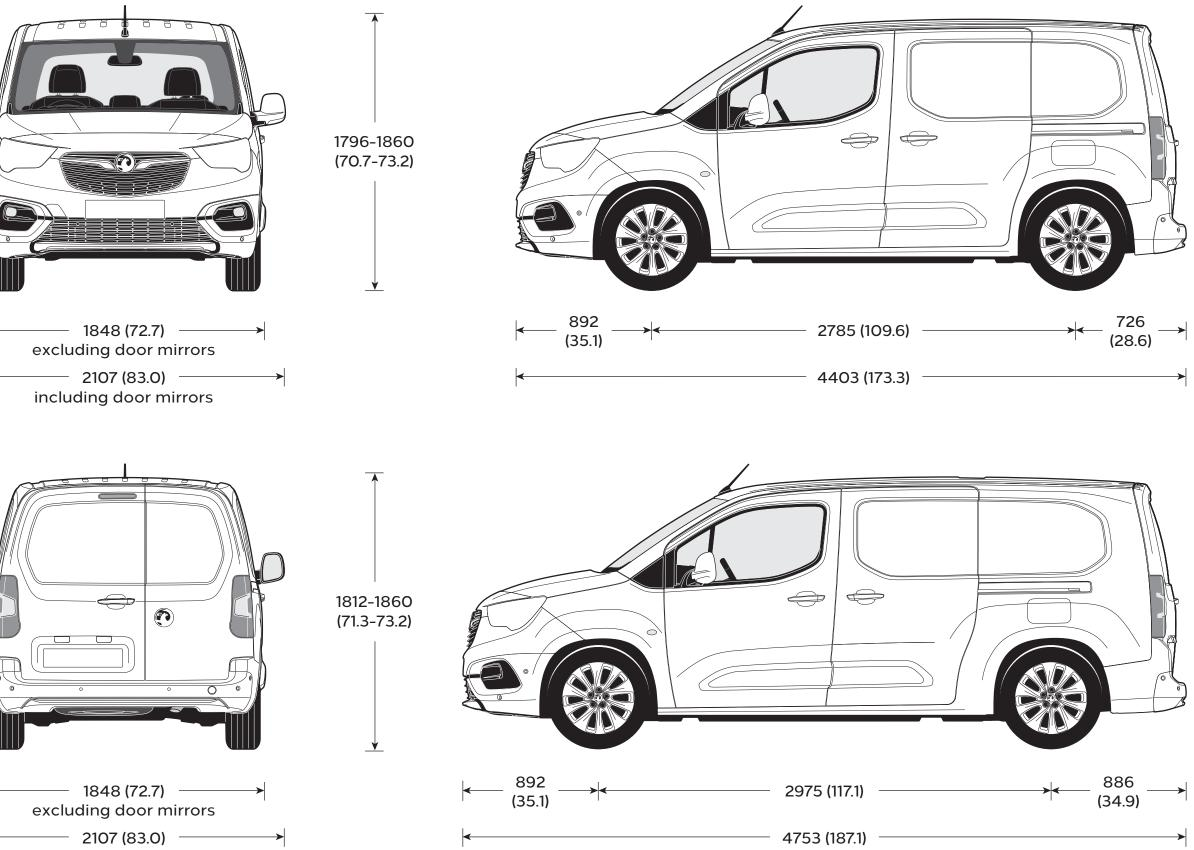
ng.

NEW COMBO CARGO DIMENSIONS

	Pane	Crew Van		
Loadspace Dimensions	L1	L2	L2	
Load length	1527 (60.1) – 1817 (71.5)	1877 (73.9) – 2167 (85.3)	1051 (41.4) – 2110 (83.1)	
Load length – With 'load through'	3090 (121.7)	3440 (135.4)	3050 (120.1)	
Maximum load height	1236 (48.7)	1243 (48.9)	1243 (48.9)	
Load width – With nearside side-access door	1630 (64.2)	_	_	
Load width – With nearside and offside side-access doors	1527 (60.1)	1527 (60.1)	1527 (60.1)	
Maximum width between wheel arches	1229 (48.4)	1229 (48.4)	1229 (48.4)	
Loading height	548 (21.6) – 610 (24.0)	548 (21.6) – 610 (24.0)	620 (24.4)	
Maximum rear door aperture width	1241 (48.9)	1241 (48.9)	1241 (48.9)	
Maximum rear door aperture height	1196 (47.1)	1196 (47.1)	1196 (47.1)	
Maximum side-access aperture width	675 (26.6)	675 (26.6)	759 (29.9)	
Maximum side-access aperture height	1072 (42.2)	1072 (42.2)	1072 (42.2)	
Loadspace Volumes cu.m (cu.ft.)				
Panel Van	3.3 (116.5)	3.9 (137.7)	_	
Panel Van – With 'load through'	3.8 (134.2)	4.4 (155.4)	_	
Crew Van – With seats folded	_	_	4.0 (141.2)	
Crew Van – With seats up (to top of seats)	_	_	1.8 (63.6)	
Crew Van – With seats up (to roof)	_	_	3.5 (123.6)	

All measurements are in mm (inches) unless stated otherwise. Heights shown unladen.





including door mirrors

5

NEW VIVARO RANGE HIGHLIGHTS



EDITION OTR from £24,378.33*

Standard features include:

- Electronic stability programme
- Traction control
- ABS with electronic brakeforce distribution
- Hill start assist
- Driver and front passengers' airbag
- Remote control central deadlocking
- Selective door locking
- Full-height steel bulkhead (Panel Van only)
- Six-way adjustable driver's seat with lumbar adjustment and armrest
- Dual front passengers' bench seat with underseat storage
- Multi-function trip computer
- Cruise control with speed limiter
- Vauxhall Connect box
- Digital radio/AM/FM stereo radio
- Bluetooth[®] connectivity
- Steering wheel mounted audio and phone controls
- Facia-mounted drinks holders
- Nearside and offside sliding side-access doors
- Twin solid rear doors
- Electrically operated front windows with one-touch facility
- Electrically adjustable/heated door mirrors
- 16-inch steel wheels
- Steel spare wheel



DYNAMIC OTR from £25,468.33*

Features over Edition:

- Remote control security alarm system
- Driver drowsiness alert (based on driving time)
- Cab soundproofing
- Multimedia infotainment unit
- 7-inch colour touchscreen
- Air conditioning
- Laminated acoustic windscreen
- Front fog lights
- Rear parking distance sensors
- Rain-sensitive windscreen wipers
- Automatic lighting control
- Front cornering lights
- 16-inch steel wheels with full-diameter wheel trims



SPORTIVE OTR from £26,628.33*

Features over Edition:

- FlexCargo load-through bulkhead (Panel Van only)
- Remote control security alarm system
- Driver drowsiness alert (based on driving time)
- Fold-flat centre seat backrest providing flat work surface
- Cab soundproofing
- Multimedia infotainment unit
- 7-inch colour touchscreen
- Air conditioning
- Laminated acoustic windscreen
- Body-colour front bumpers
- Body-colour rear bumpers (L1)
- Body-colour rear corner bumper with black centre section (L2)
- Chrome-effect front grille
- Front fog lights
- Rear parking distance sensors
- Rain-sensitive windscreen wipers
- Automatic lighting control
- LED daytime running lights
- Front cornering lights
- 16-inch steel wheels with full-diameter wheel trims
- Two-coat metallic paint

VX VIV 31151.ps

ELITE OTR from £30,468.33*

Features over Sportive:

- Multimedia Navi Pro satellite navigation system
- Lane departure warning
- Speed sign recognition with intelligent speed adaptation
- Side blind spot alert
- Semi-adaptive cruise control
- Forward collision alert with automatic emergency braking and pedestrian detection
- 3.5-inch colour information display
- Head-up display
- Panoramic rear-view camera
- Electrically folding door mirrors
- Front and rear parking distance sensors
- 17-inch silver alloy wheels



EDITION



L1 PANEL VAN ON-THE-ROAD PRICES

VX_VIV_31097.psd

	OTR RRP exc. VAT	Insurance Group
2700 1.5 (100PS) Turbo D S/S	£24,378.33	35A
2700 1.5 (120PS) Turbo D S/S	£25,078.33	36A
2900 1.5 (100PS) Turbo D S/S	£24,878.33	36A
3100 2.0 (120PS) Turbo D S/S	£25,578.33	40A
L2 PANEL VAN ON-THE-ROAD PRICES		
2900 1.5 (100PS) Turbo D S/S	£25,278.33	37A
3100 2.0 (120PS) Turbo D S/S	£26,478.33	40A
L1 DOUBLECAB ON-THE-ROAD PRICES		
3100 2.0 (120PS) Turbo D S/S	£28,108.33	40A
L2 DOUBLECAB ON-THE-ROAD PRICES		
3100 2.0 (120PS) Turbo D S/S	£29,008.33	39A

Please note: On-the-road recommended retail prices (RRP) include number plates and delivery to Retailer of £583.33, 12 months' Vehicle Excise Duty (£265.00) and new vehicle first registration fee of £55.00. Excludes fuel and insurance.

S/S = Start/Stop.

FEATURES

Infotainment:

- AM/FM/DAB digital radio
- Bluetooth[®] audio streaming
- Bluetooth[®] mobile phone portal
- USB audio connection

Interior convenience/styling:

- Multi-function trip computer
- Cruise control with speed limiter
- Vauxhall Connect box
- Steering column mounted audio and phone controls
- Six-way adjustable driver's seat with lumbar adjustment and armrest
- Dual front passengers' bench seat with underseat storage
- Three-individually contoured rear seats
- Doublecab models

Please note: Doublecab rear seating is not equipped with ISOFIX child seat mountings.

Exterior convenience/styling:

- Electrically adjustable/heated door mirrors
- Electrically operated front windows
- Nearside and offside sliding side-access doors
- Twin solid rear doors
- Side-protection mouldings

Safety/security:

- Driver and front passengers' airbags
- Driver and front passengers' curtain and side-impact airbags Doublecab models
- Height-adjustable front lap and diagonal inertia-reel seatbelts
- Electronic stability programme with traction control
- Anti-lock braking system
- Full-height steel bulkhead Panel Van
- Folding bulkhead with integrated steel-framed mesh
 Doublecab models
- Hill start assist
- Daytime running lights
- Remote control central deadlocking
- Selective door locking
- Electronic engine deadlock immobiliser

. . . .

DYNAMIC



L1 PANEL VAN ON-THE-ROAD PRICES

	OTR RRP exc. VAT	Insurance Group
2700 1.5 (100PS) Turbo D S/S	£25,468.33	34E
2700 1.5 (120PS) Turbo D S/S	£26,168.33	35E
2900 1.5 (100PS) Turbo D S/S	£25,968.33	35E
3100 2.0 (120PS) Turbo D S/S	£26,668.33	39E
L2 PANEL VAN ON-THE-ROAD PRICES		
2900 1.5 (100PS) Turbo D S/S	£26,368.33	36E
3100 2.0 (120PS) Turbo D S/S	£27,568.33	39E
3100 2.0 (120PS) Turbo D S/S automatic	£29,368.33	40E

Please note: On-the-road recommended retail prices (RRP) include number plates and delivery to Retailer of £583.33, 12 months' Vehicle Excise Duty (£265.00) and new vehicle first registration fee of £55.00. Excludes fuel and insurance. S/S = Start/Stop.

FEATURES

Infotainment:

- Multimedia audio system
- 7-inch colour touchscreen
- AM/FM/DAB digital radio
- Bluetooth[®] audio streaming
- Bluetooth[®] mobile phone portal
- Apple CarPlay[™]/Android Auto[™]
- USB audio connection

Interior convenience/styling:

- Air conditioning
- Multi-function trip computer
- Cruise control with speed limiter
- Vauxhall Connect box
- Steering column mounted audio and phone controls
- Six-way adjustable driver's seat with lumbar adjustment and armrest
- Dual front passengers' bench seat with underseat storage

Exterior convenience/styling:

- Rear parking distance sensors
- Laminated acoustic windscreen
- Front fog lights
- Front cornering light
- High beam assist
- Daytime running lights
- Rain-sensitive windscreen wipers
- Electrically adjustable/heated door mirrors
- Electrically operated front windows
- Nearside and offside sliding side-access doors
- Twin solid rear doors
- Side-protection mouldings
- 16-inch steel wheels with full-diameter wheel trims

Safety/security:

- Driver and front passengers' airbags
- Height-adjustable front lap and diagonal inertia-reel seatbelts
- Electronic stability programme with traction control
- Anti-lock braking system
- Full-height steel bulkhead
- Hill start assist
- Remote control central deadlocking
- Selective door locking
- Electronic engine deadlock immobiliser
- Remote control security alarm system



L1 PANEL VAN ON-THE-ROAD PRICES

	OTR RRP exc. VAT	Insurance Group
2700 1.5 (100PS) Turbo D S/S	£26,628.33	35E
2700 1.5 (120PS) Turbo D S/S	£27,328.33	36E
3100 2.0 (120PS) Turbo D S/S	£27,828.33	39E
L2 PANEL VAN ON-THE-ROAD PRICES		
2900 1.5 (100PS) Turbo D S/S	£27,528.33	36E
3100 2.0 (120PS) Turbo D S/S	£28,728.33	39E
3100 2.0 (120PS) Turbo D S/S automatic	£30,528.33	40E
3100 2.0 (150PS) Turbo D S/S	£29,828.33	40E
L2 DOUBLECAB ON-THE-ROAD PRICES		
3100 2.0 (120PS) Turbo D S/S	£30,728.33	38E
3100 2.0 (120PS) Turbo D S/S automatic	£32,528.33	39E
3100 2.0 (150PS) Turbo D S/S	£31,828.33	40E

Please note: On-the-road recommended retail prices (RRP) include number plates and delivery to Retailer of £583.33, 12 months' Vehicle Excise Duty (£265.00) and new vehicle first registration fee of £55.00. Excludes fuel and insurance. S/S = Start/Stop.

FEATURES

Infotainment:

- Multimedia audio system
- 7-inch colour touchscreen
- AM/FM/DAB digital radio
- Bluetooth[®] audio streaming
- Bluetooth[®] mobile phone portal
- Apple CarPlay[™]/Android Auto[™]
- Bluetooth[®] mobile phone portal
- USB audio connection

Interior convenience/styling:

- Air conditioning
- FlexCargo load-through bulkhead
- Multi-function trip computer
- Cruise control with speed limiter
- Vauxhall Connect box
- Steering column mounted audio and phone controls
- Six-way adjustable driver's seat with lumbar adjustment and armrest
- Dual front passengers' bench seat with underseat storage
- Three-individually contoured rear seats – Doublecab models

Please note: Doublecab rear seating is not equipped with ISOFIX child seat mountings.

Exterior convenience/styling:

- Rear parking distance sensors
- Laminated acoustic windscreen
- Body-colour front bumpers
- Body-colour rear bumpers (L1)
- Body-colour rear corner bumper with black centre section (L2)
- Body-colour side-protection mouldings
- Body-colour door handles and mirror housings
- Chrome-effect front grille
- Front fog lights
- Front cornering light
- High beam assist
- LED daytime running lights
- Rain-sensitive windscreen wipers
- Electrically adjustable/heated door mirrors
- Electrically operated front windows
- Nearside and offside sliding side-access doors
- Twin solid rear doors
- Side-protection mouldings
- 16-inch steel wheels with full-diameter wheel trims

Safety/security:

- Driver and front passengers' airbags
- Driver and front passengers' curtain and side-impact airbags Doublecab models
- Height-adjustable front lap and diagonal inertia-reel seatbelts
- Electronic stability programme with traction control
- Anti-lock braking system
- Full-height steel bulkhead Panel Van
- Full-height ABS plastic bulkhead with window
 Doublecab only
- Hill start assist
- Remote control central deadlocking
- Selective door locking
- Electronic engine deadlock immobiliser
- Remote control security alarm system

ELITE



L1 PANEL VAN ON-THE-ROAD PRICES

	OTR RRP exc. VAT	Insurance Group
3100 2.0 (120PS) Turbo D S/S	£30,468.33	40E
3100 2.0 (180PS) Turbo D S/S automatic	£33,968.33	42E
L2 PANEL VAN ON-THE-ROAD PRICES		
3100 2.0 (120PS) Turbo D S/S	£31,368.33	40E
3100 2.0 (150PS) Turbo D S/S	£32,468.33	41E
3100 2.0 (180PS) Turbo D S/S automatic	£34,868.33	42E
L2 DOUBLECAB ON-THE-ROAD PRICES		
3100 2.0 (120PS) Turbo D S/S	£33,368.33	39E
3100 2.0 (150PS) Turbo D S/S	£34,468.33	40E
3100 2.0 (180PS) Turbo D S/S automatic	£36,868.33	42E

Please note: On-the-road recommended retail prices (RRP) include number plates and delivery to Retailer of £583.33, 12 months' Vehicle Excise Duty (£265.00) and new vehicle first registration fee of £55.00. Excludes fuel and insurance. S/S = Start/Stop.

FEATURES

Infotainment:

- Multimedia Navi Pro
- Fully integrated European sat nav system
- 7-inch colour touchscreen
- Voice control
- AM/FM/DAB digital radio
- Bluetooth[®] audio streaming
- Bluetooth[®] mobile phone portal
- USB audio connection
- Second USB charging connection
- Four speakers

Interior convenience/styling:

- Air conditioning
- FlexCargo load-through bulkhead
- Multi-function trip computer
- Cruise control with speed limiter
- Vauxhall Connect box
- Steering column mounted audio and phone controls
- Six-way adjustable driver's seat with lumbar adjustment and armrest
- Dual front passengers' bench seat with underseat storage
- Three-individually contoured rear seats
- Doublecab models

Please note: Doublecab rear seating is not equipped with ISOFIX child seat mountings.

Exterior convenience/styling:

- Front and rear parking distance sensors
- Heat-reflective/acoustic windscreen
- Body-colour front bumpers
- Body-colour rear bumpers (L1)
- Body-colour rear corner bumper with black centre section (L2)
- Chrome-effect front grille
- Front fog lights
- Front cornering light
- Rain-sensitive windscreen wipers
- Electrically adjustable/heated door mirrors

Exterior convenience/styling continued:

- Electrically folding door mirrors
- Electrically operated front windows with one-touch facility
- Nearside and offside sliding side-access doors
- Twin solid rear doors
- Side-protection mouldings
- 17-inch silver alloy wheels

Safety/security:

- Lane departure warning
- Speed sign recognition with intelligent speed adaptation
- Side blind spot alert
- Semi-adaptive cruise control
- Forward collision alert with automatic emergency braking and pedestrian detection
- 3.5-inch colour information display
- Head-up display
- Panoramic rear-view camera
- Driver drowsiness system
- Driver and front passengers' airbags
- Driver and front passengers' curtain and side-impact airbags – Doublecab model
- Height-adjustable front lap and diagonal inertia-reel seatbelts
- Electronic stability programme with traction control
- Anti-lock braking system
- Full-height steel bulkhead
- Full-height ABS plastic bulkhead with window
 Doublecab models
- Hill start assist
- Daytime running lights
- Remote control central deadlocking
- Selective door locking
- Electronic engine deadlock immobiliser
- Remote control security alarm system

NEW VIVARO PANEL VAN PRICES/WEIGHTS

					Plated w	eights (kg)				
	Pack Code	Minimum Mass (kg)*	Maximum indicative payload (kg)*	Gross Vehicle Weights (GVW) (kg)	Front axle	Rear axle	Towing weights (kg) Braked	Plated Gross Combination Weights (GCW) (kg)	Price (£) exc. VAT	On-the-road RR (£) exc. VAT
L1 EDITION PANEL VAN EURO 6D TEMP (6.2										
2700 1.5 (100PS) Turbo D S/S	8C05 i1LW	1660	975	2635	1500	1500	1400	4035	23,475.00	24,378.33
2700 1.5 (120PS) Turbo D S/S	8C05 iNLW	1581	1079	2660	1500	1500	1800	4460	24,175.00	25,078.33
2900 1.5 (100PS) Turbo D S/S	8C05 i1LZ	1660	1170	2830	1500	1800	1400	4230	23,975.00	24,878.33
3100 2.0 (120PS) Turbo D S/S	8C05 MKPW	1642	1458	3100	1500	1800	2500	5000	24,675.00	25,578.33
L1 DYNAMIC PANEL VAN - EURO 6D TEMP (6.2)									
2700 1.5 (100PS) Turbo D S/S	8D05 i1LW	1660	975	2635	1500	1500	1400	4035	24,565.00	25,468.33
2700 1.5 (120PS) Turbo D S/S	8D05 iNLW	1581	1079	2660	1500	1500	1800	4460	25,265.00	26,168.33
2900 1.5 (100PS) Turbo D S/S	8D05 i1LZ	1660	1170	2830	1500	1800	1400	4230	25,065.00	25,968.33
3100 2.0 (120PS) Turbo D S/S	8D05 MKPW	1642	1458	3100	1500	1800	2500	5000	25,765.00	26,668.33
L1 SPORTIVE PANEL VAN - EURO 6D TEMP	(6.2)									
2700 1.5 (100PS) Turbo D S/S	8D05 i1LY	1660	975	2635	1500	1500	1400	4035	25,725.00	26,628.33
2700 1.5 (120PS) Turbo D S/S	8D05 iNLY	1581	1079	2660	1500	1500	1800	4460	26,425.00	27,328.33
3100 2.0 (120PS) Turbo D S/S	8D05 MKPY	1642	1458	3100	1500	1800	2500	5000	26,925.00	27,828.33
L1 ELITE PANEL VAN EURO 6D TEMP (6.2)										
3100 2.0 (120PS) Turbo D S/S	8E05 MKPW	1642	1458	3100	1500	1800	2500	5000	29,565.00	30, 468.33
3100 2.0 (180PS) Turbo D S/S Automatic	8E05MG8W	1682	1418	3100	1500	1800	2500	4900	33,065.00	33,968.33

S/S = Start/Stop.

Please note: On-the-road recommended retail prices (RRP) include number plates and delivery to Retailer of £583.33 exc. VAT (£700.00 inc. VAT), 12 months' Vehicle Excise Duty (£265.00) and new vehicle first registration fee of £55.00 (correct at time of publication). Excludes fuel and insurance.

All Vivaro models include BlueInjection. Vehicles with BlueInjection technology will need regular AdBlue[®] top-ups also between servicing requirements. An indicator integrated into the on-board computer will warn you when you need to top up. More information under www.vauxhall.co.uk/blueinjection. In accordance with regulations R (EC) No. 715/2007 and R (EC) No. 692/2008 (in the versions respectively applicable). Gross plated weights (including axle weights) quoted on the vehicle plate are to UK plated weight specification and must never be exceeded. Unbraked towing weight 750kg – all models. *Minimum Mass for standard vehicles include coolant, oil and 90% full fuel tank. They will vary according to the vehicle specification (including trim, options and accessories) with a corresponding variation in payload. RP

NEW VIVARO PANEL VAN PRICES/WEIGHTS

					Plated w	eights (kg)				
	Pack Code	Minimum Mass (kg)*	Maximum indicative payload (kg)*	Gross Vehicle Weights (GVW) (kg)	Front axle	Rear axle	Towing weights (kg) Braked	Plated Gross Combination Weights (GCW) (kg)	Price (£) exc. VAT	On-the-road RR (£) exc. VAT
L2 EDITION PANEL VAN EURO 6D TEMP (6.2)										
2900 1.5 (100PS) Turbo D S/S	8C05 i1L1	1770	1060	2830	1500	1800	1400	4230	24,375.00	25,278.33
3100 2.0 (120PS) Turbo D S/S	8C05 MKP1	1685	1415	3100	1500	1800	2500	5000	25,575.00	26,478.33
L2 DYNAMIC PANEL VAN EURO 6D TEMP (6.2)										
2900 1.5 (100PS) Turbo D S/S	8D05 i1L1	1770	1060	2830	1500	1800	1400	4230	25,465.00	26,368.33
3100 2.0 (120PS) Turbo D S/S	8D05 MKP1	1685	1415	3100	1500	1800	2500	5000	26,665.00	27,568.33
3100 2.0 (120PS) Turbo D S/S automatic	8D05 MH81	1695	1405	3100	1500	1800	1800	4900	28,465.00	29,368.33
L2 SPORTIVE PANEL VAN EURO 6D TEMP (6.2)									
2900 1.5 (100PS) Turbo D S/S	8D05 i1LX	1770	1060	2830	1500	1800	1400	4230	26,625.00	27,528.33
3100 2.0 (120PS) Turbo D S/S	8D05 MKPX	1685	1415	3100	1500	1800	2500	5000	27,825.00	28,728.33
3100 2.0 (120PS) Turbo D S/S automatic	8D05 MH8X	1695	1405	3100	1500	1800	1800	4900	29,625.00	30,528.33
3100 2.0 (150PS) Turbo D S/S	8D05 MLPX	1685	1415	3100	1500	1800	2500	5000	28,925.00	29,828.33
L2 ELITE PANEL VAN EURO 6D TEMP (6.2)										
3100 2.0 (120PS) Turbo D S/S	8E05 MKP1	1685	1415	3100	1500	1800	2500	5000	30,465.00	31,368.33
3100 2.0 (150PS) Turbo D S/S	8E05 MLP1	1685	1415	3100	1500	1800	2500	5000	31,565.00	32,468.33
3100 2.0 (180PS) Turbo D S/S automatic	8E05 MG81	1650	1450	3100	1500	1800	2000	4900	33,965.00	34,868.33

S/S = Start/Stop.

Please note: On-the-road recommended retail prices (RRP) include number plates and delivery to Retailer of £583.33 exc. VAT (£700.00 inc. VAT), 12 months' Vehicle Excise Duty (£265.00) and new vehicle first registration fee of £55.00 (correct at time of publication). Excludes fuel and insurance.

All Vivaro models include BlueInjection. Vehicles with BlueInjection technology will need regular AdBlue[®] top-ups also between servicing requirements. An indicator integrated into the on-board computer will warn you when you need to top up. More information under www.vauxhall.co.uk/blueinjection. In accordance with regulations R (EC) No. 692/2008 (in the versions respectively applicable).

Gross plated weights (including axle weights) quoted on the vehicle plate are to UK plated weight specification and must never be exceeded. Unbraked towing weight 750kg – all models. *Minimum Mass for standard vehicles include coolant, oil and 90% full fuel tank. They will vary according to the vehicle specification (including trim, options and accessories) with a corresponding variation in payload. RP

NEW VIVARO DOUBLECAB PRICES/WEIGHTS

					Plated w	veights (kg)				
	Pack Code	Minimum Mass (kg)*	Maximum indicative payload (kg)*	Gross Vehicle Weights (GVW) (kg)	Front axle	Rear axle	Towing weights (kg) Braked	Plated Gross Combination Weights (GCW) (kg)	Price (£) exc. VAT	On-the-road RR (£) exc. VAT
L1 EDITION DOUBLECAB EURO 6D TEMP (6.	2)									
3100 2.0 (120PS) Turbo D S/S	8CF5 MKPW	1752	1308	3060	1500	1800	2500	5000	27,205.00	28,108.33
L2 EDITION DOUBLECAB - EURO 6D TEMP (6.2)									
3100 2.0 (120PS) Turbo D S/S	8CF5 MKP1	1770	1170	2940	1500	1800	2500	5000	28,105.00	29,008.33
L2 SPORTIVE DOUBLECAB - EURO 6D TEM	P (6.2)									
3100 2.0 (120PS) Turbo D S/S	8DC5 MKPX	1770	1170	2940	1500	1800	2500	5000	29,825.00	30,728.33
3100 2.0 (120PS) Turbo D S/S automatic	8DC5 MH8X	1805	1215	3020	1500	1800	1800	4820	31,625.00	32,528.33
3100 2.0 (150PS) Turbo D S/S	8DC5 MLPX	1695	1245	2940	1500	1800	2500	5000	30,925.00	31,828.33
L2 ELITE DOUBLECAB - EURO 6D TEMP (6.2)									
3100 2.0 (120PS) Turbo D S/S	8EC5 MKP1	1770	1170	2940	1500	1800	2500	5000	32,465.00	33,368.33
3100 2.0 (150PS) Turbo D S/S	8EC5 MLP1	1695	1245	2940	1500	1800	2500	5000	33,565.00	34,468.33
3100 2.0 (180PS) Turbo D S/S automatic	8EC5 MG81	1741	1259	3000	1500	1800	2000	4900	35,965.00	36,868.33

S/S = Start/Stop.

Please note: On-the-road recommended retail prices (RRP) include number plates and delivery to Retailer of £583.33 exc. VAT (£700.00 inc. VAT), 12 months' Vehicle Excise Duty (£265.00) and new vehicle first registration fee of £55.00 (correct at time of publication). Excludes fuel and insurance.

All Vivaro models include BlueInjection. Vehicles with BlueInjection technology will need regular AdBlue® top-ups also between servicing requirements. An indicator integrated into the on-board computer will warn you when you need to top up. More information under www.vauxhall.co.uk/blueinjection. In accordance with regulations R (EC) No. 715/2007 and R (EC) No. 692/2008 (in the versions respectively applicable). Gross plated weights (including axle weights) quoted on the vehicle plate are to UK plated weight specification and must never be exceeded. Unbraked towing weight 750kg – all models. *Minimum Mass for standard vehicles include coolant, oil and 90% full fuel tank. They will vary according to the vehicle specification (including trim, options and accessories) with a corresponding variation in payload.

NEW VIVARO PLATFORM CAB PRICES/WEIGHTS

		Provisional*				eights (kg)				
	Pack Code	Minimum Mass (kg)**	Maximum indicative payload (kg)*	Gross Vehicle Weights (GVW) (kg)	Front axle	Rear axle	Towing weights (kg) Braked	Plated Gross Combination Weights (GCW) (kg)	Price (£) exc. VAT	On-the-road RRI (£) exc. VAT
L1 EDITION PLATFORM CAB EURO 6D TE	MP (6.2)									
3100 2.0 (120PS) Turbo D S/S	8C03 MKPG	1483	1617	3100	1500	1800	2500	5000	23,780.00	24,683.33

*All Minimum Mass and Payload measurements are provisional and subject to change.

S/S = Start/Stop.

Please note: On-the-road recommended retail prices (RRP) include number plates and delivery to Retailer of £583.33 exc. VAT (£700.00 inc. VAT), 12 months' Vehicle Excise Duty (£265.00) and new vehicle first registration fee of £55.00 (correct at time of publication). Excludes fuel and insurance.

All Vivaro models include BlueInjection. Vehicles with BlueInjection technology will need regular AdBlue[®] top-ups also between servicing requirements. An indicator integrated into the on-board computer will warn you when you need to top up. More information under www.vauxhall.co.uk/blueinjection. In accordance with regulations R (EC) No. 715/2007 and R (EC) No. 692/2008 (in the versions respectively applicable). Gross plated weights (including axle weights) quoted on the vehicle plate are to UK plated weight specification and must never be exceeded.

** Minimum Mass for standard vehicles include coolant, oil and 90% full fuel tank. They will vary according to the vehicle specification (including trim, options and accessories) with a corresponding variation in payload.

RP

NEW VIVARO FUEL ECONOMY/EMISSIONS

	NEDC F	uel economy mpg (litres	s/100km)#		WLTP Fuel econom	y mpg (litres/100km) ^{##}		
					Combined	Combined	CO ₂ (g/km)##
	Urban	Extra-urban	Combined	CO₂ (g/km) [#]	Low	High	High	Low
L1 EDITION PANEL VAN EURO 6D TEMP (6.2)	·			· · · ·				
2700 1.5 (100PS) Turbo D S/S	52.3 (5.4)	60.1 (4.7)	57.6 (4.9)	130	38.1 (7.4)	44.8 (6.3)	194	165
2700 1.5 (120PS) Turbo D S/S	56.5 (5.0)	61.4 (4.6)	60.1 (4.7)	125	40.9 (6.9)	47 (6.0)	181	159
2900 1.5 (100PS) Turbo D S/S	52.3 (5.4)	60.1 (4.7)	56.5 (5.0)	131	38.2 (7.4)	44.8 (6.3)	194	165
3100 2.0 (120PS) Turbo D S/S	46.3 (6.1)	57.6 (4.9)	52.3 (5.4)	144	35.3 (8.0)	40.3 (7.0)	211	183
L1 DYNAMIC PANEL VAN - EURO 6D TEMP (6.2)								
2700 1.5 (100PS) Turbo D S/S	52.3 (5.4)	60.1 (4.7)	57.6 (4.9)	130	38.1 (7.4)	44.8 (6.3)	194	165
2700 1.5 (120PS) Turbo D S/S	56.5 (5.0)	61.4 (4.6)	60.1 (4.7)	125	40.9 (6.9)	47 (6.0)	181	159
2900 1.5 (100PS) Turbo D S/S	52.3 (5.4)	60.1 (4.7)	56.5 (5.0)	131	38.2 (7.4)	44.8 (6.3)	194	165
3100 2.0 (120PS) Turbo D S/S	46.3 (6.1)	57.6 (4.9)	52.3 (5.4)	144	35.3 (8.0)	40.3 (7.0)	211	183
L1 SPORTIVE PANEL VAN - EURO 6D TEMP (6.2)								
2700 1.5 (100PS) Turbo D S/S	52.3 (5.4)	60.1 (4.7)	57.6 (4.9)	130	38.1 (7.4)	44.8 (6.3)	194	165
2700 1.5 (120PS) Turbo D S/S	56.5 (5.0)	61.4 (4.6)	60.1 (4.7)	125	40.9 (6.9)	47 (6.0)	181	159
2900 1.5 (100PS) Turbo D S/S	52.3 (5.4)	60.1 (4.7)	56.5 (5.0)	131	38.2 (7.4)	44.8 (6.3)	194	165
3100 2.0 (120PS) Turbo D S/S	46.3 (6.1)	57.6 (4.9)	52.3 (5.4)	144	35.3 (8.0)	40.3 (7.0)	211	183
L1 ELITE PANEL VAN EURO 6D TEMP (6.2)	·			· · · ·				
3100 2.0 (120PS) Turbo D S/S	46.3 (6.1)	57.6 (4.9)	52.3 (5.4)	142	35.3 (8.0)	40.3 (7.0)	211	183
3100 2.0 (180PS) Turbo D S/S Automatic	45.5 (5.2)	55.3 (4.3)	51.3 (5.0)	145	40.9 (5.8)	35.3 (6.7)	209	183

S/S = Start/Stop.

For fuel economy and CO₂ two sets of data are provided. All engines are validated to emissions standard Euro 6D Temp (6.2) which uses the newer WLTP cycle. This cycle is intended to be a closer representation to economy achieved in the real world and is included for this transparency. NEDC figures are not from the older cycle but in fact are a derived back-correlation calculation from the WLTP test data. Some systems and protocols such as the 2020 CO₂ target will use this figure, and hence it is included for this, and also to enable comparison to outgoing models.

[#]Fuel consumption and CO₂ emission data are determined using the Worldwide harmonised Light vehicles Test Procedure (WLTP), and the relevant values are translated back to allow the comparability into NEDC, according to regulations R (EC) No. 715/2007, R (EU) No. 2017/1153 and R (EU) No. 2017/1151. The values do not take into account in particular use and driving conditions, equipment or options and may vary depending on the format of tyres. For more information on official fuel consumption and CO₂ emission values, please read the guidelines at http://vanfueldata.dft.gov.uk/

^{##}Fuel consumption and CO₂ emission data are determined according to the WLTP test cycle. Full data relating to WLTP test cycles can be found at: www.vauxhall.co.uk/wltp

NEW VIVARO FUEL ECONOMY/EMISSIONS

	NEDC F	uel economy mpg (litres	s/100km)#		WLTP Fuel econom	y mpg (litres/100km) ^{##}	ŧ	
					Combined	Combined	CO ₂ ((g/km)##
	Urban	Extra-urban	Combined	CO₂ (g/km) [#]		High	High	Low
L2 EDITION PANEL VAN EURO 6D TEMP (6.2)								
2900 1.5 (100PS) Turbo D S/S	50.4 (5.6)	57.6 (4.9)	55.3 (5.1)	135	38.1 (7.4)	44.8 (6.3)	194	165
3100 2.0 (120PS) Turbo D S/S	44.1 (6.4)	54.3 (5.2)	50.4 (5.6)	148	50.4 (5.6)	40.3 (7.0)	211	183
L2 DYNAMIC PANEL VAN EURO 6D TEMP (6.2)	·							
2900 1.5 (100PS) Turbo D S/S	50.4 (5.6)	57.6 (4.9)	55.3 (5.1)	135	55.3 (5.1)	38.1 (7.4)	194	165
3100 2.0 (120PS) Turbo D S/S	44.1 (6.4)	54.3 (5.2)	50.4 (5.6)	148	50.4 (5.6)	35.3 (8.0)	211	183
3100 2.0 (120PS) Turbo D S/S automatic	46.3 (6.1)	54.3 (5.2)	51.3 (5.5)	146	51.3 (5.5)	34.4 (8.2)	215	187
L2 SPORTIVE PANEL VAN EURO 6D TEMP (6.2)								
2900 1.5 (100PS) Turbo D S/S	50.4 (5.6)	57.6 (4.9)	55.3 (5.1)	135	55.3 (5.1)	44.8 (6.3)	194	165
3100 2.0 (120PS) Turbo D S/S	44.1 (6.4)	54.3 (5.2)	50.4 (5.6)	148	50.4 (5.6)	40.3 (7.0)	211	183
3100 2.0 (120PS) Turbo D S/S automatic	46.3 (6.1)	54.3 (5.2)	51.3 (5.5)	146	51.3 (5.5)	39.8 (7.1)	215	187
3100 2.0 (150PS) Turbo D S/S	48.7 (5.8)	55.3 (5.1)	52.3 (5.4)	143	52.3 (5.4)	41.5 (6.8)	206	180
L2 ELITE PANEL VAN EURO 6D TEMP (6.2)	·							
3100 2.0 (120PS) Turbo D S/S	44.1 (6.4)	54.3 (5.2)	50.4 (5.6)	148	50.4 (5.6)	40.3 (7.0)	211	183
3100 2.0 (150PS) Turbo D S/S	48.7 (5.8)	55.3 (5.1)	52.3 (5.4)	143	52.3 (5.4)	41.5 (6.8)	206	180
3100 2.0 (180PS) Turbo D S/S automatic	45.5 (6.2)	54.3 (5.2)	50.4 (5.6)	147	50.4 (5.6)	40.9 (6.9)	209	183

S/S = Start/Stop.

For fuel economy and CO₂ two sets of data are provided. All engines are validated to emissions standard Euro 6D Temp (6.2) which uses the newer WLTP cycle. This cycle is intended to be a closer representation to economy achieved in the real world and is included for this transparency. NEDC figures are not from the older cycle but in fact are a derived back-correlation calculation from the WLTP test data. Some systems and protocols such as the 2020 CO₂ target will use this figure, and hence it is included for this, and also to enable comparison to outgoing models.

[#]Fuel consumption and CO₂ emission data are determined using the Worldwide harmonised Light vehicles Test Procedure (WLTP), and the relevant values are translated back to allow the comparability into NEDC, according to regulations R (EC) No. 715/2007, R (EU) No. 2017/1153 and R (EU) No. 2017/1151. The values do not take into account in particular use and driving conditions, equipment or options and may vary depending on the format of tyres. For more information on official fuel consumption and CO₂ emission values, please read the guidelines at http://vanfueldata.dft.gov.uk/

^{##}Fuel consumption and CO₂ emission data are determined according to the WLTP test cycle. Full data relating to WLTP test cycles can be found at: www.vauxhall.co.uk/wltp

NEW VIVARO FUEL ECONOMY/EMISSIONS

	NEDC F	uel economy mpg (litres	;/100km)#		WLTP Fuel economy	y mpg (litres/100km) ^{##}		
					Combined	Combined	CO ₂ (g/km)##
	Urban	Extra-urban	Combined	CO₂ (g/km) [#]	Low	High	High	Low
L1 EDITION DOUBLECAB EURO 6D TEMP (6.2)								
3100 2.0 (120PS) Turbo D S/S	44.1 (6.4)	55.3 (5.1)	50.4 (5.6)	148	35.3 (8.0)	40.3 (7.0)	211	183
L2 EDITION DOUBLECAB - EURO 6D TEMP (6.2)								
3100 2.0 (120PS) Turbo D S/S	44.1 (6.4)	54.3 (5.2)	50.4 (5.6)	148	35.3 (8.0)	40.3 (7.0)	211	183
L2 SPORTIVE DOUBLECAB - EURO 6D TEMP (6.2)								
3100 2.0 (120PS) Turbo D S/S	44.1 (6.4)	54.3 (5.2)	50.4 (5.6)	148	35.3 (8.0)	40.3 (7.0)	211	183
3100 2.0 (120PS) Turbo D S/S automatic	44.8 (6.3)	53.3 (5.3)	49.5 (5.7)	149	34.4 (8.2)	39.8 (7.1)	215	187
3100 2.0 (150PS) Turbo D S/S	45.5 (6.2)	54.3 (5.2)	50.4 (5.6)	147	36.2 (7.8)	41.5 (6.8)	206	180
L2 ELITE DOUBLECAB - EURO 6D TEMP (6.2)								
3100 2.0 (120PS) Turbo D S/S	44.1 (6.4)	54.3 (5.2)	50.4 (5.6)	148	35.3 (8.0)	40.3 (7.0)	211	183
3100 2.0 (150PS) Turbo D S/S	45.5 (6.2)	54.3 (5.2)	50.4 (5.6)	147	36.2 (7.8)	41.5 (6.8)	206	180
3100 2.0 (180PS) Turbo D S/S automatic	44.8 (6.3)	53.3 (5.3)	49.5 (5.7)	149	35.3 (8.0)	40.9 (6.9)	209	183
L1 EDITION PLATFORM CAB EURO 6D TEMP (6.2)								
3100 2.0 (120PS) Turbo D S/S	tba	tba	tba	152 - 142	35.3 (8.0)	40.3 (7.0)	211	183

S/S = Start/Stop.

For fuel economy and CO₂ two sets of data are provided. All engines are validated to emissions standard Euro 6D Temp (6.2) which uses the newer WLTP cycle. This cycle is intended to be a closer representation to economy achieved in the real world and is included for this transparency. NEDC figures are not from the older cycle but in fact are a derived back-correlation calculation from the WLTP test data. Some systems and protocols such as the 2020 CO₂ target will use this figure, and hence it is included for this, and also to enable comparison to outgoing models.

[#]Fuel consumption and CO₂ emission data are determined using the Worldwide harmonised Light vehicles Test Procedure (WLTP), and the relevant values are translated back to allow the comparability into NEDC, according to regulations R (EC) No. 715/2007, R (EU) No. 2017/1153 and R (EU) No. 2017/1151. The values do not take into account in particular use and driving conditions, equipment or options and may vary depending on the format of tyres. For more information on official fuel consumption and CO₂ emission values, please read the guidelines at http://vanfueldata.dft.gov.uk/

^{##}Fuel consumption and CO₂ emission data are determined according to the WLTP test cycle. Full data relating to WLTP test cycles can be found at: www.vauxhall.co.uk/wltp

SAFETY

Driver Safety Pack

- Semi-adaptive cruise control
- Forward collision alert with automatic emergency braking and pedestrian detection
- 3.5-inch colour information display
- Head-up display (Elite models only)
- If ordered on Dynamic and Sportive models in combination with Multimedia Navi Pro, will also inclu

Airbag

Driver and front passengers' airbag:

• Front passengers' airbag with deactivation switch

Driver and front passengers' curtain and side-impact airbags, front passenger's airbag with deactivat
 Standard on Doublecab models. Not available on Platform Cab models.

Stability

Electronic Stability Programme-plus (ESP-plus) with traction control – Works in conjunction with the systems to keep the vehicle stable in many different situations. ESP monitors a variety of inputs to de traction, it can then immediately respond by varying the brake pressure between up to three wheels a correct the loss of traction and improve stability.

Tyre pressure

• Tyre pressure monitoring system – Not available when the Worksite Pack option is specified.

Braking

Four-channel Anti-lock Braking System (ABS) – Prevents the vehicle's wheels from locking up under he brake pressure at the appropriate wheel, ensuring that you can maintain control of the steering. Emergency brake assist – When emergency braking is detected the vehicle automatically applies the Electronic brakeforce distribution – Automatically apportions the optimum braking force to each whee Hill start assist – Briefly maintains rear brake pressure to stop the vehicle rolling back on an incline.

	Option code	Edition	Dynamic	Sportive	Elite	Price (£) exc. VAT	Price (£ inc. VA
lude head-up display.	B26		0	Ο		990.00	1,188.00
		•	•	•	•		
ation switch	AYO	0	0	0	0	150.00	180.00
e vehicle's electronic braking and engine letermine when the vehicle starts to lose and adjust the engine output to help		•	•	•	•		
	OLO	0	0	0	0	50.00	60.00
heavy braking by momentarily reducing e maximum possible braking assistance. eel.							



SAFETY CONTINUED

Bulkhead

- Full-height steel bulkhead without window Standard on Panel Van.
- Full-height ABS plastic bulkhead with window Doublecab only.
- Folding bulkhead with integrated steel-framed mesh Doublecab only.
- Full-height steel bulkhead with window Panel Van.

FlexCargo load-through bulkhead – Panel Van only

• Dual front passengers' seat • Load-through bulkhead

SECURITY

Features

• Electronic engine deadlock immobiliser • Steering column lock • Lockable fuel filler cap • Anti-theft

Remote control door locking (features depending on body type)

• Remote control door locking • Two keys with integral remote • Door deadlocks • Selective door locki

Keyless open and start

• Keyless open and start

Security alarm system

• System monitors doors, tailgate, bonnet and the passenger compartment

	Option code	Edition	Dynamic	Sportive	Elite	Price (£) exc. VAT	Price (£ inc. VA
		•	•				
	AX9	0	0	0	0	150.00	180.00
	ATM	0	0	•	•	425.00	510.00
		1	1				
t spare wheel cradle		•	•	•	•		
king		•	•	•	•		
	ATH		0	0	0	200.00	240.00
	PS6	0	•	•	•	170.00	204.00



DRIVER ASSISTANCE

Visibility Pack

• Laminated acoustic windscreen • Rain-sensitive windscreen wipers • Automatic lighting control

Driver Assistance Pack

• Lane keep assist with lane departure warning • Speed sign recognition with intelligent speed adapt

• Driver drowsiness system • White text Instrument panel

Multi-function trip computer

• Trip odometer • Vehicle range based on remaining fuel • Average speed • Average fuel economy • In

Parking assistance

• Rear parking distance sensors

• Front and rear parking distance sensors • Side blind spot alert • Front fog lights • Electrically folding

• Rear-view camera – requires UD7 on Edition models

• Panoramic rear-view camera – requires UD5 on Dynamic/Sportive models


Cruise control, speed limiter

Instrumentation

• Speedometer • Rev counter • Fuel gauge with low fuel warning light • Fuel economy gauge • Coolan

• = Standard equipment. O = Optional at extra cost.

	Option code	Edition	Dynamic	Sportive	Elite	Price (£) exc. VAT	Price (£ inc. VA
	Y74	0	•	•	•	200.00	240.00
otation • High beam assist	E9A		0	0	•	320.00	384.00
Instantaneous fuel economy • Driving time			•	•	•		
	UD7	0	•	•		200.00	240.00
g door mirrors	UD5	0	0	0		400.00	480.00
	UVC	0				530.00	636.00
	UL3		0	0		700.00	840.00
	K34						
ant temperature warning light		•	•	•	•		



0

DRIVER ASSISTANCE CONTINUED

IntelliGrip Pack

For those drivers who regularly take their vehicle off road, this pack helps the driver cope with whatever traction control is designed to increase grip in difficult conditions without the additional weight of a lt's an innovative grip control system that provides improved traction on certain terrain and condition torque distribution and limited wheel spin, managed through the electronic stability programme.

IntelliGrip: A choice of five selectable modes to suit the driving conditions: ESP on, ESP off, snow, m
 Only available when 17-inch wheels are specified for Edition/Dynamic/Sportive models. Not available

Worksite Pack

• Underride protection • Increased ground clearance (+25mm)

- Not available on 2700 models or 1.5 (120PS) Turbo D models

COMFORT


Comfort

• Reach and rake-adjustable steering wheel • Facia-mounted gear lever • Floor-mounted handbrake lever

• Inertia-reel lap and diagonal seatbelts • Height-adjustable outer front seatbelts • Cab headliner - Ex

	Option code	Edition	Dynamic	Sportive	Elite	Price (£) exc. VAT	Price (£ inc. VA
ever conditions they encounter. IntelliGrip a conventional four-wheel drive system. ons through a combination of optimised mud, sand able on Platform Cab	H4H	0	0	0	Ο	660.00	792.00
	HMG	0	0	0		375.00	450.00

lever xcludes Doublecab Edition models	•	•	•	•	



SEATING

Driver's seat

• Height • Reach • Backrest recline • Lumbar adjustment • Driver's seat armrest • Padded head restra

Dual front passengers' seat with underseat storage

• Fixed position bench seat and backrest • Height-adjustable front padded head restraints

Single front passenger's seat

- Reach Backrest recline Padded head restraint
- Includes 4-way adjustable driver's seat in lieu of 6-way adjustable
- Reach Backrest recline Padded head restraint Folding backrest Passenger's seat armrest

Seat trim

- Curitiba Tritone Grey cloth inert with Carla black vinyl side bolsters Panel Van
- Curitiba Tritone Grey cloth Doublecab

REAR SEATING – DOUBLECAB

Doublecab second-row seating

- Three-individually contoured rear seats Not equipped with ISOFIX child seat mountings Inertia-re
- Folding seat/upper mesh bulkhead Padded head restraints
- Three-individually contoured rear seats Not equipped with ISOFIX child seat mountings Inertia-re
- Underseat storage 12-volt accessory socket Padded head restraints

	Option code	Edition	Dynamic	Sportive	Elite	Price (£) Price	
aint		•	•	•			
		•	•	•	•		
	AE1	N/C				No-cost optic	on
	AQR		N/C	N/C	N/C	No-cost optic	n
		•	•	•	•		
		•		•	•		
reel lap and diagonal seatbelts		•					
reel lap and diagonal seatbelts				•	•		



CABIN STORAGE

Facia storage

- Upper glovebox Open lower glovebox with 12v socket and aux-in facility Lower shelf A4 storage
- Open storage compartments in facia Two drinks holders on top of facia Storage pocket in front of

Front door pockets

• Three separate compartments in each door

INFOTAINMENT

Radio BT

Onboard features:

• AM/FM stereo radio • DAB Digital radio • RDS with Traffic Programme • 20 watts per channel outpu

Media connections:

• USB connection with iPod control • Bluetooth® A2DP audio streaming (Advanced Audio Distribution

Mobile phone portal:

• Bluetooth[®] connectivity • Handsfree calls via steering wheel controls • Vehicle microphone

Multimedia

Onboard features:

- •7-inch colour touchscreen AM/FM stereo radio with 25 Station presets DAB Digital radio RDS w
- 20 watts per channel output Four speakers (eight on Doublecab models)

Media connections:

• USB connection with iPod control • Bluetooth® A2DP audio streaming (Advanced Audio Distribution

Mobile phone portal:

- Bluetooth[®] connectivity Handsfree calls via steering wheel controls Vehicle microphone
- Phone book access Contacts/last calls/missed calls etc. are mirrored on the display and are easily n
 (features dependent on mobile phone)
- Bluetooth[®] connectivity Handsfree calls via steering wheel controls Vehicle microphone

Smartphone interface:

- Apple CarPlay[™]
- Android Auto[™] Smartphone projection that allows operations via voice command, touchscreen and

• = Standard equipment. O = Optional at extra cost.

	Option code	Edition	Dynamic	Sportive	Elite	Price (£) exc. VAT	Price (£ inc. VA
e compartment on top of facia of gear lever		•	•	•	•		
		•	•	•	•		
						1	
out • Four speakers (eight on Doublecab models) on Profile)		•					
with Traffic Programme on Profile) r navigated using the touchscreen	i05	Ο				400.00	480.00
nd buttons to control apps and music playback							



INFOTAINMENT CONTINUED

Multimedia Navi Pro

Onboard features:

- •7-inch colour touchscreen AM/FM stereo radio with 15 Station presets DAB Digital radio RDS wi
- 20 watts per channel output Four speakers (eight on Doublecab models)

Navigation features:

- Satellite navigation system 3D street level mapping European coverage Structured or one-box
- Points-of-interest search Eco routing Map updates via USB

Wi-fi enabled connected navigation features:

- Three years subscription to TomTom Live* On-line navigation services provided by TomTom® include
- Local weather information Nearby fuel station display Local address search and contact info for p

Media connections:

USB connection with iPod control
 Bluetooth[®] A2DP audio streaming (Advanced Audio Distribution)

Mobile phone portal:

- Bluetooth[®] connectivity Handsfree calls via steering wheel controls Vehicle microphone
- Phone book access Contacts/last calls/missed calls etc. are mirrored on the display and are easily n (features dependent on mobile phone).

Smartphone interface:

- Apple CarPlay[™]
- Android Auto[™] Smartphone projection that allows operations via voice command, touchscreen an

Additional features

• Steering column mounted audio controls • Flexible roof-mounted aerial

Vauxhall Connect

*Additional terms and conditions apply to connected services, including customer acceptance of location sharing prior to activation.

• = Standard equipment. O = Optional at extra cost.

	Option code	Edition	Dynamic	Sportive	Elite	Price (£) exc. VAT	Price (£) inc. VAT	
with Traffic Programme a destination entry de: • TomTom [®] live traffic updates points of interest on Profile) r navigated using the touchscreen nd buttons to control apps and music playback.	iO6		0	Ο		200.00	240.00	
			•	•				



HEATING AND VENTILATION

Air conditioning

• Air recirculation facility • Pollen filter • Illuminated controls • Chilled glovebox facility

Electronic climate control

- LCD temperature display Automatic air direction and fan speed with manual override
- Illuminated controls
 Pollen filter
 Chilled glovebox facility

LOAD ACCESS

Side access – Panel Van only

Nearside and offside side-access door:

Nearside sliding side-access door
 Offside sliding side-access door
 Unglazed

Nearside and offside access

Nearside and offside side-access door with fixed windows – Standard on Doublecab: • Fixed window to nearside side-access door • Fixed window to offside side-access door

Nearside and offside side-access door with sliding windows - Doublecab only:
Sliding window to nearside side-access door
Sliding window to offside side-access door

Handsfree electrically operated sliding side-access doors – Panel Van only.

• Keyless open and start • Auto anti-dazzle rear-view mirror

Rear access

Rear solid doors:Twin rear doors • 90°/180° opening

Rear glazed doors:

• Glazed rear doors • 90°/180° opening • Heated rear windows with wash/wipe facility

Tailgate:

• Glazed tailgate • Heated rear windows with wash/wipe facility

Option code	Edition	Dynamic	Sportive	Elite	Price (£) exc. VAT	Price (£ inc. VA
C60	0		•		800.00	960.00
CJ2		0	0	0	500.00	600.00
	1		1			
	•	•	•	•		
8P9	0	0	0	0	100.00	120.00
5B0	0				650.00	780.00
DFO		0	0	0	1,125.00	1,350.00
	•	•	•	•		
J1X	0	0	0	0	200.00	240.00
J1U	0	0	0	0	200.00	240.00

LOAD RESTRAINT

Load anchorage

• Fixed floor-mounted load restraint lashing eyes – Six on L1 and 8 on L2 models

Load lining

• 9mm untreated wooden load floor - Panel Van only. Not available when tailgate option(s) are specifie

• 9mm coated anti-slip wooden load floor with aluminium rails – Not available on Edition Doublecab m

EXTERIOR LIGHTING

Standard lighting

- Lights-on audible warning Reversing lights Hazard warning lights Rear fog lights High-level br
- Side-repeat indicators Daytime running lights LED on Sportive/Elite models

Front fog lights

EXTERIOR CONVENIENCE/STYLING

Appearance Pack

- Body-colour front bumper Body-colour rear bumper (L1 models only) Body-colour rear corner bu
- Body-colour mirror housings and door handles Body-colour side-protection mouldings Chrome
- LED daytime running lights

Windows

• Electrically operated front windows with one-touch up/down facility

Door mirrors

• Foldable electrically adjustable/heated door mirrors

	Option code	Edition	Dynamic	Sportive	Elite	Price (£) exc. VAT	Price (£ inc. VA
ied	CRJ	0	0	0	0	180.00	216.00
models or when tailgate option(s) are specified	CR1	0	0	0	0	225.00	270.00
orake light		•	•	•	•		

oumper with black centre section (L2) ne-effect front grille			•	•	
	•	•	•	•	



MECHANIC	AL	Option code	Edition	Dynamic	Sportive	Elite	Price (£) exc. VAT	Price (£) inc. VAT
Transmission Six-speed manual gearbox: • Front-wheel drive • Transve			•	•	•	•		
Eight-speed automatic tran	ismission							
• Front-wheel drive • Transve	erse engine/gearbox							
Replacing the traditional leve	er, the automatic transmission selection-mode dial/drive wheel is an innovation solution that is both elegant and intuitive.							
 Park, for when the vehicle i Drive, for automatic forwar Neutral, for when the vehice Reverse, for automatic bace For an extra experience of describing Iso go up a gear, the driver is To go down a gear, the driver 	cle is stationary, wheels are free							
Steering								
 Hydraulic power-assisted r 	rack and pinion system • Energy absorbing steering column							
Turning circles	Kerb-to-kerb							
L1/L2	12.4m (40.7ft.)							
Brakes								
Front ventilated disc brakes 304mm x 28mm 					•			
Rear disc brakes: • 290mm x 12mm								
Fuel tank								
• 70 litres (15.4 gallons) capa	city							

• = Standard equipment. \blacktriangle = See price page for details.



MECHANICAL CONTINUED

AdBlue[®] tank

• 22.5 litres (4.95 gallons) capacity

CANbus interface



Tow bar

- Heavy duty removable towing hook with tool (ball and hook)
- Provision for tow bar Towing connector



Tow bar

- Removable monoblock towing ball with tool (ball)
- Provision for tow bar Towing connector



Tow bar

- Removable monoblock towing ball without tool
- Provision for tow bar Towing connector

Option code	Edition	Dynamic	Sportive	Elite	Price (£) exc. VAT	Price (£ inc. VA
	•	•	•	•		
WRF	0	0	0	0	90.00	108.00
8PI	Ο	Ο	Ο	0	400.00	480.00
V76	Ο	Ο	Ο	Ο	300.00	360.00
VQ9	Ο	Ο	Ο	0	400.00	480.00



NEW VIVARO EXTERIOR COLOURS



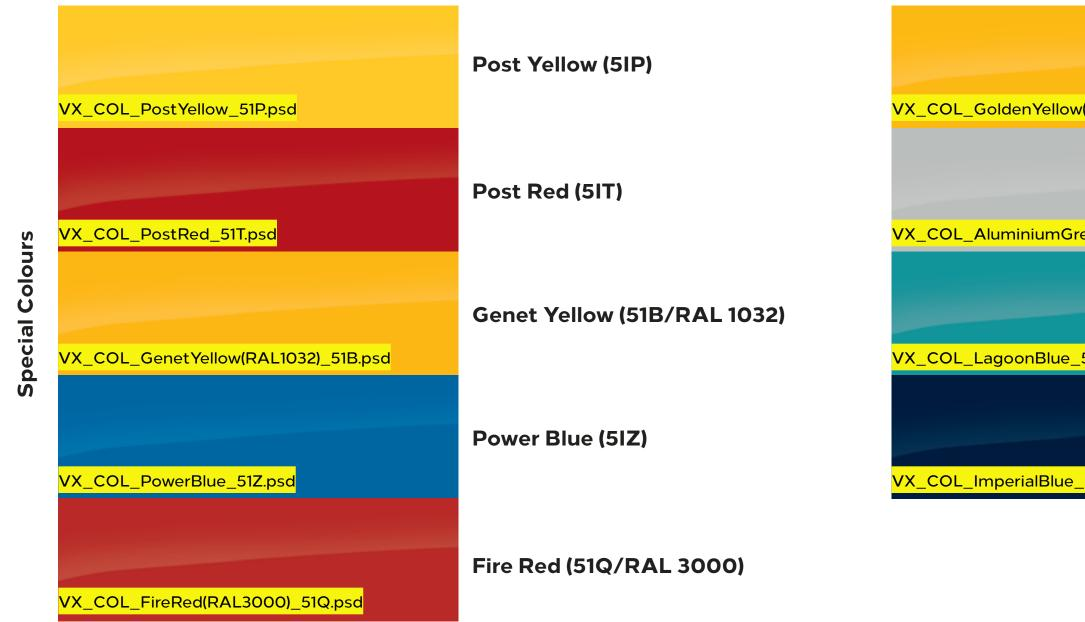
The colours reproduced may vary slightly from the actual paint colour. As a result they should be used as a guide only. Your Vauxhall Retailer has a comprehensive display of our paint samples.

• = Standard equipment. \bigcirc = Optional at extra cost. N/C = No-cost option.

Edition	Dynamic	Sportive	Elite	Price (£) exc. VAT	Price (£) inc. VAT
•	•	•	•		
Ο	Ο	N/C	N/C	500.00	600.00



NEW VIVARO SPECIAL COLOURS



Additional lead-time for special paint will be confirmed at order placement (event 25). Consult Retailer for details.

The colours reproduced may vary slightly from the actual paint colour. As a result they should be used as a guide only. Your Vauxhall Retailer has a comprehensive display of our paint samples.

O = **O**ptional at extra cost.

		Edition	Dynamic	Sportive	Elite	Price (£) exc. VAT	Price (£) inc. VAT
w(RAL1004)_51A.psd	Golden Yellow (51A/RAL 1004)						
i <mark>rey_5JJ.psd</mark>	Aluminium Grey (5JJ)						
<mark>_51F.psd</mark>	Lagoon Blue (5IF)	0	0			800.00	960.00
<mark>e_51Y.psd</mark>	Imperial Blue (5IY)						



NEW VIVARO WHEELS AND TYRES

Full-size spare wheel

All-season tyres

• 215/65 R 17 – Only available when 17-inch wheels are specified.

Tyre inflation kit in lieu of spare wheel



• 215/65 R 16 tyres



16-inch steel wheels with full-diameter wheel trims

215/65 R 16 tyres



17-inch silver alloy wheels

- 215/60 R 17 tyres
- Locking wheel bolts

Option code	Edition	Dynamic	Sportive	Elite	Price (£) exc. VAT	Price (£ inc. VA
Q40	0	0	0	0	200.00	240.00
KTi	N/C	N/C	N/C	N/C	No-cos	t option
	•					
RVF		0	0	•	400.00	480.00



NEW VIVARO WHEELS AND TYRES



17-inch steel wheels with centre cap

215/60 R 17 tyres
Not available on Platform Cab.



17-inch steel wheels with full-diameter wheel trims

• 215/60 R 17 tyres

Option code	Edition	Dynamic	Sportive	Elite	Price (£) exc. VAT	Price (£ inc. VA
RS9	Ο				120.00	144.00
RVE		0	0		200.00	240.00



NEW VIVARO DIESEL ENGINES

Engine	1.5 (100PS) Turbo D Start/Stop BlueInjection	1.5 (120PS) Turbo D Start/Stop BlueInjection	2.0 (120PS) Turbo D Start/Stop BlueInjection
Capacity	1499cc	1499cc	1997cc
Maximum power	100PS (75kW) @ 3500rpm	120PS (88kW) @ 3500rpm	120PS (88kW) @ 3500rpm
Maximum torque	270Nm (184 lb.ft.) @ 1600rpm	300Nm (221 lb.ft.) @ 1750rpm	340Nm (251 lb.ft.) @ 2000rpm
Configuration	4 cylinders, 4 valves per cylinder, double overhead camshafts	4 cylinders, 4 valves per cylinder, double overhead camshafts	4 cylinders, 4 valves per cylinder, double overhead camshafts
Emission compliance	Euro 6D TEMP (6.2)	Euro 6D TEMP (6.2)	Euro 6D TEMP (6.2)
Service interval	25,000 miles or 2 years (whichever occurs sooner)	25,000 miles or 2 years (whichever occurs sooner)	30,000 miles or 2 years (whichever occurs sooner)

Engine	2.0 (150PS) Turbo D Start/Stop BlueInjection	2.0 (180PS) Turbo D Start/Stop BlueInjection
Capacity	1997cc	1997cc
Maximum power	150PS (110kW) @ 3500rpm	180PS (130kW) @ 3500rpm
Maximum torque	370Nm (273 lb.ft.) @ 2000rpm	400Nm (295 lb.ft.) @ 2000rpm
Configuration	4 cylinders, 4 valves per cylinder, double overhead camshafts	4 cylinders, 4 valves per cylinder, double overhead camshafts
Emission compliance	Euro 6D TEMP (6.2)	Euro 6D TEMP (6.2)
Service interval	30,000 miles or 2 years (whichever occurs sooner)	30,000 miles or 2 years (whichever occurs sooner)

NEW VIVARO DIMENSIONS

Loadspace Dimensions	L1	L2	Loadspace Volumes cu.m (cu.ft.)	L1	L2
Maximum length at load floor – Panel Van	2512 (98.9)	2862 (112.7)	Panel Van	5.3 (187.2)	6.1 (215.4)
Mid-height load length – Panel Van	2185 (86.0)	2535 (99.8)	Panel Van with load-through facility	5.8 (204.8)	6.6 (233.1)
Maximum length with load-through facility maximum length to front footwell – Panel Van	3674 (144.6)	4024 (158.4)	Doublecab	3.2 (113.0)	4.0 (141.3)
Maximum length at load floor – Doublecab	2017 (79.4)	2365 (93.1)	Doublecab with folding bulkhead	4.7 (166.0)	5.5 (194.2)
	· · ·		Exterior dimensions		
Mid-height load length behind rear seats – Doublecab	1352 (53.3)	1700 (66.9)	Overall length	4959 (129.0)	5309 (209.0)
Maximum length at load floor – Doublecab with folding bulkhead (bench seat down)	2018 (79.5)	2367 (93.2)	Width – including door mirrors	2204 (86.8)	2204 (86.8)
Maximum length at load floor – Doublecab with folding	2020 (70.0)		Width – excluding door mirrors	1920 (75.6)	1920 (75.6)
bulkhead (bench seat folded up)	2029 (79.9)	2376 (93.5)	Height – standard payload	1905 (75.0)	_
Maximum width	1636 (64.4)	1636 (64.4)	Height – increased payload	1940 (76.4)	1935 (76.2)
Width between wheel arches	1258 (49.5)	1258 (49.5)	Height – Platform Cab	1930 (76.0)	_
Maximum height	1397 (55.0)	1397 (55.0)	Wheelbase	3275 (129.0)	3275 (129.0)
Loadspace Access millimetres (inches)			Front overhang	881 (34.7)	881 (34.7)
Side door aperture height	1241 (48.8)	1241 (48.8)	Rear overhang	803 (31.6)	1153 (45.4)
Side door aperture width	935 (36.8)	935 (36.8)	Ground clearance	150 (5.9)	150 (5.9)
Rear door aperture height	1220 (48.0)	1220 (48.0)			
Rear door aperture width	1282 (50.5)	1282 (50.5)			
Loading height – Maximum	613 (24.1)	633 (24.9)			
Loading height – Minimum	544 (21.4)	600 (23.6)			

NEW MOVANO RANGE HIGHLIGHTS



EDITION PANEL VAN

Standard features include:

Infotainment:

- AM/FM/DAB digital radio CD/MP3 Player
- Bluetooth[®] connectivity
- USB audio connection with iPod control
- Two 15-watt speakers
- RDS with Traffic Programme

Safety/security:

- Driver's airbag
- Height-adjustable outer front seatbelts
- Nearside blind spot/junction mirror (in front passenger sunvisor)
- Wide-angle mirror on driver's side
- Electronic stability programme with traction control
- Side wind assist
- Anti-lock braking system
- Full-height steel bulkhead
- Electronic engine deadlock immobiliser
- Remote control central door deadlocking with selective door locking
- Automatic lighting control with tunnel detection
- Internal lockable cargo doors
- Under-floor spare wheel storage Wind down only when rear doors opened

Interior convenience/styling:

- Height-adjustable steering wheel
- Adjustable driver's seat with armrest
- Dual front passengers' bench seat
- 12-volt accessory socket
- Overhead storage shelf and 11L lidded glovebox
- Floor-mounted, load-securing eyes

Exterior convenience/styling:

- Rain-sensitive windscreen wipers
- Electrically operated front windows
- Foldable electrically adjustable/ heated mirrors
- Easy access nearside sliding side-access door
- Unglazed rear doors

Mechanical:

- 80-litre fuel tank
- 26-litre AdBlue tank
- 95Ah maintenance-free battery (105Ah on Tecshift models)
- 185A alternator



DOUBLECAB

Features over Panel Van:

- Fixed windows to standard nearside sliding side-access door and opposite body panel
- Dual front passengers' multi-function office bench seat, featuring flat-folding backrest with twin drinks holders, flat work surface, swivelling tray and underseat storage
- Four-individually contoured rear seats
- Inertia-reel lap and diagonal seatbelts
- Padded head restraints
- Full-length tray under rear seat cushion
- Full-height ABS plastic bulkhead with window



CHASSIS/CREW/ **PLATFORM CAB MODELS**

Chassis Cab, Crew Cab and Platform Cab models provide the perfect base for one of three factory-built conversions: Tipper, Dropside or Box Van. They also provide an excellent base for a wide variety of specialist body conversions.

Chassis/Crew Cab:

- Box section chassis rails
- Wide top sections with built-in mounting points
- Rear under-run bar (4500 models only)
- Crew Cab models additionally feature a four passenger rear bench seat with underseat storage

Platform Cab:

Ideal for those conversions requiring a low floor and walk-through access from the cab.




Fuel economy mpg (litres/100km)#										
Minimum Mass (kg)*	Maximum Payload (kg)*	Urban driving	Extra-urban driving	Combined figure	CO₂ (g/km)#	Price (£) exc. VAT	On-the-road RRP (£) exc. VA			
1880	920	42.0 - 42.2 (6.7 - 6.7)	38.7 - 42.2 (7.3 - 6.7)	39.9 - 42.2 (7.1 - 6.7)	187 – 177	28,655.00	29,558.33			
1880	1420	42.0 - 42.2 (6.7 - 6.7)	38.7 – 42.2 (7.3 – 6.7)	39.9 – 42.2 (7.1 – 6.7)	187 – 177	29,905.00	30,808.33			
1880	1620	42.0 - 42.2 (6.7 - 6.7)	38.7 – 42.2 (7.3 – 6.7)	39.9 – 42.2 (7.1 – 6.7)	187 – 177	30,555.00	31,458.33			
1880	1620	51.6 – 53.2 (5.5 – 5.3)	43.7 - 46.3 (6.5 - 6.1)	46.3 - 48.4 (6.1 - 5.8)	161 – 154	31,665.00	32,568.33			
1902	898	42.0 - 42.2 (6.7 - 6.7)	38.7 – 42.2 (7.3 – 6.7)	39.9 – 42.2 (7.1 – 6.7)	187 – 177	29,255.00	30,158.33			
1902	1398	42.0 - 42.2 (6.7 - 6.7)	38.7 – 42.2 (7.3 – 6.7)	39.9 – 42.2 (7.1 – 6.7)	187 – 177	30,505.00	31,408.33			
1902	1598	42.0 - 42.2 (6.7 - 6.7)	38.7 – 42.2 (7.3 – 6.7)	39.9 – 42.2 (7.1 – 6.7)	187 – 177	31,155.00	32,058.33			
1902	1598	51.6 – 53.2 (5.5 – 5.3)	43.7 - 46.0 (6.5 - 6.1)	46.3 - 48.5 (6.1 - 5.8)	161 – 154	32,265.00	33,168.33			
1971	1329	42.0 - 42.2 (6.7 - 6.7)	38.7 – 42.2 (7.3 – 6.7)	39.9 – 42.1 (7.1 – 6.7)	187 – 177	31,860.00	32,763.33			
1971	1529	42.0 - 42.2 (6.7 - 6.7)	38.7 – 42.2 (7.3 – 6.7)	39.9 – 42.1 (7.1 – 6.7)	187 – 177	32,510.00	33,413.33			
1971	1529	51.6 – 53.2 (5.5 – 5.3)	43.7 - 46.0 (6.5 - 6.1)	46.3 - 48.4 (6.1 - 5.8)	161 – 154	33,620.00	34,523.33			
tba	tba	tba	tba	tba	tba	35,745.00	36,648.33			
	Mass (kg)* 1880 1880 1880 1880 1880 1902 190 190	Mass (kg)* Payload (kg)* 1880 920 1880 1420 1880 1620 1880 1620 1880 1620 1902 898 1902 1398 1902 1598 1902 1598 1901 1529 1971 1529 1971 1529	Mass (kg)* Payload (kg)* Urban driving 1880 920 42.0 - 42.2 (6.7 - 6.7) 1880 1420 42.0 - 42.2 (6.7 - 6.7) 1880 1620 42.0 - 42.2 (6.7 - 6.7) 1880 1620 51.6 - 53.2 (5.5 - 5.3) 1902 898 42.0 - 42.2 (6.7 - 6.7) 1902 1398 42.0 - 42.2 (6.7 - 6.7) 1902 1598 42.0 - 42.2 (6.7 - 6.7) 1902 1598 42.0 - 42.2 (6.7 - 6.7) 1902 1598 51.6 - 53.2 (5.5 - 5.3) 1902 1598 42.0 - 42.2 (6.7 - 6.7) 1903 1598 51.6 - 53.2 (5.5 - 5.3) 1904 1598 51.6 - 53.2 (5.5 - 5.3) 1905 1529 42.0 - 42.2 (6.7 - 6.7) 1971 1329 42.0 - 42.2 (6.7 - 6.7) 1971 1529 42.0 - 42.2 (6.7 - 6.7) 1971 1529 51.6 - 53.2 (5.5 - 5.3)	Mass (kg)*Payload (kg)*Urban drivingdriving188092042.0 - 42.2 (6.7 - 6.7)38.7 - 42.2 (7.3 - 6.7)1880142042.0 - 42.2 (6.7 - 6.7)38.7 - 42.2 (7.3 - 6.7)1880162042.0 - 42.2 (6.7 - 6.7)38.7 - 42.2 (7.3 - 6.7)1880162051.6 - 53.2 (5.5 - 5.3)43.7 - 46.3 (6.5 - 6.1)190289842.0 - 42.2 (6.7 - 6.7)38.7 - 42.2 (7.3 - 6.7)1902139842.0 - 42.2 (6.7 - 6.7)38.7 - 42.2 (7.3 - 6.7)1902159842.0 - 42.2 (6.7 - 6.7)38.7 - 42.2 (7.3 - 6.7)1902159851.6 - 53.2 (5.5 - 5.3)43.7 - 46.0 (6.5 - 6.1)1901152942.0 - 42.2 (6.7 - 6.7)38.7 - 42.2 (7.3 - 6.7)1971132942.0 - 42.2 (6.7 - 6.7)38.7 - 42.2 (7.3 - 6.7)1971152951.6 - 53.2 (5.5 - 5.3)43.7 - 46.0 (6.5 - 6.1)1971152951.6 - 53.2 (5.5 - 5.3)43.7 - 46.0 (6.5 - 6.1)	Mass (kg)*Payload (kg)*Urban drivingdrivingfigure188092042.0 - 42.2 (6.7 - 6.7)38.7 - 42.2 (7.3 - 6.7)39.9 - 42.2 (7.1 - 6.7)1880142042.0 - 42.2 (6.7 - 6.7)38.7 - 42.2 (7.3 - 6.7)39.9 - 42.2 (7.1 - 6.7)1880162042.0 - 42.2 (6.7 - 6.7)38.7 - 42.2 (7.3 - 6.7)39.9 - 42.2 (7.1 - 6.7)1880162051.6 - 53.2 (5.5 - 5.3)43.7 - 46.3 (6.5 - 6.1)46.3 - 48.4 (6.1 - 5.8)190289842.0 - 42.2 (6.7 - 6.7)38.7 - 42.2 (7.3 - 6.7)39.9 - 42.2 (7.1 - 6.7)1902139842.0 - 42.2 (6.7 - 6.7)38.7 - 42.2 (7.3 - 6.7)39.9 - 42.2 (7.1 - 6.7)1902159842.0 - 42.2 (6.7 - 6.7)38.7 - 42.2 (7.3 - 6.7)39.9 - 42.2 (7.1 - 6.7)1902159851.6 - 53.2 (5.5 - 5.3)43.7 - 46.0 (6.5 - 6.1)46.3 - 48.5 (6.1 - 5.8)1902159851.6 - 53.2 (5.5 - 5.3)43.7 - 46.0 (6.5 - 6.1)46.3 - 48.5 (6.1 - 5.8)1901132942.0 - 42.2 (6.7 - 6.7)38.7 - 42.2 (7.3 - 6.7)39.9 - 42.1 (7.1 - 6.7)1971132942.0 - 42.2 (6.7 - 6.7)38.7 - 42.2 (7.3 - 6.7)39.9 - 42.1 (7.1 - 6.7)1971152942.0 - 42.2 (6.7 - 6.7)38.7 - 42.2 (7.3 - 6.7)39.9 - 42.1 (7.1 - 6.7)1971152951.6 - 53.2 (5.5 - 5.3)43.7 - 46.0 (6.5 - 6.1)46.3 - 48.4 (6.1 - 5.8)1971152951.6 - 53.2 (5.5 - 5.3)43.7 - 46.0 (6.5 - 6.1)46.3 - 48.4 (6.1 - 5.8)	Mass (kg)*Payload (kg)*Urban drivingdrivingfigureCO2 (g/km)*188092042.0 - 42.2 (6.7 - 6.7)38.7 - 42.2 (7.3 - 6.7)39.9 - 42.2 (7.1 - 6.7)187 - 1771880142042.0 - 42.2 (6.7 - 6.7)38.7 - 42.2 (7.3 - 6.7)39.9 - 42.2 (7.1 - 6.7)187 - 1771880162042.0 - 42.2 (6.7 - 6.7)38.7 - 42.2 (7.3 - 6.7)39.9 - 42.2 (7.1 - 6.7)187 - 1771880162051.6 - 53.2 (5.5 - 5.3)43.7 - 46.3 (6.5 - 6.1)46.3 - 48.4 (6.1 - 5.8)161 - 154190289842.0 - 42.2 (6.7 - 6.7)38.7 - 42.2 (7.3 - 6.7)39.9 - 42.2 (7.1 - 6.7)187 - 1771902139842.0 - 42.2 (6.7 - 6.7)38.7 - 42.2 (7.3 - 6.7)39.9 - 42.2 (7.1 - 6.7)187 - 1771902159842.0 - 42.2 (6.7 - 6.7)38.7 - 42.2 (7.3 - 6.7)39.9 - 42.2 (7.1 - 6.7)187 - 1771902159851.6 - 53.2 (5.5 - 5.3)43.7 - 46.0 (6.5 - 6.1)46.3 - 48.5 (6.1 - 5.8)161 - 1541902159851.6 - 53.2 (5.5 - 5.3)43.7 - 46.0 (6.5 - 6.1)46.3 - 48.5 (6.1 - 5.8)161 - 1541902159851.6 - 53.2 (5.5 - 5.3)43.7 - 46.0 (6.5 - 6.1)39.9 - 42.1 (7.1 - 6.7)187 - 1771971132942.0 - 42.2 (6.7 - 6.7)38.7 - 42.2 (7.3 - 6.7)39.9 - 42.1 (7.1 - 6.7)187 - 1771971152942.0 - 42.2 (6.7 - 6.7)38.7 - 42.2 (7.3 - 6.7)39.9 - 42.1 (7.1 - 6.7)187 - 1771971152951.6 - 53.2 (5.5 - 5.3)43.7 - 46.0 (6.5 - 6.1)46.3 - 48.4 (6.1 - 5.8) <t< td=""><td>Mass (kg)*Payload (kg)*Urban drivingdrivingfigureCO2 (g/km)*exc. VAT188092042.0 - 42.2 (6.7 - 6.7)38.7 - 42.2 (7.3 - 6.7)39.9 - 42.2 (7.1 - 6.7)187 - 17728.655.001880142042.0 - 42.2 (6.7 - 6.7)38.7 - 42.2 (7.3 - 6.7)39.9 - 42.2 (7.1 - 6.7)187 - 17729.905.001880162042.0 - 42.2 (6.7 - 6.7)38.7 - 42.2 (7.3 - 6.7)39.9 - 42.2 (7.1 - 6.7)187 - 17730.555.001880162051.6 - 53.2 (5.5 - 5.3)43.7 - 46.3 (6.5 - 6.1)46.3 - 48.4 (6.1 - 5.8)161 - 15431.665.00190289842.0 - 42.2 (6.7 - 6.7)38.7 - 42.2 (7.3 - 6.7)39.9 - 42.2 (7.1 - 6.7)187 - 17729.255.001902139842.0 - 42.2 (6.7 - 6.7)38.7 - 42.2 (7.3 - 6.7)39.9 - 42.2 (7.1 - 6.7)187 - 17730.505.001902159842.0 - 42.2 (6.7 - 6.7)38.7 - 42.2 (7.3 - 6.7)39.9 - 42.2 (7.1 - 6.7)187 - 17730.505.001902159851.6 - 53.2 (5.5 - 5.3)43.7 - 46.0 (6.5 - 6.1)46.3 - 48.5 (6.1 - 5.8)161 - 15432.265.001902159851.6 - 53.2 (5.5 - 5.3)38.7 - 42.2 (7.3 - 6.7)39.9 - 42.1 (7.1 - 6.7)187 - 17731.860.001901152942.0 - 42.2 (6.7 - 6.7)38.7 - 42.2 (7.3 - 6.7)39.9 - 42.1 (7.1 - 6.7)187 - 17731.860.001971152942.0 - 42.2 (6.7 - 6.7)38.7 - 42.2 (7.3 - 6.7)39.9 - 42.1 (7.1 - 6.7)187 - 17732.510.001971152951.6 - 53.2 (5.5 - 5.3)<</td></t<>	Mass (kg)*Payload (kg)*Urban drivingdrivingfigureCO2 (g/km)*exc. VAT188092042.0 - 42.2 (6.7 - 6.7)38.7 - 42.2 (7.3 - 6.7)39.9 - 42.2 (7.1 - 6.7)187 - 17728.655.001880142042.0 - 42.2 (6.7 - 6.7)38.7 - 42.2 (7.3 - 6.7)39.9 - 42.2 (7.1 - 6.7)187 - 17729.905.001880162042.0 - 42.2 (6.7 - 6.7)38.7 - 42.2 (7.3 - 6.7)39.9 - 42.2 (7.1 - 6.7)187 - 17730.555.001880162051.6 - 53.2 (5.5 - 5.3)43.7 - 46.3 (6.5 - 6.1)46.3 - 48.4 (6.1 - 5.8)161 - 15431.665.00190289842.0 - 42.2 (6.7 - 6.7)38.7 - 42.2 (7.3 - 6.7)39.9 - 42.2 (7.1 - 6.7)187 - 17729.255.001902139842.0 - 42.2 (6.7 - 6.7)38.7 - 42.2 (7.3 - 6.7)39.9 - 42.2 (7.1 - 6.7)187 - 17730.505.001902159842.0 - 42.2 (6.7 - 6.7)38.7 - 42.2 (7.3 - 6.7)39.9 - 42.2 (7.1 - 6.7)187 - 17730.505.001902159851.6 - 53.2 (5.5 - 5.3)43.7 - 46.0 (6.5 - 6.1)46.3 - 48.5 (6.1 - 5.8)161 - 15432.265.001902159851.6 - 53.2 (5.5 - 5.3)38.7 - 42.2 (7.3 - 6.7)39.9 - 42.1 (7.1 - 6.7)187 - 17731.860.001901152942.0 - 42.2 (6.7 - 6.7)38.7 - 42.2 (7.3 - 6.7)39.9 - 42.1 (7.1 - 6.7)187 - 17731.860.001971152942.0 - 42.2 (6.7 - 6.7)38.7 - 42.2 (7.3 - 6.7)39.9 - 42.1 (7.1 - 6.7)187 - 17732.510.001971152951.6 - 53.2 (5.5 - 5.3)<			

Please note: On-the-road recommended retail prices (RRP) include number plates and delivery to Retailer of £583.33, 12 months' Vehicle Excise Duty (£265.00) and new vehicle first registration fee of £55.00. Excludes fuel and insurance. All Movanos include Bluelniection, Vehicles with Bluelniection technology will need regular AdBlue® top-ups also between servicing requirements. An indicator integrated into the on-board computer will warn you when you need to top ups also between servicing requirements.

All Movanos include BlueInjection. Vehicles with BlueInjection technology will need regular AdBlue[®] top-ups also between servicing requirements. An indicator integrated into the on-board computer will warn you when you need to top up. More information under www.vauxhall.co.uk/adblue. In accordance with regulations R (EC) No. 715/2007 and R (EC) No. 692/2008 (in the versions respectively applicable).

[#]Fuel consumption data and CO₂ emission data are determined using the Worldwide harmonized Light vehicles Test Procedure (WLTP), and the relevant values are translated back to allow the comparability into NEDC, according to regulations R (EC) No. 715/2007, R (EU) No. 2017/1153 and R (EU) No. 2017/1151. The values do not take into account in particular use and driving conditions, equipment or options and may vary depending on the format of tyres. For more information on official fuel consumption and CO₂ emission values, please read the guidelines at http://vanfueldata.dft.gov.uk/



			Fuel	economy mpg (litres/10	Okm)#			
	Minimum Mass (kg)*	Maximum Payload (kg)*	Urban driving	Extra-urban driving	Combined figure	CO₂ (g/km)#	Price (£) exc. VAT	On-the-road RRP (£) exc. VA
L2 H3 FWD EDITION PANEL VAN EURO 6D TEMP								
3500 2.3 (135PS) Turbo D	2000	1500	42.0 - 42.2 (6.7 - 6.7)	38.7 - 42.2 (7.3 - 6.7)	39.9 – 42.2 (7.1 – 6.7)	187 – 177	33,210.00	34,113.33
3500 2.3 (150PS) Turbo D Start/Stop	2000	1500	51.6 – 53.2 (5.5 – 5.3)	43.7 - 46.0 (6.5 - 6.1)	46.3 - 48.5 (6.1 - 5.8)	161 – 154	34,320.00	35,223.33
3500 2.3 (180PS) Turbo D Start/Stop Tecshift	tba	tba	tba	tba	tba	tba	36,445.00	37,348.33
L3 H2 FWD EDITION PANEL VAN EURO 6D TEMP								
3500 2.3 (135PS) Turbo D	2069	1431	42.0 - 42.2 (6.7 - 6.7)	38.7 - 42.2 (7.3 - 6.7)	39.9 – 42.2 (7.1 – 6.7)	187 – 177	33,210.00	34,113.33
3500 2.3 (150PS) Turbo D Start/Stop	2069	1431	51.6 – 53.2 (5.5 – 5.3)	43.7 - 46.0 (6.5 - 6.1)	46.3 - 48.4 (6.1 - 5.8)	161 – 154	34,320.00	35,223.33
3500 2.3 (180PS) Turbo D Start/Stop	2069	1431	41.7 - 46.3 (6.8 - 6.1)	38.7 - 40.2 (7.3 - 7.0)	40.8 - 41.2 (6.9 - 6.9)	183 – 175	35,570.00	36,473.33
3500 2.3 (180PS) Turbo D Start/Stop Tecshift	tba	tba	tba	tba	tba	tba	36,445.00	37,348.33
L3 H3 FWD EDITION PANEL VAN EURO 6D TEMP								
3500 2.3 (135PS) Turbo D	2076	1424	42.0 - 42.2 (6.7 - 6.7)	38.7 - 42.2 (7.3 - 6.7)	39.9 - 42.2 (7.1 - 6.7)	187 – 177	33,910.00	34,813.33
3500 2.3 (150PS) Turbo D Start/Stop	2076	1424	51.6 – 53.2 (5.5 – 5.3)	43.7 - 46.0 (6.5 - 6.1)	46.3 - 48.4 (6.1 - 5.8)	161 – 154	35,020.00	35,923.33

Please note: On-the-road recommended retail prices (RRP) include number plates and delivery to Retailer of £583.33, 12 months' Vehicle Excise Duty (£265.00) and new vehicle first registration fee of £55.00. Excludes fuel and insurance.

All Movanos include BlueInjection. Vehicles with BlueInjection technology will need regular AdBlue[®] top-ups also between servicing requirements. An indicator integrated into the on-board computer will warn you when you need to top up. More information under www.vauxhall.co.uk/adblue. In accordance with regulations R (EC) No. 715/2007 and R (EC) No. 692/2008 (in the versions respectively applicable).

[#]Fuel consumption data and CO₂ emission data are determined using the Worldwide harmonized Light vehicles Test Procedure (WLTP), and the relevant values are translated back to allow the comparability into NEDC, according to regulations R (EC) No. 715/2007, R (EU) No. 2017/1153 and R (EU) No. 2017/1151. The values do not take into account in particular use and driving conditions, equipment or options and may vary depending on the format of tyres. For more information on official fuel consumption and CO₂ emission values, please read the guidelines at http://vanfueldata.dft.gov.uk/



			Fuele	conomy mpg (litres/10	Okm)#			
	Minimum Mass (kg)*	Maximum Payload (kg)*	Urban driving	Extra-urban driving	Combined figure	CO₂ (g/km)#	Price (£) exc. VAT	On-the-road RRP (£) exc. VA
L3 H2 RWD EDITION PANEL VAN EURO VId								
3500 2.3 (130PS) Turbo D	2297	1203	30.0 (9.4)	34.8 (8.1)	32.8 (8.6)	224	34,510.00	35,413.33
3500 2.3 (145PS) Turbo D Start/Stop	2297	1203	34.0 (8.3)	35.3 (8.0)	34.8 (8.1)	211	35,620.00	36,523.33
3500 DRW 2.3 (130PS) Turbo D	2352	1148	29.1 (9.7)	33.2 (8.5)	31.4 (9.0)	233	35,110.00	36,013.33
3500 DRW 2.3 (145PS) Turbo D Start/Stop	2352	1148	31.7 (8.9)	33.6 (8.4)	32.8 (8.6)	225	36,220.00	37,123.33
4500 DRW 2.3 (130PS) Turbo D Tacho	2352	2148	N/A (N2)	N/A (N2)	N/A (N2)	N/A (N2)	36,765.00	37,568.33
4500 DRW 2.3 (165PS) Turbo D Start/Stop Tacho	2352	2148	N/A (N2)	N/A (N2)	N/A (N2)	N/A (N2)	39,125.00	39,928.33
L3 H3 RWD EDITION PANEL VAN EURO VId								
3500 2.3 (130PS) Turbo D	2315	1185	30.0 (9.4)	34.8 (8.1)	32.8 (8.6)	224	35,210.00	36,113.33
3500 2.3 (145PS) Turbo D Start/Stop	2315	1185	34.0 (8.3)	35.3 (8.0)	34.8 (8.1)	211	36,320.00	37,223.33
3500 DRW 2.3 (130PS) Turbo D	2375	1125	29.1 (9.7)	33.2 (8.5)	31.4 (9.0)	233	35,810.00	36,713.33
3500 DRW 2.3 (145PS) Turbo D Start/Stop	2375	1125	31.7 (8.9)	33.6 (8.4)	32.8 (8.6)	225	36,920.00	37,823.33
4500 DRW 2.3 (130PS) Turbo D Tacho	2375	2125	N/A (N2)	N/A (N2)	N/A (N2)	N/A (N2)	37,465.00	38,268.33
4500 DRW 2.3 (165PS) Turbo D Start/Stop Tacho	2375	2125	N/A (N2)	N/A (N2)	N/A (N2)	N/A (N2)	39,825.00	40,628.33

DRW = Dual Rear Wheels.

Please note: On-the-road recommended retail prices (RRP) include number plates and delivery to Retailer of £583.33, 12 months' Vehicle Excise Duty at £265.00 (£165.00 on 4500kg models) and new vehicle first registration fee of £55.00. Excludes fuel and insurance. All Movanos include BlueInjection. Vehicles with BlueInjection technology will need regular AdBlue® top-ups also between servicing requirements. An indicator integrated into the on-board computer will warn you when you need to top up. More information under www.vauxhall.co.uk/adblue. In accordance with regulations R (EC) No. 715/2007 and R (EC) No. 692/2008 (in the versions respectively applicable). #Fuel consumption and CO₂ data is official government environmental data, tested in accordance with the relevant EU directive. Official EU-regulated test data is provided for comparison purposes. The values do not take into account in particular use and driving conditions, equipment or options and may vary depending on the format of tyres. For more information on official fuel consumption and CO₂ emission values, please read the guidelines at http://vanfueldata.dft.gov.uk/



			Fuele	economy mpg (litres/10	Okm)#			
	Minimum Mass (kg)*	Maximum Payload (kg)*	Urban driving	Extra-urban driving	Combined figure	CO₂ (g/km)#	Price (£) exc. VAT	On-the-road RRP (£) exc. VA
L4 H2 RWD EDITION PANEL VAN EURO VId								
3500 2.3 (130PS) Turbo D	2296	1204	30.0 (9.4)	34.8 (8.1)	32.8 (8.6)	224	35,410.00	36,313.33
3500 2.3 (145PS) Turbo D Start/Stop	2296	1204	34.0 (8.3)	35.3 (8.0)	34.8 (8.1)	211	36,520.00	37,423.33
3500 2.3 (165PS) Turbo D Start/Stop	2296	1204	34.0 (8.3)	35.3 (8.0)	34.8 (8.1)	211	37,770.00	38,673.33
3500 DRW 2.3 (130PS) Turbo D	2392	1108	29.1 (9.7)	33.2 (8.5)	31.4 (9.0)	233	36,010.00	36,913.33
3500 DRW 2.3 (145PS) Turbo D Start/Stop	2392	1108	31.7 (8.9)	33.6 (8.4)	32.8 (8.6)	225	37,120.00	38,023.33
4500 DRW 2.3 (130PS) Turbo D Tacho	2392	2108	N/A (N2)	N/A (N2)	N/A (N2)	N/A (N2)	37,665.00	38,468.33
4500 DRW 2.3 (165PS) Turbo D Start/Stop Tacho	2392	2108	N/A (N2)	N/A (N2)	N/A (N2)	N/A (N2)	40,025.00	40,828.33
L4 H3 RWD EDITION PANEL VAN EURO VId								
3500 2.3 (130PS) Turbo D	2343	1157	30.0 (9.4)	34.8 (8.1)	32.8 (8.6)	224	36,110.00	37,013.33
3500 2.3 (145PS) Turbo D Start/Stop	2343	1157	34.0 (8.3)	35.3 (8.0)	34.8 (8.1)	211	37,220.00	38,123.33
3500 2.3 (165PS) Turbo D Start/Stop	2343	1157	34.0 (8.3)	35.3 (8.0)	34.8 (8.1)	211	38,470.00	39,373.33
3500 DRW 2.3 (130PS) Turbo D	2463	1037	29.1 (9.7)	33.2 (8.5)	31.4 (9.0)	233	36,710.00	37,613.33
3500 DRW 2.3 (145PS) Turbo D Start/Stop	2463	1037	31.7 (8.9)	33.6 (8.4)	32.8 (8.6)	225	37,820.00	38,723.33
4500 DRW 2.3 (130PS) Turbo D Tacho	2463	2037	N/A (N2)	N/A (N2)	N/A (N2)	N/A (N2)	38,365.00	39,168.33
4500 DRW 2.3 (165PS) Turbo D Start/Stop Tacho	2463	2037	N/A (N2)	N/A (N2)	N/A (N2)	N/A (N2)	40,725.00	41,528.33

DRW = Dual Rear Wheels.

Please note: On-the-road recommended retail prices (RRP) include number plates and delivery to Retailer of £583.33, 12 months' Vehicle Excise Duty at £265.00 (£165.00 on 4500kg models) and new vehicle first registration fee of £55.00. Excludes fuel and insurance. All Movanos include BlueInjection. Vehicles with BlueInjection technology will need regular AdBlue[®] top-ups also between servicing requirements. An indicator integrated into the on-board computer will warn you when you need to top up. More information under www.vauxhall.co.uk/adblue. In accordance with regulations R (EC) No. 715/2007 and R (EC) No. 692/2008 (in the versions respectively applicable). *Fuel consumption and CO₂ data is official government environmental data, tested in accordance with the relevant EU directive. Official EU-regulated test data is provided for comparison purposes. The values do not take into account in particular use and driving conditions, equipment or options and may vary depending on the format of tyres. For more information on official fuel consumption and CO₂ emission values, please read the guidelines at http://vanfueldata.dft.gov.uk/

*For definitions please refer to Glossary of Terms.

hd /AT

NEW MOVANO DOUBLECAB PRICES

Fuel economy mpg (litres/100km)#										
Minimum Mass (kg)*	Maximum Payload (kg)*	Urban driving	Extra-urban driving	Combined figure	CO₂ (g/km)#	Price (£) exc. VAT	On-the-road RRP (£) exc. VA			
2167	1333	42.0 - 42.2 (6.7 - 6.7)	38.7 - 42.2 (7.3 - 6.7)	39.9 – 42.2 (7.1 – 6.7)	187 – 177	34,160.00	35,063.33			
2167	1333	53.2 – 51.6 (5.3 – 5.5)	43.7 - 46.0 (6.5 - 6.1)	46.3 - 48.5 (6.1 - 5.8)	161 – 154	35,270.00	36,173.33			
2262	1238	42.0 - 42.2 (6.7 - 6.7)	38.7 - 42.2 (7.3 - 6.7)	39.9 – 42.2 (7.1 – 6.7)	187 – 177	34,860.00	35,763.33			
2262	1238	53.2 – 51.6 (5.3 – 5.5)	43.7 - 46.0 (6.5 - 6.1)	46.3 - 48.5 (6.1 - 5.8)	161 – 154	35,970.00	36,873.33			
2490	1010	30.0 (9.4)	34.8 (8.1)	32.8 (8.6)	224	36,160.00	37,063.33			
2490	1010	34.0 (8.3)	35.3 (8.0)	34.8 (8.1)	211	37,270.00	38,173.33			
	Mass (kg)* 2167 2167 2262 2262 2262 2490	Mass (kg)* Payload (kg)* 2167 1333 2167 1333 2167 1333 2262 1238 2262 1238 2262 1238 2262 1238 1010 1010	Minimum Mass (kg)*Maximum Payload (kg)*Urban driving2167133342.0 - 42.2 (6.7 - 6.7)2167133353.2 - 51.6 (5.3 - 5.5)2262123842.0 - 42.2 (6.7 - 6.7)2262123853.2 - 51.6 (5.3 - 5.5)2262101030.0 (9.4)	Minimum Mass (kg)*Maximum Payload (kg)*Urban drivingExtra-urban driving2167133342.0 - 42.2 (6.7 - 6.7)38.7 - 42.2 (7.3 - 6.7)2167133353.2 - 51.6 (5.3 - 5.5)43.7 - 46.0 (6.5 - 6.1)2262123842.0 - 42.2 (6.7 - 6.7)38.7 - 42.2 (7.3 - 6.7)2262123853.2 - 51.6 (5.3 - 5.5)43.7 - 46.0 (6.5 - 6.1)2262123853.2 - 51.6 (5.3 - 5.5)43.7 - 46.0 (6.5 - 6.1)2262123853.2 - 51.6 (5.3 - 5.5)43.7 - 46.0 (6.5 - 6.1)2262123853.2 - 51.6 (5.3 - 5.5)43.7 - 46.0 (6.5 - 6.1)2490101030.0 (9.4)34.8 (8.1)	Minimum Mass (kg)*Maximum Payload (kg)*Urban drivingExtra-urban drivingCombined 	Minimum Mass (kg)*Maximum Payload (kg)*Urban drivingExtra-urban drivingCombined figureCO2 (g/km)#2167133342.0 - 42.2 (6.7 - 6.7)38.7 - 42.2 (7.3 - 6.7)39.9 - 42.2 (7.1 - 6.7)187 - 1772167133353.2 - 51.6 (5.3 - 5.5)43.7 - 46.0 (6.5 - 6.1)46.3 - 48.5 (6.1 - 5.8)161 - 1542262123842.0 - 42.2 (6.7 - 6.7)38.7 - 42.2 (7.3 - 6.7)39.9 - 42.2 (7.1 - 6.7)187 - 1772262123853.2 - 51.6 (5.3 - 5.5)43.7 - 46.0 (6.5 - 6.1)46.3 - 48.5 (6.1 - 5.8)161 - 1542262123853.2 - 51.6 (5.3 - 5.5)43.7 - 46.0 (6.5 - 6.1)46.3 - 48.5 (6.1 - 5.8)161 - 1542262123853.2 - 51.6 (5.3 - 5.5)43.7 - 46.0 (6.5 - 6.1)46.3 - 48.5 (6.1 - 5.8)161 - 1542490101030.0 (9.4)34.8 (8.1)32.8 (8.6)224	Minimum Mass (kg)*Maximum Payload (kg)*Urban drivingExtra-urban drivingCombined figureCO2 (g/km)#Price (£) exc. VAT2167133342.0 - 42.2 (6.7 - 6.7)38.7 - 42.2 (7.3 - 6.7)39.9 - 42.2 (7.1 - 6.7)187 - 17734,160.002167133353.2 - 51.6 (5.3 - 5.5)43.7 - 46.0 (6.5 - 6.1)46.3 - 48.5 (6.1 - 5.8)161 - 15435,270.002262123842.0 - 42.2 (6.7 - 6.7)38.7 - 42.2 (7.3 - 6.7)39.9 - 42.2 (7.1 - 6.7)187 - 17734,860.002262123853.2 - 51.6 (5.3 - 5.5)43.7 - 46.0 (6.5 - 6.1)46.3 - 48.5 (6.1 - 5.8)161 - 15435,970.002262123853.2 - 51.6 (5.3 - 5.5)43.7 - 46.0 (6.5 - 6.1)46.3 - 48.5 (6.1 - 5.8)161 - 15435,970.002262123853.2 - 51.6 (5.3 - 5.5)43.7 - 46.0 (6.5 - 6.1)46.3 - 48.5 (6.1 - 5.8)161 - 15435,970.002262123853.2 - 51.6 (5.3 - 5.5)43.7 - 46.0 (6.5 - 6.1)46.3 - 48.5 (6.1 - 5.8)161 - 15435,970.002262123853.2 - 51.6 (5.3 - 5.5)43.7 - 46.0 (6.5 - 6.1)46.3 - 48.5 (6.1 - 5.8)161 - 15435,970.002490101030.0 (9.4)34.8 (8.1)32.8 (8.6)22436,160.00			

Please note: On-the-road recommended retail prices (RRP) include number plates and delivery to Retailer of £583.33, 12 months' Vehicle Excise Duty (£265.00) and new vehicle first registration fee of £55.00. Excludes fuel and insurance.

All Movanos include BlueInjection. Vehicles with BlueInjection technology will need regular AdBlue[®] top-ups also between servicing requirements. An indicator integrated into the on-board computer will warn you when you need to top up. More information under www.vauxhall.co.uk/adblue. In accordance with regulations R (EC) No. 692/2008 (in the versions respectively applicable).

[#]FWD fuel consumption and CO₂ data are determined using the Worldwide harmonized Light vehicles Test Procedure (WLTP), and the relevant values are translated back to allow the comparability into NEDC, according to regulations R (EC) No. 715/2007, R (EU) No. 2017/1153 and R (EU) No. 2017/1151. RWD fuel consumption and CO₂ data is official government environmental data, tested in accordance with the relevant EU directive. Official EU-regulated test data is provided for comparison purposes. The values do not take into account in particular use and driving conditions, equipment or options and may vary depending on the format of tyres. For more information on official fuel consumption and CO₂ emission values, please read the guidelines at http://vanfueldata.dft.gov.uk/



NEW MOVANO CHASSIS CAB PRICES

	Fuel economy mpg (litres/100km)#							
	Minimum Mass (kg)*	Maximum Payload (kg)*	Urban driving	Extra-urban driving	Combined figure	CO₂ (g/km)#	Price (£) exc. VAT	On-the-road RRP (£) exc. VA
L2 H1 FWD CHASSIS CAB EURO 6D TEMP								
3500 2.3 (135PS) Turbo D	1765	1735	42.1 (6.7)	37.4 (7.5)	39.0 (7.2)	191	30,810.00	31,713.33
L3 H1 FWD CHASSIS CAB EURO 6D TEMP								
3500 2.3 (135PS) Turbo D	1786	1714	42.1 (6.7)	37.4 (7.5)	39.0 (7.2)	191	31,310.00	32,213.33
3500 2.3 (150PS) Turbo D Start/Stop	1786	1714	48.6 (5.8)	39.7 (7.1)	42.6 (6.6)	175	32,420.00	33,323.33
L2 H1 RWD CHASSIS CAB EURO 6D TEMP								
3500 2.3 (130PS) Turbo D	1878	1622	30.0 (9.4)	34.8 (8.1)	32.8 (8.6)	224	32,110.00	33,013.33
3500 DRW 2.3 (130PS) Turbo D	2058	1442	34.0 (8.3)	35.3 (8.0)	34.8 (8.1)	211	32,725.00	33,628.33
4500 DRW 2.3 (165PS) Turbo D Start/Stop Tacho	2058	2442	N/A (N2)	N/A (N2)	N/A (N2)	N/A (N2)	36,740.00	37,543.33
L3 H1 RWD CHASSIS CAB EURO VId								
3500 2.3 (130PS) Turbo D	1928	1572	30.0 (9.4)	34.8 (8.1)	32.8 (8.6)	224	32,610.00	33,513.33
3500 2.3 (145PS) Turbo D Start/Stop	1928	1572	29.1 (9.7)	33.2 (8.5)	31.4 (9.0)	233	33,720.00	34,623.33
3500 DRW 2.3 (130PS) Turbo D	2069	1431	34.0 (8.3)	35.3 (8.0)	34.8 (8.1)	211	33,210.00	34,113.33
3500 DRW 2.3 (145PS) Turbo D Start/Stop	2069	1431	31.7 (8.9)	33.6 (8.4)	32.8 (8.6)	225	34,320.00	35,223.33
4500 DRW 2.3 (165PS) Turbo D Start/Stop Tacho	2069	2431	N/A (N2)	N/A (N2)	N/A (N2)	N/A (N2)	37,225.00	38,028.33

DRW = Dual Rear Wheels.

Please note: On-the-road recommended retail prices (RRP) include number plates and delivery to Retailer of £583.33 (exc. VAT), 12 months' Vehicle Excise Duty at £265.00 (£165.00 on 4500kg models) and new vehicle first registration fee of £55.00. Excludes fuel and insurance.

All Movanos include BlueInjection. Vehicles with BlueInjection technology will need regular AdBlue[®] top-ups also between servicing requirements. An indicator integrated into the on-board computer will warn you when you need to top up. More information under www.vauxhall.co.uk/adblue. In accordance with regulations R (EC) No. 715/2007 and R (EC) No. 692/2008 (in the versions respectively applicable).

All conversions must follow 'Vauxhall Converter Requirements' including recommended dimensional data, detailed within Part 1, available at: www.converters-and-groupe-psa.com. The weight of any fitted conversion body will have to be deducted from these figures to establish actual payload and is subject to correct weight distribution. Variations from the recommended dimensions or weights may affect the vehicle's overall centre of gravity and stability. From 29 April 2013 conversion of N1 vehicles was affected by changes to type approval – for further information please contact conversions@vauxhall.co.uk

[#]FWD fuel consumption and CO₂ data are determined using the Worldwide harmonized Light vehicles Test Procedure (WLTP), and the relevant values are translated back to allow the comparability into NEDC, according to regulations R (EC) No. 715/2007, R (EU) No. 2017/1153 and R (EU) No. 2017/1151. RWD fuel consumption and CO₂ data is official government environmental data, tested in accordance with the relevant EU directive. Official EU-regulated test data is provided for comparison purposes. The values do not take into account in particular use and driving conditions, equipment or options and may vary depending on the format of tyres. For more information on official fuel consumption and CO₂ emission values, please read the guidelines at http://vanfueldata.dft.gov.uk/



NEW MOVANO CHASSIS CAB PRICES

	Fuel economy mpg (litres/100km)#								
	Minimum Mass (kg)*	Maximum Payload (kg)*	Urban driving	Extra-urban driving	Combined figure	CO₂ (g/km)#	Price (£) exc. VAT	On-the-road RRP (£) exc. VA	
L4 H1 RWD CHASSIS CAB EURO VId									
3500 DRW 2.3 (130PS) Turbo D	2074	1426	34.0 (8.3)	35.3 (8.0)	34.8 (8.1)	211	33,910.00	34,813.33	
3500 DRW 2.3 (145PS) Turbo D Start/Stop	2074	1426	31.7 (8.9)	33.6 (8.4)	32.8 (8.6)	225	35,020.00	35,923.33	
4500 DRW 2.3 (165PS) Turbo D Start/Stop Tacho	2074	2426	N/A (N2)	N/A (N2)	N/A (N2)	N/A (N2)	37,925.00	38,728.33	

DRW = Dual Rear Wheels.

Please note: On-the-road recommended retail prices (RRP) include number plates and delivery to Retailer of £583.33 (exc. VAT), 12 months' Vehicle Excise Duty at £265.00 (£165.00 on 4500kg models) and new vehicle first registration fee of £55.00. Excludes fuel and insurance.

All Movanos include BlueInjection. Vehicles with BlueInjection technology will need regular AdBlue[®] top-ups also between servicing requirements. An indicator integrated into the on-board computer will warn you when you need to top up. More information under www.vauxhall.co.uk/adblue. In accordance with regulations R (EC) No. 715/2007 and R (EC) No. 692/2008 (in the versions respectively applicable).

All conversions must follow 'Vauxhall Converter Requirements' including recommended dimensional data, detailed within Part 1, available at: www.converters-and-groupe-psa.com. The weight of any fitted conversion body will have to be deducted from these figures to establish actual payload and is subject to correct weight distribution. Variations from the recommended dimensions or weights may affect the vehicle's overall centre of gravity and stability. From 29 April 2013 conversion of N1 vehicles was affected by changes to type approval – for further information refer to the VCA website (N2 vehicles were affected from 29 October 2014). For further information please contact conversions@vauxhall.co.uk

[#]Fuel consumption and CO₂ data is official government environmental data, tested in accordance with the relevant EU directive. Official EU-regulated test data is provided for comparison purposes. The values do not take into account in particular use and driving conditions, equipment or options and may vary depending on the format of tyres. For more information on official fuel consumption and CO₂ emission values, please read the guidelines at http://vanfueldata.dft.gov.uk/



NEW MOVANO CREW CAB PRICES

		Fuel economy mpg (litres/100km)#							
	Minimum Mass (kg)*	Maximum Payload (kg)*	Urban driving	Extra-urban driving	Combined figure	CO₂ (g/km)#	Price (£) exc. VAT	On-the-road RRP (£) exc. VA	
L2 H1 FWD CREW CAB EURO 6D TEMP									
3500 2.3 (135PS) Turbo D	1949	1551	42.1 (6.7)	37.4 (7.5)	39.0 (7.2)	191	31,710.00	32,613.33	
L3 H1 FWD CREW CAB EURO 6D TEMP									
3500 2.3 (135PS) Turbo D	1958	1542	42.1 (6.7)	37.4 (7.5)	39.0 (7.2)	191	32,210.00	33,113.33	
L2 H1 RWD CREW CAB EURO VId									
3500 2.3 (130PS) Turbo D	2086	1414	30.0 (9.4)	34.8 (8.1)	32.8 (8.6)	224	33,010.00	33,913.33	
L3 H1 RWD CREW CAB EURO VId									
3500 2.3 (130PS) Turbo D	2099	1401	30.0 (9.4)	34.8 (8.1)	32.8 (8.6)	224	33,510.00	34,413.33	
3500 DRW 2.3 (130PS) Turbo D	2224	1276	34.0 (8.3)	35.3 (8.0)	34.8 (8.1)	211	34,110.00	35,013.33	
4500 DRW 2.3 (135PS) Turbo D Tacho	2224	2276	N/A (N2)	N/A (N2)	N/A (N2)	N/A (N2)	35,765.00	36,568.33	
4500 DRW 2.3 (165PS) Turbo D Start/Stop Tacho	2224	2276	N/A (N2)	N/A (N2)	N/A (N2)	N/A (N2)	38,125.00	38,928.33	
L4 H1 RWD CREW CAB EURO VId									
3500 2.3 (130PS) Turbo D	2273	1227	34.0 (8.3)	35.3 (8.0)	34.8 (8.1)	211	34,810.00	35,713.33	
4500 DRW 2.3 (165PS) Turbo D Start/Stop Tacho	2273	2227	N/A (N2)	N/A (N2)	N/A (N2)	N/A (N2)	38,825.00	39,628.33	

DRW = Dual Rear Wheels.

Please note: On-the-road recommended retail prices (RRP) include number plates and delivery to Retailer of £583.33 (exc. VAT), 12 months' Vehicle Excise Duty at £265.00 (£165.00 on 4500kg models) and new vehicle first registration fee of £55.00. Excludes fuel and insurance. All Movanos include BlueInjection. Vehicles with BlueInjection technology will need regular AdBlue® top-ups also between servicing requirements. An indicator integrated into the on-board computer will warn you when you need to top up. More information under www.vauxhall.co.uk/adblue. In accordance with regulations R (EC) No. 715/2007 and R (EC) No. 692/2008 (in the versions respectively applicable).

All conversions must follow 'Vauxhall Converter Requirements' including recommended dimensional data, detailed within Part 1, available at: www.converters-and-groupe-psa.com. The weight of any fitted conversion body will have to be deducted from these figures to establish actual payload and is subject to correct weight distribution. Variations from the recommended dimensions or weights may affect the vehicle's overall centre of gravity and stability. From 29 April 2013 conversion of N1 vehicles was affected by changes to type approval – for further information refer to the VCA website (N2 vehicles were affected from 29 October 2014). For further information please contact conversions@vauxhall.co.uk

[#]FWD fuel consumption and CO₂ data are determined using the Worldwide harmonized Light vehicles Test Procedure (WLTP), and the relevant values are translated back to allow the comparability into NEDC, according to regulations R (EC) No. 715/2007, R (EU) No. 2017/1153 and R (EU) No. 2017/1151. RWD fuel consumption and CO₂ data is official government environmental data, tested in accordance with the relevant EU directive. Official EU-regulated test data is provided for comparison purposes. The values do not take into account in particular use and driving conditions, equipment or options and may vary depending on the format of tyres. For more information on official fuel consumption and CO₂ emission values, please read the guidelines at http://vanfueldata.dft.gov.uk/

*For definitions please refer to Glossary of Terms.



NEW MOVANO PLATFORM CAB PRICES


	Fuel economy mpg (litres/100km)#									
	Minimum Mass (kg)*	Maximum Payload (kg)*	Urban driving	Extra-urban driving	Combined figure	CO₂ (g/km)#	Price (£) exc. VAT			
L3 H1 FWD PLATFORM CAB EURO 6D TEMP										
3500 2.3 (135PS) Turbo D	1679	1821	42.1 (6.7)	37.4 (7.5)	39.0 (7.2)	191	31,310.00			
3500 2.3 (150PS) Turbo D Start/Stop	1679	1821	48.6 (5.8)	39.7 (7.1)	42.6 (6.6)	175	32,420.00			
L3 H2 FWD PLATFORM CAB EURO 6D TEMP										
3500 2.3 (135PS) Turbo D	1698	1802	42.1 (6.7)	37.4 (7.5)	39.0 (7.2)	191	31,910.00			
3500 2.3 (150PS) Turbo D Start/Stop	1698	1802	48.6 (5.8)	39.7 (7.1)	42.6 (6.6)	175	33,020.00			

Please note: On-the-road recommended retail prices (RRP) include number plates and delivery to Retailer of £583.33 (exc. VAT), 12 months' Vehicle Excise Duty at £265.00 and new vehicle first registration fee of £55.00. Excludes fuel and insurance. All Movanos include BlueInjection. Vehicles with BlueInjection technology will need regular AdBlue® top-ups also between servicing requirements. An indicator integrated into the on-board computer will warn you when you need to top up. More information under www.vauxhall.co.uk/adblue. In accordance with regulations R (EC) No. 715/2007 and R (EC) No. 692/2008 (in the versions respectively applicable).

All conversions must follow 'Vauxhall Converter Requirements' including recommended dimensional data, detailed within Part 1, available at: www.converters-and-groupe-psa.com. The weight of any fitted conversion body will have to be deducted from these figures to establish actual payload and is subject to correct weight distribution. Variations from the recommended dimensions or weights may affect the vehicle's overall centre of gravity and stability. From 29 April 2013 conversion of N1 vehicles was affected by changes to type approval - for further information refer to the VCA website (N2 vehicles were affected from 29 October 2014). For further information please contact conversions@vauxhall.co.uk

[#]Fuel consumption data and CO₂ emission data are determined using the Worldwide harmonized Light vehicles Test Procedure (WLTP), and the relevant values are translated back to allow the comparability into NEDC, according to regulations R (EC) No. 715/2007, R (EU) No. 2017/1153 and R (EU) No. 2017/1151. The values do not take into account in particular use and driving conditions, equipment or options and may vary depending on the format of tyres. For more information on official fuel consumption and CO₂ emission values, please read the guidelines at http://vanfueldata.dft.gov.uk/

*For definitions please refer to Glossary of Terms.



32,213.33

33,323.33

32,813.33

33,923.33

NEW MOVANO TIPPER PRICES

		Fuel economy mpg (litres/100km)#							
	Minimum Mass (kg)*	Maximum Payload (kg)*	Urban driving	Extra-urban driving	Combined figure	CO₂ (g/km)#	Price (£) exc. VAT	On-the-road RRP (£) exc. VA	
L2 H1 FWD CHASSIS CAB TIPPER EURO 6D TEMP									
3500 2.3 (135PS) Turbo D	2262	1238	42.1 (6.7)	37.4 (7.5)	39.0 (7.2)	191	37,710.00	38,613.33	
3500 2.3 (150PS) Turbo D Start/Stop	2262	1238	48.6 (5.8)	39.7 (7.1)	42.6 (6.6)	175	38,820.00	39,723.33	
3500 2.3 (180PS) Turbo D Start/Stop	2262	1238	46.3 (6.1)	38.7 (7.3)	41.2 (6.9)	181	40,070.00	40,973.33	
L2 H1 RWD CHASSIS CAB TIPPER EURO VId									
3500 DRW 2.3 (130PS) Turbo D	2544	956	29.1 (9.7)	33.2 (8.5)	31.4 (9.0)	233	39,625.00	40,528.33	
3500 DRW 2.3 (145PS) Turbo D Start/Stop	2544	956	31.7 (8.9)	33.6 (8.4)	32.8 (8.6)	225	40,735.00	41,638.33	
3500 DRW 2.3 (165PS) Turbo D Start/Stop	2544	956	31.7 (8.9)	33.6 (8.4)	32.8 (8.6)	225	41,685.00	42,588.33	
4500 DRW 2.3 (165PS) Turbo D S/S Tacho	2544	1956	N/A (N2)	N/A (N2)	N/A (N2)	N/A (N2)	43,640.00	44,443.33	
L3 H1 RWD CHASSIS CAB TIPPER EURO VId									
3500 DRW 2.3 (130PS) Turbo D	2658	842	29.1 (9.7)	33.2 (8.5)	31.4 (9.0)	233	40,110.00	41,013.33	
3500 DRW 2.3 (145PS) Turbo D Start/Stop	2658	842	31.7 (8.9)	33.6 (8.4)	32.8 (8.6)	225	41,220.00	42,123.33	
4500 DRW 2.3 (165PS) Turbo D S/S Tacho	2658	1842	N/A (N2)	N/A (N2)	N/A (N2)	N/A (N2)	44,125.00	44,928.33	

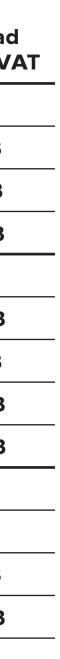
DRW = Dual Rear Wheels.

Please note: On-the-road recommended retail prices (RRP) include number plates and delivery to Retailer of £583.33 (exc. VAT), 12 months' Vehicle Excise Duty at £265.00 (£165.00 on 4500kg models) and new vehicle first registration fee of £55.00. Excludes fuel and insurance.

All Movanos include BlueInjection. Vehicles with BlueInjection technology will need regular AdBlue[®] top-ups also between servicing requirements. An indicator integrated into the on-board computer will warn you when you need to top up. More information under www.vauxhall.co.uk/adblue. In accordance with regulations R (EC) No. 715/2007 and R (EC) No. 692/2008 (in the versions respectively applicable).

[#]FWD fuel consumption and CO₂ data are determined using the Worldwide harmonized Light vehicles Test Procedure (WLTP), and the relevant values are translated back to allow the comparability into NEDC, according to regulations R (EC) No. 715/2007, R (EU) No. 2017/1153 and R (EU) No. 2017/1151. RWD fuel consumption and CO₂ data is official government environmental data, tested in accordance with the relevant EU directive. Official EU-regulated test data is provided for comparison purposes. The values do not take into account in particular use and driving conditions, equipment or options and may vary depending on the format of tyres. For more information on official fuel consumption and CO₂ emission values, please read the guidelines at http://vanfueldata.dft.gov.uk/

*For definitions please refer to Glossary of Terms.



NEW MOVANO TIPPER PRICES

		Fuel economy mpg (litres/100km)#							
	Minimum Mass (kg)*	Maximum Payload (kg)*	Urban driving	Extra-urban driving	Combined figure	CO₂ (g/km)#	Price (£) exc. VAT	On-the-road RRP (£) exc. VA	
L3 H1 FWD CREW CAB TIPPER EURO 6D TEMP (6-seater)									
3500 2.3 (145PS) Turbo D Start/Stop	2446	1054	39.8 (7.1)	38.1 (7.4)	38.7 (7.3)	191	40,220.00	41,123.33	
L3 H1 RWD CREW CAB TIPPER EURO VId (7-seater)									
4500 DRW 2.3 (165PS) Turbo D Start/Stop Tacho	2727	1773	N/A (N2)	N/A (N2)	N/A (N2)	N/A (N2)	45,025.00	45,828.33	

DRW = Dual Rear Wheels.

Please note: On-the-road recommended retail prices (RRP) include number plates and delivery to Retailer of £583.33 (exc. VAT), 12 months' Vehicle Excise Duty at £265.00 (£165.00 on 4500kg models) and new vehicle first registration fee of £55.00. Excludes fuel and insurance.

All Movanos include BlueInjection. Vehicles with BlueInjection technology will need regular AdBlue[®] top-ups also between servicing requirements. An indicator integrated into the on-board computer will warn you when you need to top up. More information under www.vauxhall.co.uk/adblue. In accordance with regulations R (EC) No. 715/2007 and R (EC) No. 692/2008 (in the versions respectively applicable).

[#]FWD fuel consumption and CO₂ data are determined using the Worldwide harmonized Light vehicles Test Procedure (WLTP), and the relevant values are translated back to allow the comparability into NEDC, according to regulations R (EC) No. 715/2007, R (EU) No. 2017/1153 and R (EU) No. 2017/1151. RWD fuel consumption and CO₂ data is official government environmental data, tested in accordance with the relevant EU directive. Official EU-regulated test data is provided for comparison purposes. The values do not take into account in particular use and driving conditions, equipment or options and may vary depending on the format of tyres. For more information on official fuel consumption and CO₂ emission values, please read the guidelines at http://vanfueldata.dft.gov.uk/

*For definitions please refer to Glossary of Terms.



NEW MOVANO DROPSIDE PRICES

	Fuel economy mpg (litres/100km)#							
	Minimum Mass (kg)*	Maximum Payload (kg)*	Urban driving	Extra-urban driving	Combined figure	CO₂ (g/km)#	Price (£) exc. VAT	On-the-road RRP (£) exc. VA
L2 H1 FWD CHASSIS CAB DROPSIDE EURO 6D TEMP								
3500 2.3 (135PS) Turbo D	2077	1423	42.1 (6.7)	37.4 (7.5)	39.0 (7.2)	191	32,760.00	33,663.33
3500 2.3 (150PS) Turbo D Start/Stop	2077	1423	48.6 (5.8)	39.7 (7.1)	42.6 (6.6)	175	33,870.00	34,773.33
L3 H1 FWD CHASSIS CAB DROPSIDE EURO 6D TEMP								
3500 2.3 (135PS) Turbo D	2151	1349	42.1 (6.7)	37.4 (7.5)	39.0 (7.2)	191	33,760.00	34,663.33
3500 2.3 (150PS) Turbo D Start/Stop	2151	1349	48.6 (5.8)	39.7 (7.1)	42.6 (6.6)	175	34,870.00	35,773.33
L2 H1 RWD CHASSIS CAB DROPSIDE EURO VId								
3500 2.3 (130PS) Turbo D	2288	1212	30.0 (9.4)	34.8 (8.1)	32.8 (8.6)	224	34,060.00	34,963.33
3500 2.3 (145PS) Turbo D Start/Stop	2288	1212	34.0 (8.3)	35.3 (8.0)	34.8 (8.1)	211	35,170.00	36,073.33
3500 DRW 2.3 (130PS) Turbo D	2391	1109	29.1 (9.7)	33.2 (8.5)	31.4 (9.0)	233	34,675.00	35,578.33
3500 DRW 2.3 (145PS) Turbo D Start/Stop	2391	1109	31.7 (8.9)	33.6 (8.4)	32.8 (8.6)	225	35,785.00	36,688.33
L3 H1 RWD CHASSIS CAB DROPSIDE EURO VId								
3500 DRW 2.3 (145PS) Turbo D Start/Stop	2442	1058	31.7 (8.9)	33.6 (8.4)	32.8 (8.6)	225	36,770.00	37,673.33
4500 DRW 2.3 (130PS) Turbo D Tacho	2442	2058	N/A (N2)	N/A (N2)	N/A (N2)	N/A (N2)	37,315.00	38,118.33
L4 H1 RWD CHASSIS CAB DROPSIDE EURO VId								
3500 DRW 2.3 (145PS) Turbo D Start/Stop	2483	1017	31.7 (8.9)	33.6 (8.4)	32.8 (8.6)	225	37,470.00	38,373.33
4500 DRW 2.3 (130PS) Turbo D Tacho	2483	2017	N/A (N2)	N/A (N2)	N/A (N2)	N/A (N2)	38,015.00	38,818.33
4500 DRW 2.3 (165PS) Turbo D Start/Stop Tacho	2483	2017	N/A (N2)	N/A (N2)	N/A (N2)	N/A (N2)	40,375.00	41,178.33

DRW = Dual Rear Wheels.

Please note: On-the-road recommended retail prices (RRP) include number plates and delivery to Retailer of £583.33 (exc. VAT), 12 months' Vehicle Excise Duty at £265.00 (£165.00 on 4500kg models) and new vehicle first registration fee of £55.00. Excludes fuel and insurance.

All Movanos include BlueInjection. Vehicles with BlueInjection technology will need regular AdBlue[®] top-ups also between servicing requirements. An indicator integrated into the on-board computer will warn you when you need to top up. More information under www.vauxhall.co.uk/adblue. In accordance with regulations R (EC) No. 715/2007 and R (EC) No. 692/2008 (in the versions respectively applicable).

[#]FWD fuel consumption and CO₂ data are determined using the Worldwide harmonized Light vehicles Test Procedure (WLTP), and the relevant values are translated back to allow the comparability into NEDC, according to regulations R (EC) No. 715/2007, R (EU) No. 2017/1153 and R (EU) No. 2017/1151. RWD fuel consumption and CO₂ data is official government environmental data, tested in accordance with the relevant EU directive. Official EU-regulated test data is provided for comparison purposes. The values do not take into account in particular use and driving conditions, equipment or options and may vary depending on the format of tyres. For more information on official fuel consumption and CO₂ emission values, please read the guidelines at http://vanfueldata.dft.gov.uk/

*For definitions please refer to Glossary of Terms.

d VAT

NEW MOVANO DROPSIDE PRICES

			Fuel	economy mpg (litres/10	Okm)#			
	Minimum Mass (kg)*	Maximum Payload (kg)*	Urban driving	Extra-urban driving	Combined figure	CO ₂ (g/km)#	Price (£) exc. VAT	On-the-road RRP (£) exc. VA
L2 H1 FWD CREW CAB DROPSIDE EURO 6D TEMP								
3500 2.3 (135PS) Turbo D	2215	1285	42.1 (6.7)	37.4 (7.5)	39.0 (7.2)	191	33,660.00	34,563.33
L3 H1 FWD CREW CAB DROPSIDE EURO 6D TEMP								
3500 2.3 (135PS) Turbo D	2271	1229	42.1 (6.7)	37.4 (7.5)	39.0 (7.2)	191	34,160.00	35,063.33
3500 2.3 (150PS) Turbo D Start/Stop	2271	1229	48.6 (5.8)	39.7 (7.1)	42.6 (6.6)	175	35,270.00	36,173.33
L2 H1 RWD CREW CAB DROPSIDE EURO VId								
3500 2.3 (130PS) Turbo D	2352	1148	30.0 (9.4)	34.8 (8.1)	32.8 (8.6)	224	34,960.00	35,863.33
L4 H1 RWD CREW CAB DROPSIDE EURO VId								
4500 DRW 2.3 (165PS) Turbo D Start/Stop Tacho	2627	1873	N/A (N2)	N/A (N2)	N/A (N2)	N/A (N2)	41,275.00	42,078.33

DRW = Dual Rear Wheels.

Please note: On-the-road recommended retail prices (RRP) include number plates and delivery to Retailer of £583.33 (exc. VAT), 12 months' Vehicle Excise Duty at £265.00 (£165.00 on 4500kg models) and new vehicle first registration fee of £55.00. Excludes fuel and insurance.

All Movanos include BlueInjection. Vehicles with BlueInjection technology will need regular AdBlue[®] top-ups also between servicing requirements. An indicator integrated into the on-board computer will warn you when you need to top up. More information under www.vauxhall.co.uk/adblue. In accordance with regulations R (EC) No. 715/2007 and R (EC) No. 692/2008 (in the versions respectively applicable).

[#]FWD fuel consumption and CO₂ data are determined using the Worldwide harmonized Light vehicles Test Procedure (WLTP), and the relevant values are translated back to allow the comparability into NEDC, according to regulations R (EC) No. 715/2007, R (EU) No. 2017/1153 and R (EU) No. 2017/1151. RWD fuel consumption and CO₂ data is official government environmental data, tested in accordance with the relevant EU directive. Official EU-regulated test data is provided for comparison purposes. The values do not take into account in particular use and driving conditions, equipment or options and may vary depending on the format of tyres. For more information on official fuel consumption and CO₂ emission values, please read the guidelines at http://vanfueldata.dft.gov.uk/

*For definitions please refer to Glossary of Terms.



NEW MOVANO BOX VAN PRICES

	Fuel economy mpg (litres/100km)#							
	Minimum Mass (kg)*	Maximum Payload (kg)*	Urban driving	Extra-urban driving	Combined figure	CO₂ (g/km)#	Price (£) exc. VAT	On-the-road RRP (£) exc. VA
L3 H1 FWD CHASSIS CAB BOX VAN 20 cu.m EURO Vld								
3500 2.3 (145PS) Turbo D	2367	1133	39.8 (7.1)	38.1 (7.4)	38.7 (7.3)	191	38,100.00	39,003.33

Please note: On-the-road recommended retail prices (RRP) include number plates and delivery to Retailer of £583.33 (exc. VAT), 12 months' Vehicle Excise Duty £265.00 and new vehicle first registration fee of £55.00. Excludes fuel and insurance.

All Movanos include BlueInjection. Vehicles with BlueInjection technology will need regular AdBlue[®] top-ups also between servicing requirements. An indicator integrated into the on-board computer will warn you when you need to top up. More information under www.vauxhall.co.uk/adblue. In accordance with regulations R (EC) No. 692/2008 (in the versions respectively applicable).

[#]Fuel consumption data and CO₂ emission data are determined using the Worldwide harmonized Light vehicles Test Procedure (WLTP), and the relevant values are translated back to allow the comparability into NEDC, according to regulations R (EC) No. 715/2007, R (EU) No. 2017/1153 and R (EU) No. 2017/1151. The values do not take into account in particular use and driving conditions, equipment or options and may vary depending on the format of tyres. For more information on official fuel consumption and CO₂ emission values, please read the guidelines at http://vanfueldata.dft.gov.uk/

*For definitions please refer to Glossary of Terms.



SAFETY

Driver/passenger airbags

• Driver's airbag

• Front passengers' airbag with deactivation switch – Not available with Convenience Pack option

Stability

 Electronic Stability Programme-plus (ESP-plus) with traction control and side wind assist – Works in and engine systems to keep the vehicle stable in many different situations. ESP monitors a variety of lose traction, it can then immediately respond by varying the brake pressure between up to three who the loss of traction and improve stability

Braking

- Four-channel Anti-lock Braking System (ABS) Prevents the vehicle's wheels from locking up under pressure at the appropriate wheel, ensuring that you can maintain control of the steering
- Emergency brake assist When emergency braking is detected the vehicle automatically applies the
- Electronic brakeforce distribution Automatically apportions the optimum braking force to each whe
- Hill start assist Briefly maintains rear brake pressure to stop the vehicle rolling back on an incline

Advanced emergency brake assist

- Standard on RWD DRW 4500 models.

Advanced Safety Assist Pack

• High beam headlight assist • Lane departure warning • Side blind spot alert

Bulkhead

- Full-height steel bulkhead without window Standard on Panel Van/optional on Platform Cab mode
- Full-height ABS plastic bulkhead with window Doublecab only.
- Full-height steel bulkhead with window
- Standard on Chassis/Crew Cab models. Optional on Panel Van/Platform Cab models

			inc. VA
	•		
AK5	0	260.00	312.00
in conjunction with the vehicle's electronic braking of inputs to determine when the vehicle starts to heels and adjust the engine output to help correct	•		
r heavy braking by momentarily reducing brake ne maximum possible braking assistance. heel	•		
	•		
XiFJ	0	550.00	660.00
AX6	0	135.00	162.00
AX9	0	50.00	60.00



SECURITY

Standard security features

• Electronic engine deadlock immobiliser • Steering column lock • Secure fuel filler flap

Internal lockable rear and sliding side-access doors
 Under-floor spare wheel storage
 Wind down only when rear doors opened. Standard on Panel Van/Doublecab

Remote control door locking (features depending on body type)

• Selective door locking • Two keys with integral remote • Door deadlocks

• Third key with integral remote

Security alarm system

- Engine compartment protection Ultrasonic detectors in load area Siren Thatcham Category 1 ap
- Not available on Platform Cab models

	Option code	Movano	Price (£) exc. VAT	Price (£ inc. VA
		•		
		•		
	K69	0	60.00	72.00
approved (TCL1-101/1103)	UA6	0	370.00	444.00



0 0

HEATING AND VENTILATION

Cab heating

• Four-speed fan • Illuminated controls • Four adjustable facia vents • Windscreen demist vents • Side

Air conditioning

• Air recirculation facility • Pollen filter • Illuminated controls • Chilled glovebox facility

CABIN STORAGE

Accessory sockets

12-volt accessory socket beside gear lever

Facia storage

- Driver's coin, ticket and card holder Driver's oddments storage Lidded glovebox (11-litre capacity)
- Central drinks holder Front passenger semi-covered document tray

Front door pockets

• Large door pocket with capacity for a 2-litre drink bottle • Oddments pocket

Additional storage

• Overhead storage shelf

Please note: The air conditioning in vehicles with N1, N2 or M2 type approval relies upon fluorinated greenhouse gases (R134a) for its functioning. The front system contains a quantity of overall 580g of R 134a, which corresponds to a CO₂ equivalent of 0.83 tons. The front and rear system in versions with up to 9-seats contains a quantity of overall 1,100g of R 134a, which corresponds to a CO₂ equivalent of 1.57 tons. The front and rear system in versions with more than 16-seats contains a quantity of overall 1,700g of R 134a, which corresponds to a CO₂ equivalent of 2.43 tons. The global warming potential amounts to 1430. Information acc. to R (EU) No. 517/2014.

• = Standard equipment. \bigcirc = Optional at extra cost.

	Option code	Movano	Price (£) exc. VAT	Price (£ inc. VA
de window demist vents		•		
	C60	0	700.00	840.00
			1	
		•		
/)		•		
		•		
		•		





COMFORT AND SEATING

Comfort

- Height-adjustable steering wheel Facia-mounted gear lever
- Floor-mounted handbrake lever Pulse cloth seat trim
- Vinyl floor covering Inertia-reel lap and diagonal seatbelts
- Height-adjustable outer front seatbelts

Vinyl seat trim

 Grey vinyl seat trim – Not available on Doublecab models or with Convenience Pack/air-suspended d dual front passengers' multi-function office bench seat

Driver's seat

• Height • Reach • Backrest recline • Height-adjustable padded head restraint • Driver's seat armrest

'Comfort' driver's seat

- Lumbar adjustment Height Reach Backrest recline
- Height-adjustable padded head restraint
 Centre fold-away armrest
- Not available on L4 R3500 DRW Dropside models

Dual front passengers' bench seat (Not available on L3H1 F3500 Crew Cab Tipper models)

- Fixed position bench seat and backrest
- Height-adjustable outer front padded head restraint
- Fixed centre seat padded head restraint
- Not available on Doublecab models

Dual front passengers' multi-function office bench seat (Not available on L3H1 F3500 Crew Cab Tippe

- Dual front passengers' bench seat
- Centre seat features flat-folding backrest with twin drinks holders, flat work surface and swivelling tra
- Underseat storage
- Standard on Doublecab models

	Option code	Movano	Price (£) exc. VAT	Price (£ inc. VA
		•		
driver's seat options/	TAVX	0	50.00	60.00
t		•		
	B21	0	135.00	162.00
		•		
oer models)				
ray				
	1			



COMFORT AND SEATING CONTINUED

Single front passenger's seat (Standard on L3H1 Crew Cab Tipper models)

- Reach Backrest recline Height-adjustable padded head restraint
- Not available with Convenience Pack option


Convenience Pack (Panel Van)

- 'Comfort' driver's seat with armrest and lumbar support
- Multi-function office bench seat with folding seat back on centre passenger seat including swivellin tilt forward seat cushions with underseat storage
- Retractable A4 facia document clip 'One-touch down' facility for driver's electrically operated wine
- Bulkhead soundproofing
- Not available when single front passenger's seat, front passengers' airbag or vinyl seat trim are spec

Doublecab rear seating

- Four-individually contoured rear seats Inertia-reel lap and diagonal seatbelts Padded head restrai
- Integrated storage nets and cup holders Full-length tray under rear seat cushion

	Option code	Movano	Price (£) exc. VAT	Price (£ inc. VA
	AE1	0	60.00	72.00
ing work tray and ndow ecified	XHIA	Ο	450.00	540.00
aints		•		



DRIVER ASSISTANCE

Windscreen wipers

• Rain-sensitive windscreen wipers • Electric screenwash

Parking assistance

• Surround rear vision – Panel Van/Doublecab models

• Front and rear parking distance sensors – Not available on Chassis/Crew/Platform Cab models or dei

• Rear-view camera • Front and rear parking distance sensors – Not available on Chassis/Crew/Platform

• Rear parking distance sensors – Not available on Chassis/Crew/Platform Cab models or derivatives

• Nearside blind spot/junction mirror located in front passenger sunvisor

Cruise control, speed limiter and multi-function trip computer

• Cruise control • Trip odometer • Vehicle range based on remaining fuel • Average speed

• Average fuel economy • Instantaneous fuel economy • Driving time

Speed limiter – These are factory-fitted speed limiters that cannot be adjusted by driver.

• Choice of three speeds: 56mph/62mph/68mph – 56mph speed limiter standard on RWD DRW 4500

Option code	Movano	Price (£) exc. VAT	Price (£ inc. VA
	•		
5J6	0	850.00	1,020.00
UD5	0	300.00	360.00
UE5	0	450.00	540.00
UD7	0	275.00	330.00
K34	0	260.00	312.00
KYJ (56mph) KYK (62mph) KYL (68mph)		85.00	102.00
	code 5J6 UD5 UE5 UD7 K34 KYJ (56mph) KYK (62mph)	5J6 0 5J6 0 UD5 0 UE5 0 UD7 0 K34 0 KYJ (56mph) 0 KYK (62mph) 0	• • 5J6 O 850.00 UD5 O 300.00 UE5 O 450.00 UD7 O 275.00 K34 O 260.00 KYJ (56mph) O 85.00



00

0

0

0

0

0

DRIVER INFORMATION

Instrumentation

- Speedometer Rev counter Digital fuel gauge with low fuel warning light
- Coolant temperature gauge with warning light

ECO features

• Shift-up indicator (manual models) – Indicates when to change gear for optimum fuel economy

Driver information display

- Monochrome display located in instrument cluster Odometer Service-due indicator
- Displays trip computer data (when fitted)

Central facia display

- Audio information Digital clock with automatic RDS time adjustment Outside air temperature wit
- Additional features and location dependent on infotainment unit (see Infotainment for details)

Warning indicators

• Low oil level, low brake fluid, brake pad wear, battery, fuel filter, low AdBlue® level, seatbelt warning an

Smart digital tachograph

- CANbus interface Odometer display is changed from miles to kilometres
- Standard on RWD DRW 4500 models
- Important: The digital tachograph must be specified at time of ordering as it cannot be fitted retrosp Option price does not include calibration which must be carried out at an approved tachograph cent 14 days of the vehicle's registration. Please note: The legislation regarding the use of tachographs is of and operators should seek independent advice or speak to the Commercial Vehicle specialist at you Retailer to ensure compliance. Alternatively your local DVLA office will also be able to provide clarific the relevant legislation

	Option code	Movano	Price (£) exc. VAT	Price (£ inc. VA
		•		
		•		
vith ice warning function		•		
and doors open		•		
spectively. ntre within s complex our Vauxhall fication of	TGF	Ο	535.00	642.00



INFOTAINMENT

CD 16 BT USB

Onboard features:

DAB digital radio
 AM/FM stereo radio with 18-station presets
 CD/MP3 CD player
 High-level display

Media connections:

• USB connection with iPod control • Aux-in socket • Bluetooth® audio streaming (A2DP Profile)

Mobile phone portal:

• Bluetooth® connectivity • Vehicle microphone • Phone book access – Contacts/last calls/missed cal

Multimedia Navi Pro

Onboard features:

- •7-inch colour touchscreen AM/FM stereo radio with 15 Station presets DAB Digital radio RDS wi
- Four speakers (eight on Doublecab models)

Navigation features:

- Satellite navigation system 3D street level mapping European coverage Structured or one-box
- Eco routing Map updates via USB

Wi-fi enabled connected navigation features:

- Three years subscription to TomTom Live* On-line navigation services provided by TomTom® include
- Local weather information Nearby fuel station display Local address search and contact info for p

Media connections:

USB connection with iPod control
 Bluetooth[®] A2DP audio streaming (Advanced Audio Distribution)

Mobile phone portal:

- Bluetooth[®] connectivity Handsfree calls via steering wheel controls Vehicle microphone
- Phone book access Contacts/last calls/missed calls etc. are mirrored on the display and are easily n (features dependent on mobile phone)

Smartphone interface:

- Apple CarPlay[™]
- Android Auto[™] Smartphone projection that allows operations via voice command, touchscreen an

Additional features

Steering column mounted audio controls
 Flexible roof-mounted aerial

*Additional terms and conditions apply to connected services, including customer acceptance of location sharing prior to activation.

• = Standard equipment. O = Optional at extra cost.

	Option code	Movano	Price (£) exc. VAT	Price (£) inc. VAT
ay • RDS with Traffic Programme • Two 15-watt speakers		•		
alls etc. (features dependent on mobile phone)				
with Traffic Programme • 20 watts per channel output				
x destination entry • Points-of-interest search de: • TomTom® live traffic updates points of interest	10R	0	760.00	912.00
on Profile)				
navigated using the touchscreen				
nd buttons to control apps and music playback				
		<u> </u>	I	



LOAD ACCESS

Nearside access

Nearside side-access door:

- Nearside sliding side-access door Unglazed
- Standard on Panel Van

Nearside side-access door with fixed windows:

- Fixed window to standard nearside sliding side-access door (£200)
- Fixed window to opposite offside body panel (£165)
- Standard on Doublecab

Nearside side-access door with sliding windows:

- Sliding window to standard nearside sliding side-access door (£335)
- Sliding window to opposite offside body panel (£335)

Offside access

Offside side-access door:

- Offside sliding side-access door Unglazed
- Panel Van only

Offside side-access door with fixed windows:

- Fixed window to standard nearside sliding side-access door (£200)
- Offside side-access door (£310)
- Fixed window to offside side-access door (£165)

Offside side-access door with sliding windows:

- Sliding window to standard nearside sliding side-access door (£335)
- Offside side-access door (£310)
- Sliding window to offside side-access door (£335)

Option code	Movano	Price (£) exc. VAT	Price (£ inc. VA
	•		
		365.00	438.00
		670.00	804.00
		310.00	372.00
		675.00	810.00
		980.00	1,176.00



LOAD ACCESS CONTINUED

Rear access

Rear solid doors:

- Twin rear doors 90°/180° opening
- Twin rear doors 270° opening
- Not available on L1 models

Rear glazed doors:

- Glazed rear doors 90°/180° opening
- Heated rear windows Only available with glazed rear doors

Glazed Pack

- Fixed window to standard nearside side-access door Fixed window to opposite offside body pane
- Rear glazed doors Rear glazed side panels

	Option code	Movano	Price (£) exc. VAT	Price (£) inc. VAT
		•		
	7U4	0	285.00	342.00
	J1X	0	110.00	132.00
	C49	0	110.00	132.00
el	A10	0	430.00	516.00



LOAD RESTRAINT

Load anchorage

- Fixed floor-mounted load restraint lashing eyes (L1 models x 6, L2/L3 models x 8, L4 models x 10)
- Nearside/offside rear door column load restraint lashing eyes

Load lining

- Full-height plywood load lining
- Plywood wheel arch protection
- Not available with glazed side-access door(s). Only available with resin-coated plywood load floor co

• Resin-coated plywood load floor covering – Panel Van only

Illuminated load area

	Option code	Movano	Price (£) exc. VAT	Price (£ inc. VA
		•		
overing N20	L1 H1 O	590.00	708.00	
		L1 H2 ()	600.00	720.00
	L2 ()	615.00	738.00	
		L3 ()	630.00	756.00
		L4 O	780.00	936.00
		L1/L2 ()	330.00	396.00
	B68	L3/L4 ()	370.00	444.00
	1			



00

0

00

00

EXTERIOR CONVENIENCE/STYLING

Exterior features

• Integral steps in front bumper • Laminated windscreen • Body side-protection mouldings

- Front and rear mudflaps
- Rear bumper with integral step Standard on RWD/RWD DRW Panel Van/Doublecab models Optional on FWD Panel Van/Doublecab models.

Windows

• Electrically operated front windows

Door mirrors

- Foldable electrically adjustable/heated door mirrors
- Wide-angle mirror on driver's side Integrated side-repeat indicators

Extendable door mirrors (Chassis, Crew and Platform Cab)

• Long arm exterior mirrors – Long arm exterior mirrors should be applied to any vehicle with an overall width of 2.17 to 2.35 metres

Paint finish

• Special paint – Restrictions apply, please consult your Retailer for details

EXTERIOR LIGHTING

Standard lighting

- Automatic lighting control with tunnel detection Lights-on audible warning Manual headlight bea
- Hazard warning lights Rear fog lights Centre rear brake light (excluding Chassis/Crew/Platform Ca
- Side-repeater in exterior mirrors
- Front fog lights Standard on 4500 models

	Option code	Movano	Price (£) exc. VAT	Price (£ inc. VA
		•		
	Q8H	0	80.00	96.00
	VF6	0	260.00	312.00
		•		
		•		
	DBE	0	85.00	102.00
		0	At ext	ra cost
eam levelling • Twin reversing lights Cab models or derivatives)		•		
	T3U	0	105.00	126.00



MECHANICAL

Transmission

Six-speed manual gearbox:

FWD models: • Transverse engine/gearbox • L1/L2/L3 models RWD/RWD DRW models: • Longitudinal engine/gearbox • L3/L4 models

Tecshift six-speed transmission:

Tecshift transmission adds electronic control for both the clutch and gear selection to the standard size

- Electronic clutch control Tecshift automatically operates the clutch, meaning that there is no clutch the vehicle can be driven by an 'automatic-only' driving licence holder
- Electronic gear selection Tecshift also controls gear selection, leaving the driver with two gear-shift – automatic or manual
- Automatic mode The driver selects forward or reverse gear and Tecshift does everything else, just
- Manual mode The driver can change gear sequentially by pushing the lever forward (higher gear) or
- A 'kickdown' function Going through two or more gears is also possible in manual mode

Steering

• Power-assisted rack and pinion system • Turns lock-to-lock: 3.7

Turning circles	Kerb-to-kerb	Wall-to-wall
FWD L1	12.0m (39.3ft.)	12.5m (41.0ft.)
FWD/RWD/RWD DRW L2	13.6m (44.6ft.)	14.1m (46.2ft.)
FWD L3	15.7m (51.5ft.)	16.2m (53.1ft.)
RWD/RWD DRW L3	13.6m (44.6ft.)	14.1m (46.2ft.)
RWD/RWD DRW L4	15.7m (51.5ft.)	16.2m (53.1ft.)

Brakes

Front ventilated disc brakes:

• FWD/RWD/RWD DRW: 302mm x 28mm

Rear disc brakes:

• FWD/RWD: 305mm x 12mm • RWD DRW: 305mm x 18mm

• = Standard equipment. O = Optional at extra cost.

	Option code	Movano	Price (£) exc. VAT	Price (£ inc. VA
		•		
six speed transmission. ch pedal and ifting options t like an automatic gearbox or pulling it backwards (lower gear)		Ο	See pric	e pages
		•		



MECHANICAL CONTINUED

Fuel tank

• 80 litres (17.6 gallons) capacity

• 105 litres (23.1 gallons) capacity – Not available on Core Conversions (excluding L3 Box)

AdBlue[®] tank

• 26 litres (5.7 gallons) capacity

Towing

- Tow bar with 13-pin electrics (does not suit trailers with LED lights) Trailer stability programme
- Unless specific exemptions apply, vehicles operated with a trailer, where the combined weight of the trailer and payload exceeds 3500kg, require a digital tachograph. For trailers with LED lights use gen Vauxhall Accessory tow bars which also include trailer stability programme. Not available on Aluminin Tipper L4 H1 RWD Crew Cab DRW models

Electrical

• 95Ah maintenance-free battery (105Ah on Tecshift models) • 185A alternator

• Second battery – Requires six-pin electrical connector. Not available with single passenger seat options

CANbus interface

Allows the vehicle's electrical systems to integrate with additional equipment – Standard on RWD DRW 4500 models.

Six-pin electrical connector for conversions

- Standard on Dropside/Tipper

	Option code	Movano	Price (£) exc. VAT	Price (£ inc. VA
		•		
	NH7	0	110.00	132.00
e vehicle, enuine nium	VR2/VTO	0	385.00	462.00
ns, spare wheel or Convenience Pack on FWD models	OBC	0	485.00	582.00
	KC6	0	135.00	162.00
	KPD	0	60.00	72.00



MECHANICAL CONTINUED

Front suspension

• MacPherson type • Independent double wishbones • Coil springs • Telescopic dampers

Rear suspension

Tubular axle • Telescopic dampers • Variable rate leaf springs
FWD models: • Single leaf springs • Single rear wheels
RWD models: • Double leaf springs • Single rear wheels
RWD DRW models: • Triple leaf springs • Twin rear wheels

Body Conversion Pack A (Chassis and Platform Cab)

• Extended wiring loom • Six-pin connector for conversions • 16-pin connector for cab-based conver

Body Conversion Pack B (Crew Cab)

• Extended wiring loom • Six-pin connector for conversions

	Option code	Movano	Price (£) exc. VAT	Price (£ inc. VA ⁻
		•		
ersions	XZCM	0	95.00	114.00
	XZCN	0	60.00	72.00





ADDITIONAL FEATURES

Tipper

Tipper assembly:

- Five-stage chrome-plated underfloor ram Sliding and internal self-lubricating components made o
- Anti-vibration Teflon plates on a secondary frame

Tipper deck:

- Steel platform, powder coated in dark grey Integrated cabin protection and ladder rack
- 400mm anodised aluminium removable side and rear alloy panels with recessed hinges
- Top and bottom hinged rear panel Recessed side and tailboard operating levers
- Removable rear posts Galvanised fixing bolts Automatically releasing rear panel during the rear ti
- Frame and cross-members in edged galvanised sheet

Electrics:

- Audible warning during operation Fused power supply with isolator switch Electro/hydraulic power
- Side lights where required Remote control on wander lead located behind driver's seat

Exterior:

- Additional half-height tool box on L3 Chassis Cab Tipper models (2100 x 650 x 750mm)
 Rear mudfle
- Side-protection under-run bars 4500 models only

Load restraint:

• Eight integrated load lashing points conforming to DIN 75410 standards

Dropside

Exterior:

- Plywood load floor with non-slip resin surface coating Integrated cabin protection and ladder rack
- 400mm anodised aluminium removable side and rear alloy panels with recessed hinges Removable
- Integrated load lashing rings conforming to DIN 75410 standards Rear mudguards Galvanised fixi
- Side lights where required Frame and cross-members in edged galvanised sheet Side-protection

Box Van

Interior/exterior:

- Polyester lightweight box with smooth external appearance Aluminium frame Long arm exterior r
- 18mm plywood covered anti-slip floor Twin rear 270° opening aluminium doors Folding rear step

Rear roller shutter door

• = Standard equipment. O = Optional at extra cost.

	Option code	Movano	Price (£) exc. VAT	Price (£) inc. VAT
of reinforced nylon and Teflon				
tipping phase ver pack		•		
flaps				
< de rear posts xing bolts n under-run bars – 4500 models only		•		
r mirrors o fitted to offside	D5W	•	760.00	912.00



NEW MOVANO EXTERIOR COLOURS



The colours reproduced may vary slightly from the actual paint colour. As a result they should be used as a guide only. Your Vauxhall Retailer has a comprehensive display of our paint samples. On Cab and Conversion variants the colours illustrated apply to the vehicle cab only.

• = Standard equipment. O = Optional at extra cost.

		Movano	Price (£) exc. VAT	Price (£) inc. VAT
L_NorthSeaBlue_24U.psd	North Sea Blue (24U)			
<mark>L/VX_COL_SlateGrey_GGL.psd</mark>	Slate Grey (GGL)	•		
PL_MandarinOrange_99U.psd	Mandarin Orange (99U)	0	317.00	380.40
L_PearlBlack_GUK.psd	Pearl Black metallic (GUK)	0	625.00	750.00



NEW MOVANO WHEELS AND TYRES

FWD 2800/FWD 3300 models

- 6.5J x 16-inch steel wheels
- 215/65 R 16 tyres
- Full-size spare wheel
- Wheel centre covers

FWD 3500/3900 models

- 6.5J x 16-inch steel wheels
- 225/65 R 16 tyres
- Full-size spare wheel
- Wheel centre covers

RWD 3500 models

- 7J x 16-inch steel wheels
- 235/65 R 16 tyres
- Full-size spare wheel
- Wheel centre covers

RWD DRW 3500/RWD DRW 4500 models

- 5.5J x 16-inch steel wheels
- 195/75 R 16 tyres
- Twin rear wheels
- Full-size spare wheel

• = Standard equipment.

Option code	Movano	Price (£) exc. VAT	Price (£ inc. VA
	•		
	•		
	•		



NEW MOVANO WHEELS AND TYRES

All-season tyres – Continental Vanco Four Season 2

FWD models: 225/65 R 16 – Not available on FWD 2800 models. RWD models: 235/65 R 16 RWD DRW models: 195/75 R 16 – Not available on RWD 4500 models.

Full-diameter wheel covers

- Not available on RWD DRW models.

Tyre inflation kit in lieu of spare wheel

- Not available on RWD/RWD DRW models.

Tyre Rating

	Fuel efficiency	Wet grip	External	noise
Tyre size	group	performance	Measured (dB)	Group
195/75 R 16	В	В	72	
215/65 R 16	В	В	71	
225/65 R 16	B-E	B-C	70	
235/65 R 16	C-E	В	70	

Tyre rating according to EU Regulation 1222/2009

Option code	Movano	Price (£) exc. VAT	Price (£ inc. VA ⁻
NRK	0	360.00	432.00
QP9	0	60.00	72.00
WTC	N/C	No-cos	toption

(£) AT DO

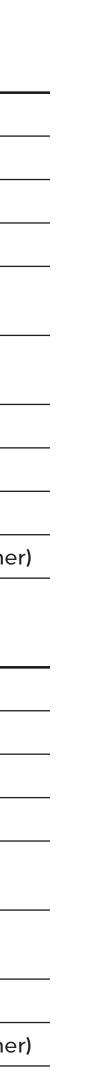
NEW MOVANO DIESEL ENGINES

Engine (Front-wheel drive models)	2.3 (135PS) Turbo D BlueInjection	2.3 (150PS) Turbo D BlueInjection with S/S	2.3 (180PS) Turbo D BlueInjection with S/S		
Capacity	2298cc	2298cc	2298cc		
Maximum power	135PS (99kW) @ 3500rpm	150PS (110kW) @ 3500rpm	180PS (132kW)		
Maximum torque	360Nm (266 lb.ft.) @ 1600rpm	385Nm (284 lb.ft.) @ 1750rpm	400Nm (295 lb.ft.) @ 1500-2750rpm		
Configuration 4 cylinders, 4 valves per cylinder, double overhead camshafts		4 cylinders, 4 valves per cylinder, double overhead camshafts	4 cylinders, 4 valves per cylinder, double overhead camshafts		
Fuel/induction system	Twin variable geometry turbochargers with intercoolers. Common rail fuel injection	Twin variable geometry turbochargers with intercoolers. Common rail fuel injection	Twin variable geometry turbochargers with intercoolers. Common rail fuel injection		
Emission compliance	Euro 6D TEMP	Euro 6D TEMP	Euro 6D TEMP		
WLTP fuel economy range – mpg (l/100km)	26.9 (10.5) – 31.4 (9.0)	27.4 (10.3) – 32.2 (8.8)	26.9 (10.5) – 31.4 (9.0)		
WLTP CO_2 emission range – g/km	276 – 236	270 – 230	277 – 235		
Service interval	25,000 miles or two years (whichever occurs sooner)	25,000 miles or two years (whichever occurs sooner)	25,000 miles or two years (whichever occurs sooner)		

Engine (Rear-wheel drive models*)	2.3 (130PS) Turbo D BlueInjection	2.3 (145PS) Turbo D BlueInjection with S/S	2.3 (165PS) Turbo D BlueInjection with S/S
Capacity	2298cc	2298cc	2298cc
Maximum power	130PS (96kW) @ 3500rpm	145PS (107kW)	165PS (120kW)
Maximum torque	330Nm (243 lb.ft.) @ 1500rpm	360Nm (266 lb.ft.) @ 1500rpm	380Nm (266 lb.ft.) @ 2000rpm
Configuration	4 cylinders, 4 valves per cylinder, double overhead camshafts	4 cylinders, 4 valves per cylinder, double overhead camshafts	4 cylinders, 4 valves per cylinder, double overhead camshafts
Fuel/induction system	Twin variable geometry turbochargers with intercoolers. Common rail fuel injection	Twin variable geometry turbochargers with intercoolers. Common rail fuel injection	Twin variable geometry turbochargers with intercoolers. Common rail fuel injection
Emission compliance	EuroVId	EuroVId	EuroVId
Service interval	25,000 miles or two years (whichever occurs sooner)	25,000 miles or two years (whichever occurs sooner)	25,000 miles or two years (whichever occurs sooner)

S/S = Start/Stop. *RWD heavy-duty engines have no requirement to comply with WLTP legislation.

Vehicles with BlueInjection technology will need regular AdBlue[®] top-ups also between servicing requirements. An indicator integrated into the on-board computer will warn you when you need to top up. More information under www.vauxhall.co.uk/adblue In accordance with regulations R (EC) No. 715/2007 and R (EC) No. 692/2008 (in the versions respectively applicable).



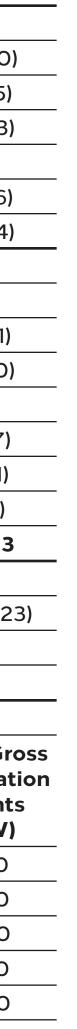
NEW MOVANO FWD PANEL VAN SPECIFICATIONS

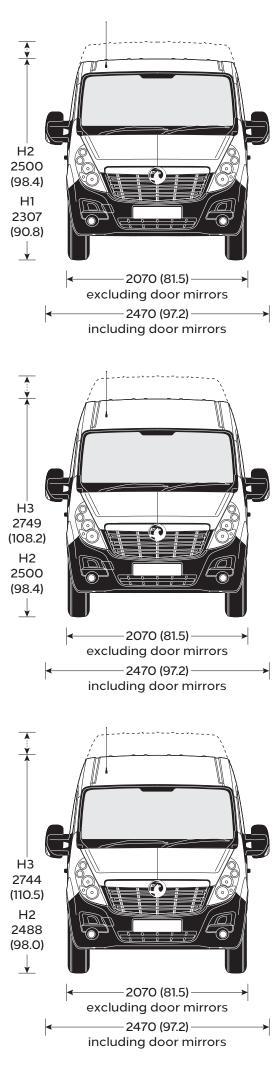
Loadspace Dimensions			L1	L	.2	L3
Maximum length			2583 (101.7)	3083 (121.4)		3733 (147.0)
Maximum width			1765 (69.5)	1765	(69.5)	1765 (69.5)
Width between wheel a	rches		1380 (54.3)	1380	(54.3)	1380 (54.3)
Maximum height – H1		1700 (66.9)		_	_	
Maximum height – H2		1894 (74.6)	1894	(74.6)	1894 (74.6)	
Maximum height – H3		_	2144	(84.4)	2144 (84.4)	
Loadspace Access						
Side door aperture height – H1		1581 (62.2)		-		
Side door aperture heig	ht – H2/H3		1780 (70.1)	1780	1780 (70.1)	
Side door aperture widt	:h		1050 (41.3)	1270	(50.0)	1270 (50.0)
Rear door aperture heig	ght – H1		1627 (64.0)		_	_
Rear door aperture heig	ght – H2/H3		1820 (71.7)	1820	(71.7)	1820 (71.7)
Rear door aperture wid	th		1577 (62.1)	1577	(62.1)	1577 (62.1)
Loading height (unlade	n)		563 (22.2)	562	(22.1)	557 (21.9)
	L1 H1	L1 H2	L2 H2	L2 H3	L3 H2	L3 H3
Loadspace Volumes cu.	m (cu.ft.)					
Panel Van – Maximum	7.8 (275)	8.6 (304)	10.8 (381)	(381) 12.3 (434) 13.0 (459		14.8 (523
Panel Van – VDA	7.0 (247)	_	9.4 (322)	_	11.3 (399)	_

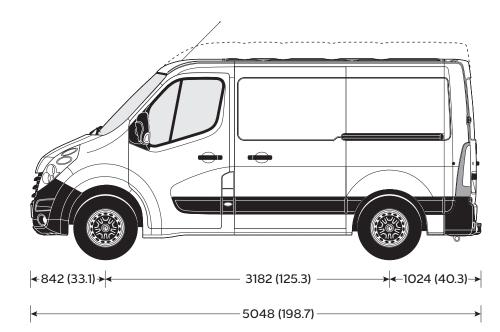
Plated Weights and Towing Data kg								
		Gross Vehicle	Diated woi		weights Towing w		Plated Gro Combinat	
Model		Weights (GVW)	Front axle	Rear axle	Braked	Un- braked	Weights (GCW)	
L1 H1/H2 Panel Van	F2800	2800	1550	1650	2500	750	5300	
	F3300	3300	1650	1900	2500	750	5800	
	F3500	3500	1850	2100	2500	750	6000	
L2 H2/H3 Panel Van	F3300	3300	1700	1900	2500	750	5800	
	F3500	3500	1850	2100	2500	750	6000	
L3 H2/H3 Panel Van	F3500	3500	1850	2100	2500	750	6000	

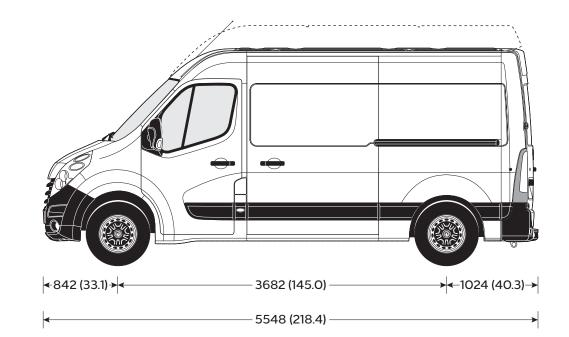
Gross plated weights (including axle weights) quoted on the vehicle plate are to UK plated weight specification and must never be exceeded. For further information please see Glossary of Terms.

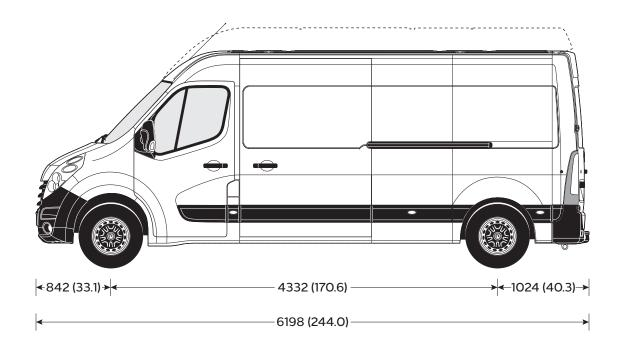
All measurements are in mm (inches) unless stated otherwise. Heights shown unladen.

















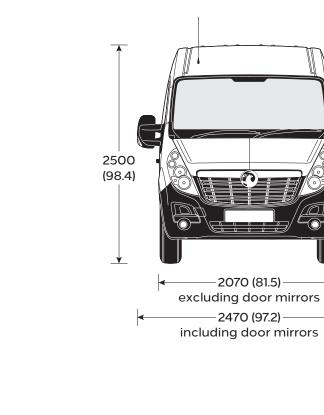
NEW MOVANO FWD DOUBLECAB SPECIFICATIONS

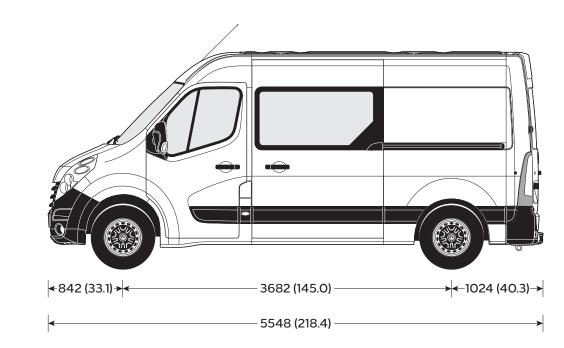
Loadspace Dimensions	L2	L3
Maximum length at load floor	2175 (85.6)	2825 (111.2)
Maximum length behind rear seats	1990 (78.3)	2640 (103.9)
Maximum width	1765 (69.5)	1765 (69.5)
Width between wheel arches	1380 (54.3)	1380 (54.3)
Maximum height	1894 (74.6)	1894 (74.6)
Loadspace Access		
Side door aperture height	1780 (70.1)	1780 (70.1)
Side door aperture width	1270 (50.0)	1270 (50.0)
Rear door aperture height	1820 (71.7)	1820 (71.7)
Rear door aperture width	1577 (62.1)	1577 (62.1)
Loading height (unladen)	562 (22.1)	557 (21.9)
Loadspace Volumes cu.m (cu.ft.)		
Doublecab	6.9 (244)	9.0 (318)

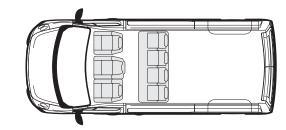
Plated Weights and Towing Data k	g					
	Gross Vehicle	Plated	ated weights Towing		weights	Plated Gross Combination
Model	Weights (GVW)	Front axle	Rear axle	Braked	Un- braked	Weights (GCW)
L2 H2/L3 H2 Doublecab F3500	3500	1850	2100	2500	750	6000

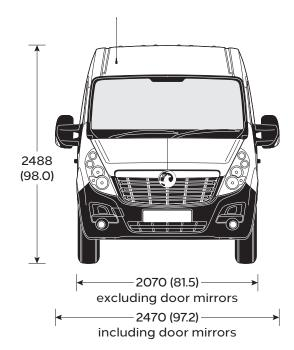
Gross plated weights (including axle weights) quoted on the vehicle plate are to UK plated weight specification and must never be exceeded. For further information please see Glossary of Terms.

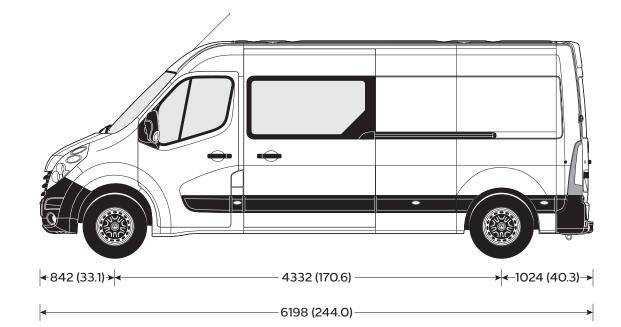
All measurements are in mm (inches) unless stated otherwise. Heights shown unladen.

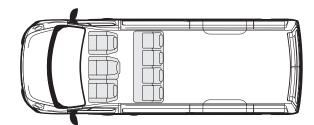
















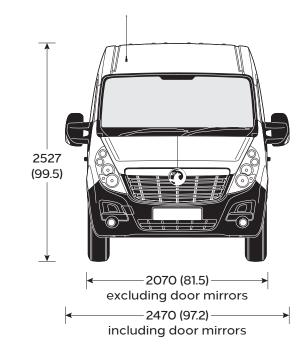
NEW MOVANO RWD DOUBLECAB SPECIFICATIONS

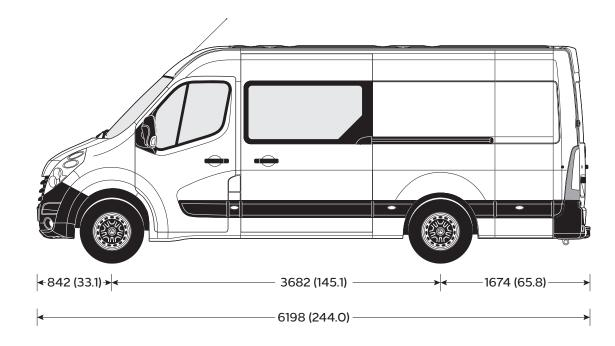
Loadspace Dimensions	L3
Maximum length at load floor	2825 (111.2)
Maximum length behind rear seats	2640 (103.9)
Maximum width	1765 (69.5)
Width between wheel arches	1380 (54.3)
Maximum height	1798 (70.8)
Loadspace Access	
Side door aperture height	1684 (66.3)
Side door aperture width	1270 (50.0)
Rear door aperture height	1724 (67.9)
Rear door aperture width	1577 (62.1)
Loading heights (unladen)	674 (26.5) – 696 (27.4)
Loadspace Volumes cu.m (cu.ft.)	
Doublecab	8.4 (297)

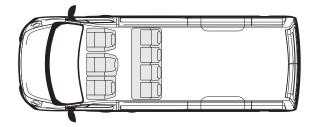
Plated Weights and Te	owing Data kg						
		Gross Vehicle Plated weights Towing w		weights	Plated Gro Combinati		
Model		Weights (GVW)	Front axle	Rear axle	Braked	Un- braked	Weights (GCW)
L3 H2 Doublecab	R3500	3500	1850	2300	2500	750	6000

Gross plated weights (including axle weights) quoted on the vehicle plate are to UK plated weight specification and must never be exceeded. For further information please see Glossary of Terms.

All measurements are in mm (inches) unless stated otherwise. Heights shown unladen.







ross tion ts)



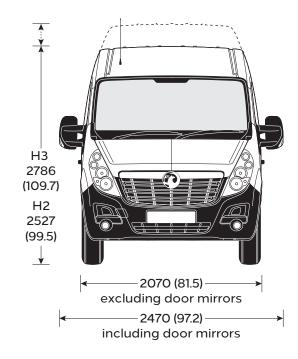
NEW MOVANO RWD PANEL VAN SPECIFICATIONS

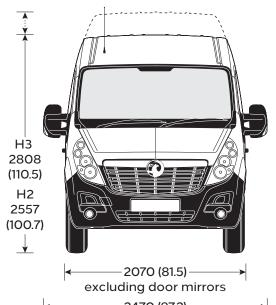
Loadspace Dimensions		L3		L4
Maximum length		3733 (147.0)		83 (172.6)
Maximum width		1765 (69.5) 1765 (69		65 (69.5)
Width between wheel arches		1380 (54.3) 1380 (54.3		30 (54.3)
Maximum height – H2		1798 (70.8) 1798 (70.8		98 (70.8)
Maximum height – H3		2048 (80.6)	20	48 (80.6)
Loadspace Access			·	
Side door aperture height		1684 (66.3) 1684 (66.3		84 (66.3)
Side door aperture width		1270 (50.0) 1270 (50.0)		70 (50.0)
Rear door aperture height		1724 (67.9) 1724 (67.9)		24 (67.9)
Rear door aperture width		1577 (62.1) 1577 (62.1		77 (62.1)
Loading heights (unladen)	69	696 (27.4) – 724 (28.5) 717 (28.2)		17 (28.2)
	L3 H2	L3 H3	L4 H2	L4 H3
Loadspace Volumes cu.m (cu.ft.)				
Panel Van – Maximum	12.4 (438)	14.2 (501)	14.9 (526)	17.0 (600)
Panel Van – VDA	10.9 (385)	12.2 (431)	12.9 (456)	14.1 (498)

Plated Weights and Towing Data kg							
		Gross Vehicle	Plated	weights	Towing	weights	Plated Gross Combination
Model		Weights (GVW)	Front axle	Rear axle	Braked	Un- braked	Weights (GCW)
L3 H2/H3 Panel Van	R3500	3500	1850	2300	2500	750	6000
L4 H2/H3 Panel Van	R3500	3500	1850	2300	2500	750	6000

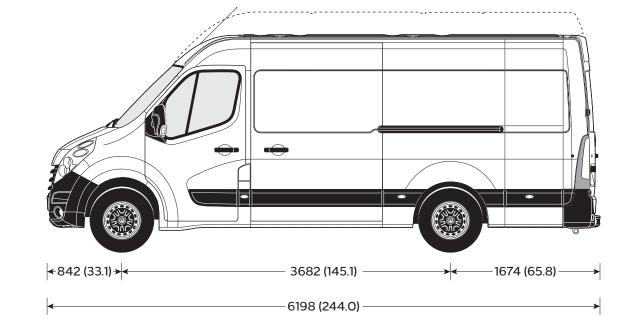
Gross plated weights (including axle weights) quoted on the vehicle plate are to UK plated weight specification and must never be exceeded. For further information please see Glossary of Terms.

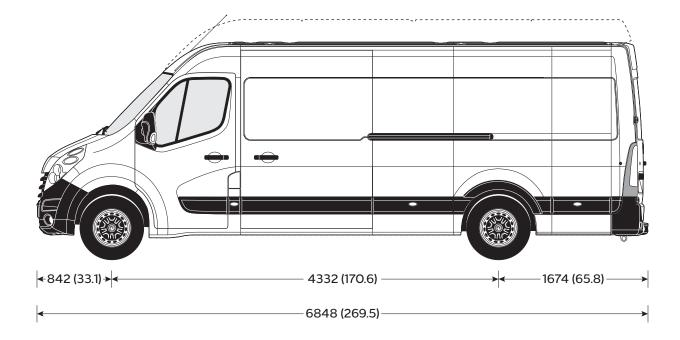
All measurements are in mm (inches) unless stated otherwise. Heights shown unladen.





2470 (97.2) including door mirrors





L3 H2/H3



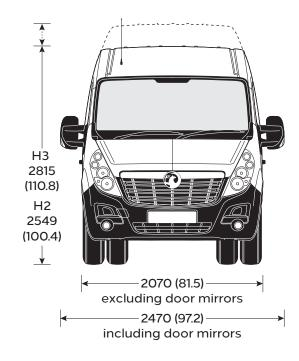
NEW MOVANO RWD DRW PANEL VAN SPECIFICATIONS

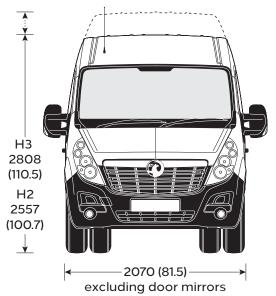
Loadspace Dimensions		L3		L4
Maximum length		3733 (147.0)		83 (172.6)
Maximum width		1765 (69.5) 1765 (69.5)		65 (69.5)
Width between wheel arches		1080 (42.5)	10	80 (42.5)
Maximum height – H2		1798 (70.8)	179	98 (70.8)
Maximum height – H3		2048 (80.6)	20	48 (80.6)
Loadspace Access				
Side door aperture height		1684 (66.3) 1684 (66.3		84 (66.3)
Side door aperture width		1270 (50.0) 1270 (50.0		70 (50.0)
Rear door aperture height		1724 (67.9) 1724 (67.9		24 (67.9)
Rear door aperture width		1577 (62.1) 1577 (62.1)		77 (62.1)
Loading heights	72	723 (28.4) – 724 (28.5) 717 (28.2)		17 (28.2)
	L3 H2	L3 H3	L4 H2	L4 H3
Loadspace Volumes cu.m (cu.ft.)				
Panel Van – Maximum	12.4 (438)	14.2 (501)	14.9 (526)	17.0 (600)
Panel Van – VDA	10.7 (378)	12.0 (424)	12.7 (448)	13.9 (491)

Plated Weights and Towing Data kg							
		Gross Vehicle	Plated weights		Towing weights		Plated Gross Combination
Model		Weights (GVW)	Front axle	Rear axle	Braked	Un- braked	Weights (GCW)
L3 H2/H3 Panel Van	R3500 DRW	3500	1850	2800	3000	750	6500
L3 H2/H3 Panel Van	R4500 DRW	4500	1850	3200	3000	750	7500
L4 H2/H3 Panel Van	R3500 DRW	3500	1850	2800	3000	750	6500
L4 H2/H3 Panel Van	R4500 DRW	4500	1850	3200	3000	750	7500

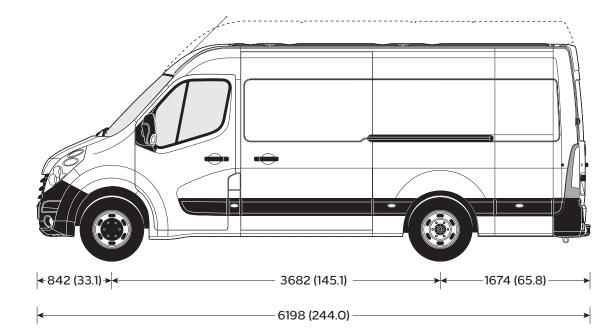
Gross plated weights (including axle weights) quoted on the vehicle plate are to UK plated weight specification and must never be exceeded. For further information please see Glossary of Terms.

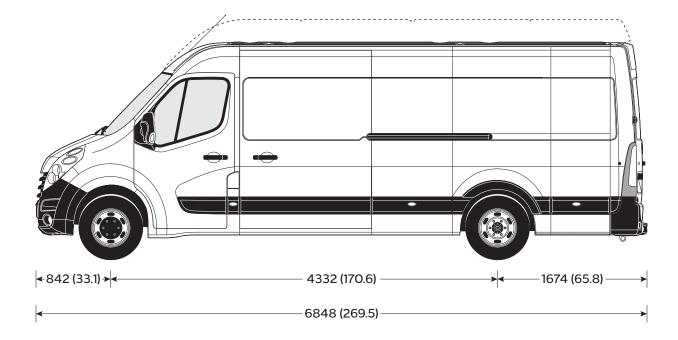
All measurements are in mm (inches) unless stated otherwise. Heights shown unladen.





- 2470 (97.2) including door mirrors








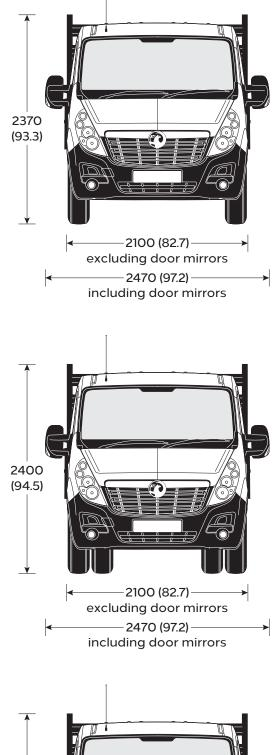
L3 H2/H3

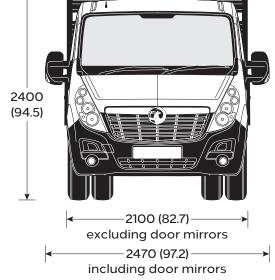


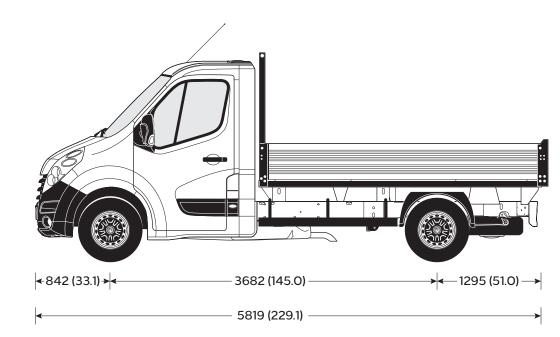
NEW MOVANO TIPPER SPECIFICATIONS

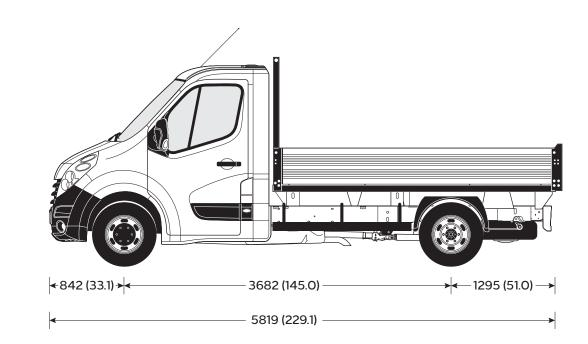
Loadspace Dimensions	L2 FWD	L2 RWD DRW	L3 RWD DRV
Maximum length	3205 (126.2)	3205 (126.2)	3105 (122.2)
Maximum width	2040 (80.3)	2040 (80.3)	2040 (80.3)
Body side height	400 (15.7)	400 (15.7)	400 (15.7)
Loading height (unladen)	1090 (42.9)	1090 (42.9)	1090 (42.9)
Load area sq.m (sq.ft.)	6.5 (69.4)	6.5 (69.4)	6.3 (68.2)

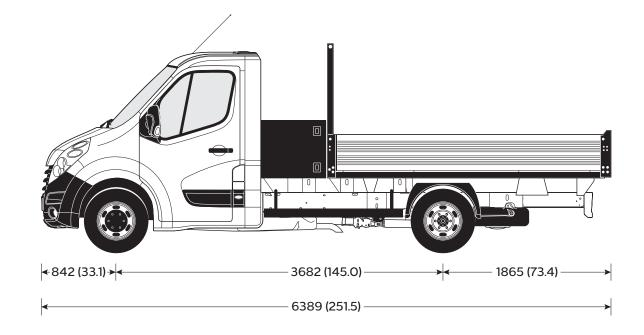















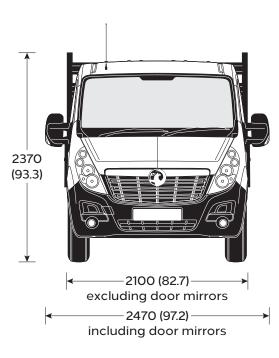


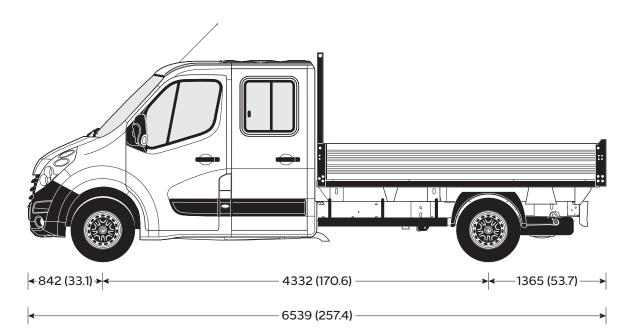


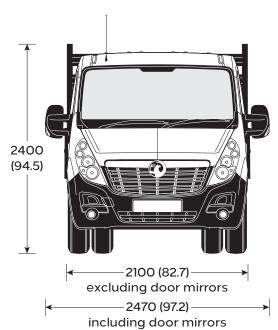
NEW MOVANO CREW CAB TIPPER SPECIFICATIONS

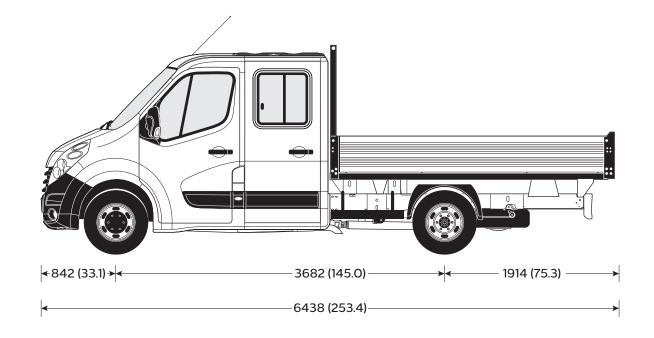
Loadspace Dimensions	L3 FWD	L3 RWD DRV
Maximum length	3205 (126.2)	3105 (122.2)
Maximum width	2040 (80.3)	2040 (80.3)
Body side height	400 (15.7)	400 (15.7)
Loading height (unladen)	1090 (42.9)	1090 (42.9)
Load area sq.m (sq.ft.)	6.5 (69.4)	6.3 (68.2)












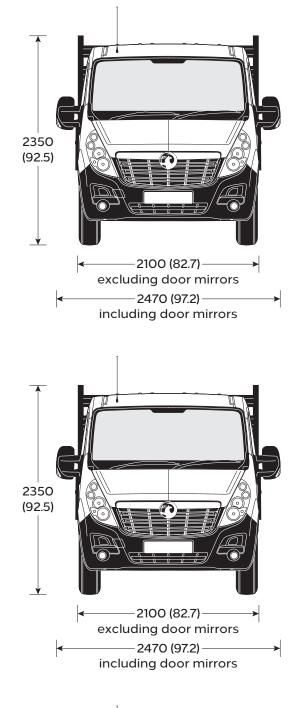


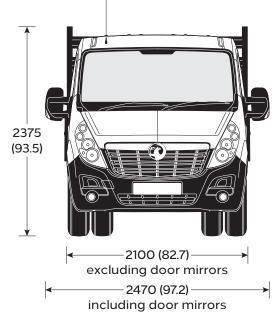


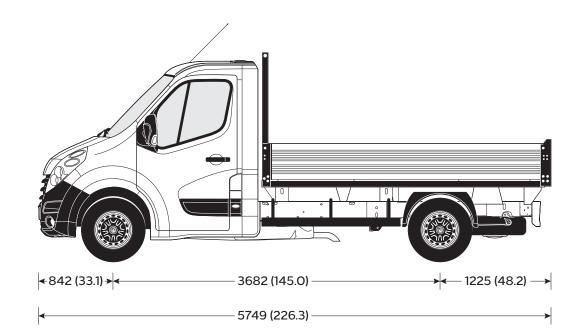
NEW MOVANO DROPSIDE SPECIFICATIONS

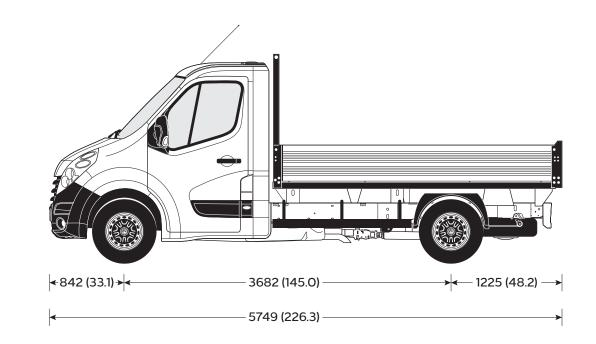
Loadspace Dimensions	L2 FWD	L2 RWD	L2 RWD DRV
Maximum length	3170 (124.8)	3170 (124.8)	3170 (124.8)
Maximum width	2040 (80.3)	2040 (80.3)	2040 (80.3)
Body side height	400 (15.7)	400 (15.7)	400 (15.7)
Loading height (unladen)	1026 (40.4)	1026 (40.4)	1026 (40.4)
Load area sq.m (sq.ft.)	6.5 (70.0)	6.5 (70.0)	6.5 (70.0)

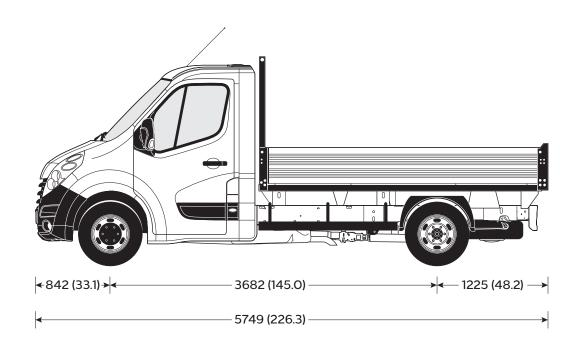












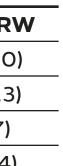


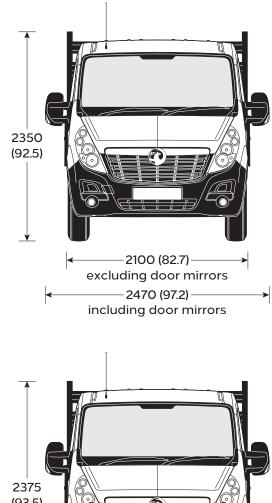


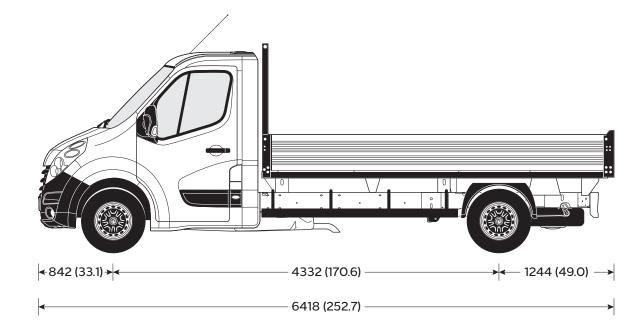


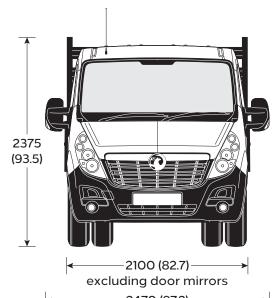
NEW MOVANO DROPSIDE SPECIFICATIONS

Loadspace Dimensions	L3 FWD	L3 RWD DRW	L4 RWD DRV
Maximum length	3900 (153.5)	3700 (145.7)	4470 (176.0)
Maximum width	2040 (80.3)	2040 (80.3)	2040 (80.3)
Body side height	400 (15.7)	400 (15.7)	400 (15.7)
Loading height (unladen)	1026 (40.4)	1026 (40.4)	1026 (40.4)
Load area sq.m (sq.ft.)	7.8 (83.9)	7.6 (81.8)	8.9 (95.8)

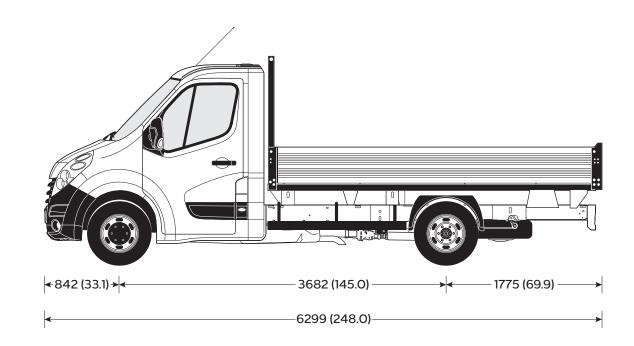


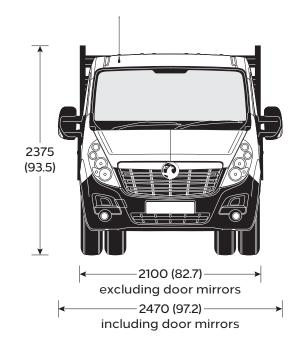


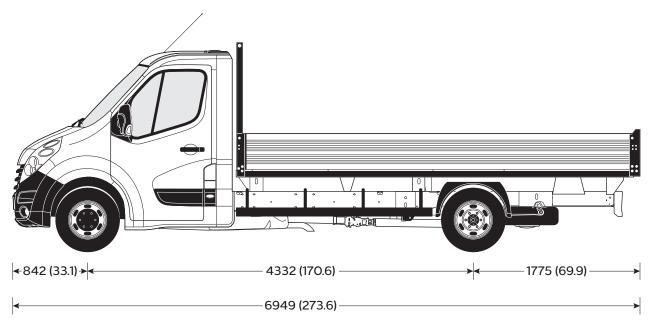




- 2470 (97.2) including door mirrors







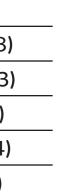


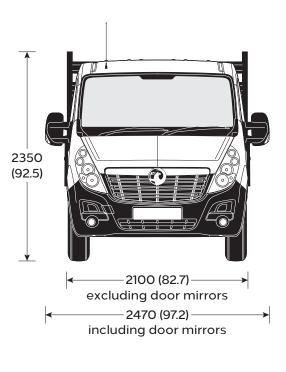


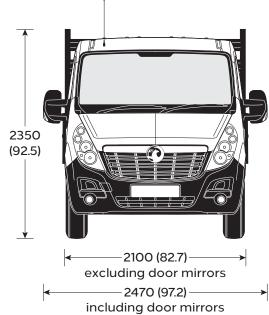


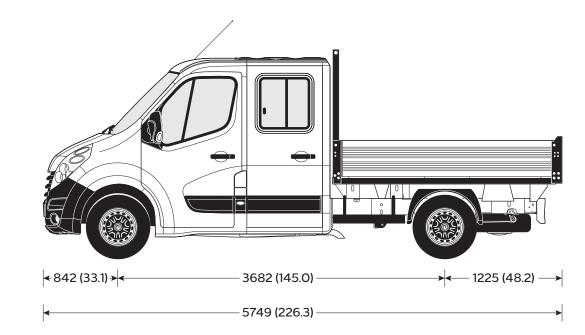
NEW MOVANO DROPSIDE CREW CAB SPECIFICATIONS

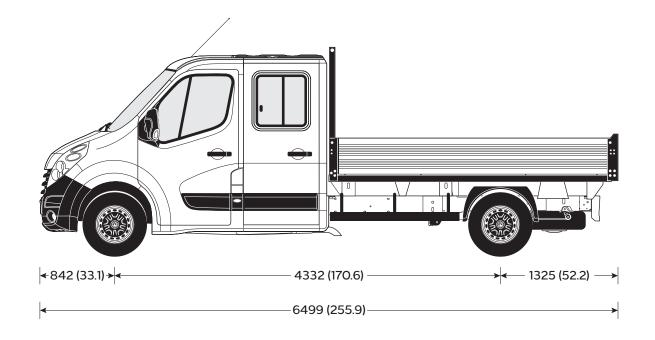
Loadspace Dimensions	L2 FWD	L3 FWD
Maximum length	2501 (98.5)	3170 (124.8)
Maximum width	2040 (80.3)	2040 (80.3)
Body side height	400 (15.7)	400 (15.7)
Loading height (unladen)	1026 (40.4)	1026 (40.4)
Load area sq.m (sq.ft.)	4.9 (52.7)	6.5 (70.0)











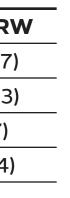


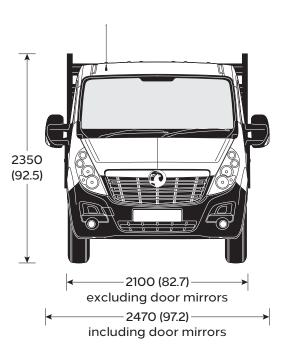


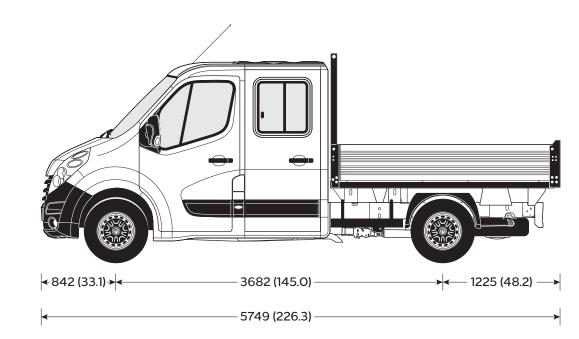


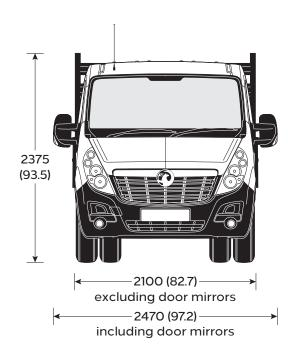
NEW MOVANO DROPSIDE CREW CAB SPECIFICATIONS

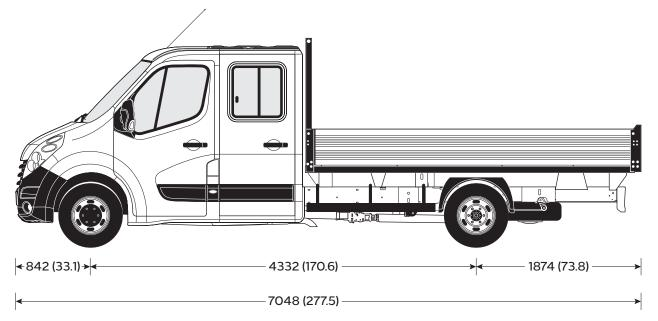
Loadspace Dimensions	L2 RWD	L4 RWD DRV
Maximum length	2501 (98.5)	3702 (145.7)
Maximum width	2040 (80.3)	2040 (80.3)
Body side height	400 (15.7)	400 (15.7)
Loading height (unladen)	1026 (40.4)	1026 (40.4)
Load area sq.m (sq.ft.)	4.9 (52.7)	7.6 (81.8)














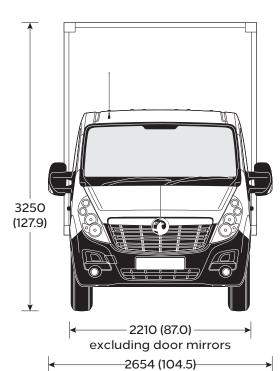




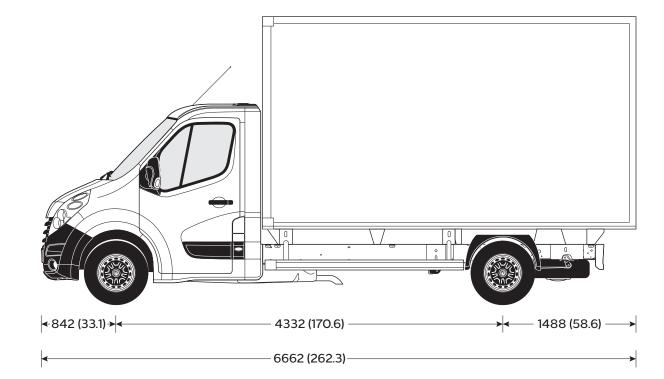
NEW MOVANO BOX VAN SPECIFICATIONS

Loadspace Dimensions	L3 20cu.m FW
Maximum internal length	4100 (161.4)
Maximum internal width	2150 (84.6)
Maximum internal height	2200 (86.6)
Loading height (unladen)	1050 (41.3)
Loadspace Volumes cu.m (cu.ft.)	
VDA method	19.4 (685.1)





including door mirrors



Ľ FWD (20cu.m)

NEW MOVANO CHASSIS CAB SPECIFICATIONS

New Movano chassis cab models feature rugged box section chassis rails, featuring wide top sections with built-in mounting points. The bolted rear under-run bar on 4.5T variants provides additional in-built safety, as well as ample margins for additional bodywork while retaining outstanding payloads.

Plated Weights and	Plated Weights and Towing Data kg						
		Gross Vehicle Weights (GVW)	Plated weights		Towing weights		Plated Gro Combinat
Model			Front axle	Rear axle	Braked	Un- braked	Weight (GCW)
L2 H1/L3 H1	F3500	3500	1850	2100	2500	750	6000
Chassis	R3500	3500	1850	2300	2500	750	6000
	R3500 DRW	3500	1850	2800	3500	750	7000
	R4500 DRW	4500	1850	3200	3000	750	7500

All conversions must follow 'Vauxhall Converter Requirements' including recommended dimensional data, detailed within Part 1, available at: www.converters-and-groupe-psa.com. The weight of any fitted conversion body will have to be deducted from these figures to establish actual payload and is subject to correct weight distribution. Variations from the recommended dimensions or weights may affect the vehicle's overall centre of gravity and stability. From 29 April 2013 conversion of N1 vehicles was affected by changes to type approval for further information refer to the VCA website (N2 vehicles were affected from 29 October 2014). For further information please contact conversions@vauxhall.co.uk

Gross plated weights (including axle weights) quoted on the vehicle plate are to UK plated weight specification and must never be exceeded. For further information please see Glossary of Terms.

All measurements are in mm (inches) unless stated otherwise. Heights shown unladen.

ross ation ts

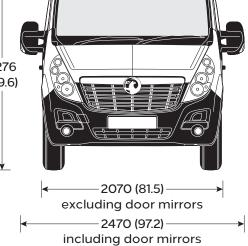
2258

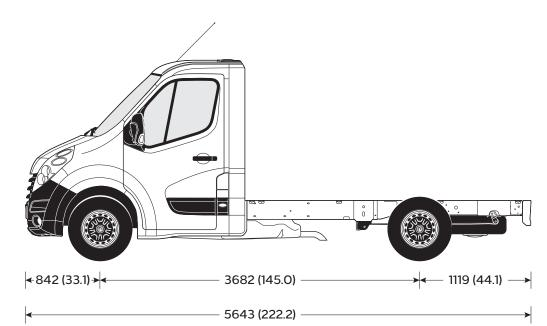
(88.9)

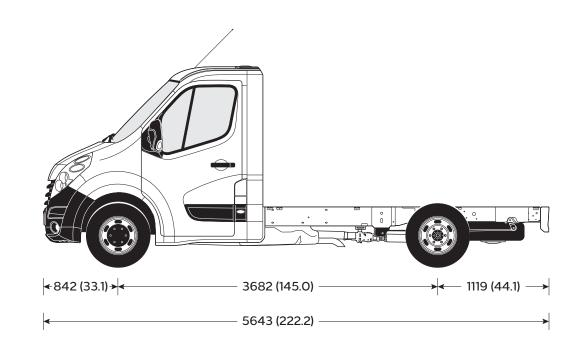
- 2470 (97.2) including door mirrors 2284 (89.9 - 2070 (81.5) excluding door mirrors - 2470 (97.2) including door mirrors 2276 (89.6) – 2070 (81.5) –

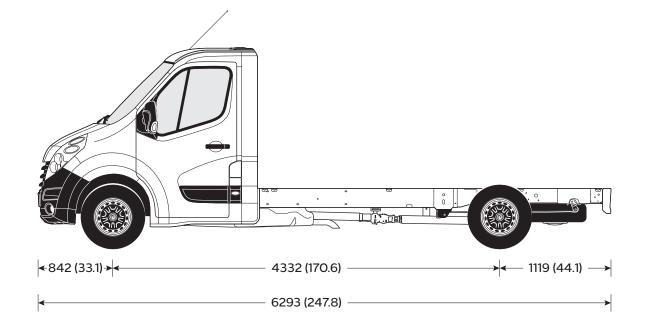
- 2070 (81.5) -

excluding door mirrors











Ň RWD. N RWD DRW



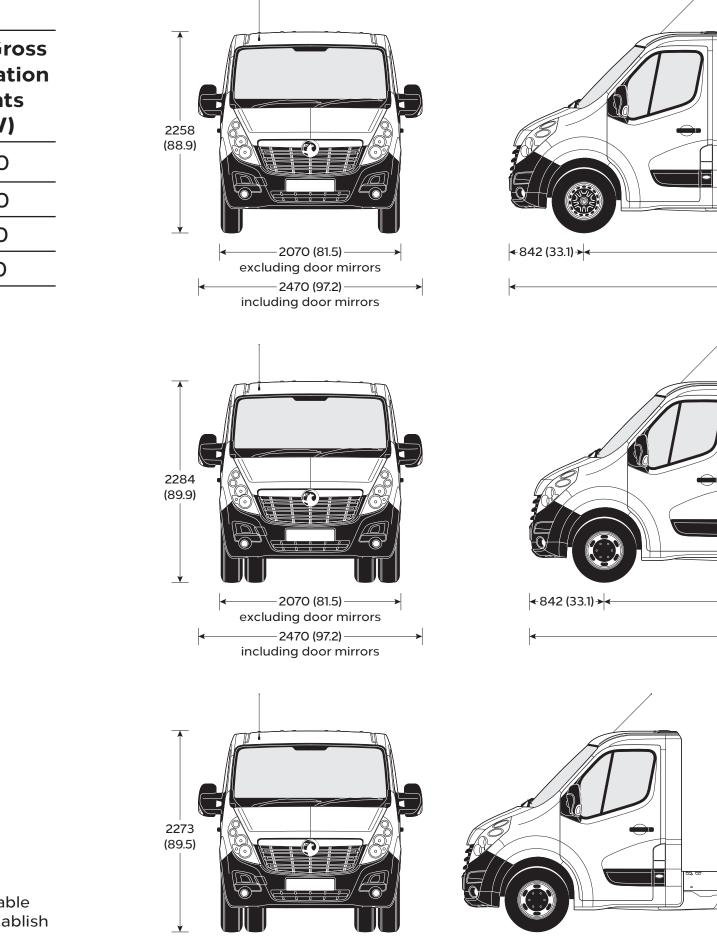
NEW MOVANO CHASSIS CAB SPECIFICATIONS

Plated Weights and Towing Data kg							
		Gross Vehicle Weights (GVW)	Plated weights		Towing weights		Plated Gro Combinat
Model			Front axle	Rear axle	Braked	Un- braked	Weights (GCW)
L3 H1/L4 H1	F3500	3500	1850	2100	2500	750	6000
Chassis	R3500	3500	1850	2300	2500	750	6000
	R3500 DRW	3500	1850	2800	3500	750	7000
	R4500 DRW	4500	1850	3200	3000	750	7500

All conversions must follow 'Vauxhall Converter Requirements' including recommended dimensional data, detailed within Part 1, available at: www.converters-and-groupe-psa.com. The weight of any fitted conversion body will have to be deducted from these figures to establish actual payload and is subject to correct weight distribution. Variations from the recommended dimensions or weights may affect the vehicle's overall centre of gravity and stability. From 29 April 2013 conversion of N1 vehicles was affected by changes to type approval – for further information refer to the VCA website (N2 vehicles were affected from 29 October 2014). For further information please contact conversions@vauxhall.co.uk

Gross plated weights (including axle weights) quoted on the vehicle plate are to UK plated weight specification and must never be exceeded. For further information please see Glossary of Terms.

All measurements are in mm (inches) unless stated otherwise. Heights shown unladen.



– 2070 (81.5) –

excluding door mirrors

- 2470 (97.2) -

including door mirrors

∢842 (33.1) > **∢**

4332 (170.6)

6293 (247.8)

3682 (145.0)

6193 (243.8)

4332 (170.6)

6843 (269.4)



→← 1119 (44.1) →

-1669 (65.7)

– 1669 (65.7) -





NEW MOVANO CHASSIS CREW CAB SPECIFICATIONS

Crew cab models provide the same choice of body configurations and GVWs as our chassis cab variants but introduce an added dose of versatility by providing extra accommodation for four additional crew members.

Plated Weights and Towing Data kg								
		Gross Vehicle	Plated weights		Towing weights		Plated Gr Combinat	
Model	Weight	Weights (GVW)	Front axle	Rear axle	Braked	Un- braked	Weights (GCW)	
L2 H1/L3 H1	F3500	3500	1850	2100	2500	750	6000	
Chassis Crew Cab	R3500	3500	1850	2300	2500	750	6000	
	R3500 DRW	3500	1850	2800	3500	750	7000	
	R4500 DRW	4500	1850	3200	3000	750	7500	

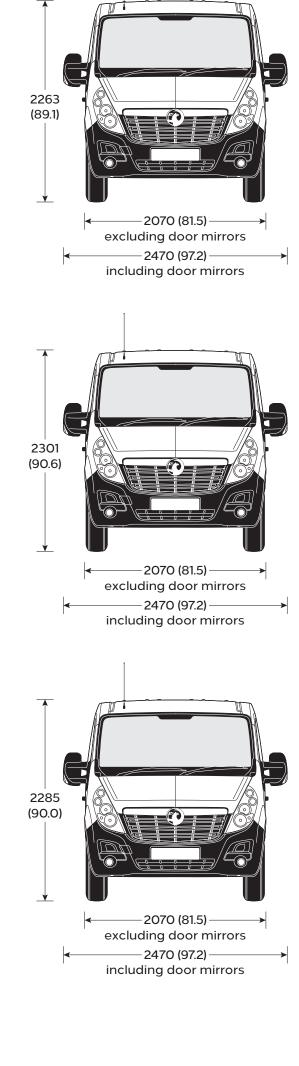
All conversions must follow 'Vauxhall Converter Requirements' including recommended dimensional data, detailed within Part 1, available at: www.converters-and-groupe-psa.com. The weight of any fitted conversion body will have to be deducted from these figures to establish actual payload and is subject to correct weight distribution. Variations from the recommended dimensions or weights may affect the vehicle's overall centre of gravity and stability. From 29 April 2013 conversion of N1 vehicles was affected by changes to type approval for further information refer to the VCA website (N2 vehicles were affected from 29 October 2014). For further information please contact conversions@vauxhall.co.uk

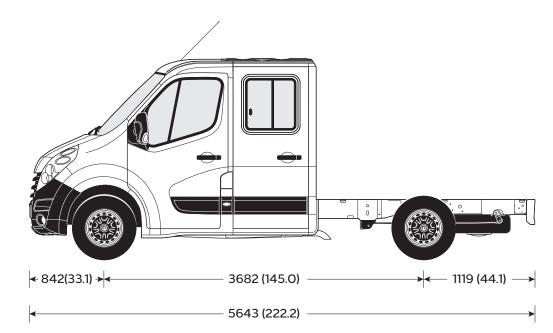
Gross plated weights (including axle weights) quoted on the vehicle plate are to UK plated weight specification and must never be exceeded. For further information please see Glossary of Terms.

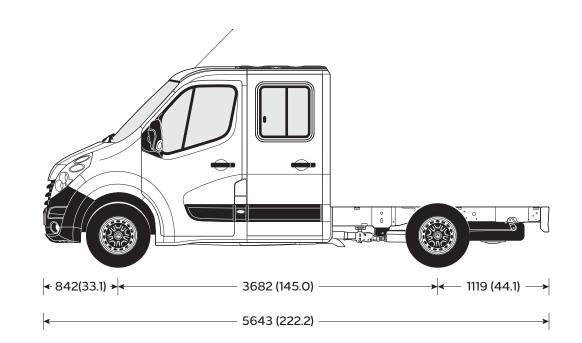
All measurements are in mm (inches) unless stated otherwise. Heights shown unladen.

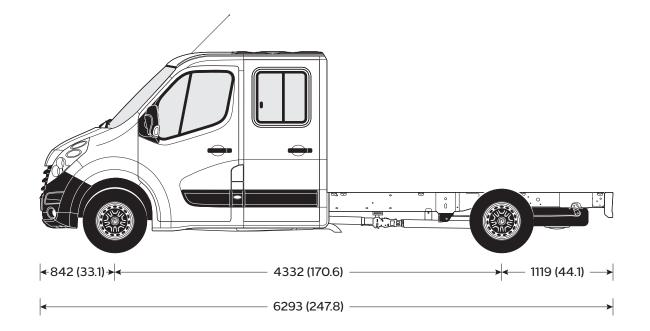


ation ts
















NEW MOVANO CHASSIS CREW CAB SPECIFICATIONS

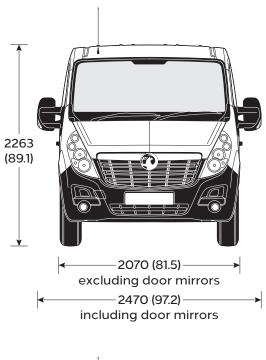
Plated Weights and Towing Data kg								
		Gross Vehicle Weights (GVW)	Plated weights		Towing weights		Plated Gro Combinat	
Model			Front axle	Rear axle	Braked	Un- braked	Weights (GCW)	
L3 H1/L4 H1	F3500	3500	1850	2100	2500	750	6000	
Chassis Crew Cab	R3500	3500	1850	2300	2500	750	6000	
	R3500 DRW	3500	1850	2800	3500	750	7000	
	R4500 DRW	4500	1850	3200	3000	750	7500	

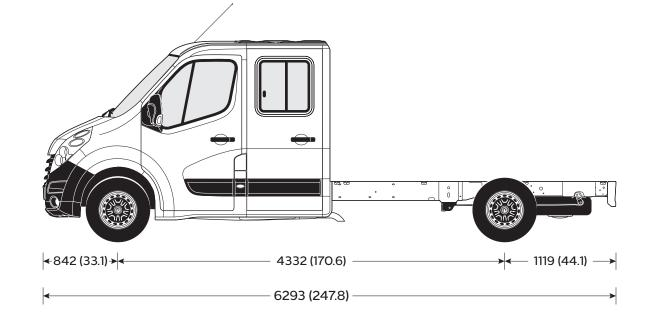
All conversions must follow 'Vauxhall Converter Requirements' including recommended dimensional data, detailed within Part 1, available at: www.converters-and-groupe-psa.com. The weight of any fitted conversion body will have to be deducted from these figures to establish actual payload and is subject to correct weight distribution. Variations from the recommended dimensions or weights may affect the vehicle's overall centre of gravity and stability. From 29 April 2013 conversion of N1 vehicles was affected by changes to type approval – for further information refer to the VCA website (N2 vehicles were affected from 29 October 2014). For further information please contact conversions@vauxhall.co.uk

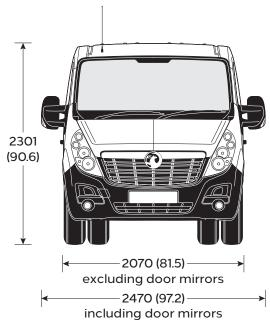
Gross plated weights (including axle weights) quoted on the vehicle plate are to UK plated weight specification and must never be exceeded. For further information please see Glossary of Terms.

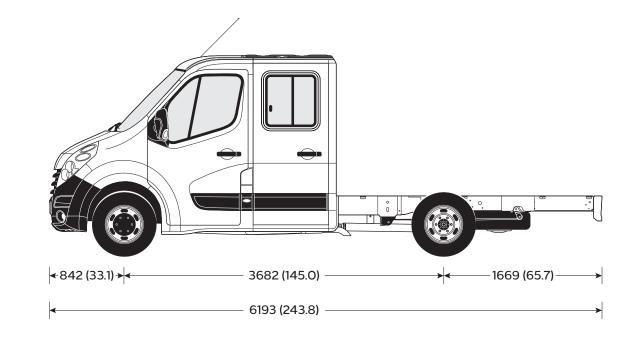
All measurements are in mm (inches) unless stated otherwise. Heights shown unladen.

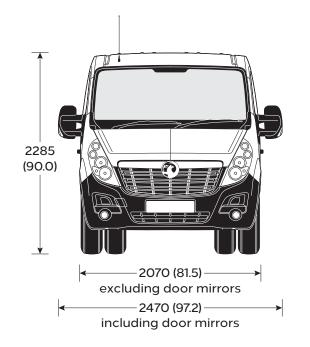


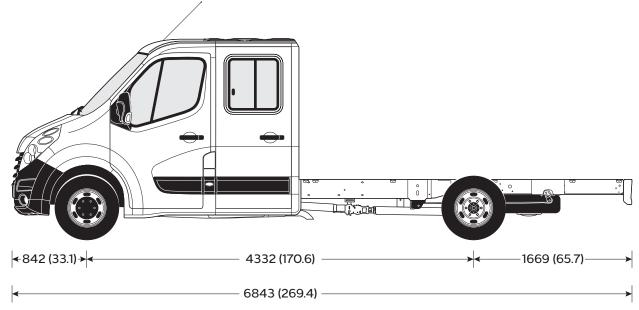


















NEW MOVANO PLATFORM CAB SPECIFICATIONS

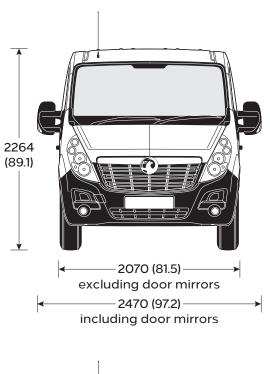
Plated Weights and	Towing Data kg						
		Gross Vehicle	Plated	weights	Towing	weights	Plated Gro Combinati
Model		Weights (GVW)	Front axle	Rear axle	Braked	Un- braked	Weights (GCW)
L3 H1/L3 H2 Platform Cab	F3500	3500	1850	2100	2500	750	6000

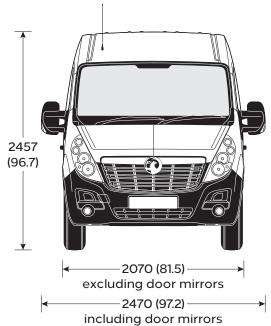
All conversions must follow 'Vauxhall Converter Requirements' including recommended dimensional data, detailed within Part 1, available at: www.converters-and-groupe-psa.com. The weight of any fitted conversion body will have to be deducted from these figures to establish actual payload and is subject to correct weight distribution. Variations from the recommended dimensions or weights may affect the vehicle's overall centre of gravity and stability. From 29 April 2013 conversion of N1 vehicles was affected by changes to type approval – for further information refer to the VCA website (N2 vehicles were affected from 29 October 2014). For further information please contact conversions@vauxhall.co.uk

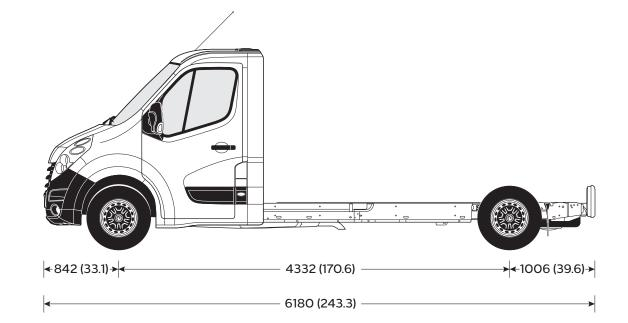
Gross plated weights (including axle weights) quoted on the vehicle plate are to UK plated weight specification and must never be exceeded. For further information please see Glossary of Terms.

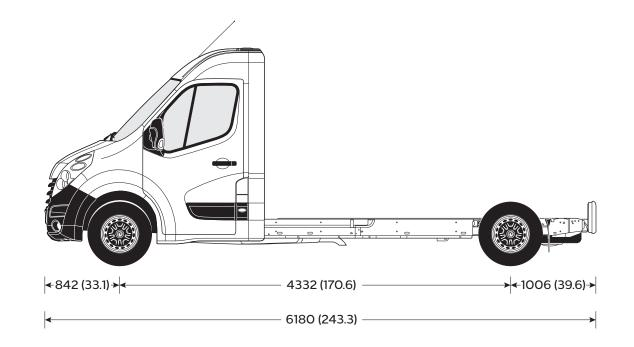
All measurements are in mm (inches) unless stated otherwise. Heights shown unladen.

ross ation ats /)













GLOSSARY OF TERMS

Plated weight

The maximum weight to which a vehicle or an axle may be loaded, determined either by the design of the components or by legislation. All commercial vehicles must carry a manufacturer's 'plate' showing the vehicle and axle gross 'plated weights'. It is an offence to drive a vehicle in a condition where any of these weights are exceeded.

Minimum Mass

Minimum Mass ('Mass in running order' on Certificate of Conformity and 'Mass in Service' on V5C form) is defined according to European Type Approval and include all fluids, tools and 90% fuel load. It is minimum mass for this variant and does not consider local specification/trim or deletable options (specific to Movano). Weights are also subject to manufacturing tolerances (EU Legislation allows 5% tolerance).

Gross Vehicle Weight (GVW)

The total permissible weight of a vehicle including payload and passengers, as shown on the manufacturer's plate.

Gross Combination Weight (GCW)

The maximum permissible weight of a vehicle, including payload and passengers, combined with the total weight of any trailer it is towing. The maximum GCW weight limit is quoted on the vehicle plate and must not be exceeded.

Payload

The total permissible weight that can be carried without exceeding the vehicle's plated weight. Payload do not include driver but do take into consideration specification/trim level:

Weights are also subject to manufacturing tolerances (EU Legislation allows 5% tolerance). Payload does not consider any additional options that a customer may order.

Roof loads

Combo roof load should not exceed 100kg including the weight of the roof rack/carrier.

- Vivaro roof load should not exceed 170kg including the weight of the roof rack/carrier
- Movano roof load should not exceed 200kg (150kg on H1 models) including the weight of the roof rack/carrier. H3 are not permitted to carry roof loads

Maximum towing weight

The maximum weight of any trailer and its load which may be towed within the limit of the vehicle's plated Gross Combination Weight (GCW). It is based on the ability of the vehicle – at full GCW – to restart on a 12% gradient, which is approximately 1 in 8.3, at sea level. At altitudes above 1500 metres. the engine output may drop with a corresponding reduction in towing capability. It is the operator's responsibility to ensure that the trailer noseweight does not cause the rear axle plated weight of the towing vehicle to be exceeded.

Always fit Vauxhall towing attachments and accessories available from your Vauxhall Commercial Vehicle Retailer. They are designed specifically for Vauxhall models and carry a 12–month warranty.

Light Duty and Heavy Duty cycles

For a Light Duty cycle (EC regulation 715/2007 with designation 'Euro 6') the emissions of the whole vehicle are evaluated whereas for Heavy Duty cycle (EC regulation 595/2009 with designation 'Euro VI') only the engine is bench tested. The requirement of which cycle is necessary is determined by the reference mass of the vehicle. In the case of Movano, reference mass calculations dictate that:

- N1 FWD and M1 FWD are approved as Light Duty
- N1 RWD, N2 RWD and M2 FWD are approved as Heavy Duty

Conversions

With Vivaro a new conversion portal is introduced. This significantly improves the transparency and response of all communication with body-builders, and converters:

www.converters-and-groupe-psa.com

This website contains complete technical guidelines necessary to convert Vauxhall commercial vehicles - New Combo (K9), New Vivaro (KO) and Movano (X62). All vital and fundamental information is now located in one place:

- Conversion Guidelines
- Technical Data
- 3D CAD (coming)
- WLTP guidance
- Body shell ordering

Additionally there is a new Q&A service for technical questions, and the new conversion approval process will also be managed through this portal.

Any converter of Vauxhall product should create an account on this portal including those using IVA as approval process. In fact WLTP will make this necessary.



GLOSSARY OF TERMS

Commercial Vehicle Categories Differences between M1/N1 and M2/ N2 (Vehicles with GVW above 3500kg)

Category M: Passenger carriers Category M1: Vehicles designed and constructed for the carriage of passengers and comprising no more than eight seats in addition to the driver's seat.

Category M2: Vehicles designed and constructed for the carriage of passengers, comprising more than eight seats in addition to the driver's seat, and having a maximum mass not exceeding 5 tonnes.

Category N: Goods vehicles

Category N1: Vehicles designed and constructed for the carriage of goods and having a maximum mass not exceeding 3.5 tonnes.

Category N2: Vehicles designed and constructed for the carriage of goods and having a maximum mass exceeding 3.5 tonnes but not exceeding 12 tonnes.

Specific differences, all M2/N2 require the following:

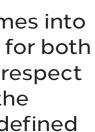
Speed limiter: All M2/N2 vehicles are legally required to be speed limited. M2 to 62mph and N2 to 56mph.

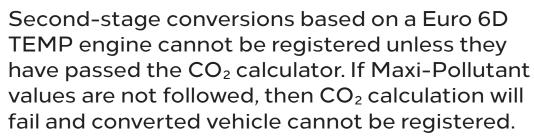
Driver licence: Commercial vehicles with GVV greater than 3.5 tonnes have different license requirements. For any new drivers C1 categor is necessary. Under some circumstances (social purposes for a non-commercial body) it is possible to drive a minibus without a D1 entitlement (Minibus) however eligibility for the exemption should be confirmed with DVSA.

Driver CPC: Driver Certificate of Professional Competence mandates 35 hours of periodic training every 5 years to maintain licence (from September 2014).

Tachograph: It is a legal requirement to administer the activities of drivers subject to EU or AETR drivers' hours rules, and also reco the vehicle's speed, distance and time. A Sma Card is required for digital tachograph and th are available from the DVLA. The tachograph new vehicle must be calibrated within two we of first registration.

V	Operator's Licence: This may also be required	Conversions – WLTP
Ð	to ensure that vehicles are kept safe and in	There is a mandatory CO ₂ target that comes in
ry his	good condition at all times. Specifically for M2, PSV (public service vehicle) operator's licence is required. Exemptions in some circumstances may be permitted but this should always be confirmed with DVSA.	effect in 2020. There are specific targets for b cars and light commercial vehicles. With respe to LCVs, Vauxhall will be responsible for the CO ₂ of complete converted vehicle, and define Maxi-Pollutant Values must be respected.
	MOT Testing: M2/N2 must be tested each year, and vehicle presented with a completed Certificate of Conformity (CoC). This is available from Vauxhall (regdata@gm.com) or from converter in case of second-stage conversion.	 These values are: Mass in Running Order (kg) Frontal Surface (m²) Rolling Resistance Coefficient of tyres (kg/t) Air Inlet Surface to cool the engine (dm²)
the		Conversion Guidelines; Maxi-Pollutant Values and links to CO2 calculator can all
ord		be found on the converter portal at
art		www.converters-and-groupe-psa.com
nese		Second-stage conversions based on a Euro 6
n of a		TEMP engine cannot be registered unless the
eeks		have passed the CO ₂ calculator. If Maxi-Pollut values are not followed, then CO ₂ calculation v





It would be necessary then to change the

conversion.

FURTHER INFORMATION

Vauxhall on-the-road recommended retail prices (RRP)

To eliminate uncertainty about hidden costs incurred when buying a new commercial vehicle, Vauxhall publishes on-the-road prices and these are shown in the pricing tables within this price guide. The prices shown are manufacturer's recommended retail prices (RRP) unless otherwise stated, exclusive of VAT (currently at a rate of 20% which may be payable). These prices include the recommended cost of number plates, delivery to a Vauxhall Retailer of £583.33 (£700.00 including VAT), 12 months' Government Vehicle Excise Duty* and the DVLA new vehicle first registration fee of £55.00*.

Please note: The RRP does not include fuel supplied by the Retailer, motor insurance or any other goods or services supplied by agreement between the Retailer and customer.

Price protection for all Vauxhalls

Order a new Vauxhall for build in the current model year (as confirmed by your Retailer) for delivery no more than three months in advance and the price you are quoted is the price you pay. This is irrespective of any subsequent price rises between placing your order and delivery of your new commercial vehicle, but you must take delivery as soon as the commercial vehicle is available. Vauxhall Motors Limited is not liable for price adjustments caused by Government changes in the rate of VAT (currently 20%), Vehicle Excise Duty, DVLA new vehicle first registration fee or by any other applicable legislation or regulations.

In the event of an accident...

Vauxhall Accident Management helps keep you mobile following an accident. Benefits include vehicle recovery, Vauxhall-approved repairs and contacting your insurer. For more details, visit www.vauxhall.co.uk/AccidentManagement

Vehicle Excise Duty

The amount of Vehicle Excise Duty (road fu licence) payable on new commercial vehicle varies depending on gross vehicle weight (C and European standard emissions compliar as shown below*.

Up to 3500kg GVW	£265
Over 3500kg GVW	£165

*Correct at time of publication.

Customer Care Commitment

For added peace of mind, Vauxhall has an innovative Customer Care Commitment** t offers the following:

- Three-year vehicle warranty consisting of year/unlimited mileage manufacturer's wa and a second and third year manufacturer warranty with a 60,000 miles (Combo) and 100,000 miles (Vivaro and Movano) limitat
- Vauxhall Assistance for 12 months from first registration
- Five years' body panel anti-perforation wa
- **Warranty is only on vehicles sourced from Vauxhall Moto Limited. Terms and conditions apply – please see your V Retailer for details.

Vauxhall Assistance

Vauxhall Assistance is provided automatica with every new Vauxhall Commercial Vehicl for 12 months from first registration and covers everything from accidents, mechani breakdown to flat tyres. With Vauxhall Assis help is literally just a free[†] phone call away, 2 hours a day, 365 days a year! [†]Mobile phone users will be charged at their standard tarif

Vauxhall Extended Warranty

For complete peace of mind Vauxhall offers extended warranty that can be purchased of annual basis following the expiry of the original new vehicle warranty. It covers most mechanical

und es GVW) nce, 265.00 165.00	and electrical components. Terms and conditions apply, for further details please contact your local Vauxhall Retailer. Protecting the environment Our products are increasingly winning environmental awards, both through the use of more recycled materials and by becoming cleaner and more efficient. For information on Vauxhall's efforts to achieve an environmentally sustainable future, including information on Design for Recycling, take-back of End-of-Life Vehicles (ELVs), and the recycling of ELVs, see www.vauxhall.co.uk/recycling	 We are V Fully Va We use equipm Full acc technic We are t Our inv price ag We are n We will repair of genuing
a one- arranty 's d tion rst arranty ors /auxhall	 Van Business Centres Keeping your van on the road. We know how important your van is to you, that's why we're geared up to minimise your downtime. Our nationwide Van Business Centres provide fast, convenient value for money servicing, repairs and MOTs. All work is carried out by Vauxhall trained technicians using only genuine parts No appointments are required for diagnosis and we offer a 'while you wait' service We have all the expertise required and will spare no effort to get you back in business 	 We are d Flexible 'One-st Vauxha While y batterie Free co annual We are t 25 poin No obli essenti Free ch upgrad
le ical stance 24 ff. s an on an	as soon as possible. Vauxhall Service Plan Vauxhall Retailers offer a great service for owners of all Vauxhall vehicles. Value for money, regular offers and free check-ups, combined with the peace of mind that comes from using Vauxhall- trained technicians and genuine parts, help keep your vehicle in peak condition at all times. Every Vauxhall Retailer supports our customer promise:	 Free 'W Free fit annual ^{††}A radius of For more For furth location call 0343 found or

\ \ / Vauxhall experts

- auxhall-trained technicians
- Vauxhall approved diagnostic nent and specialist tools
- cess to Vauxhall repair databases and cal centres

transparent

voicing will clearly set out the work at the greed with no hidden extras

never beaten on price

I match any written like for like service/ quote from a local⁺⁺ competitor using e repair methods and parts

convenient

- e booking times to suit you
- top shop' for every type of all service
- you wait facility on stocked tyres, es and exhausts
- ourtesy vehicle or local collection with services and warranty work

thorough

- nt safety check with any workshop visit
- igation advice on essential and nonial work
- neck for safety enhancements and des to your vehicle and software
- Vash and Vac' with every annual service
- tting of wipers and external bulbs with services

of five miles/20 minutes from your Vauxhall Retailer.

e product information

ner information on the Vauxhall range or of your nearest Vauxhall Retailer please **5 600 1500**. Alternatively, details can be n our website at **www.vauxhall.co.uk**

Take the next step:



Join us online:

Discover the full Vauxhall range at vauxhall.co.uk >

Privacy Policy: For full details please visit vauxhall.co.uk/privacy

The invoice price, including delivery to Retailer, factory-fitted options, accessories fitted by the Retailer and number plates, is subject to VAT. Some feature descriptions in this guide may refer to, and some illustrations may show, optional equipment not included in the standard delivery. The information contained in this guide was accurate at the time of publication. We reserve the right to make changes in design and equipment. Please note that Vauxhall Retailers are not the agents of Vauxhall Motors Limited and are not authorised to bind Vauxhall Motors Limited by any specific or implied undertaking or representation. It is advisable to ensure that your motor insurance policy provides adequate cover for additional fitted options and accessories. The colours in this guide are only approximate actual colours. Illustrated optional equipment is available at extra charge. Availability, technical features and equipment provided on our vehicles can vary by model. For precise information on the equipment provided on our vehicles, please contact your local Vauxhall Retailer.

Published 12June 2020 ©2020 Vauxhall Motors Limited Vauxhall Motors Limited, Luton LU4 9TT



