LCV RANGE

Price and Specification Guide | 15 January 2020 | Model Year 2020





CONTENTS To find the information you want use the links below to navigate around the guide:

NEW COMBO CARGO

Range Highlights >

Models >

Prices, Weights, Fuel Economy and Emissions >

Features/Options >

Exterior Colours >

Wheels and Tyres >

Specifications >

Dimensions >

Accessories >

NEW VIVARO

Range Highlights >

Models >

Prices, Weights, Fuel Economy and Emissions >

Features/Options >

Exterior Colours >

Wheels and Tyres >

Specifications >

Dimensions >

NEW MOVANO

Range Highlights >

Prices, Weights, Fuel Economy and Emissions >

Features/Options >

Exterior Colours >

Wheels and Tyres >

Specifications >

Dimensions >

Accessories >

GLOSSARY OF TERMS >

FURTHER INFORMATION >



NEW COMBO CARGO RANGE HIGHLIGHTS



VX COMV 29785

EDITION

OTR from £17,878.33*

Standard features include:

Infotainment:

- AM/FM/DAB digital radio, Bluetooth[®] audio streaming, Bluetooth[®] mobile phone portal, USB audio connection with 3.5-inch display
- Vauxhall Connect

Interior convenience/styling:

• Steering column adjustable for reach and rake

Exterior convenience/styling:

- Electrically adjustable/heated door mirrors
- Electrically operated front windows
- Nearside sliding side-access door L1 models
- Nearside and offside sliding side-access doors – L2 models
- Twin solid rear doors
- Emergency tyre inflation kit
- Side-protection mouldings

Safety/security:

- Driver's airbag
- Anti-lock braking system
- Hill start assist
- Full-height steel bulkhead
- Daytime running lights
- Automatic lighting control
- Remote control central deadlocking
- Keyless entry and start standard on automatic models
- Engine deadlock immobiliser
- Electronically protected audio equipment



**For specific warranty details see Combo 4x4 prices page.



VX_COMV_28911

SPORTIVE OTR from £19,228.33*

Features over Edition:

Interior convenience/styling:

- Steering wheel mounted audio controls
- Air conditioning
- Driver's top-lidded glovebox
- Height-adjustable driver's seat
- Four-way adjustable passenger's seat
- Driver's seat with manual lumbar adjustment
- Electronic cruise control

Exterior convenience/styling:

- Rear parking distance sensors
- Body-colour front and rear bumpers
- Metallic paint
- 16-inch steel wheels with 185/65 R16 tyres with full-diameter wheel trims

Security:

• Remote control security alarm system

Crew Van (Edition and Sportive) models additionally feature:

- Two-position moveable ladder frame bulkhead
- Three-seat second-row bench
- Lap and diagonal inertia-reel seatbelts
- Nearside and offside sliding side-access doors

4x4 (Edition and Sportive) models** additionally feature:

- Selectable 4x4 drive system with viscous-coupling
- ECO front-wheel drive mode
- Increased ground clearance 185mm
- Underbody protection for engine, gearbox and fuel tank



VX_COMV_28954

LE NAV

OTR from £20,953.33*

Features over Sportive:

Infotainment:

- Navi IntelliLink
- 8-inch colour touchscreen
- Satellite navigation system

Exterior convenience/styling:

- Body-colour side-protection mouldings
- Body-colour door handles
- Body-colour sliding side-access door rail cover
- Front fog lights
- Protective front skid plate
- 16-inch alloy wheels with 205/60 R16 tyres



L1 PANEL VAN ON-THE-ROAD PRICES

	OTR RRP	CO ₂	Insurance
EURO 6D (6.3)	exc. VAT	(g/km)	Group
Petrol			
2000 1.2 (110PS) Turbo Start/Stop	£17,928.33	123	tbc
EURO 6D TEMP (6.2)			
Diesel			
2000 1.5 (75PS) Turbo D Start/Stop	£17,878.33	109	30A
2000 1.5 (100PS) Turbo D Start/Stop	£18,403.33	107	30A
2000 1.5 (130PS) Turbo D Start/Stop	£19,053.33	117	31A
2000 1.5 (130PS) Turbo D Start/Stop automatic	£21,003.33	114	32A
2300 1.5 (75PS) Turbo D Start/Stop	£18,228.33	109	30A
2300 1.5 (100PS) Turbo D Start/Stop	£18,753.33	108	30A
2300 1.5 (130PS) Turbo D Start/Stop	£19,403.33	117	31A
2300 1.5 (130PS) Turbo D Start/Stop automatic	£21,353.33	114	32A
2300 1.5 (130PS) Turbo D Start/Stop 4x4**	£35,558.33	144	tbc
L2 PANEL VAN ON-THE-ROAD PRICES			
EURO 6D TEMP (6.2)			
Diesel			
2300 1.5 (100PS) Turbo D Start/Stop	£19,953.33	108	30A
2300 1.5 (130PS) Turbo D Start/Stop automatic	£22,553.33	114	30A
2300 1.5 (130PS) Turbo D Start/Stop 4x4**	£36,758.33	144	tbc

Please note: On-the-road recommended retail prices (RRP) include number plates and delivery to Retailer of £583.33, 12 months' Vehicle Excise Duty (£260.00) and new vehicle first registration fee of £55.00. Excludes fuel and insurance.







FEATURES

Infotainment:

- AM/FM/DAB digital radio
- Bluetooth[®] audio streaming
- Bluetooth[®] mobile phone portal
- USB audio connection
- Four speakers
- Vauxhall Connect

Interior convenience/styling:

- Steering column adjustable for reach and rake
- Full-width overhead storage shelf
- Four-way adjustable driver's seat
- Front passenger's seat with underseat storage

Exterior convenience/styling:

- Electrically adjustable/heated door mirrors
- Electrically operated front windows with one-touch facility
- Nearside sliding side-access door
- Twin solid rear doors
- Emergency tyre inflation kit
- Side-protection mouldings
- 15-inch steel wheels with 195/65 R15 tyres with centre caps (2000 models)
- 16-inch steel wheels with 205/60 R16 tyres with centre caps (2300 models)

Safety/security:

- Driver's airbag
- Height-adjustable front lap and diagonal inertia-reel seatbelts
- Electronic stability programme with traction control
- Anti-lock braking system
- Full-height steel bulkhead
- Hill start assist
- Daytime running lights
- Remote control central deadlocking
- Keyless entry and start standard on automatic models
- Engine deadlock immobiliser
- Electronically protected audio equipment

SPORTIVE



L1 PANEL VAN ON-THE-ROAD PRICES			
EURO 6D (6.3)	OTR RRP exc. VAT	CO₂ (g/km)	Insurance Group
Petrol			
2000 1.2 (110PS) Turbo Start/Stop	£19,278.33	121	tbc
EURO 6D TEMP (6.2)			
Diesel			
2000 1.5 (75PS) Turbo D Start/Stop	£19,228.33	109	tbc
2000 1.5 (100PS) Turbo D Start/Stop	£19,753.33	106	30E
2000 1.5 (130PS) Turbo D Start/Stop	£20,403.33	117	30E
2000 1.5 (130PS) Turbo D Start/Stop automatic	£22,303.33	114	30E
2300 1.5 (100PS) Turbo D Start/Stop	£20,103.33	108	28E
2300 1.5 (130PS) Turbo D Start/Stop 4x4**	£36,908.33	144	tbc
L2 PANEL VAN ON-THE-ROAD PRICES			
EURO 6D TEMP (6.2)			
Diesel			
2300 1.5 (100PS) Turbo D Start/Stop	£21,303.33	108	29A

Please note: On-the-road recommended retail prices (RRP) include number plates and delivery to Retailer of £583.33, 12 months' Vehicle Excise Duty (£260.00) and new vehicle first registration fee of £55.00. Excludes fuel and insurance.





VL_COMV_28952

FEATURES

Infotainment:

- AM/FM/DAB digital radio
- Bluetooth[®] audio streaming
- Bluetooth[®] mobile phone portal
- USB audio connection
- Four speakers
- Vauxhall Connect

Interior convenience/styling:

- Air conditioning
- Driver's top-lidded glovebox
- Six-way adjustable driver's seat with manual lumbar adjustment and armrest
- Four-way adjustable front passenger's seat
- Full-width overhead storage shelf
- Electronic cruise control
- Steering wheel mounted audio controls
- Steering column adjustable for reach and rake

Exterior convenience/styling:

- Electrically adjustable/heated door mirrors
- Electrically operated front windows with one-touch facility
- Nearside sliding side-access door
- Rear parking distance sensors
- Body-colour front and rear bumpers
- Twin solid rear doors Metallic paint
- 16-inch steel wheels with 185/65 R16 tyres with full-diameter wheel trims
- Emergency tyre inflation kit

Safety/security:

- Driver's airbag
- Height-adjustable front lap and diagonal inertia-reel seatbelts
- Electronic stability programme with traction control
- Anti-lock braking system
- Full-height steel bulkhead Hill start assist
- Daytime running lights
- Remote control central deadlocking
- Remote control security alarm system
- Keyless entry and start standard on automatic models
- Engine deadlock immobiliser
- Electronically protected audio equipment



LIMITED EDITION NAV



VX_COMV_28954

L1 PANEL VAN ON-THE-ROAD PRICES			
EURO 6D TEMP (6.2)	OTR RRP exc. VAT	CO₂ (g/km)	Insurance Group
Diesel			
2000 1.5 (100PS) Turbo D Start/Stop	£20,953.33	106	29A
2000 1.5 (130PS) Turbo D Start/Stop	£21,603.33	117	tbc
2300 1.5 (100PS) Turbo D Start/Stop	£21,303.33	108	30A
L2 PANEL VAN ON-THE-ROAD PRICES			
EURO 6D TEMP (6.2)			
Diesel			
2300 1.5 (100PS) Turbo D Start/Stop	£22,503.33	108	30A

Please note: On-the-road recommended retail prices (RRP) include number plates and delivery to Retailer of £583.33, 12 months' Vehicle Excise Duty (£260.00) and new vehicle first registration fee of £55.00. Excludes fuel and insurance.







FEATURES

Infotainment:

- Navi IntelliLink system
- Fully integrated European sat nav system
- 8-inch colour touchscreen
- Voice control
- AM/FM/DAB digital radio
- Bluetooth[®] audio streaming
- Bluetooth[®] mobile phone portal
- USB audio connection
- Second USB charging connection
- Four speakers
- Vauxhall Connect

Interior convenience/styling:

- Air conditioning
- Driver's top-lidded glovebox
- Six-way adjustable driver's seat with manual lumbar adjustment and armrest
- Four-way adjustable front passenger's seat
- Full-width overhead storage shelf
- Electronic cruise control
- Steering wheel mounted audio controls
- Steering column adjustable for reach and rake

Exterior convenience/styling:

- Electrically adjustable/heated door mirrors
- Electrically operated front windows with one-touch facility
- Nearside sliding side-access door
- Rear parking distance sensors
- Body-colour door mirrors
- Body-colour side-protection mouldings
- Body-colour door handles
- Body-colour sliding side-access door rail cover
- Body-colour front and rear bumpers
- Front fog lights
- Protective front skid plate
- Twin solid rear doors Metallic paint
- 16-inch alloy wheels with 205/60 R16 tyres

Safety/security:

- Driver's airbag
- Height-adjustable front lap and diagonal inertia-reel seatbelts
- Electronic stability programme with traction control
- Anti-lock braking system
- Full-height steel bulkhead Hill start assist
- Daytime running lights
- Remote control central deadlocking
- Remote control security alarm system
- Engine deadlock immobiliser
- Electronically protected audio equipment






L2 CREW VAN EDITION ON-THE-RO	DAD PRICES		
	OTR RRP	CO ₂	Insurance
EURO 6D TEMP (6.2)	exc. VAT	(g/km)	Group
Diesel			
2300 1.5 (100PS) Turbo D Start/Stop	£20,953.33	111	tbc
L2 CREW VAN SPORTIVE ON-THE-	ROAD PRICES		
EURO 6D TEMP (6.2)			
Diesel			
2300 1.5 (100PS) Turbo D Start/Stop	£22,303.33	111	tbc

Please note: On-the-road recommended retail prices (RRP) include number plates and delivery to Retailer of £583.33, 12 months' Vehicle Excise Duty (£260.00) and new vehicle first registration fee of £55.00. Excludes fuel and insurance.

The Combo Crew Van is classified as a Commercial Vehicle (Category N). It is not pre-approved for VAT reclaimable status and it is advisable that customers consult their local HMRC Office or visit www.hmrc.gov.uk for further details



- USB audio connection
- Four speakers
- Vauxhall Connect

Interior convenience/styling:

- Steering column adjustable for reach and rake
- Full-width overhead storage shelf
- Four-way adjustable driver's seat
- Four-way adjustable, folding front passenger's seat
- Three-seat second-row bench
- Vinyl load floor covering

Exterior convenience/styling:

- Electrically adjustable/heated door mirrors
- Electrically operated front windows with one-touch facility
- Nearside and offside sliding side-access doors
- Twin solid rear doors Emergency tyre inflation kit
- Side-protection mouldings
- 16-inch steel wheels with 205/60 R16 tyres with centre caps

Safety/security:

- Driver's airbag
- Height-adjustable front lap and diagonal inertia-reel seatbelts

- Hill start assist Daytime running lights
- Remote control central deadlocking
- Engine deadlock immobiliser
- Electronically protected audio equipment

SPORTIVE MODELS ADDITIONALLY FEATURE

Security:

• Remote control security alarm system

Interior convenience/styling:

- Steering wheel mounted audio controls
- Air conditioning
- Driver's top-lidded glovebox
- Height-adjustable driver's seat
- Manual lumbar adjustment
- Electronic cruise control

Exterior convenience/styling:

- Rear parking distance sensors
- Body-colour front and rear bumpers
- Metallic paint
- 16-inch steel wheels with 205/60 R16 tyres with full-diameter wheel trims

NEW COMBO CARGO PANEL VAN PRICES/WEIGHTS

		Plated weights (kg)										
	Pack Code	Minimum Mass (kg)*	Maximum indicative payload (kg)*	Gross Vehicle Weights (GVW) (kg)	Front axle	Rear axle	Towing weights (kg) Braked	Plated Gross Combination Weights (GCW) (kg)	Price (£) exc. VAT	On-the-road RRI (£) exc. VAT		
L1 EDITION PANEL VAN EURO 6D (6.3)												
2000 1.2 (110PS) Start/Stop	DF05 EQ6B	1209	731	1940	1110	1075	1200	3140	17,030.00	17,928.33		
L1 EDITION PANEL VAN EURO 6D TEMP (6.2)												
2000 1.5 (75PS) Turbo D Start/Stop	DF05 HG5B	1320	650	1970	1110	1075	1230	3200	16,980.00	17,878.33		
2000 1.5 (100PS) Turbo D Start/Stop	DF05 HE5B	1320	665	1985	1200	1075	1350	3335	17,505.00	18,403.33		
2000 1.5 (130PS) Turbo D Start/Stop	DF05 HG6B	1362	658	2020	1110	1075	1500	3520	18,155.00	19,053.33		
2000 1.5 (130PS) Turbo D Start/Stop automatic	DF05 HD8B	1376	654	2030	1200	1075	1350	3380	20,105.00	21,003.33		
2300 1.5 (75PS) Turbo D Start/Stop	DF05 HG5C	1320	1000	2320	1200	1400	880	3200	17,330.00	18,228.33		
2300 1.5 (100PS) Turbo D Start/Stop	DF05 HE5C	1347	998	2345	1200	1400	1000	3345	17,855.00	18,753.33		
2300 1.5 (130PS) Turbo D Start/Stop	DF05 HG6C	1368	1002	2370	1200	1400	1200	3570	18,505.00	19,403.33		
2300 1.5 (130PS) Turbo D Start/Stop automatic	DF05 HD8D	1380	1000	2380	1200	1400	1000	3380	20,455.00	21,353.33		

Please note: On-the-road recommended retail prices (RRP) include number plates and delivery to Retailer of £583.33, 12 months' Vehicle Excise Duty (£260.00) and new vehicle first registration fee of £55.00. Excludes fuel and insurance. All Combo Vans include BlueInjection. Vehicles with BlueInjection technology will need regular AdBlue[®] top-ups also between servicing requirements. An indicator integrated into the on-board computer will warn you when you need to top up. More information under www.vauxhall.co.uk/adblue. In accordance with regulations R (EC) No. 715/2007 and R (EC) No. 692/2008 (in the versions respectively applicable). Gross plated weights (including axle weights) quoted on the vehicle plate are to UK plated weight specification and must never be exceeded. Unbraked towing weight 600kg – all models. *Minimum Mass for standard vehicles include coolant, oil and 90% full fuel tank. They will vary according to the vehicle specification (including trim, options and accessories) with a corresponding variation in payload.

NEW COMBO CARGO PANEL VAN PRICES/WEIGHTS

					Plated w	Plated weights (kg)				
	Pack Code	Minimum Mass (kg)*	Maximum indicative payload (kg)*	Gross Vehicle Weights (GVW) (kg)	Front axle	Rear axle	Towing weights (kg) Braked	Plated Gross Combination Weights (GCW) (kg)	Price (£) exc. VAT	On-the-road RR (£) exc. VAT
L1 SPORTIVE PANEL VAN EURO 6D (6.3)										
2000 1.2 (110PS) Start/Stop	DL05 EQ6S	1209	731	1940	1110	1075	1200	3140	18,380.00	19,278.33
L1 SPORTIVE PANEL VAN EURO 6D TEMP (6.2)										
2000 1.5 (75PS) Turbo D Start/Stop	DL05 HG5S	1320	650	1970	1110	1075	1230	3200	18,330.00	19,228.33
2000 1.5 (100PS) Turbo D Start/Stop	DL05 HE5S	1320	665	1985	1200	1075	1350	3335	18,855.00	19,753.33
2000 1.5 (130PS) Turbo D Start/Stop	DL05 HG6S	1362	658	2020	1110	1075	1500	3520	19,505.00	20,403.33
2000 1.5 (130PS) Turbo D Start/Stop automatic	DL05 HD8S	1376	654	2030	1200	1075	1350	3380	21,405.00	22,303.33
2300 1.5 (100PS) Turbo D Start/Stop	DL05 HE5T	1347	998	2345	1200	1400	1000	3345	19,205.00	20,103.33
L1 LIMITED EDITION NAV PANEL VAN EURO 6D	TEMP (6.2)									
2000 1.5 (100PS) Turbo D Start/Stop	DL05 HE5L	1320	665	1985	1200	1075	1350	3335	20,055.00	20,953.33
2000 1.5 (130PS) Turbo D Start/Stop	DL05 HG6L	1362	658	2020	1110	1075	1500	3520	20,705.00	21,603.33
2300 1.5 (100PS) Turbo D Start/Stop	DL05 HE5J	1347	998	2345	1200	1400	1000	3345	20,405.00	21,303.33
	1									

Please note: On-the-road recommended retail prices (RRP) include number plates and delivery to Retailer of £583.33, 12 months' Vehicle Excise Duty (£260.00) and new vehicle first registration fee of £55.00. Excludes fuel and insurance. All Combo Vans include BlueInjection. Vehicles with BlueInjection technology will need regular AdBlue[®] top-ups also between servicing requirements. An indicator integrated into the on-board computer will warn you when you need to top up. More information under www.vauxhall.co.uk/adblue. In accordance with regulations R (EC) No. 715/2007 and R (EC) No. 692/2008 (in the versions respectively applicable). Gross plated weights (including axle weights) quoted on the vehicle plate are to UK plated weight specification and must never be exceeded. Unbraked towing weight 600kg – all models. *Minimum Mass for standard vehicles include coolant, oil and 90% full fuel tank. They will vary according to the vehicle specification (including trim, options and accessories) with a corresponding variation in payload.

NEW COMBO CARGO PANEL VAN PRICES/WEIGHTS

					Plated weights (kg)					
	Pack Code	Minimum Mass (kg)*	Maximum indicative payload (kg)*	Gross Vehicle Weights (GVW) (kg)	Front axle	Rear axle	Towing weights (kg) Braked	Plated Gross Combination Weights (GCW) (kg)	Price (£) exc. VAT	On-the-road RRI (£) exc. VAT
L2 EDITION PANEL VAN EURO 6D TEMP (6.2)										
2300 1.5 (100PS) Turbo D Start/Stop	DF05 HE5D	1402	953	2355	1200	1400	1000	3355	19,055.00	19,953.33
2300 1.5 (130PS) Turbo D Start/Stop automatic	DF05 HD8F	1430	950	2380	1200	1400	1000	3380	21,655.00	22,553.33
L2 SPORTIVE PANEL VAN EURO 6D TEMP (6.2)										
2300 1.5 (100PS) Turbo D Start/Stop	DL05 HE5U	1402	953	2355	1200	1400	1000	3355	20,405.00	21,303.33
L2 LIMITED EDITION NAV PANEL VAN EURO 6) TEMP (6.2)									
2300 1.5 (100PS) Turbo D Start/Stop	DL05 HE5K	1402	953	2355	1200	1400	1000	3355	21,605.00	22,503.33
	•									

Please note: On-the-road recommended retail prices (RRP) include number plates and delivery to Retailer of £583.33, 12 months' Vehicle Excise Duty (£260.00) and new vehicle first registration fee of £55.00. Excludes fuel and insurance. All Combo Vans include BlueInjection. Vehicles with BlueInjection technology will need regular AdBlue[®] top-ups also between servicing requirements. An indicator integrated into the on-board computer will warn you when you need to top up. More information under www.vauxhall.co.uk/adblue. In accordance with regulations R (EC) No. 715/2007 and R (EC) No. 692/2008 (in the versions respectively applicable). Gross plated weights (including axle weights) quoted on the vehicle plate are to UK plated weight specification and must never be exceeded. Unbraked towing weight 600kg – all models. *Minimum Mass for standard vehicles include coolant, oil and 90% full fuel tank. They will vary according to the vehicle specification (including trim, options and accessories) with a corresponding variation in payload.

NEW COMBO CARGO CREW VAN PRICES/WEIGHTS

		Plated weights (kg)										
	Pack Code	Minimum Mass (kg)*	Maximum indicative payload (kg)*	Gross Vehicle Weights (GVW) (kg)	Front axle	Rear axle	Towing weights (kg) Braked	Plated Gross Combination Weights (GCW) (kg)	Price (£) exc. VAT	On-the-road RRI (£) exc. VAT		
L2 EDITION CREW VAN EURO 6D TEMP (6.2)												
2300 1.5 (100PS) Turbo D Start/Stop	DMC5 HE5D	1475	900	2375	1200	1400	1050	3425	20,055.00	20,953.33		
L2 SPORTIVE CREW VAN EURO 6D TEMP (6.2	2)											
2300 1.5 (100PS) Turbo D Start/Stop	DMC5 HE5S	1475	900	2375	1200	1400	1050	3425	21,405.00	22,303.33		

Please note: On-the-road recommended retail prices (RRP) include number plates and delivery to Retailer of £583.33, 12 months' Vehicle Excise Duty (£260.00) and new vehicle first registration fee of £55.00. Excludes fuel and insurance. The Combo Crew Van is classified as a Commercial Vehicle (Category N). It is not pre-approved for VAT reclaimable status and it is advisable that customers consult their local HMRC Office or visit www.hmrc.gov.uk for further details. All Combo Vans include BlueInjection. Vehicles with BlueInjection technology will need regular AdBlue® top-ups also between servicing requirements. An indicator integrated into the on-board computer will warn you when you need to top up. More information under www.vauxhall.co.uk/adblue. In accordance with regulations R (EC) No. 715/2007 and R (EC) No. 692/2008 (in the versions respectively applicable). Gross plated weights (including axle weights) quoted on the vehicle plate are to UK plated weight specification and must never be exceeded. Unbraked towing weight 600kg – all models. *Minimum Mass for standard vehicles include coolant, oil and 90% full fuel tank. They will vary according to the vehicle specification (including trim, options and accessories) with a corresponding variation in payload.

NEW COMBO CARGO 4X4 PRICES/WEIGHTS

					Plated weights (kg)					
	Pack Code	Minimum Mass (kg)*	Maximum indicative payload (kg)*	Gross Vehicle Weights (GVW) (kg)	Front axle	Rear axle	Towing weights (kg) Braked	Plated Gross Combination Weights (GCW) (kg)	Price (£) exc. VAT	On-the-road RRI (£) exc. VAT
L1 EDITION PANEL VAN EURO 6D TEMP (6.2)	·									
2300 1.5 (130PS) Turbo D Start/Stop 4x4	DF05 HG6X	1478	892	2370	1200	1400	1200	3570	34,660.00	35,558.33
L1 SPORTIVE PANEL VAN EURO 6D TEMP (6.2)										
2300 1.5 (130PS) Turbo D Start/Stop 4x4	DL05 HG6X	1478	892	2370	1200	1400	1200	3570	36,010.00	36,908.33
L2 EDITION PANEL VAN EURO 6D TEMP (6.2)										
2300 1.5 (130PS) Turbo D Start/Stop 4x4	DF05 HG6Z	1532	848	2380	1200	1400	1200	3580	35,860.00	36,758.33

Combo 4x4 Combo 4x4 is an approved 3rd party conversion that is included in this guide for ease of ordering:
 Converter warranty is 3 years/60k miles and is equivalent to base vehicle
 Oil servicing transfer box/rear axle 16k miles or 2 years
For Aftersales/Warranty information Contact: assistance@dangel.com or +33 3 89 38 98 89

Please note: On-the-road recommended retail prices (RRP) include number plates and delivery to Retailer of £583.33, 12 months' Vehicle Excise Duty (£260.00) and new vehicle first registration fee of £55.00. Excludes fuel and insurance. All Combo Vans include BlueInjection. Vehicles with BlueInjection technology will need regular AdBlue[®] top-ups also between servicing requirements. An indicator integrated into the on-board computer will warn you when you need to top up. More information under www.vauxhall.co.uk/adblue. In accordance with regulations R (EC) No. 715/2007 and R (EC) No. 692/2008 (in the versions respectively applicable). Gross plated weights (including axle weights) quoted on the vehicle plate are to UK plated weight specification and must never be exceeded. Unbraked towing weight 600kg – all models. *Minimum Mass for standard vehicles include coolant, oil and 90% full fuel tank. They will vary according to the vehicle specification (including trim, options and accessories) with a corresponding variation in payload.

NEW COMBO CARGO FUEL ECONOMY/EMISSIONS

	NEDC F	uel economy mpg (litres	5/100km)#		WLTP Fuel econom	y mpg (litres/100km) ^{##}		
					Combined	Combined	CO ₂ (g/km)##
	Urban	Extra-urban	Combined	CO₂ (g/km) [#]	Low	High	High	Low
L1 EDITION PANEL VAN EURO 6D (6.3)								
2000 1.2 (110PS) Turbo Start/Stop	44.8 (6.3)	57.6 (4.9)	52.3 (5.4)	123	44.0 (6.4)	51.0 (5.5)	160	145
L1 EDITION PANEL VAN EURO 6D TEMP (6.2)				· · · · ·				
2000 1.5 (75PS) Turbo D Start/Stop	62.7 (4.5)	72.4 (3.9)	68.8 (4.1)	109	tbc	tbc	tbc	tbc
2000 1.5 (100PS) Turbo D Start/Stop	65.6 (4.3)	72.4 (3.9)	68.8 (4.1)	107	46.3 (6.1)	54.3 (5.2)	160	137
2000 1.5 (130PS) Turbo D Start/Stop	55.3 (5.1)	70.6 (4.0)	64.2 (4.4)	117	44.1 (6.4)	50.4 (5.6)	168	146
2000 1.5 (130PS) Turbo D Start/Stop automatic	61.4 (4.6)	68.6 (4.1)	65.6 (4.3)	114	42.8 (6.6)	48.7 (5.8)	173	152
2300 1.5 (75PS) Turbo D Start/Stop	62.7 (4.5)	72.4 (3.9)	68.8 (4.1)	109	tbc	tbc	tbc	tbc
2300 1.5 (100PS) Turbo D Start/Stop	64.2 (4.4)	72.4 (3.9)	68.8 (4.1)	108	46.3 (6.1)	54.3 (5.2)	160	137
2300 1.5 (130PS) Turbo D Start/Stop	55.3 (5.1)	70.6 (4.0)	64.2 (4.4)	117	44.1 (6.4)	50.4 (5.6)	168	146
2300 1.5 (130PS) Turbo D Start/Stop automatic	61.4 (4.6)	68.8 (4.1)	65.6 (4.3)	114	42.8 (6.6)	48.7 (5.8)	173	152
2300 1.5 (130PS) Turbo D Start/Stop 4x4	46.6 (6.1)	55.2 (5.1)	51.7 (5.5)	144	tbc	41.3 (6.8)	179	tbc
L1 SPORTIVE PANEL VAN EURO 6D (6.3)								
2000 1.2 (110PS) Turbo Start/Stop	45.5 (6.2)	58.5 (4.8)	53.3 (5.3)	121	44.0 (6.4)	51.0 (5.5)	160	145
L1 SPORTIVE PANEL VAN EURO 6D TEMP (6.2)								
2000 1.5 (75PS) Turbo D Start/Stop	62.7 (4.5)	72.4 (3.9)	68.8 (4.1)	109	tbc	tbc	tbc	tbc
2000 1.5 (100PS) Turbo D Start/Stop	65.6 (4.3)	74.3 (3.8)	70.6 (4.0)	106	46.3 (6.1)	54.3 (5.2)	160	137
2000 1.5 (130PS) Turbo D Start/Stop	55.3 (5.1)	70.6 (4.0)	64.2 (4.4)	117	44.1 (6.4)	50.4 (5.6)	168	146
2000 1.5 (130PS) Turbo D Start/Stop automatic	61.4 (4.6)	68.6 (4.1)	65.6 (4.3)	114	42.8 (6.6)	48.7 (5.8)	173	152
2300 1.5 (100PS) Turbo D Start/Stop	64.2 (4.4)	72.4 (3.9)	68.8 (4.1)	108	46.3 (6.1)	54.3 (5.2)	160	137
2300 1.5 (130PS) Turbo D Start/Stop 4x4	46.6 (6.1)	55.2 (5.1)	51.7 (5.5)	144	tbc	41.3 (6.8)	179	tbc

For fuel economy and CO2 two sets of data are provided. All engines are validated to emissions standard Euro 6D Temp (6.2) which uses the newer WLTP cycle. This cycle is intended to be a closer representation to economy achieved in the real world and is included for this transparency. NEDC figures are not from the older cycle but in fact are a derived back-correlation calculation from the WLTP test data. Some systems and protocols such as the 2020 CO₂ target will use this figure, and hence it is included for this, and also to enable comparison to outgoing models.

[#]Fuel consumption and CO₂ emission data are determined using the Worldwide harmonised Light vehicles Test Procedure (WLTP), and the relevant values are translated back to allow the comparability into NEDC, according to regulations R (EC) No. 715/2007, R (EU) No. 2017/1153 and R (EU) No. 2017/1151. The values do not take into account in particular use and driving conditions, equipment or options and may vary depending on the format of tyres. For more information on official fuel consumption and CO₂ emission values, please read the guidelines at http://vanfueldata.dft.gov.uk/

^{##}Fuel consumption and CO₂ emission data are determined according to the WLTP test cycle. Full data relating to WLTP test cycles can be found at: www.vauxhall.co.uk/wltp

NEW COMBO CARGO FUEL ECONOMY/EMISSIONS

	NEDC F	uel economy mpg (litres	s/100km)#		WLTP Fuel econom	y mpg (litres/100km) ^{##}	:	
					Combined	Combined		g/km)##
	Urban	Extra-urban	Combined	CO₂ (g/km) [#]		High	High	Low
L1 LIMITED EDITION NAV PANEL VAN EURO 6D TEMP (6.2)							
2000 1.5 (100PS) Turbo D Start/Stop	65.5 (4.3)	74.3 (3.8)	70.6 (4.0)	106	46.3 (6.1)	54.3 (5.2)	160	137
2000 1.5 (130PS) Turbo D Start/Stop	55.3 (5.1)	70.6 (4.0)	64.2 (4.4)	117	44.1 (6.4)	50.4 (5.6)	168	146
2300 1.5 (100PS) Turbo D Start/Stop	64.2 (4.4)	72.4 (3.9)	68.8 (4.1)	108	46.3 (6.1)	54.3 (5.2)	160	137
L2 EDITION PANEL VAN EURO 6D TEMP (6.2)								
2300 1.5 (100PS) Turbo D Start/Stop	64.2 (4.4)	72.4 (3.9)	68.8 (4.1)	108	46.3 (6.1)	54.3 (5.2)	160	137
2300 1.5 (130PS) Turbo D Start/Stop automatic	61.4 (4.6)	68.6 (4.1)	65.6 (4.3)	114	42.8 (6.6)	48.7 (5.8)	173	152
2300 1.5 (130PS) Turbo D Start/Stop 4x4	46.6 (6.1)	55.2 (5.1)	51.7 (5.5)	144	tbc	41.3 (6.8)	179	tbc
L2 SPORTIVE PANEL VAN EURO 6D TEMP (6.2)								
2300 1.5 (100PS) Turbo D Start/Stop	64.2 (4.4)	72.4 (3.9)	68.8 (4.1)	108	46.3 (6.1)	54.3 (5.2)	160	137
L2 LIMITED EDITION NAV PANEL VAN EURO 6D TEMP ((6.2)							
2300 1.5 (100PS) Turbo D Start/Stop	64.2 (4.4)	72.4 (3.9)	68.8 (4.1)	108	46.3 (6.1)	54.3 (5.2)	160	137
L2 EDITION CREW VAN EURO 6D TEMP (6.2)								
2300 1.5 (100PS) Turbo D Start/Stop	62.7 (4.5)	70.6 (4.0)	67.2 (4.2)	111	46.3 (6.1)	54.3 (5.2)	160	137
L2 SPORTIVE CREW VAN EURO 6D TEMP (6.2)								
2300 1.5 (100PS) Turbo D Start/Stop	62.7 (4.5)	70.6 (4.0)	67.2 (4.2)	111	46.3 (6.1)	54.3 (5.2)	160	137

For fuel economy and CO₂ two sets of data are provided. All engines are validated to emissions standard Euro 6D Temp (6.2) which uses the newer WLTP cycle. This cycle is intended to be a closer representation to economy achieved in the real world and is included for this transparency. NEDC figures are not from the older cycle but in fact are a derived back-correlation calculation from the WLTP test data. Some systems and protocols such as the 2020 CO₂ target will use this figure, and hence it is included for this, and also to enable comparison to outgoing models.

[#]Fuel consumption and CO₂ emission data are determined using the Worldwide harmonised Light vehicles Test Procedure (WLTP), and the relevant values are translated back to allow the comparability into NEDC, according to regulations R (EC) No. 715/2007, R (EU) No. 2017/1153 and R (EU) No. 2017/1151. The values do not take into account in particular use and driving conditions, equipment or options and may vary depending on the format of tyres. For more information on official fuel consumption and CO₂ emission values, please read the guidelines at http://vanfueldata.dft.gov.uk/

^{##}Fuel consumption and CO₂ emission data are determined according to the WLTP test cycle. Full data relating to WLTP test cycles can be found at: www.vauxhall.co.uk/wltp

DRIVER ASSISTANCE

Mechanical parking brake

• Floor-mounted handbrake lever

Electronic cruise control with speed limiter

Adaptive Cruise Control with speed limiter and intelligent speed adaptation

- Diesel manual models. Only available in conjunction with Winter and Safety Pack.

Parking sensors

Rear parking distance sensors
 Audible warning

Parking Pack


Intelligent ultrasonic sensors form part of the solution for today's crowded roads and car parks. Delive protecting you on the open road.

- Only available in conjunction with solid rear doors and Multimedia/Multimedia Navi Pro. Not available
- Front and rear parking distance sensors
- Surround rear vision
- Flank guard Ultrasonic side sensors.
- Electrically adjustable/heated/power-folding door mirrors
- Front fog lights (standard on LE Nav)

Sight and Light Pack

- High beam assist Rain-sensitive windscreen wipers 3.5-inch colour information display Include
- Automatic anti-dazzle rear-view mirror Only available when glazed rear door option is specified.
- Standard on automatic models.

	Option code	Edition	Sportive	LE Nav	Price (£) exc. VAT	Price (£ inc. VA
		•	•	•		
	K33	0			150.00	180.00
	K38	0	0	0	250.00	300.00
	UD7	0	•	•	200.00	240.00
vering exceptional assistance both when parking and able on Crew Van.	OL4	Ο	Ο	Ο	666.67	800.00
les driver drowsiness indicator.	CWX	0	0	0	145.83	175.00



DRIVER ASSISTANCE CONTINUED

Head-up display (available April 2020)


- Navigation directions Speedometer Rev counter Set speed of cruise control and speed limiter
- Only available in conjunction with optional audio units. Projects key information onto the windscree the driver's eyes remain on the road at all times. The display is adjustable for height and brightness.

Construction Pack with IntelliGrip

Improved protection and grip with engine sump guard/shield and Michelin Latitude Tour Mud and Sr increase grip in difficult conditions without the additional weight of a conventional four-wheel drive s provides improved traction on certain terrain and conditions through a combination of optimised to through the electronic stability programme.

- Underride protection 215/65 R16 tyres Increased chassis height (+30mm)
- IntelliGrip: A choice of five selectable modes to suit the driving conditions: ESP on, ESP off, snow, n
- Not available on 4x4 models.

	Option code	Edition	Sportive	LE Nav	Price (£) exc. VAT	Price (£ inc. VA
• Forward collision alert en so that	UV6		0	0	300.00	360.00
Snow tyres. IntelliGrip traction control is designed to e system. It's an innovative grip control system that orque distribution and limited wheel spin, managed mud, sand	HMG (includes PS4)	Ο			775.00	930.00



SAFETY

Driver/passenger airbags

- Driver's airbag
- Driver and front passenger's airbag
- Standard on automatic models and when keyless entry and start is specified on LE Nav models.

• Driver and front passenger's side-impact airbags

• Driver and front passenger's side-impact and curtain airbags

Seatbelts

- Height-adjustable lap and diagonal inertia-reel front seatbelts Three lap and diagonal inertia-reel re
- Front body-lock diagonal seatbelt pretensioner system Tightens the seatbelt during the early stage
- Drivers and front passenger's lap belt pretensioner system
- Front seatbelt force limiters Reduces potential upper body injuries during a frontal impact.
- Anti-submarining ramps in front seats Help prevent occupants sliding underneath the lap belt durir

Child safety

- Deactivation switch for front passenger's front and side-impact airbags (when specified)
- Permits the safe use of a child seat in the front passenger seat.

Driver/passenger safety

• Energy-absorbing steering column • Side-impact protection beams • Reinforced passenger safety c

Braking and stability

- Electronic stability programme Anti-lock braking system Corner stability control Traction contro
- Engine drag torque control Improves directional stability by preventing the driven wheels from lock under the influence of engine braking. • Emergency brake assist • Electronic brakeforce distribution

Tyre pressure

• Deflation detection system

Overload indicator

Prevents risk of overloading. Avoids risk of a fine for exceeding the load limit.

- Not available on 4x4 models.

• = Standard equipment. \bigcirc = Optional at extra cost.

	Option code	Edition	Sportive	LE Nav	Price (£) exc. VAT	Price (£) inc. VAT
		•	•	•		
	AK5	0	0	0	120.00	144.00
	AJ7	0	0	0	390.00	468.00
	AKB	0	0	0	490.00	588.00
rear seatbelts (Crew Van) ges of a frontal impact. ring a collision.		•	•	•		
		•	•	•		
cell • Deformation zones front and rear		•	•	•		
rol • Hill start assist king on slippery surfaces n		•	•	•		
	OLO	0	0	0	185.00	222.00
	J89	0	0	0	260.00	312.00



SAFETY CONTINUED

Bulkhead

Full-height steel bulkhead

- Full-height steel bulkhead with window Panel Van.
- Two-position moveable ladder frame bulkhead Crew Van.

Safety Pack

- Standard on automatic models. Requires electronic cruise control or adaptive cruise control with sp Not available on 4x4 models

Front camera system

A range of class-leading driver assistance and safety features are controlled by the front camera syst

Lane keep assist with lane departure warning

If the driver has not actively steered or signalled, the lane departure warning system provides gentle outside of lane markings at speeds above 40mph.

• Warning light in instrument cluster • Audible warning • Facia on/off switch

Speed sign recognition

Detects and then displays speed limits, reducing uncertainty and the risk of speeding.

Driver drowsiness system

The system monitors driving time and driving behaviour to help prevent accidents caused by tiredne

Forward collision alert

The system operates automatically from 3mph and gives an audible warning as well as a visual warnir

Automatic emergency braking with pedestrian detection

The system works automatically in conjunction with forward collision alert, at speeds between 3mph pedestrians. If no avoiding action is taken by the driver, at speeds below 19mph the system automatic braking of 0.9g. At speeds from 19mph to 70mph it brakes automatically to reduce speed by a maxim driver must brake him/herself. The operational speed range of the system depends on the detected target: from 3 to 70mph; pedestrian: from 3 to 37mph). Vauxhall driver assistance systems are intended limitations. The driver remains responsible for the driving task.

• = Standard equipment. O = Optional at extra cost.

	Option code	Edition	Sportive	LE Nav	Price (£) exc. VAT	Price (£) inc. VAT
		•	•	•		
	AX9	0	0	0	175.00	210.00
ess. ing when approaching another vehicle too quickly. h and 70mph, and detects both vehicles and tically slows the vehicle to a full stop with emergency mum of 30mph – to reduce speed even further the d obstacle (mobile target: from 3 to 53mph; fixed ded to support the driver within the system-imminent	B26	Ο	Ο	Ο	570.00	684.00



SECURITY

Standard security features

- Electronically protected audio equipment Engine deadlock immobiliser
- Visible Vehicle Identification Number (VIN) Locking wheel bolts for alloy wheels (where fitted)

Remote control central locking

- Operates on all doors and fuel filler flap Deadlocking
- Driver's internal central locking activation switch
- Two folding keys, each with integral remote control function

Remote control security alarm system

- Remote control Operates in conjunction with central locking.
- Bonnet protection Prevents access to the engine bay.
- Visible security LED on facia
- Load area protection Monitors the load compartment preventing access.
- Door protection Monitors the position of all doors.
- Ultrasonic intrusion sensor Power alarm sounder
- Vehicle theft attempt and diagnostic indication Shows in the display any attempt to enter or steal

Keyless entry and start

Standard on automatic models. Only available on LE Nav models when one of the FlexCargo options is

	Option code	Edition	Sportive	LE Nav	Price (£) exc. VAT	Price (£) inc. VAT
		•	•	•		
		•	•	•		
l the vehicle during driver absence.	PS6	0	•	•	150.00	180.00
is specified.	ATH			0	200.00	240.00



DRIVER INFORMATION

Instrumentation

- Speedometer
 Rev counter
- Fuel gauge with low fuel level warning light
- Water temperature gauge with warning light
- Shift-up indication light (manual models only) Indicates when to change gear for optimum fuel ecor

Driver information display

Centrally located in instrument cluster.

• Displays trip computer data • Total mileage • Service-due indicator

Multi-function trip computer

Displayed on driver information display.

- Trip mileage Vehicle range based on remaining fuel
- Average speed
 Average fuel economy
- Instantaneous fuel economy

Central facia display

Format dependent on infotainment unit.

- Audio information Digital clock with automatic RDS time adjustment
- Outside air temperature with ice warning function
- Additional features dependent on infotainment unit See infotainment for details.

	Option code	Edition	Sportive	LE Nav	Price (£) exc. VAT	Price (£ inc. VA
onomy.		•	•	•		
		•	•	•		
		•	•	•		
		•	•	•		



SEATING AND COMFORT

Adjustable steering column

• Reach and rake-adjustable steering column

Driver's seat

4-way adjustable.

Reach
 Backrest recline

Driver's seat

6-way adjustable.

Height
 Reach
 Manual lumbar adjustment
 Armrest

Front passenger's seat

4-way adjustable.

Reach
 Backrest recline
 Manual lumbar adjustment

Front passenger's seat

• Fixed • Underseat storage

Front passenger's seat – Crew Van models.

4-way adjustable and foldable.

Reach
 Backrest recline

Second-row – Crew Van models.

- Three-person layout 60/40 split-folding rear seat Fold and tumble facility
- Height-adjustable and removable head restraints

Seat trim

• Mistral Grey with Curitiba fabric seat trim inserts

Option code	Edition	Sportive	LE Nav	Price (£) exc. VAT	Price (£ inc. VA
			•		
	•				
XFCF (was AM1)	Ο	•	•	250.00	300.00
	•				
	•	•			
		•			
	•	•	•		



SEATING AND COMFORT CONTINUED

FlexCargo Pack

Panel Van.

- Dual front passengers' fixed bench seat Fold-flat centre seat backrest with table
- Two-way foldable outer seat Load-through bulkhead Electric parking brake
- 'Seatbelt unfastened' audible warning and warning light
- Manual models only. Includes 6-way adjustable driver's seat on Edition models.

FlexCargo Glazed Pack

Panel Van.

- Dual front passengers' fixed bench seat Fold-flat centre seat backrest with table
- Two-way foldable outer seat Load-through glazed bulkhead Electric parking brake
- 'Seatbelt unfastened' audible warning and warning light
- Manual models only. Available only when glazed rear door option is specified. Includes 6-way adjustable driver's seat on Edition models.

Option code	Edition	Sportive	LE Nav	Price (£) exc. VAT	Price (£ inc. VA
AYW	Ο	Ο	0	510.00	612.00
AYV	Ο	Ο	Ο	575.00	690.00



HEATING AND VENTILATION

Cab heating

- Six-speed fan Illuminated controls Four adjustable facia vents
- Windscreen demist vents Side window demist vents

Air conditioning

- Air recirculation facility
- Cabin particulate filter Removes dust, airborne particles and pollen.

Electronic climate control including air conditioning

- Dual-zone control allowing different temperature settings for driver and front passenger.
- Advanced predictive logic control system using sun sensors
- Partial air recirculation faster warm up/cool down.
- Cabin particulate filter removes dust, airborne particles and pollen.
- Automatic air direction and fan speed with manual override LCD temperature display
- Illuminated controls
- Only available when the Sight and Light Pack is specified.

Winter Pack

- Heated outer front seats Heated leather-covered steering wheel
- Only available when cruise control and Safety Pack are specified. Not available on automatic or Cre

	Option code	Edition	Sportive	LE Nav	Price (£) exc. VAT	Price (£ inc. VA ⁻
		•	•	•		
	C60	0	•	•	600.00	720.00
	CJ2		0	Ο	200.00	240.00
rew Van models.	XIBV		0	0	208.33	250.00



INTERIOR CONVENIENCE AND STORAGE

Mirrors

- Dipping rear-view mirror When glazed bulkhead and rear doors are specified.
- Driver's and front passenger's sunvisors Vanity mirror on rear of driver's sunvisor

Front compartments

- Two facia-mounted drinks holders
- Two drinks holders in centre console
- Large open storage pocket behind infotainment screen
- Small open storage compartment behind gear lever
- Two large and two small open door pockets
- Open storage compartment below glovebox
- Full-width overhead storage shelf with ambient lighting

Option code	Edition	Sportive	LE Nav	Price (£) exc. VAT	Price (£ inc. VA ⁻
	•	•	•		
	•	•	•		



LOAD AREA

Load floor covering – Panel Van only.

Plywood load floor covering

• Vinyl load floor covering – Standard on Crew Van models.

Illuminated load area

Fixed floor-mounted load restraint lashing eyes – Six.

LED illuminated load area – Panel Van only.

Side access – Unglazed.

• Nearside sliding side-access door – L1 models.

• Nearside and offside sliding side-access doors – Standard on L2 and Crew Van models.

Side access – Glazed. Panel Van only.

• Fixed window in nearside sliding side-access door • Fixed window in opposite panel

– L1 models.

Side access – Glazed. Panel Van only.

Offside sliding side-access door
 Fixed window in nearside sliding side-access door
 Fixed window
 L1 models.

Side access – Glazed. Panel Van only.

Fixed window in nearside sliding side-access door
 Fixed window in offside sliding side-access door
 L2 models.

Rear access - Unglazed.

• Twin solid rear doors

Rear access - Glazed.

• Twin glazed rear doors – Only available with glazed bulkhead options.

• = Standard equipment. O = Optional at extra cost.

	Option code	Edition	Sportive	LE Nav	Price (£) exc. VAT	Price (£) inc. VAT
	CRJ	0	0	0	180.00	216.00
	CRK	0	0	0	60.00	72.00
	8G8	0	0	0	200.00	240.00
		•	•	•		
	CVM	0	0	0	220.00	264.00
	BSB	0	0	0	320.00	384.00
v in offside sliding side-access door	BSA	0	0	0	540.00	648.00
r	BSB	0	0	0	320.00	384.00
		•	•	•		
	J1X	0	0	0	160.00	192.00

INFOTAINMENT

Radio

Onboard features:

• AM/FM stereo radio • DAB Digital radio • RDS with Traffic Programme • 20 watts per channel outpu

Media connections:

• USB connection with iPod control • Bluetooth® A2DP audio streaming (Advanced Audio Distribution

Mobile phone portal:

• Bluetooth[®] connectivity • Handsfree calls via steering wheel controls • Vehicle microphone

Multimedia

Onboard features:

- 8-inch colour touchscreen AM/FM stereo radio with 25 station presets DAB Digital radio RDS w
- 20 watts per channel output Four speakers

Media connections:

• USB connection with iPod control • Bluetooth® A2DP audio streaming (Advanced Audio Distribution

Mobile phone portal:

- Bluetooth[®] connectivity Handsfree calls via steering wheel controls Vehicle microphone
- Phone book access Contacts/last calls/missed calls etc. are mirrored on the display and are easily n (features dependent on mobile phone).

Smartphone interface:

- Apple CarPlay[™]
- Android Auto[™] Smartphone projection that allows operations via voice command, touchscreen and

	Option code	Edition	Sportive	LE Nav	Price (£) exc. VAT	Price (£) inc. VAT
out • Four speakers on Profile)						
with Traffic Programme on Profile) navigated using the touchscreen nd buttons to control apps and music playback.	i05	Ο	Ο		300.00	360.00



INFOTAINMENT CONTINUED

Multimedia Navi Pro - Requires electronic cruise control or adaptive cruise control with speed limiter

Onboard features:

- 8-inch colour touchscreen AM/FM stereo radio with 25 station presets DAB Digital radio RDS w
- 20 watts per channel output Four speakers

Navigation features:

- Satellite navigation system 3D street level mapping European coverage Structured or one-box
- Points-of-interest search Eco routing Map updates via USB

Media connections:

• USB connection with iPod control • Bluetooth® A2DP audio streaming (Advanced Audio Distribution

Mobile phone portal:

- Bluetooth[®] connectivity Handsfree calls via steering wheel controls Vehicle microphone
- Phone book access Contacts/last calls/missed calls etc. are mirrored on the display and are easily n (features dependent on mobile phone).

Smartphone interface:

- Apple CarPlay[™]
- Android Auto[™] Smartphone projection that allows operations via voice command, touchscreen and

Steering wheel mounted audio controls

- Standard on automatic Edition models.
- 12-volt electrical accessory socket Centre console.
- 12-volt electrical accessory socket Passenger side.
- USB charging point in glovebox
- USB charging/infotainment points Infotainment unit and rear of centre console.

230-volt electrical accessory socket – In lieu of passenger side 12-volt electrical accessory socket.

Wireless charger for mobile devices – Inductive wireless charging facility in lower facia.

Vauxhall Connect

	Option code	Edition	Sportive	LE Nav	Price (£) exc. VAT	Price (£) inc. VAT
r and intelligent speed adaptation.						
with Traffic Programme						
x destination entry						
on Profile)	106	0	0	•	700.00	840.00
navigated using the touchscreen						
nd buttons to control apps and music playback.						
			•	•		
	KI5	0	0	0	100.00	120.00
	K4C	0	0	0	80.00	96.00
		,				

EXTERIOR STYLING AND CONVENIENCE

Body styling

• Nearside sliding side-access door • Twin solid rear doors • Side-protection mouldings

• Body-colour front and rear bumper

Body-colour door mirrors
Body-colour side-protection mouldings
Body-colour door handles
Protective front skid plate
Body-colour sliding side-access door rail cover

Windscreen/windows

- Solar heat-absorbing windscreen Two-speed windscreen wipers with variable intermittent wipe
- Electrically operated front windows with safety autoreverse and one-touch facility Tinted windows

Door mirrors

• Twin electrically adjustable/heated door mirrors • Manually folding door mirrors

Front fog lights

Tow bar pre-installation kit

- Not available on 4x4 models.

Tow bar – Requires Tow bar pre-installation kit.

- Not available on 4x4 models.

Roof rails

4x4 Plus Pack (4x4 models only)

• Rear differential locking • Increased ride height +20 mm (Indicative 205mm ground clearance) • Tyre

	Option code	Edition	Sportive	LE Nav	Price (£) exc. VAT	Price (£ inc. VA
		•	•	•		
				•		
			•			
5						
			•	•		
	JNK	0	0	0	410.00	492.00
	VTO	0	0	0	210.00	252.00
	E2R	0	0	0	125.00	150.00
res – Mud & Snow (3PMSF) 215/65 R 16	XZSW	0	0		3,166.67	3,800.0



NEW COMBO CARGO EXTERIOR COLOURS



The colours reproduced may vary slightly from the actual paint colour. As a result they should be used as a guide only. Your Vauxhall Retailer has a comprehensive display of our paint samples.

• = Standard equipment. \bigcirc = Optional at extra cost. N/C = No-cost option.

		Edition	Sportive	LE Nav	Price (£) exc. VAT	Price (£) inc. VAT
Jade_G2o	Jade White (G2O)		•	•		
lue_GBT	Night Blue metallic (GBT)	Ο	N/C	N/C	470.83	565.00



NEW COMBO CARGO WHEELS AND TYRES

15-inch steel spare wheel • 185/65 R 15 tyres • In lieu of emergency tyre inflation

16-inch steel spare wheel • 205/60 R 16 tyres • In lieu of emergency tyre inflation



15-inch steel wheels with centre caps (2000 models)

- 185/65 R 15 tyres
- Emergency tyre inflation kit (in lieu of spare wheel)

16-inch steel wheels with centre caps (2300 models)

- 205/60 R 16 tyres
- Emergency tyre inflation kit (in lieu of spare wheel)



16-inch steel wheels with full-diameter wheel trims (2300 models)

- 205/60 R 16 tyres
- Emergency tyre inflation kit (in lieu of spare wheel)



16-inch alloy wheels

- 205/60 R 16 tyres
- Emergency tyre inflation kit (in lieu of spare wheel)

	Option code	Edition	Sportive	LE Nav	Price (£) exc. VAT	Price (£) inc. VAT
n kit (2000 models)		N/C			No-cost	option
on kit (2300/Sportive/LE Nav models)		N/C	N/C	N/C	No-cost	option
		•				
			•			
	RRZ		0		400.00	480.00



NEW COMBO CARGO 4X4 WHEELS AND TYRES

16-inch steel spare wheel • 215/65 R 16 tyres • In lieu of emergency tyre inflation



16-inch steel wheels with centre caps (2300 models)

- 215/65 R 16 worksite tyres
- Emergency tyre inflation kit (in lieu of spare wheel)

	Option code	Edition	Sportive	Price (£) exc. VAT	Price (£ inc. VA
n kit		N/C	N/C	No-cos	t option



NEW COMBO CARGO SPECIFICATIONS

Transmission

- Front-wheel drive
- Five-speed manual gearbox 1.5 (75/100PS) Turbo D models
- Six-speed manual gearbox 1.5 (130PS) Turbo D/1.2 (110PS) Turbo models
- Eight-speed automatic transmission available on 1.5 (130PS) Turbo D/1.2 (130PS) Turbo* models

Replacing the traditional lever, the automatic transmission selection-mode dial/drive wheel is an innovative solution that is both elegant and intuitive. By simply twisting the dial, the following modes can be selected:

- Park, for when the vehicle is stationary and the wheels are locked
- Drive, for automatic forward motion
- Neutral, for when the vehicle is stationary, wheels are free
- Reverse, for automatic backward motion

For an extra experience of dynamism, the shift paddles for automatic transmissions are located behind the steering wheel, offering drivers an extra level of control that is highly ergonomic and intuitive. The shift paddles function in the following way:

- To go up a gear, the driver must pull the right lever towards themselves
- To go down a gear, the driver must pull the left lever towards themselves**

Steering

- Speed-sensitive electric power-assisted system
- Turning circle (kerb-to-kerb) -11.0m (36 ft) L1 models, 11.8m (38.7 ft) L2 models

Suspension

Front: Independent. MacPherson struts with gas-pressure dampers and linear-rate coil springs. Anti-roll bar

Rear: Torsion beam with gas-pressure dampers and constant-rate coil springs (variable-rate on 2300 models)

Roof Loads

• New Combo roof load should not exceed 100kg including the weight of the roof rack/carrier

Fuel Tank Capacity

- 61 litres (13.0 gallons) Petrol models*
- 50 litres (10.9 gallons) Diesel models

AdBlue Tank Capacity • 17 Litres (3.7 gallons)

NEW COMBO CARGO PETROL ENGINE

Engine	1.2 (110PS) Turbo Start/Stop
Capacity	1199сс
Maximum power	110PS (81kW) @ 5500rpm
Maximum torque	205Nm (151 lb.ft.) @ 1750rpm
Configuration	3 cylinders, 4 valves per cylinder, double overhead camshafts
Fuel/induction system	Turbocharger. Variable Valve Timing. Direct fuel injection
Emission compliance	Euro 6D (6.3)
Service interval	12,500 miles or 1 year (whichever occurs sooner)

)

NEW COMBO CARGO DIESEL ENGINES

Engine	1.5 (75PS) Turbo D Start/Stop BlueInjection	1.5 (100PS) Turbo D Start/Stop BlueInjection	1.5 (130PS) Turbo D Start/Stop BlueInjection
Capacity	1499cc	1499cc	1499cc
Maximum power	75PS (55kW) @ 3500rpm	100PS (75kW) @ 3500rpm	130PS (96kW)
Maximum torque	230Nm (170 lb.ft.) @ 1750rpm	250Nm (184 lb.ft.) @ 1750rpm	300Nm (221 lb.ft.) @ 1750rpm
Configuration	4 cylinders, 4 valves per cylinder, double overhead camshafts	4 cylinders, 4 valves per cylinder, double overhead camshafts	4 cylinders, 4 valves per cylinder, double overhead camshafts
Fuel/induction system	Turbocharger with intercooler. Common rail fuel injection	Variable-nozzle turbocharger with electric switching. Common rail direct injection	Variable-nozzle turbocharger with electric switching Common rail direct injection
Emission compliance	Euro 6d-TEMP (6.2) with Diesel Particulate Filter	Euro 6d-TEMP (6.2) with Diesel Particulate Filter	Euro 6d-TEMP (6.2)
Service interval	25,000 miles or 2 years (whichever occurs sooner)	25,000 miles or 2 years (whichever occurs sooner)	25,000 miles or 2 years (whichever occurs sooner)

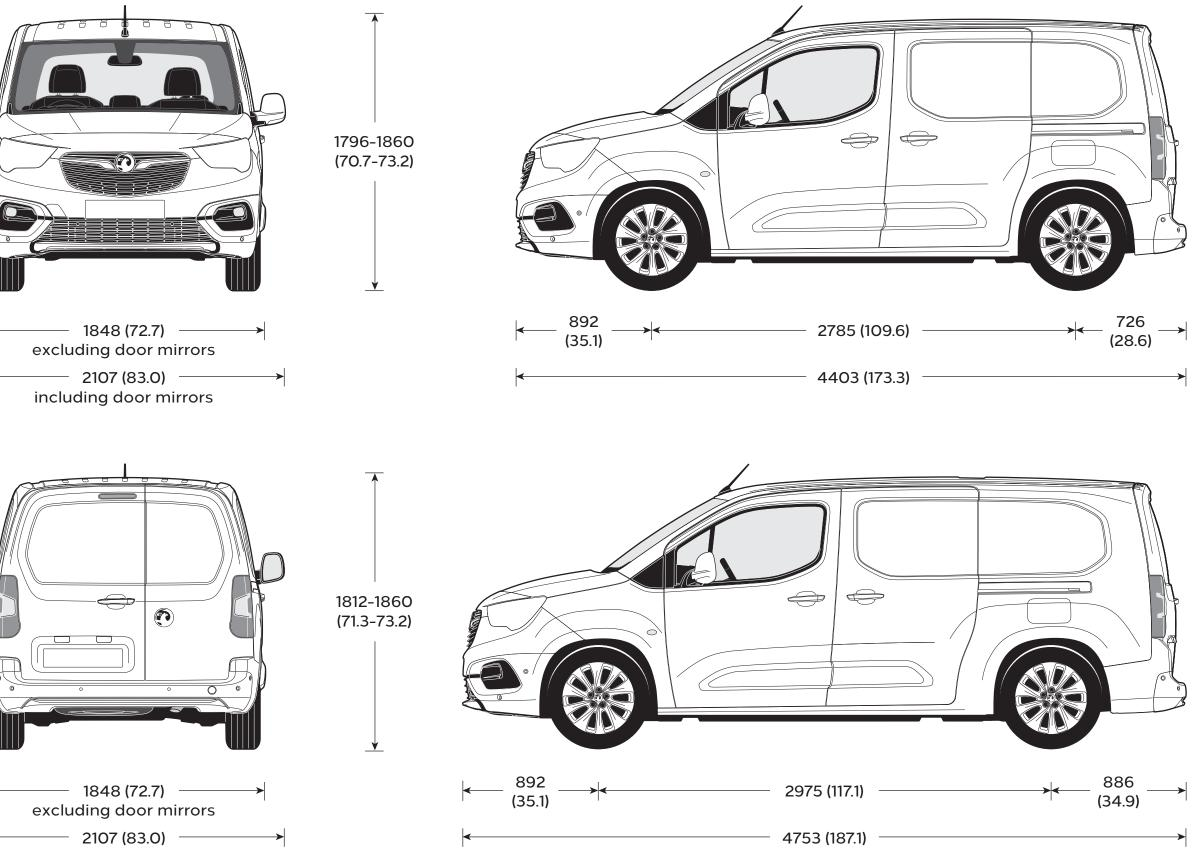
ng.

NEW COMBO CARGO DIMENSIONS

	Pane	Crew Van		
Loadspace Dimensions	L1 L2		L2	
Load length	1527 (60.1) – 1817 (71.5)	1877 (73.9) – 2167 (85.3)	1051 (41.4) – 2110 (83.1)	
Load length – With 'load through'	3090 (121.7)	3440 (135.4)	3050 (120.1)	
Maximum load height	1236 (48.7)	1243 (48.9)	1243 (48.9)	
Load width – With nearside side-access door	1630 (64.2)	_	_	
Load width – With nearside and offside side-access doors	1527 (60.1)	1527 (60.1)	1527 (60.1)	
Maximum width between wheel arches	1229 (48.4)	1229 (48.4)	1229 (48.4)	
Loading height	548 (21.6) – 610 (24.0)	548 (21.6) – 610 (24.0)	620 (24.4)	
Maximum rear door aperture width	1241 (48.9)	1241 (48.9)	1241 (48.9)	
Maximum rear door aperture height	1196 (47.1)	1196 (47.1)	1196 (47.1)	
Maximum side-access aperture width	675 (26.6)	675 (26.6)	759 (29.9)	
Maximum side-access aperture height	1072 (42.2)	1072 (42.2)	1072 (42.2)	
Loadspace Volumes cu.m (cu.ft.)				
Panel Van	3.3 (116.5)	3.9 (137.7)	_	
Panel Van – With 'load through'	3.8 (134.2)	4.4 (155.4)	_	
Crew Van – With seats folded	_	_	4.0 (141.2)	
Crew Van – With seats up (to top of seats)	_	_	1.8 (63.6)	
Crew Van – With seats up (to roof)	_	_	3.5 (123.6)	

All measurements are in mm (inches) unless stated otherwise. Heights shown unladen.





including door mirrors

5

NEW COMBO CARGO ACCESSORIES

SAFETY	Total (exc. VAT)
Safety kit	£25
First aid kit	£13
Warning triangle (small)	£10
Hi-vis vest	£8
PRACTICAL	
Spare bulb kit	£23
Stretch tow rope – 3 tonne	£30
Smokers pack	£31
PROTECTION	
Carpet mats (set of 2 – front)	£34
Rubber mats (set of 2 – front)	£34
Front parking sensors	£364
Rear parking sensors	£320
Rear Window Grilles	£132
Splash Guards (Rear)	£53
Wooden Floor protection	
– Except Sliding Door – SWB	£242
Wooden Floor protection – LWB Wooden Side panels	£190
– Except Sliding Door – SWB	£342
Wooden Side panels	
– For Sliding Door – SWB	£342
Wooden Side panels – For Sliding Door – LWB	£369
Plastic Floor protection	2309
– Except Sliding Door – SWB	£224
Plastic Floor protection – LWB	£258
Plastic Side panels	2200
– Except Sliding Door – SWB	£511
Plastic Side panels – For Sliding Doo	
Plastic Side panels – For Sliding Doo	

TRANSPORT SYSTEMS	Total exc. VAT)	TRANSPORT SYSTEMS	Total (exc. VAT
Roof base carrier ¹ (set of 2 bars)	£159	Hard shell roof boxes (requires bas	e carrier)
Additional roof base carrier (1 bar)	£80	Thule Ocean 80	
Aluminium roof rack		(320 litre/1330 x 860 x 370mm)	£128
– L1	£594	Thule Ocean 200	
– L2	£639	(450 litre/1750 x 820 x 450mm)	£269
Steel roof rack		Thule Motion 800	
– L1	£481	(460 litre/2050 x 840 x 450mm)	from £380
– L2	£549	Thule Touring 200	
Thule Ladder Tilt 311	£425	(400 litre/1720 x 820 x 450mm)	£28
Thule Ladder holder 330	£101	Thule Touring 700	
Thule Ladder Roller 335	£66	(430 litre/1960 x 780 x 430mm)	£32
Thule front load stop system (Side pr	ofiles) £140		
Thule front load stop system 321 (Fro	nt) £66		
Thule Ratchet Tie Down Strap	£22		
Thule Fold Down Load Stop 315	£44		
Thule Square Bar Adapter	£31		
Roof carriers (requires base carrier)			
Bike roof carrier – Thule Freeride 532	£65		
Surf board roof carrier – Thule 833	£68		
Kayak roof carrier – Thule 837	£143		
Ski roof carrier (up to 4 pairs)			
Thule 7324	£134		
Ski roof carrier (up to 6 pairs)			
Thule 7326	£158		

Please note: Prices shown are fully fitted and painted, where applicable and exclude VAT. Please check with your local Vauxhall Retailer for details. It is advisable to ensure your insurance policy is adequate to cover additional fitted accessories. Prices correct at time of publication.

¹A dedicated T-Track adapter (Thule 697-4 or Thule 697-6) is required for the installation of specific roof boxes, contact your local Vauxhall Retailer for details.

NEW VIVARO RANGE HIGHLIGHTS



EDITION

OTR from £23,573.33*

Standard features include:

- Electronic stability programme
- Traction control
- ABS with electronic brakeforce distribution
- Hill start assist
- Driver and front passengers' airbag
- Remote control central deadlocking
- Selective door locking
- Full-height steel bulkhead (Panel Van only)
- Six-way adjustable driver's seat with lumbar adjustment and armrest
- Dual front passengers' bench seat with underseat storage
- Multi-function trip computer
- Cruise control with speed limiter
- Vauxhall Connect box
- Digital radio/AM/FM stereo radio
- Bluetooth[®] connectivity
- Steering wheel mounted audio and phone controls
- Facia-mounted drinks holders
- Nearside and offside sliding side-access doors
- Twin solid rear doors
- Electrically operated front windows with one-touch facility
- Electrically adjustable/heated door mirrors
- 16-inch steel wheels
- Steel spare wheel



DYNAMIC OTR from £24,663.33*

Features over Edition:

- Remote control security alarm system
- Driver drowsiness alert (based on driving time)
- Cab soundproofing
- Multimedia infotainment unit
- 7-inch colour touchscreen
- Air conditioning
- Laminated acoustic windscreen
- Front fog lights
- Rear parking distance sensors
- Rain-sensitive windscreen wipers
- Automatic lighting control
- Front cornering lights
- 16-inch steel wheels with full-diameter wheel trims



SPORTIVE OTR from £25,823.33*

Features over Edition:

- FlexCargo load-through bulkhead (Panel Van only)
- Remote control security alarm system
- Driver drowsiness alert (based on driving time)
- Fold-flat centre seat backrest providing flat work surface
- Cab soundproofing
- Multimedia infotainment unit
- 7-inch colour touchscreen
- Air conditioning
- Laminated acoustic windscreen
- Body-colour front bumpers
- Body-colour rear bumpers (L1)
- Chrome-effect front grille
- Front fog lights
- Rear parking distance sensors
- Rain-sensitive windscreen wipers
- Automatic lighting control
- LED daytime running lights
- Front cornering lights
- 16-inch steel wheels with full-diameter wheel trims
- Two-coat metallic paint



ELITE

OTR from £27,923.33*

Features over Sportive:

- Multimedia Navi Pro satellite navigation system
- Lane departure warning
- Speed sign recognition with intelligent speed adaptation
- Side blind spot alert
- Electrically folding door mirrors
- Front and rear parking distance sensors
- 17-inch silver alloy wheels**

**Model illustrated with optional 17-inch diamond-cut alloy wheels.



EDITION



VX_VIV_29456

L1 PANEL VAN ON-THE-ROAD PRICES

	OTR RRP exc. VAT	Insurance Group
2700 1.5 (100PS) Turbo D S/S	£23,573.33	35A
2700 1.5 (120PS) Turbo D S/S	£24,273.33	36A
2900 1.5 (100PS) Turbo D S/S	£24,073.33	36A
3100 2.0 (120PS) Turbo D S/S	£24,773.33	40A
L2 PANEL VAN ON-THE-ROAD PRICES		
2900 1.5 (100PS) Turbo D S/S	£24,473.33	37A
3100 2.0 (120PS) Turbo D S/S	£25,673.33	40A
L1 DOUBLECAB ON-THE-ROAD PRICES		
3100 2.0 (120PS) Turbo D S/S	£27,303.33	40A
L2 DOUBLECAB ON-THE-ROAD PRICES		
3100 2.0 (120PS) Turbo D S/S	£28,203.33	39A

Please note: On-the-road recommended retail prices (RRP) include number plates and delivery to Retailer of £583.33, 12 months' Vehicle Excise Duty (£260.00) and new vehicle first registration fee of £55.00. Excludes fuel and insurance.

S/S = Start/Stop.

FEATURES

Infotainment:

- AM/FM/DAB digital radio
- Bluetooth[®] audio streaming
- Bluetooth[®] mobile phone portal
- USB audio connection

Interior convenience/styling:

- Multi-function trip computer
- Cruise control with speed limiter
- Vauxhall Connect box
- Steering column mounted audio and phone controls
- Six-way adjustable driver's seat with lumbar adjustment and armrest
- Dual front passengers' bench seat with underseat storage
- Three-individually contoured rear seats
- Doublecab models

Please note: Doublecab rear seating is not equipped with ISOFIX child seat mountings.

Exterior convenience/styling:

- Electrically adjustable/heated door mirrors
- Electrically operated front windows
- Nearside and offside sliding side-access doors
- Twin solid rear doors
- Side-protection mouldings

Safety/security:

- Driver and front passengers' airbags
- Driver and front passengers' curtain and side-impact airbags Doublecab models
- Height-adjustable front lap and diagonal inertia-reel seatbelts
- Electronic stability programme with traction control
- Anti-lock braking system
- Full-height steel bulkhead Panel Van
- Folding bulkhead with integrated steel-framed mesh
 Doublecab models
- Hill start assist
- Daytime running lights
- Remote control central deadlocking
- Selective door locking
- Electronic engine deadlock immobiliser

. . . .

DYNAMIC



L1 PANEL VAN ON-THE-ROAD PRICES

VX_VIV_30351

	OTR RRP exc. VAT	Insurance Group
2700 1.5 (100PS) Turbo D S/S	24,663.33	tbc
2700 1.5 (120PS) Turbo D S/S	25,363.33	tbc
2900 1.5 (100PS) Turbo D S/S	25,163.33	tbc
3100 2.0 (120PS) Turbo D S/S	25,863.33	tbc
L2 PANEL VAN ON-THE-ROAD PRICES		
2900 1.5 (100PS) Turbo D S/S	25,563.33	tbc
3100 2.0 (120PS) Turbo D S/S	26,763.33	tbc

Please note: On-the-road recommended retail prices (RRP) include number plates and delivery to Retailer of £583.33, 12 months' Vehicle Excise Duty (£260.00) and new vehicle first registration fee of £55.00. Excludes fuel and insurance. S/S = Start/Stop.

FEATURES

Infotainment:

- Multimedia audio system
- 7-inch colour touchscreen
- AM/FM/DAB digital radio
- Bluetooth[®] audio streaming
- Bluetooth[®] mobile phone portal
- Apple CarPlay[™]/Android Auto[™]
- USB audio connection

Interior convenience/styling:

- Air conditioning
- Multi-function trip computer
- Cruise control with speed limiter
- Vauxhall Connect box
- Steering column mounted audio and phone controls
- Six-way adjustable driver's seat with lumbar adjustment and armrest
- Dual front passengers' bench seat with underseat storage

Exterior convenience/styling:

- Rear parking distance sensors
- Laminated acoustic windscreen
- Front fog lights
- Front cornering light
- High beam assist
- Daytime running lights
- Rain-sensitive windscreen wipers
- Electrically adjustable/heated door mirrors
- Electrically operated front windows
- Nearside and offside sliding side-access doors
- Twin solid rear doors
- Side-protection mouldings
- 16-inch steel wheels with full-diameter wheel trims

Safety/security:

- Driver and front passengers' airbags
- Height-adjustable front lap and diagonal inertia-reel seatbelts
- Electronic stability programme with traction control
- Anti-lock braking system
- Full-height steel bulkhead
- Hill start assist
- Remote control central deadlocking
- Selective door locking
- Electronic engine deadlock immobiliser
- Remote control security alarm system

SPORTIVE



L1 PANEL VAN ON-THE-ROAD PRICES

	OTR RRP exc. VAT	Insurance Group
2700 1.5 (100PS) Turbo D S/S	£25,823.33	35E
2700 1.5 (120PS) Turbo D S/S	£26,523.33	36E
2900 1.5 (100PS) Turbo D S/S	£26,323.33	36E
3100 2.0 (120PS) Turbo D S/S automatic	Available Q1 2020	39E
3100 2.0 (120PS) Turbo D S/S	£27,023.33	39E
3100 2.0 (150PS) Turbo D S/S	£28,123.33	41E
L2 PANEL VAN ON-THE-ROAD PRICES		
2900 1.5 (100PS) Turbo D S/S	£26,723.33	36E
3100 2.0 (120PS) Turbo D S/S	£27,923.33	39E
3100 2.0 (150PS) Turbo D S/S	£29,023.33	40E
L1 DOUBLECAB ON-THE-ROAD PRICES		
3100 2.0 (120PS) Turbo D S/S	£29,023.33	39E
3100 2.0 (120PS) Turbo D S/S automatic	Available Q1 2020	39E
3100 2.0 (150PS) Turbo D S/S	£30,123.33	40E
L2 DOUBLECAB ON-THE-ROAD PRICES		
3100 2.0 (120PS) Turbo D S/S	£29,923.33	38E

Please note: On-the-road recommended retail prices (RRP) include number plates and delivery to Retailer of £583.33, 12 months' Vehicle Excise Duty (£260.00) and new vehicle first registration fee of £55.00. Excludes fuel and insurance. S/S = Start/Stop.

FEATURES

Infotainment:

- Multimedia audio system
- 7-inch colour touchscreen
- AM/FM/DAB digital radio
- Bluetooth[®] audio streaming
- Bluetooth[®] mobile phone portal
- Apple CarPlay[™]/Android Auto[™]
- Bluetooth[®] mobile phone portal
- USB audio connection

Interior convenience/styling:

- Air conditioning
- FlexCargo load-through bulkhead
- Multi-function trip computer
- Cruise control with speed limiter
- Vauxhall Connect box
- Steering column mounted audio and phone controls
- Six-way adjustable driver's seat with lumbar adjustment and armrest
- Dual front passengers' bench seat with underseat storage
- Three-individually contoured rear seats – Doublecab models

Please note: Doublecab rear seating is not equipped with ISOFIX child seat mountings.

Exterior convenience/styling:

- Rear parking distance sensors
- Laminated acoustic windscreen
- Body-colour front bumpers
- Body-colour rear bumpers (L1)
- Body-colour side-protection mouldings
- Body-colour door handles and mirror housings
- Chrome-effect front grille
- Front fog lights
- Front cornering light
- High beam assist
- LED daytime running lights
- Rain-sensitive windscreen wipers
- Electrically adjustable/heated door mirrors
- Electrically operated front windows
- Nearside and offside sliding side-access doors
- Twin solid rear doors
- Side-protection mouldings
- 16-inch steel wheels with full-diameter wheel trims

Safety/security:

- Driver and front passengers' airbags
- Driver and front passengers' curtain and side-impact airbags Doublecab models
- Height-adjustable front lap and diagonal inertia-reel seatbelts
- Electronic stability programme with traction control
- Anti-lock braking system
- Full-height steel bulkhead Panel Van
- Full-height ABS plastic bulkhead with window
 Doublecab only
- Hill start assist
- Remote control central deadlocking
- Selective door locking
- Electronic engine deadlock immobiliser
- Remote control security alarm system

ELITE



VX_VIV_29602

L1 PANEL VAN ON-THE-ROAD PRICES OTR RRP Insurance Group exc. VAT 2700 1.5 (120PS) Turbo D S/S £27,923.33 36E £28,423.33 40E 3100 2.0 (120PS) Turbo D S/S 41E 3100 2.0 (150PS) Turbo D S/S £29,523.33 42E 3100 2.0 (180PS) Turbo D S/S automatic £31,923.33 **L2 PANEL VAN ON-THE-ROAD PRICES** 3100 2.0 (120PS) Turbo D S/S £29,323.33 40E L1 DOUBLECAB ON-THE-ROAD PRICES 3100 2.0 (120PS) Turbo D S/S 39E £30,423.33 3100 2.0 (150PS) Turbo D S/S 40E £31,523.33 3000 2.0 (180PS) Turbo D S/S automatic £33,923.33 41E **L2 DOUBLECAB** ON-THE-ROAD PRICES

3100 2.0 (120PS) Turbo D S/S

Please note: On-the-road recommended retail prices (RRP) include number plates and delivery to Retailer of £583.33, 12 months' Vehicle Excise Duty (£260.00) and new vehicle first registration fee of £55.00. Excludes fuel and insurance.

£31,323.33

39E

S/S = Start/Stop.

Model illustrated with optional 17-inch diamond-cut alloy wheels.

FEATURES

Infotainment:

- Multimedia Navi Pro
- Fully integrated European sat nav system
- 7-inch colour touchscreen
- Voice control
- AM/FM/DAB digital radio
- Bluetooth[®] audio streaming
- Bluetooth[®] mobile phone portal
- USB audio connection
- Second USB charging connection
- Four speakers

Interior convenience/styling:

- Air conditioning
- FlexCargo load-through bulkhead
- Multi-function trip computer
- Cruise control with speed limiter
- Vauxhall Connect box
- Steering column mounted audio and phone controls
- Six-way adjustable driver's seat with lumbar adjustment and armrest
- Dual front passengers' bench seat with underseat storage
- Three-individually contoured rear seats
- Doublecab models

Please note: Doublecab rear seating is not equipped with ISOFIX child seat mountings.

Exterior convenience/styling:

- Front and rear parking distance sensors
- Heat-reflective/acoustic windscreen
- Body-colour front bumpers
- Body-colour rear bumpers (L1)
- Chrome-effect front grille
- Front fog lights
- Front cornering light
- High beam assist
- LED daytime running lights
- Rain-sensitive windscreen wipers
- Electrically adjustable/heated door mirrors
- Electrically folding door mirrors
- Electrically operated front windows with one-touch facility
- Nearside and offside sliding side-access doors
- Twin solid rear doors
- Side-protection mouldings
- 17-inch silver alloy wheels

Safety/security:

- Lane departure warning
- Speed sign recognition with intelligent speed adaptation
- Side blind spot alert
- Driver drowsiness system
- Driver and front passengers' airbags
- Driver and front passengers' curtain and side-impact airbags – Doublecab model
- Height-adjustable front lap and diagonal inertia-reel seatbelts
- Electronic stability programme with traction control
- Anti-lock braking system
- Full-height steel bulkhead
- Full-height ABS plastic bulkhead with window
 Doublecab models
- Hill start assist
- Daytime running lights
- Remote control central deadlocking
- Selective door locking
- Electronic engine deadlock immobiliser
- Remote control security alarm system



NEW VIVARO PANEL VAN PRICES/WEIGHTS

					Plated w	veights (kg)				
	Pack Minimum Code Mass (kg)*	Maximum indicative payload (kg)*	Gross Vehicle Weights (GVW) (kg)	Front axle	Rear axle	Towing weights (kg) Braked	Plated Gross Combination Weights (GCW) (kg)		On-the-road RR (£) exc. VAT	
L1 EDITION PANEL VAN EURO 6D TEMP (6.2)	·									
2700 1.5 (100PS) Turbo D S/S	8C05 i1LA	1660	975	2635	1500	1500	1400	4035	22,675.00	23,573.33
2700 1.5 (120PS) Turbo D S/S	8C05 iNLB	1581	1079	2660	1500	1500	1800	4460	23,375.00	24,273.33
2900 1.5 (100PS) Turbo D S/S	8C05 i1LC	1660	1170	2830	1500	1800	1400	4230	23,175.00	24,073.33
3100 2.0 (120PS) Turbo D S/S	8C05 MKPG	1642	1458	3100	1500	1800	2500	5000	23,875.00	24,773.33
L1 DYNAMIC PANEL VAN EURO 6D TEMP (6.2)										
2700 1.5 (100PS) Turbo D S/S	8D05 i1LM	1660	975	2635	1500	1500	1400	4035	23,765.00	24,663.33
2700 1.5 (120PS) Turbo D S/S	8D05 iNLM	1581	1079	2660	1500	1500	1800	4460	24,465.00	25,363.33
2900 1.5 (100PS) Turbo D S/S	8D05 i1LN	1660	1170	2830	1500	1800	1400	4230	24,265.00	25,163.33
3100 2.0 (120PS) Turbo D S/S	8D05 MKPM	1642	1458	3100	1500	1800	2500	5000	24,965.00	25,863.33
L1 SPORTIVE PANEL VAN EURO 6D TEMP (6.2))									
2700 1.5 (100PS) Turbo D S/S	8D05 i1LA	1660	975	2635	1500	1500	1400	4035	24,925.00	25,823.33
2700 1.5 (120PS) Turbo D S/S	8D05 iNLA	1581	1079	2660	1500	1500	1800	4460	25,625.00	26,523.33
2900 1.5 (100PS) Turbo D S/S	8D05 i1LC	1660	1170	2830	1500	1800	1400	4230	25,425.00	26,323.33
3100 2.0 (120PS) Turbo D S/S automatic	8D05 MH8C	1770	1330	3100	1500	1800	1800	4900	Available Q1 2020	Available Q1 202
3100 2.0 (120PS) Turbo D S/S	8D05 MKPG	1642	1458	3100	1500	1800	2500	5000	26,125.00	27,023.33
3100 2.0 (150PS) Turbo D S/S	8D05 MLPG	1642	1458	3100	1500	1800	2500	5000	27,225.00	28,123.33
2700 1.5 (120PS) Turbo D S/S 2900 1.5 (100PS) Turbo D S/S 3100 2.0 (120PS) Turbo D S/S automatic 3100 2.0 (120PS) Turbo D S/S	8D05 iNLA 8D05 i1LC 8D05 MH8C 8D05 MKPG	1581 1660 1770 1642	1079 1170 1330 1458	2660 2830 3100 3100	1500 1500 1500 1500	1500 1800 1800 1800	1800 1400 1800 2500	4460 4230 4900 5000	25,625.00 25,425.00 Available Q1 2020 26,125.00	26,523.33 26,323.33 Available Q12 27,023.33

S/S = Start/Stop.

Please note: On-the-road recommended retail prices (RRP) include number plates and delivery to Retailer of £583.33 exc. VAT (£700.00 inc. VAT), 12 months' Vehicle Excise Duty (£260.00) and new vehicle first registration fee of £55.00 (correct at time of publication). Excludes fuel and insurance.

All Vivaro models include BlueInjection. Vehicles with BlueInjection technology will need regular AdBlue® top-ups also between servicing requirements. An indicator integrated into the on-board computer will warn you when you need to top up. More information under www.vauxhall.co.uk/blueinjection. In accordance with regulations R (EC) No. 715/2007 and R (EC) No. 692/2008 (in the versions respectively applicable). Gross plated weights (including axle weights) quoted on the vehicle plate are to UK plated weight specification and must never be exceeded. Unbraked towing weight 750kg – all models. *Minimum Mass for standard vehicles include coolant, oil and 90% full fuel tank. They will vary according to the vehicle specification (including trim, options and accessories) with a corresponding variation in payload. RP)20

NEW VIVARO PANEL VAN PRICES/WEIGHTS

					Plated w	eights (kg)				
	Pack Code	Minimum Mass (kg)*	Maximum indicative payload (kg)*	Gross Vehicle Weights (GVW) (kg)	Front axle	Rear axle	Towing weights (kg) Braked	Plated Gross Combination Weights (GCW) (kg)	Price (£) exc. VAT	On-the-road RR (£) exc. VAT
L1 ELITE PANEL VAN EURO 6D TEMP (6.2)										
2700 1.5 (120PS) Turbo D S/S	8E05 iNLA	1581	1079	2660	1500	1500	1800	4460	27,025.00	27,923.33
3100 2.0 (120PS) Turbo D S/S	8E05 MKPG	1642	1458	3100	1500	1800	2500	5000	27,525.00	28,423.33
3100 2.0 (150PS) Turbo D S/S	8E05 MLPG	1642	1458	3100	1500	1800	2500	5000	28,625.00	29,523.33
3100 2.0 (180PS) Turbo D S/S automatic	8E05 MG8E	1682	1418	3100	1500	1800	2500	4900	31,025.00	31,923.33
L2 EDITION PANEL VAN EURO 6D TEMP (6.2)										
2900 1.5 (100PS) Turbo D S/S	8C05 i1LD	1770	1060	2830	1500	1800	1400	4230	23,575.00	24,473.33
3100 2.0 (120PS) Turbo D S/S	8C05 MKPF	1685	1415	3100	1500	1800	2500	5000	24,775.00	25,673.33
L2 DYNAMIC PANEL VAN EURO 6D TEMP (6.2	2)									
2900 1.5 (100PS) Turbo D S/S	8D05 i1LO	1770	1060	2830	1500	1800	1400	4230	24,665.00	25,563.33
3100 2.0 (120PS) Turbo D S/S	8D05 MKPN	1685	1415	3100	1500	1800	2500	5000	25,865.00	26,763.33
L2 SPORTIVE PANEL VAN EURO 6D TEMP (6.	2)									
2900 1.5 (100PS) Turbo D S/S	8D05 i1LF	1770	1060	2830	1500	1800	1400	4230	25,825.00	26,723.33
3100 2.0 (120PS) Turbo D S/S	8D05 MKPF	1685	1415	3100	1500	1800	2500	5000	27,025.00	27,923.33
3100 2.0 (150PS) Turbo D S/S	8D05 MLPF	1685	1415	3100	1500	1800	2500	5000	28,125.00	29,023.33
L2 ELITE PANEL VAN EURO 6D TEMP (6.2)										
3100 2.0 (120PS) Turbo D S/S	8E05 MKPF	1685	1415	3100	1500	1800	2500	5000	28,425.00	29,323.33

S/S = Start/Stop.

Please note: On-the-road recommended retail prices (RRP) include number plates and delivery to Retailer of £583.33 exc. VAT (£700.00 inc. VAT), 12 months' Vehicle Excise Duty (£260.00) and new vehicle first registration fee of £55.00 (correct at time of publication). Excludes fuel and insurance.

All Vivaro models include BlueInjection. Vehicles with BlueInjection technology will need regular AdBlue[®] top-ups also between servicing requirements. An indicator integrated into the on-board computer will warn you when you need to top up. More information under www.vauxhall.co.uk/blueinjection. In accordance with regulations R (EC) No. 715/2007 and R (EC) No. 692/2008 (in the versions respectively applicable). Gross plated weights (including axle weights) quoted on the vehicle plate are to UK plated weight specification and must never be exceeded. Unbraked towing weight 750kg – all models. *Minimum Mass for standard vehicles include coolant, oil and 90% full fuel tank. They will vary according to the vehicle specification (including trim, options and accessories) with a corresponding variation in payload. RP

NEW VIVARO DOUBLECAB PRICES/WEIGHTS

					Plated w	eights (kg)				
	Pack Code	Minimum Mass (kg)*	Maximum indicative payload (kg)*	Gross Vehicle Weights (GVW) (kg)	Front axle	Rear axle	Towing weights (kg) Braked	Plated Gross Combination Weights (GCW) (kg)		On-the-road RR (£) exc. VAT
L1 EDITION DOUBLECAB EURO 6D TEMP (6.2	2)									
3100 2.0 (120PS) Turbo D S/S	8CF5 MKPG	1752	1308	3060	1500	1800	2500	5000	26,405.00	27,303.33
L1 SPORTIVE DOUBLECAB EURO 6D TEMP (6.2)									
3100 2.0 (120PS) Turbo D S/S	8DC5 MKPG	1752	1308	3060	1500	1800	2500	5000	28,125.00	29,023.33
3100 2.0 (120PS) Turbo D S/S automatic	8DC5 MH8C	1770	1330	3100	1500	1800	1800	4900	Available Q1 2020	Available Q1 202
3100 2.0 (150PS) Turbo D S/S	8DC5 MLPG	1752	1308	3060	1500	1800	2500	5000	29,225.00	30,123.33
L1 ELITE DOUBLECAB EURO 6D TEMP (6.2)										
3100 2.0 (120PS) Turbo D S/S	8EC5 MKPG	1752	1308	3060	1500	1800	2500	5000	29,525.00	30,423.33
3100 2.0 (150PS) Turbo D S/S	8EC5 MLPG	1752	1308	3060	1500	1800	2500	5000	30,625.00	31,523.33
3000 2.0 (180PS) Turbo D S/S automatic	8EC5 MG8E	1765	1235	3000	1500	1800	2000	4900	33,025.00	33,923.33
L2 EDITION DOUBLECAB EURO 6D TEMP (6.)	2)									
3100 2.0 (120PS) Turbo D S/S	8CF5 MKPF	1770	1170	2940	1500	1800	2500	5000	27,305.00	28,203.33
L2 SPORTIVE DOUBLECAB EURO 6D TEMP ((6.2)									
3100 2.0 (120PS) Turbo D S/S	8DC5 MKPF	1770	1170	2940	1500	1800	2500	5000	29,025.00	29,923.33
L2 ELITE DOUBLECAB EURO 6D TEMP (6.2)										
3100 2.0 (120PS) Turbo D S/S	8EC5 MKPF	1770	1170	2940	1500	1800	2500	5000	30,425.00	31,323.33

S/S = Start/Stop.

Please note: On-the-road recommended retail prices (RRP) include number plates and delivery to Retailer of £583.33 exc. VAT (£700.00 inc. VAT), 12 months' Vehicle Excise Duty (£260.00) and new vehicle first registration fee of £55.00 (correct at time of publication). Excludes fuel and insurance.

All Vivaro models include BlueInjection. Vehicles with BlueInjection technology will need regular AdBlue[®] top-ups also between servicing requirements. An indicator integrated into the on-board computer will warn you when you need to top up. More information under www.vauxhall.co.uk/blueinjection. In accordance with regulations R (EC) No. 715/2007 and R (EC) No. 692/2008 (in the versions respectively applicable). Gross plated weights (including axle weights) quoted on the vehicle plate are to UK plated weight specification and must never be exceeded. Unbraked towing weight 750kg – all models. *Minimum Mass for standard vehicles include coolant, oil and 90% full fuel tank. They will vary according to the vehicle specification (including trim, options and accessories) with a corresponding variation in payload.

RP 020

NEW VIVARO PLATFORM CAB PRICES/WEIGHTS

		Provisional*				Plated weights (kg)				
	Pack Code	Minimum Mass (kg)**	Maximum indicative payload (kg)*	Gross Vehicle Weights (GVW) (kg)	Front axle	Rear axle	Towing weights (kg) Braked	Plated Gross Combination Weights (GCW) (kg)	Price (£) exc. VAT	On-the-road RRF (£) exc. VAT
L1 EDITION PLATFORM CAB EURO 6D TEMP	P (6.2)									
3100 2.0 (120PS) Turbo D S/S	8C03 MKPG	1483	1617	3100	1500	1800	N/A	3100	22,980.00	23,878.33

*All Minimum Mass and Payload measurements are provisional and subject to change.

S/S = Start/Stop.

Please note: On-the-road recommended retail prices (RRP) include number plates and delivery to Retailer of £583.33 exc. VAT (£700.00 inc. VAT), 12 months' Vehicle Excise Duty (£260.00) and new vehicle first registration fee of £55.00 (correct at time of publication). Excludes fuel and insurance.

All Vivaro models include BlueInjection. Vehicles with BlueInjection technology will need regular AdBlue[®] top-ups also between servicing requirements. An indicator integrated into the on-board computer will warn you when you need to top up. More information under www.vauxhall.co.uk/blueinjection. In accordance with regulations R (EC) No. 715/2007 and R (EC) No. 692/2008 (in the versions respectively applicable). Gross plated weights (including axle weights) quoted on the vehicle plate are to UK plated weight specification and must never be exceeded.

** Minimum Mass for standard vehicles include coolant, oil and 90% full fuel tank. They will vary according to the vehicle specification (including trim, options and accessories) with a corresponding variation in payload.

RP

	NEDC F	uel economy mpg (litres	s/100km)#		WLTP Fuel economy mpg (litres/100km)##					
					Combined	Combined	CO ₂ (g/km)##		
	Urban	Extra-urban	Combined	CO₂ (g/km) [#]	Low	High	High	Low		
L1 EDITION PANEL VAN EURO 6D TEMP (6.2)	·			· · · ·						
2700 1.5 (100PS) Turbo D S/S	52.3 (5.4)	60.1 (4.7)	57.6 (4.9)	130	38.1 (7.4)	44.8 (6.3)	194	165		
2700 1.5 (120PS) Turbo D S/S	56.5 (5.0)	61.4 (4.6)	60.1 (4.7)	125	40.9 (6.9)	47.0 (6.0)	181	159		
2900 1.5 (100PS) Turbo D S/S	52.3 (5.4)	60.1 (4.7)	56.5 (5.0)	131	38.2 (7.4)	44.8 (6.3)	194	165		
3100 2.0 (120PS) Turbo D S/S	46.3 (6.1)	57.6 (4.9)	52.3 (5.4)	144	35.3 (8.0)	40.3 (7.0)	211	183		
L1 DYNAMIC PANEL VAN EURO 6D TEMP (6.2)										
2700 1.5 (100PS) Turbo D S/S	52.3 (5.4)	60.1 (4.7)	57.6 (4.9)	130	38.1 (7.4)	44.8 (6.3)	194	165		
2700 1.5 (120PS) Turbo D S/S	56.5 (5.0)	61.4 (4.6)	60.1 (4.7)	125	40.9 (6.9)	47.0 (6.0)	181	159		
2900 1.5 (100PS) Turbo D S/S	52.3 (5.4)	60.1 (4.7)	56.5 (5.0)	131	38.2 (7.4)	44.8 (6.3)	194	165		
3100 2.0 (120PS) Turbo D S/S	46.3 (6.1)	57.6 (4.9)	52.3 (5.4)	142	35.3 (8.0)	40.3 (7.0)	211	183		
L1 SPORTIVE PANEL VAN EURO 6D TEMP (6.2)										
2700 1.5 (100PS) Turbo D S/S	52.3 (5.4)	60.1 (4.7)	57.6 (4.9)	130	38.1 (7.4)	44.8 (6.3)	194	165		
2700 1.5 (120PS) Turbo D S/S	56.5 (5.0)	61.4 (4.6)	60.1 (4.7)	125	40.9 (6.9)	47.0 (6.0)	181	159		
2900 1.5 (100PS) Turbo D S/S	52.3 (5.4)	60.1 (4.7)	56.4 (5.0)	131	38.1 (7.4)	44.8 (6.3)	194	165		
3100 2.0 (120PS) Turbo D S/S automatic	46.3 (6.1)	55.3 (5.1)	52.3 (5.4)	144	34.4 (8.2)	39.8 (7.1)	215	187		
3100 2.0 (120PS) Turbo D S/S	46.3 (6.1)	57.6 (4.9)	52.3 (5.4)	142	35.3 (8.0)	40.3 (7.0)	211	183		
3100 2.0 (150PS) Turbo D S/S	48.7 (5.8)	57.6 (4.9)	54.3 (5.2)	138	36.2 (7.8)	41.5 (6.8)	206	180		

S/S = Start/Stop.

For fuel economy and CO₂ two sets of data are provided. All engines are validated to emissions standard Euro 6D Temp (6.2) which uses the newer WLTP cycle. This cycle is intended to be a closer representation to economy achieved in the real world and is included for this transparency. NEDC figures are not from the older cycle but in fact are a derived back-correlation calculation from the WLTP test data. Some systems and protocols such as the 2020 CO₂ target will use this figure, and hence it is included for this, and also to enable comparison to outgoing models.

[#]Fuel consumption and CO₂ emission data are determined using the Worldwide harmonised Light vehicles Test Procedure (WLTP), and the relevant values are translated back to allow the comparability into NEDC, according to regulations R (EC) No. 715/2007, R (EU) No. 2017/1153 and R (EU) No. 2017/1151. The values do not take into account in particular use and driving conditions, equipment or options and may vary depending on the format of tyres. For more information on official fuel consumption and CO₂ emission values, please read the guidelines at http://vanfueldata.dft.gov.uk/

^{##}Fuel consumption and CO₂ emission data are determined according to the WLTP test cycle. Full data relating to WLTP test cycles can be found at: www.vauxhall.co.uk/wltp

NEDC F	uel economy mpg (litres	s/100km)#		ŧ			
				Combined	Combined	CO ₂ (g/km)##
Urban	Extra-urban	Combined	CO₂ (g/km) [#]	Low	High	High	Low
·							
55.4 (5.1)	60.1 (4.7)	57.6 (4.9)	125	40.9 (6.9)	47.0 (6.0)	181	159
46.3 (6.1)	57.6 (4.9)	52.3 (5.4)	142	35.3 (8.0)	40.3 (7.0)	211	183
47.9 (5.9)	56.4 (5.0)	52.3 (5.4)	138	36.2 (7.8)	41.5 (6.8)	206	180
45.5 (6.2)	55.3 (5.1)	51.3 (5.5)	145	35.3 (8.0)	40.9 (6.9)	209	183
50.4 (5.6)	57.6 (4.9)	55.3 (5.1)	135	38.1 (7.4)	44.8 (6.3)	194	165
44.1 (6.4)	54.3 (5.2)	50.4 (5.6)	148	35.3 (8.0)	40.3 (7.0)	211	183
50.4 (5.6)	57.6 (4.9)	55.3 (5.1)	135	38.1 (7.4)	44.8 (6.3)	194	165
44.1 (6.4)	54.3 (5.2)	50.4 (5.6)	148	35.3 (8.0)	40.3 (7.0)	211	183
50.4 (5.6)	57.6 (4.9)	55.3 (5.1)	135	38.1 (7.4)	44.8 (6.3)	194	165
44.1 (6.4)	54.3 (5.2)	50.4 (5.6)	148	35.3 (8.0)	40.3 (7.0)	211	183
48.7 (5.8)	55.3 (5.1)	52.3 (5.4)	143	36.2 (7.8)	41.5 (6.8)	206	180
·							
44.1 (6.4)	54.3 (5.2)	50.4 (5.6)	148	35.3 (8.0)	40.3 (7.0)	211	183
	Urban 55.4 (5.1) 46.3 (6.1) 47.9 (5.9) 45.5 (6.2) 50.4 (5.6) 44.1 (6.4) 50.4 (5.6) 44.1 (6.4) 50.4 (5.6) 44.1 (6.4)	Urban Extra-urban 55.4 (5.1) 60.1 (4.7) 46.3 (6.1) 57.6 (4.9) 47.9 (5.9) 56.4 (5.0) 45.5 (6.2) 55.3 (5.1) 50.4 (5.6) 57.6 (4.9) 50.4 (5.6) 57.6 (4.9) 50.4 (5.6) 57.6 (4.9) 50.4 (5.6) 57.6 (4.9) 50.4 (5.6) 57.6 (4.9) 50.4 (5.6) 57.6 (4.9) 44.1 (6.4) 54.3 (5.2) 50.4 (5.6) 57.6 (4.9) 44.1 (6.4) 54.3 (5.2) 48.7 (5.8) 55.3 (5.1)	$\begin{array}{ c c c c c c } \hline 55.4 (5.1) & 60.1 (4.7) & 57.6 (4.9) \\ \hline 46.3 (6.1) & 57.6 (4.9) & 52.3 (5.4) \\ \hline 47.9 (5.9) & 56.4 (5.0) & 52.3 (5.4) \\ \hline 45.5 (6.2) & 55.3 (5.1) & 51.3 (5.5) \\ \hline \\ 50.4 (5.6) & 57.6 (4.9) & 55.3 (5.1) \\ \hline \\ 44.1 (6.4) & 54.3 (5.2) & 50.4 (5.6) \\ \hline \\ \hline \\ 50.4 (5.6) & 57.6 (4.9) & 55.3 (5.1) \\ \hline \\ 44.1 (6.4) & 54.3 (5.2) & 50.4 (5.6) \\ \hline \\ \\ \hline \\ 50.4 (5.6) & 57.6 (4.9) & 55.3 (5.1) \\ \hline \\ 44.1 (6.4) & 54.3 (5.2) & 50.4 (5.6) \\ \hline \\ \\ 44.1 (6.4) & 54.3 (5.2) & 50.4 (5.6) \\ \hline \\ \\ 48.7 (5.8) & 55.3 (5.1) & 52.3 (5.4) \\ \hline \end{array}$	Urban Extra-urban Combined CO2 (g/km)* 55.4 (5.1) 60.1 (4.7) 57.6 (4.9) 125 46.3 (6.1) 57.6 (4.9) 52.3 (5.4) 142 47.9 (5.9) 56.4 (5.0) 52.3 (5.4) 138 45.5 (6.2) 55.3 (5.1) 51.3 (5.5) 145 50.4 (5.6) 57.6 (4.9) 55.3 (5.1) 135 44.1 (6.4) 54.3 (5.2) 50.4 (5.6) 148 50.4 (5.6) 57.6 (4.9) 55.3 (5.1) 135 44.1 (6.4) 54.3 (5.2) 50.4 (5.6) 148 50.4 (5.6) 57.6 (4.9) 55.3 (5.1) 135 44.1 (6.4) 54.3 (5.2) 50.4 (5.6) 148 50.4 (5.6) 57.6 (4.9) 55.3 (5.1) 135 44.1 (6.4) 54.3 (5.2) 50.4 (5.6) 148 48.7 (5.8) 55.3 (5.1) 52.3 (5.4) 143	Urban Extra-urban Combined CO2 (g/km)* Combined Low 55.4 (5.1) 60.1 (4.7) 57.6 (4.9) 125 40.9 (6.9) 46.3 (6.1) 57.6 (4.9) 52.3 (5.4) 142 35.3 (8.0) 47.9 (5.9) 56.4 (5.0) 52.3 (5.4) 138 36.2 (7.8) 45.5 (6.2) 55.3 (5.1) 51.3 (5.5) 145 35.3 (8.0) 50.4 (5.6) 57.6 (4.9) 55.3 (5.1) 135 38.1 (7.4) 44.1 (6.4) 54.3 (5.2) 50.4 (5.6) 148 35.3 (8.0) 50.4 (5.6) 57.6 (4.9) 55.3 (5.1) 135 38.1 (7.4) 44.1 (6.4) 54.3 (5.2) 50.4 (5.6) 148 35.3 (8.0) 50.4 (5.6) 57.6 (4.9) 55.3 (5.1) 135 38.1 (7.4) 44.1 (6.4) 54.3 (5.2) 50.4 (5.6) 148 35.3 (8.0) 50.4 (5.6) 57.6 (4.9) 55.3 (5.1) 135 38.1 (7.4) 44.1 (6.4) 54.3 (5.2) 50.4 (5.6) 148 35.3 (8.0) 48.7 (5.8) 55.3 (5.1)	Urban Extra-urban Combined CO2 (g/km)* Combined Low Combined High 55.4 (5.1) 60.1 (4.7) 57.6 (4.9) 125 40.9 (6.9) 47.0 (6.0) 46.3 (6.1) 57.6 (4.9) 52.3 (5.4) 142 35.3 (8.0) 40.3 (7.0) 47.9 (5.9) 56.4 (5.0) 52.3 (5.4) 138 36.2 (7.8) 41.5 (6.8) 45.5 (6.2) 55.3 (5.1) 51.3 (5.5) 145 35.3 (8.0) 40.9 (6.9) 50.4 (5.6) 57.6 (4.9) 55.3 (5.1) 135 38.1 (7.4) 44.8 (6.3) 44.1 (6.4) 54.3 (5.2) 50.4 (5.6) 148 35.3 (8.0) 40.3 (7.0) 50.4 (5.6) 57.6 (4.9) 55.3 (5.1) 135 38.1 (7.4) 44.8 (6.3) 50.4 (5.6) 57.6 (4.9) 55.3 (5.1) 135 38.1 (7.4) 44.8 (6.3) 44.1 (6.4) 54.3 (5.2) 50.4 (5.6) 148 35.3 (8.0) 40.3 (7.0) 50.4 (5.6) 57.6 (4.9) 55.3 (5.1) 135 38.1 (7.4) 44.8 (6.3) 44.1 (6.4) 54.3 (5.	UrbanExtra-urbanCombined $CO_2 (g/km)^p$ $Combined$ Low $Combined$ High $Co_2 (g/km)^p$ UrbanExtra-urbanCombined $CO_2 (g/km)^p$ $Combined$ Low $Combined$ HighHigh55.4 (5.1) $60.1 (4.7)$ $57.6 (4.9)$ 125 $40.9 (6.9)$ $47.0 (6.0)$ 181 46.3 (6.1) $57.6 (4.9)$ $52.3 (5.4)$ 142 $35.3 (8.0)$ $40.3 (7.0)$ 211 47.9 (5.9) $56.4 (5.0)$ $52.3 (5.4)$ 138 $36.2 (7.8)$ $41.5 (6.8)$ 206 45.5 (6.2) $55.3 (5.1)$ $51.3 (5.5)$ 145 $35.3 (8.0)$ $40.9 (6.9)$ 209 50.4 (5.6) $57.6 (4.9)$ $55.3 (5.1)$ 135 $38.1 (7.4)$ $44.8 (6.3)$ 194 44.1 (6.4) $54.3 (5.2)$ $50.4 (5.6)$ 148 $35.3 (8.0)$ $40.3 (7.0)$ 211 50.4 (5.6) $57.6 (4.9)$ $55.3 (5.1)$ 135 $38.1 (7.4)$ $44.8 (6.3)$ 194 44.1 (6.4) $54.3 (5.2)$ $50.4 (5.6)$ 148 $35.3 (8.0)$ $40.3 (7.0)$ 211 50.4 (5.6) $57.6 (4.9)$ $55.3 (5.1)$ 135 $38.1 (7.4)$ $44.8 (6.3)$ 194 44.1 (6.4) $54.3 (5.2)$ $50.4 (5.6)$ 148 $35.3 (8.0)$ $40.3 (7.0)$ 211 44.1 (6.4) $54.3 (5.2)$ $50.4 (5.6)$ 148 $35.3 (8.0)$ $40.3 (7.0)$ 211 44.1 (6.4) $54.3 (5.2)$ $50.4 (5.6)$ 148 $35.3 (8.0)$ $40.3 (7.0)$ 211 44.1 (6.4) $54.3 (5.2)$

S/S = Start/Stop.

For fuel economy and CO₂ two sets of data are provided. All engines are validated to emissions standard Euro 6D Temp (6.2) which uses the newer WLTP cycle. This cycle is intended to be a closer representation to economy achieved in the real world and is included for this transparency. NEDC figures are not from the older cycle but in fact are a derived back-correlation calculation from the WLTP test data. Some systems and protocols such as the 2020 CO₂ target will use this figure, and hence it is included for this, and also to enable comparison to outgoing models.

[#]Fuel consumption and CO₂ emission data are determined using the Worldwide harmonised Light vehicles Test Procedure (WLTP), and the relevant values are translated back to allow the comparability into NEDC, according to regulations R (EC) No. 715/2007, R (EU) No. 2017/1153 and R (EU) No. 2017/1151. The values do not take into account in particular use and driving conditions, equipment or options and may vary depending on the format of tyres. For more information on official fuel consumption and CO₂ emission values, please read the guidelines at http://vanfueldata.dft.gov.uk/

^{##}Fuel consumption and CO₂ emission data are determined according to the WLTP test cycle. Full data relating to WLTP test cycles can be found at: www.vauxhall.co.uk/wltp

	NEDC F		WLTP Fuel economy mpg (litres/100km)##					
					Combined	Combined	CO ₂ (g/km)##
	Urban	Extra-urban	Combined	CO₂ (g/km) [#]	Low	High	High	Low
L1 EDITION DOUBLECAB EURO 6D TEMP (6.2)								
3100 2.0 (120PS) Turbo D S/S	44.1 (6.4)	55.3 (5.1)	50.4 (5.6)	148	35.3 (8.0)	40.3 (7.0)	211	183
L1 SPORTIVE DOUBLECAB EURO 6D TEMP (6.2)								
3100 2.0 (120PS) Turbo D S/S	44.1 (6.4)	55.3 (5.1)	50.4 (5.6)	148	35.3 (8.0)	40.3 (7.0)	211	183
3100 2.0 (120PS) Turbo D S/S automatic	46.3 (6.1)	55.3 (5.1)	52.3 (5.4)	144	34.4 (8.2)	39.8 (7.1)	215	187
3100 2.0 (150PS) Turbo D S/S	48.7 (5.8)	55.3 (5.1)	52.3 (5.4)	142	36.2 (7.8)	41.5 (6.8)	206	180
L1 ELITE DOUBLECAB EURO 6D TEMP (6.2)								
3100 2.0 (120PS) Turbo D S/S	44.1 (6.4)	55.3 (5.1)	50.4 (5.6)	148	35.3 (8.0)	40.3 (7.0)	211	183
3100 2.0 (150PS) Turbo D S/S	45.6 (6.2)	54.3 (5.2)	51.3 (5.5)	142	36.2 (7.8)	41.5 (6.8)	206	180
3000 2.0 (180PS) Turbo D S/S automatic	45.6 (6.2)	55.3 (5.1)	51.3 (5.5)	145	35.3 (8.0)	40.9 (6.9)	209	183
L2 EDITION DOUBLECAB EURO 6D TEMP (6.2)								
3100 2.0 (120PS) Turbo D S/S	44.1 (6.4)	54.3 (5.2)	50.4 (5.6)	148	35.3 (8.0)	40.3 (7.0)	211	183
L2 SPORTIVE DOUBLECAB EURO 6D TEMP (6.2)	·							
3100 2.0 (120PS) Turbo D S/S	44.1 (6.4)	54.3 (5.2)	50.4 (5.6)	148	35.3 (8.0)	40.3 (7.0)	211	183
L2 ELITE DOUBLECAB EURO 6D TEMP (6.2)								
3100 2.0 (120PS) Turbo D S/S	44.1 (6.4)	54.3 (5.2)	50.4 (5.6)	148	35.3 (8.0)	40.3 (7.0)	211	183

S/S = Start/Stop.

For fuel economy and CO₂ two sets of data are provided. All engines are validated to emissions standard Euro 6D Temp (6.2) which uses the newer WLTP cycle. This cycle is intended to be a closer representation to economy achieved in the real world and is included for this transparency. NEDC figures are not from the older cycle but in fact are a derived back-correlation calculation from the WLTP test data. Some systems and protocols such as the 2020 CO₂ target will use this figure, and hence it is included for this, and also to enable comparison to outgoing models.

[#]Fuel consumption and CO₂ emission data are determined using the Worldwide harmonised Light vehicles Test Procedure (WLTP), and the relevant values are translated back to allow the comparability into NEDC, according to regulations R (EC) No. 715/2007, R (EU) No. 2017/1153 and R (EU) No. 2017/1151. The values do not take into account in particular use and driving conditions, equipment or options and may vary depending on the format of tyres. For more information on official fuel consumption and CO₂ emission values, please read the guidelines at http://vanfueldata.dft.gov.uk/

^{##}Fuel consumption and CO₂ emission data are determined according to the WLTP test cycle. Full data relating to WLTP test cycles can be found at: www.vauxhall.co.uk/wltp

		uel economy mpg (litres	s/ 100km) #					
		Urban Extra-urban			Combined	Combined	CO₂ (g/km)##	
	Urban			CO₂ (g/km) [#]	Low	High	High	Low
L1 EDITION PLATFORM CAB EURO 6D TEMP (6.2)								
3100 2.0 (120PS) Turbo D S/S	tbc	tbc	tbc	142-152	35.3 (8.0)	40.3 (7.0)	211	183

S/S = Start/Stop.

For fuel economy and CO₂ two sets of data are provided. All engines are validated to emissions standard Euro 6D Temp (6.2) which uses the newer WLTP cycle. This cycle is intended to be a closer representation to economy achieved in the real world and is included for this transparency. *Fuel consumption and CO2 emission data are determined using the Worldwide harmonised Light vehicles Test Procedure (WLTP), and the relevant values are translated back to allow the comparability into NEDC, according to regulations R (EC) No. 715/2007,

NEDC figures are not from the older cycle but in fact are a derived back-correlation calculation from the WLTP test data. Some systems and protocols such as the 2020 CO₂ target will use this figure, and hence it is included for this, and also to enable comparison to outgoing models. R (EU) No. 2017/1153 and R (EU) No. 2017/1151. The values do not take into account in particular use and driving conditions, equipment or options and may vary depending on the format of tyres. For more information on official fuel consumption and CO₂ emission values, please read the guidelines at http://vanfueldata.dft.gov.uk/

^{##}Fuel consumption and CO₂ emission data are determined according to the WLTP test cycle. Full data relating to WLTP test cycles can be found at: www.vauxhall.co.uk/wltp *Provisional data.

SAFETY

Driver Safety Pack

- Semi-adaptive cruise control
- Forward collision alert with automatic emergency braking and pedestrian detection
- 3.5-inch colour information display
- Head-up display (Elite models only)
- On Sportive, if ordered in combination with Multimedia Navi Pro, will also include head-up display

Airbag

Driver and front passengers' airbag:

• Front passengers' airbag with deactivation switch

Driver and front passengers' curtain and side-impact airbags, front passenger's airbag with deactivat
 Standard on Doublecab models. Not available on Platform Cab models.

Stability

Electronic Stability Programme-plus (ESP-plus) with traction control – Works in conjunction with the systems to keep the vehicle stable in many different situations. ESP monitors a variety of inputs to de traction, it can then immediately respond by varying the brake pressure between up to three wheels a correct the loss of traction and improve stability.

Tyre pressure

• Tyre pressure monitoring system – Not available when the Worksite Pack option is specified.

Braking

Four-channel Anti-lock Braking System (ABS) – Prevents the vehicle's wheels from locking up under he brake pressure at the appropriate wheel, ensuring that you can maintain control of the steering. Emergency brake assist – When emergency braking is detected the vehicle automatically applies the Electronic brakeforce distribution – Automatically apportions the optimum braking force to each whee Hill start assist – Briefly maintains rear brake pressure to stop the vehicle rolling back on an incline.

	Option code	Edition	Dynamic	Sportive	Elite	Price (£) exc. VAT	Price (£ inc. VA
	B26		0	0	0	990.00	1,188.00
		•	•	•	•		
ation switch	AYO	0	0	0	0	150.00	180.00
e vehicle's electronic braking and engine letermine when the vehicle starts to lose and adjust the engine output to help		•	•	•	•		
	OLO	0	0	0	0	50.00	60.00
heavy braking by momentarily reducing e maximum possible braking assistance. eel.			•	•	•		



SAFETY CONTINUED

Bulkhead

- Full-height steel bulkhead without window Standard on Panel Van.
- Full-height ABS plastic bulkhead with window Doublecab only.
- Folding bulkhead with integrated steel-framed mesh Doublecab only.
- Full-height steel bulkhead with window Panel Van.

FlexCargo load-through bulkhead – Panel Van only

• Dual front passengers' seat • Load-through bulkhead

SECURITY

Features

• Electronic engine deadlock immobiliser • Steering column lock • Lockable fuel filler cap • Anti-theft

Remote control door locking (features depending on body type)

• Remote control door locking • Two keys with integral remote • Door deadlocks • Selective door locki

Keyless open and start

• Keyless open and start

Security alarm system

• System monitors doors, tailgate, bonnet and the passenger compartment

	Option code	Edition	Dynamic	Sportive	Elite	Price (£) exc. VAT	Price (£ inc. VA
		•	•				
	AX9	0	0	0	0	150.00	180.00
	ATM	0		•	•	425.00	510.00
	1	1	1		1	1	
t spare wheel cradle		•	•	•	•		
king		•	•	•	•		
	ATH		0	0	0	200.00	240.00
	PS6	0	•	•	•	170.00	204.00



DRIVER ASSISTANCE

Visibility Pack

• Laminated acoustic windscreen • Rain-sensitive windscreen wipers • Automatic lighting control

Driver Assistance Pack

• Lane keep assist with lane departure warning • Speed sign recognition with intelligent speed adapt

• Driver drowsiness system • White text Instrument panel

Multi-function trip computer

• Trip odometer • Vehicle range based on remaining fuel • Average speed • Average fuel economy • In

Parking assistance

• Rear parking distance sensors

• Front and rear parking distance sensors • Side blind spot alert • Front fog lights • Electrically folding

• Rear-view camera – requires UD7 on Edition models.

• Panoramic rear-view camera – requires UD5 on Dynamic/Sportive models.

Cruise control, speed limiter

Instrumentation

• Speedometer • Rev counter • Fuel gauge with low fuel warning light • Fuel economy gauge • Coolan

	Option code	Edition	Dynamic	Sportive	Elite	Price (£) exc. VAT	Price (£ inc. VA
	Y74	0	•	•	•	200.00	240.00
otation • High beam assist	E9A				•		
Instantaneous fuel economy • Driving time			•	•			
	UD7	0	•	•		200.00	240.00
g door mirrors	UD5	0	0	0		400.00	480.00
	UVC	0				530.00	636.00
	UL3		0	0	0	700.00	840.00
	K34						
ant temperature warning light		•	•	•	•		



0

0

0

0

DRIVER ASSISTANCE CONTINUED

IntelliGrip Pack

For those drivers who regularly take their vehicle off road, this pack helps the driver cope with whatever traction control is designed to increase grip in difficult conditions without the additional weight of a lt's an innovative grip control system that provides improved traction on certain terrain and condition torque distribution and limited wheel spin, managed through the electronic stability programme.

IntelliGrip: A choice of five selectable modes to suit the driving conditions: ESP on, ESP off, snow, m
 Only available when 17-inch wheels are specified for Edition/Dynamic/Sportive models.

Worksite Pack

• Underride protection • Increased ground clearance (+25mm)

- Not available on 2700 models or 1.5 (120PS) Turbo D models.

COMFORT


Comfort

• Reach and rake-adjustable steering wheel • Facia-mounted gear lever • Floor-mounted handbrake lever

• Inertia-reel lap and diagonal seatbelts • Height-adjustable outer front seatbelts • Cab headliner - Ex

	Option code	Edition	Dynamic	Sportive	Elite	Price (£) exc. VAT	Price (£ inc. VA
ever conditions they encounter. IntelliGrip a conventional four-wheel drive system. ons through a combination of optimised mud, sand	H4H	0	Ο	Ο	Ο	660.00	792.00
	HMG	0	0	0		375.00	450.00

lever xcludes Doublecab Edition models.	•	•	•	•	



SEATING

Driver's seat

• Height • Reach • Backrest recline • Lumbar adjustment • Driver's seat armrest • Padded head restra

Dual front passengers' seat with underseat storage

• Fixed position bench seat and backrest • Height-adjustable front padded head restraints

Single front passenger's seat

- Reach
 Backrest recline
 Padded head restraint
- Includes 4-way adjustable driver's seat in lieu of 6-way adjustable.

• Reach • Backrest recline • Padded head restraint • Folding backrest • Passenger's seat armrest

Seat trim

- Curitiba Tritone Grey cloth inert with Carla black vinyl side bolsters Panel Van.
- Carla black vinyl Doublecab.
- Curitiba Tritone Grey cloth Doublecab.

REAR SEATING – DOUBLECAB

Doublecab second-row seating

- Three-individually contoured rear seats Not equipped with ISOFIX child seat mountings. Inertia-re
- Folding seat/upper mesh bulkhead Padded head restraints
- Three-individually contoured rear seats Not equipped with ISOFIX child seat mountings. Inertia-re
- Underseat storage 12-volt accessory socket Padded head restraints

code Edition code Edition code Edition code Edition		e (£ VA	
raint			
AE1 N/C No	No-cost option		
AQR N/C N/C N/C N/C N/C	-cost optic	on	
-reel lap and diagonal seatbelts			

reel lap and diagonal seatbelts				
reel lap and diagonal seatbelts		•	•	



CABIN STORAGE

Facia storage

- Upper glovebox Open lower glovebox with 12v socket and aux-in facility Lower shelf A4 storage
- Open storage compartments in facia Two drinks holders on top of facia Storage pocket in front of

Front door pockets

• Three separate compartments in each door

INFOTAINMENT

Radio BT

Onboard features:

• AM/FM stereo radio • DAB Digital radio • RDS with Traffic Programme • 20 watts per channel outpu

Media connections:

• USB connection with iPod control • Bluetooth® A2DP audio streaming (Advanced Audio Distribution

Mobile phone portal:

• Bluetooth[®] connectivity • Handsfree calls via steering wheel controls • Vehicle microphone

Multimedia

Onboard features:

- •7-inch colour touchscreen AM/FM stereo radio with 25 Station presets DAB Digital radio RDS w
- 20 watts per channel output Four speakers (eight on Doublecab models)

Media connections:

• USB connection with iPod control • Bluetooth® A2DP audio streaming (Advanced Audio Distribution

Mobile phone portal:

- Bluetooth[®] connectivity Handsfree calls via steering wheel controls Vehicle microphone
- Phone book access Contacts/last calls/missed calls etc. are mirrored on the display and are easily n
 (features dependent on mobile phone).
- Bluetooth[®] connectivity Handsfree calls via steering wheel controls Vehicle microphone

Smartphone interface:

- Apple CarPlay[™]
- Android Auto[™] Smartphone projection that allows operations via voice command, touchscreen and

• = Standard equipment. O = Optional at extra cost.

	Option code	Edition	Dynamic	Sportive	Elite	Price (£) exc. VAT	Price (£ inc. VA
e compartment on top of facia of gear lever		•		•	•		
		•		•	•		
				1		1	
out • Four speakers (eight on Doublecab models) on Profile)		•					
with Traffic Programme on Profile)	i05	0		•		400.00	480.00
navigated using the touchscreen nd buttons to control apps and music playback.							



INFOTAINMENT CONTINUED

Multimedia Navi Pro

Onboard features:

- •7-inch colour touchscreen AM/FM stereo radio with 15 Station presets DAB Digital radio RDS wi
- 20 watts per channel output Four speakers (eight on Doublecab models)

Navigation features:

- Satellite navigation system 3D street level mapping European coverage Structured or one-box
- Points-of-interest search Eco routing Map updates via USB

Wi-fi enabled connected navigation features:

- Three years subscription to TomTom Live* On-line navigation services provided by TomTom® include
- Local weather information Nearby fuel station display Local address search and contact info for p

Media connections:

USB connection with iPod control
 Bluetooth[®] A2DP audio streaming (Advanced Audio Distribution)

Mobile phone portal:

- Bluetooth[®] connectivity Handsfree calls via steering wheel controls Vehicle microphone
- Phone book access Contacts/last calls/missed calls etc. are mirrored on the display and are easily n (features dependent on mobile phone).

Smartphone interface:

- Apple CarPlay[™]
- Android Auto[™] Smartphone projection that allows operations via voice command, touchscreen an

Additional features

• Steering column mounted audio controls • Flexible roof-mounted aerial

Vauxhall Connect

*Additional terms and conditions apply to connected services, including customer acceptance of location sharing prior to activation.

• = Standard equipment. O = Optional at extra cost.

	Option code	Edition	Dynamic	Sportive	Elite	Price (£) exc. VAT	Price (£) inc. VAT
with Traffic Programme x destination entry de: • TomTom [®] live traffic updates points of interest on Profile) r navigated using the touchscreen	i06		Ο	Ο		200.00	240.00
nd buttons to control apps and music playback.							
			•	•	•		
		•	•	•			



HEATING AND VENTILATION

Air conditioning

• Air recirculation facility • Pollen filter • Illuminated controls • Chilled glovebox facility

Electronic climate control

- LCD temperature display Automatic air direction and fan speed with manual override
- Illuminated controls
 Pollen filter
 Chilled glovebox facility

LOAD ACCESS

Side access – Panel Van only

Nearside and offside side-access door:

Nearside sliding side-access door
 Offside sliding side-access door
 Unglazed

Nearside and offside access

Nearside and offside side-access door with fixed windows – Standard on Doublecab: • Fixed window to nearside side-access door • Fixed window to offside side-access door

Nearside and offside side-access door with sliding windows - Doublecab only:
Sliding window to nearside side-access door
Sliding window to offside side-access door

Handsfree electrically operated sliding side-access doors – Panel Van only.

• Keyless open and start • Auto anti-dazzle rear-view mirror

Rear access

Rear solid doors:Twin rear doors • 90°/180° opening

Rear glazed doors:

• Glazed rear doors • 90°/180° opening • Heated rear windows with wash/wipe facility

Tailgate:

• Glazed tailgate • Heated rear windows with wash/wipe facility

Option code	Edition	Dynamic	Sportive	Elite	Price (£) exc. VAT	Price (£ inc. VA
C60	0	•	•	•	800.00	960.00
CJ2		0	0	0	500.00	600.00
		1		1		
	•	•	•	•		
8P9	0	0	0	0	100.00	120.00
5B0	0				650.00	780.00
DFO		0	0	0	1,125.00	1,350.00
	•	•	•	•		
J1X	0	0	0	0	200.00	240.00
J1U	0	0	0	0	200.00	240.00

LOAD RESTRAINT

Load anchorage

• Fixed floor-mounted load restraint lashing eyes – Six on L1 and 8 on L2 models.

Load lining

• 9mm untreated wooden load floor - Panel Van only. Not available when tailgate option(s) are specifie

• 9mm coated anti-slip wooden load floor with aluminium rails – Not available on Edition Doublecab m

EXTERIOR LIGHTING

Standard lighting

- Lights-on audible warning Reversing lights Hazard warning lights Rear fog lights High-level br
- Side-repeat indicators Daytime running lights LED on Sportive/Elite models.

Front fog lights

EXTERIOR CONVENIENCE/STYLING

Appearance Pack

• Body-colour front bumper • Body-colour rear bumper (L1 models only) • Body-colour mirror housing

• Body-colour side-protection mouldings • Chrome-effect front grille • LED daytime running lights

Windows

• Electrically operated front windows with one-touch up/down facility

Door mirrors

• Foldable electrically adjustable/heated door mirrors

	Option code	Edition	Dynamic	Sportive	Elite	Price (£) exc. VAT	Price (£ inc. VA
			•		•		
ied.	CRJ	0	0	0	0	180.00	216.00
models or when tailgate option(s) are specified.	CR1	0	0	0	0	225.00	270.00
	-	-	-		-	-	
brake light		•	•	•	•		
		1	1		1		
ngs and door handles							
		•	•	•	•		
		•	•	•	•		
	1	l	l	I	l	<u> </u>	



MECHANIC	AL	Option code	Edition	Dynamic	Sportive	Elite	Price (£) exc. VAT	Price (£) inc. VAT
Transmission Six-speed manual gearbox : • Front-wheel drive • Transv			•	•	•	•		
Eight-speed automatic tran	nsmission							
• Front-wheel drive • Transv	verse engine/gearbox							
Replacing the traditional lev	ver, the automatic transmission selection-mode dial/drive wheel is an innovation solution that is both elegant and intuitive							
 Park, for when the vehicle i Drive, for automatic forwar Neutral, for when the vehice Reverse, for automatic bac For an extra experience of d level of control that is highly To go up a gear, the driver To go down a gear, the driver 	cle is stationary, wheels are free							
Steering								
 Hydraulic power-assisted r 	rack and pinion system • Energy absorbing steering column							
Turning circles	Kerb-to-kerb							
L1/L2	12.4m (40.7ft.)							
Brakes								
Front ventilated disc brakes 304mm x 28mm 	5:				•			
Rear disc brakes: • 290mm x 12mm								
Fuel tank								
• 70 litres (15.4 gallons) capa	acity							



MECHANICAL CONTINUED

AdBlue[®] tank


• 22.5 litres (4.95 gallons) capacity

CANbus interface




Tow bar

- Heavy duty removable towing hook with tool (ball and hook)
- Provison for tow bar Towing connector



Tow bar

- Removable monoblock towing ball with tool (ball)
- Provison for tow bar Towing connector



Tow bar

- Removable monoblock towing ball without tool
- Provison for tow bar Towing connector

Option code	Edition	Dynamic	Sportive	Elite	Price (£) exc. VAT	Price (£ inc. VA
	•	•	•	•		
WRF	0	0	0	0	90.00	108.00
8PI	Ο	Ο	Ο	0	400.00	480.00
V76	Ο	Ο	Ο	Ο	300.00	360.00
VQ9	Ο	Ο	Ο	0	400.00	480.00




NEW VIVARO EXTERIOR COLOURS




The colours reproduced may vary slightly from the actual paint colour. As a result they should be used as a guide only. Your Vauxhall Retailer has a comprehensive display of our paint samples.

• = Standard equipment. \bigcirc = Optional at extra cost. N/C = No-cost option.

		Edition	Dynamic	Sportive	Elite	Price (£) exc. VAT	Price (£ inc. VA
		•	•	•	•		
		0	0			200.00	240.00
<mark>_G4i</mark>	Quartz Grey metallic (G4i)						
<mark>GoX</mark>	Amber Red metallic (GoX)	0	0	N/C	N/C	460.00	552.00
<mark>ck_G7o</mark>	Diamond Black metallic (G7o)						



NEW VIVARO SPECIAL COLOURS



Additional lead-time for special paint will be confirmed at order placement (event 25). Consult Retailer for details.

The colours reproduced may vary slightly from the actual paint colour. As a result they should be used as a guide only. Your Vauxhall Retailer has a comprehensive display of our paint samples.

O = **O**ptional at extra cost.

		Edition	Dynamic	Sportive	Elite	Price (£) exc. VAT	Price (£) inc. VAT
w(RAL1004)_51A	Golden Yellow (5IA)						
<mark>rey_5JJ</mark>	Aluminium Grey (5JJ)						
_51F	Lagoon Blue (5IF)	0	Ο			800.00	960.00
<mark>_51Y</mark>	Imperial Blue (5IY)						
<mark>_51G</mark>	Angers Blue (5IG)						
<mark>3000)_51Q</mark>	Fire Red (5IQ)						



NEW VIVARO WHEELS AND TYRES

Full-size spare wheel

All-season tyres

• 215/65 R 17 – Only available when 17-inch wheels are specified.

Tyre inflation kit in lieu of spare wheel



• 215/65 R 16 tyres



16-inch steel wheels with full-diameter wheel trims

• 215/65 R 16 tyres



17-inch silver alloy wheels

• 215/60 R 17 tyres

Locking wheel bolts

Option code	Edition	Dynamic	Sportive	Elite	Price (£) exc. VAT	Price (£ inc. VA
Q40	0	0	0	0	200.00	240.00
KTi	N/C	N/C	N/C	N/C	No-cos	t option
	•					
RVF		0	0	•	400.00	480.00



NEW VIVARO WHEELS AND TYRES



17-inch diamond-cut alloy wheels

- 215/60 R 17 tyres
- Locking wheel bolts



17-inch steel wheels with centre cap

• 215/60 R 17 tyres



- 17-inch steel wheels with full-diameter wheel trims
- 215/60 R 17 tyres

Option code	Edition	Dynamic	Sportive	Elite	Price (£) exc. VAT	Price (£ inc. VA
WQX				0	100.00	120.00
RS9	Ο				120.00	144.00
RVE		Ο	0		200.00	240.00



NEW VIVARO DIESEL ENGINES

Engine	1.5 (100PS) Turbo D Start/Stop BlueInjection	1.5 (120PS) Turbo D Start/Stop BlueInjection	2.0 (120PS) Turbo D Start/Stop BlueInjection
Capacity	1499cc	1499cc	1997cc
Maximum power	100PS (75kW) @ 3500rpm	120PS (88kW) @ 3500rpm	120PS (88kW) @ 3500rpm
Maximum torque	270Nm (184 lb.ft.) @ 1600rpm	300Nm (221 lb.ft.) @ 1750rpm	340Nm (251 lb.ft.) @ 2000rpm
Configuration	4 cylinders, 4 valves per cylinder, double overhead camshafts	4 cylinders, 4 valves per cylinder, double overhead camshafts	4 cylinders, 4 valves per cylinder, double overhead camshafts
Emission compliance	Euro 6D TEMP (6.2)	Euro 6D TEMP (6.2)	Euro 6D TEMP (6.2)
Service interval	25,000 miles or 2 years (whichever occurs sooner)	25,000 miles or 2 years (whichever occurs sooner)	30,000 miles or 2 years (whichever occurs sooner)

Engine	2.0 (150PS) Turbo D Start/Stop BlueInjection	2.0 (180PS) Turbo D Start/Stop BlueInjection
Capacity	1997cc	1997cc
Maximum power	150PS (110kW) @ 3500rpm	180PS (130kW) @ 3500rpm
Maximum torque	370Nm (273 lb.ft.) @ 2000rpm	400Nm (295 lb.ft.) @ 2000rpm
Configuration	4 cylinders, 4 valves per cylinder, double overhead camshafts	4 cylinders, 4 valves per cylinder, double overhead camshafts
Emission compliance	Euro 6D TEMP (6.2)	Euro 6D TEMP (6.2)
Service interval	30,000 miles or 2 years (whichever occurs sooner)	30,000 miles or 2 years (whichever occurs sooner)

NEW VIVARO DIMENSIONS

Loadspace Dimensions	L1	L2	Loadspace Volumes cu.m (cu.ft.)	L1	L2
Maximum length at load floor – Panel Van	2512 (98.9)	2862 (112.7)	Panel Van	5.3 (187.2)	6.1 (215.4)
Mid-height load length – Panel Van	2185 (86.0)	2535 (99.8)	Panel Van with load-through facility	5.8 (204.8)	6.6 (233.1)
Maximum length with load-through facility maximum length to front footwell – Panel Van	3674 (144.6)	4024 (158.4)	Doublecab	3.2 (113.0)	4.0 (141.3)
Maximum length at load floor – Doublecab	2017 (79.4)	2365 (93.1)	Doublecab with folding bulkhead	4.7 (166.0)	5.5 (194.2)
	· · ·		Exterior dimensions		
Mid-height load length behind rear seats – Doublecab	1352 (53.3)	1700 (66.9)	Overall length	4959 (129.0)	5309 (209.0)
Maximum length at load floor – Doublecab with folding bulkhead (bench seat down)	2018 (79.5)	2367 (93.2)	Width – including door mirrors	2204 (86.8)	2204 (86.8)
Maximum length at load floor – Doublecab with folding	2020 (70.0)		Width – excluding door mirrors	1920 (75.6)	1920 (75.6)
bulkhead (bench seat folded up)	2029 (79.9)	2376 (93.5)	Height – standard payload	1905 (75.0)	_
Maximum width	1636 (64.4)	1636 (64.4)	Height – increased payload	1940 (76.4)	1935 (76.2)
Width between wheel arches	1258 (49.5)	1258 (49.5)	Height – Platform Cab	1930 (76.0)	_
Maximum height	1397 (55.0)	1397 (55.0)	Wheelbase	3275 (129.0)	3275 (129.0)
Loadspace Access millimetres (inches)			Front overhang	881 (34.7)	881 (34.7)
Side door aperture height	1241 (48.8)	1241 (48.8)	Rear overhang	803 (31.6)	1153 (45.4)
Side door aperture width	935 (36.8)	935 (36.8)	Ground clearance	150 (5.9)	150 (5.9)
Rear door aperture height	1220 (48.0)	1220 (48.0)			
Rear door aperture width	1282 (50.5)	1282 (50.5)			
Loading height – Maximum	613 (24.1)	633 (24.9)			
Loading height – Minimum	544 (21.4)	600 (23.6)			

NEW MOVANO RANGE HIGHLIGHTS



EDITION PANEL VAN

Standard features include:

Infotainment:

- AM/FM/DAB digital radio CD/MP3 Player
- Bluetooth[®] connectivity
- USB audio connection with iPod control
- Two 15-watt speakers
- RDS with Traffic Programme

Safety/security:

- Driver's airbag
- Height-adjustable outer front seatbelts
- Nearside blind spot/junction mirror (in front passenger sunvisor)
- Wide-angle mirror on driver's side
- Electronic stability programme with traction control
- Side wind assist
- Anti-lock braking system
- Full-height steel bulkhead
- Electronic engine deadlock immobiliser
- Remote control central door deadlocking with selective door locking
- Automatic lighting control with tunnel detection
- Internal lockable cargo doors
- Under-floor spare wheel storage Wind down only when rear doors opened

Interior convenience/styling:

- Height-adjustable steering wheel
- Three-way adjustable driver's seat with armest
- Dual front passengers' bench seat
- 12-volt accessory socket
- Overhead storage shelf and 11L lidded glovebox
- Floor-mounted, load-securing eyes

Exterior convenience/styling:

- Electrically operated front windows
- Foldable electrically adjustable/ heated mirrors
- Easy access nearside sliding side-access door
- Unglazed rear doors

Mechanical:

- 80-litre fuel tank
- 26-litre AdBlue tank
- 95Ah maintenance-free battery (105Ah on Tecshift models)
- 185A alternator



DOUBLECAB

Features over Panel Van:

- Fixed windows to standard nearside sliding side-access door and opposite body panel
- Dual front passengers' multi-function office bench seat, featuring flat-folding backrest with twin drinks holders, flat work surface, swivelling tray and underseat storage
- Four-individually contoured rear seats
- Inertia-reel lap and diagonal seatbelts
- Padded head restraints
- Full-length tray under rear seat cushion
- Full-height ABS plastic bulkhead with window



CHASSIS/CREW/ **PLATFORM CAB MODELS**

Chassis Cab, Crew Cab and Platform Cab models provide the perfect base for one of three factory-built conversions: Tipper, Dropside or Box Van. They also provide an excellent base for a wide variety of specialist body conversions.

Chassis/Crew Cab:

- Box section chassis rails
- Wide top sections with built-in mounting points
- Rear under-run bar (4500 models only)
- Crew Cab models additionally feature a four passenger rear bench seat with underseat storage

Platform Cab:

Ideal for those conversions requiring a low floor and walk-through access from the cab.



			Fuel	economy mpg (litres/10	Okm)#			
	Minimum Mass (kg)*	Maximum Payload (kg)*	Urban driving	Extra-urban driving	Combined figure	CO₂ (g/km) [#]	Price (£) exc. VAT	On-the-road RRP (£) exc. VA
L1 H1 FWD EDITION PANEL VAN EURO 6D TEMP								
2800 2.3 (135PS) Turbo D	1880	920	42.0 - 42.2 (6.7 - 6.7)	38.7 - 42.2 (7.3 - 6.7)	39.9 - 42.2 (7.1 - 6.7)	187 – 177	27,745.00	28,643.33
3300 2.3 (135PS) Turbo D	1880	1420	42.0 - 42.2 (6.7 - 6.7)	38.7 - 42.2 (7.3 - 6.7)	39.9 - 42.2 (7.1 - 6.7)	187 – 177	28,995.00	29,893.33
3500 2.3 (135PS) Turbo D	1880	1620	42.0 - 42.2 (6.7 - 6.7)	38.7 - 42.2 (7.3 - 6.7)	39.9 - 42.2 (7.1 - 6.7)	187 – 177	29,645.00	30,543.33
3500 2.3 (150PS) Turbo D Start/Stop	1880	1620	51.6 – 53.2 (5.5 – 5.3)	43.7 - 46.3 (6.5 - 6.1)	46.3 - 48.4 (6.1 - 5.8)	161 – 154	30,755.00	31,653.33
L1 H2 FWD EDITION PANEL VAN EURO 6D TEMP								
2800 2.3 (135PS) Turbo D	1902	898	42.0 - 42.2 (6.7 - 6.7)	38.7 - 42.2 (7.3 - 6.7)	39.9 - 42.2 (7.1 - 6.7)	187 – 177	28,345.00	29,243.33
3300 2.3 (135PS) Turbo D	1902	1398	42.0 - 42.2 (6.7 - 6.7)	38.7 - 42.2 (7.3 - 6.7)	39.9 – 42.2 (7.1 – 6.7)	187 – 177	29,595.00	30,493.33
3500 2.3 (135PS) Turbo D	1902	1598	42.0 - 42.2 (6.7 - 6.7)	38.7 - 42.2 (7.3 - 6.7)	39.9 – 42.2 (7.1 – 6.7)	187 – 177	30,245.00	31,143.33
3500 2.3 (150PS) Turbo D Start/Stop	1902	1598	51.6 – 53.2 (5.5 – 5.3)	43.7 - 46.0 (6.5 - 6.1)	46.3 - 48.5 (6.1 - 5.8)	161 – 154	31,355.00	32,253.33
L2 H2 FWD EDITION PANEL VAN EURO 6D TEMP								
3300 2.3 (135PS) Turbo D	1971	1329	42.0 - 42.2 (6.7 - 6.7)	38.7 - 42.2 (7.3 - 6.7)	39.9 - 42.1 (7.1 - 6.7)	187 – 177	30,950.00	31,848.33
3500 2.3 (135PS) Turbo D	1971	1529	42.0 - 42.2 (6.7 - 6.7)	38.7 - 42.2 (7.3 - 6.7)	39.9 - 42.1 (7.1 - 6.7)	187 – 177	31,600.00	32,498.33
3500 2.3 (150PS) Turbo D Start/Stop	1971	1529	51.6 – 53.2 (5.5 – 5.3)	43.7 - 46.0 (6.5 - 6.1)	46.3 - 48.4 (6.1 - 5.8)	161 – 154	32,710.00	33,608.33
3500 2.3 (180PS) Turbo D Start/Stop Tecshift	tbc	tbc	tbc	tbc	tbc	tbc	34,835.00	35,733.33

Please note: On-the-road recommended retail prices (RRP) include number plates and delivery to Retailer of £583.33, 12 months' Vehicle Excise Duty (£260.00) and new vehicle first registration fee of £55.00. Excludes fuel and insurance.

All Movanos include BlueInjection. Vehicles with BlueInjection technology will need regular AdBlue[®] top-ups also between servicing requirements. An indicator integrated into the on-board computer will warn you when you need to top up. More information under www.vauxhall.co.uk/adblue. In accordance with regulations R (EC) No. 715/2007 and R (EC) No. 692/2008 (in the versions respectively applicable).

[#]Fuel consumption data and CO₂ emission data are determined using the Worldwide harmonized Light vehicles Test Procedure (WLTP), and the relevant values are translated back to allow the comparability into NEDC, according to regulations R (EC) No. 715/2007, R (EU) No. 2017/1153 and R (EU) No. 2017/1151. The values do not take into account in particular use and driving conditions, equipment or options and may vary depending on the format of tyres. For more information on official fuel consumption and CO₂ emission values, please read the guidelines at http://vanfueldata.dft.gov.uk/



			Fuel	economy mpg (litres/10	Okm)#			
	Minimum Mass (kg)*	Maximum Payload (kg)*	Urban driving	Extra-urban driving	Combined figure	CO₂ (g/km)#	Price (£) exc. VAT	On-the-road RRP (£) exc. VA
L2 H3 FWD EDITION PANEL VAN EURO 6D TEMP								
3500 2.3 (135PS) Turbo D	2000	1500	42.0 - 42.2 (6.7 - 6.7)	38.7 - 42.2 (7.3 - 6.7)	39.9 – 42.2 (7.1 – 6.7)	187 – 177	32,300.00	33,198.33
3500 2.3 (150PS) Turbo D Start/Stop	2000	1500	51.6 – 53.2 (5.5 – 5.3)	43.7 - 46.0 (6.5 - 6.1)	46.3 - 48.5 (6.1 - 5.8)	161 – 154	33,410.00	34,308.33
3500 2.3 (180PS) Turbo D Start/Stop Tecshift	tbc	tbc	tbc	tbc	tbc	tbc	35,535.00	36,433.33
L3 H2 FWD EDITION PANEL VAN EURO 6D TEMP								
3500 2.3 (135PS) Turbo D	2069	1431	42.0 - 42.2 (6.7 - 6.7)	38.7 - 42.2 (7.3 - 6.7)	39.9 – 42.2 (7.1 – 6.7)	187 – 177	32,300.00	33,198.33
3500 2.3 (150PS) Turbo D Start/Stop	2069	1431	51.6 – 53.2 (5.5 – 5.3)	43.7 - 46.0 (6.5 - 6.1)	46.3 - 48.4 (6.1 - 5.8)	161 – 154	33,410.00	34,308.33
3500 2.3 (180PS) Turbo D Start/Stop	2069	1431	41.7 - 46.3 (6.8 - 6.1)	38.7 - 40.2 (7.3 - 7.0)	40.8 - 41.2 (6.9 - 6.9)	183 – 175	34,660.00	35,558.33
3500 2.3 (180PS) Turbo D Start/Stop Tecshift	tbc	tbc	tbc	tbc	tbc	tbc	35,535.00	36,433.33
L3 H3 FWD EDITION PANEL VAN EURO 6D TEMP								
3500 2.3 (135PS) Turbo D	2076	1424	42.0 - 42.2 (6.7 - 6.7)	38.7 - 42.2 (7.3 - 6.7)	39.9 - 42.2 (7.1 - 6.7)	187 – 177	33,000.00	33,898.33
3500 2.3 (150PS) Turbo D Start/Stop	2076	1424	51.6 – 53.2 (5.5 – 5.3)	43.7 - 46.0 (6.5 - 6.1)	46.3 - 48.4 (6.1 - 5.8)	161 – 154	34,110.00	35,008.33

Please note: On-the-road recommended retail prices (RRP) include number plates and delivery to Retailer of £583.33, 12 months' Vehicle Excise Duty (£260.00) and new vehicle first registration fee of £55.00. Excludes fuel and insurance.

All Movanos include BlueInjection. Vehicles with BlueInjection technology will need regular AdBlue[®] top-ups also between servicing requirements. An indicator integrated into the on-board computer will warn you when you need to top up. More information under www.vauxhall.co.uk/adblue. In accordance with regulations R (EC) No. 715/2007 and R (EC) No. 692/2008 (in the versions respectively applicable).

[#]Fuel consumption data and CO₂ emission data are determined using the Worldwide harmonized Light vehicles Test Procedure (WLTP), and the relevant values are translated back to allow the comparability into NEDC, according to regulations R (EC) No. 715/2007, R (EU) No. 2017/1153 and R (EU) No. 2017/1151. The values do not take into account in particular use and driving conditions, equipment or options and may vary depending on the format of tyres. For more information on official fuel consumption and CO₂ emission values, please read the guidelines at http://vanfueldata.dft.gov.uk/



			Fuele	economy mpg (litres/10	Okm)#			
	Minimum Mass (kg)*	Maximum Payload (kg)*	Urban driving	Extra-urban driving	Combined figure	CO₂ (g/km)#	Price (£) exc. VAT	On-the-road RRP (£) exc. VA
L3 H2 RWD EDITION PANEL VAN EURO VId								
3500 2.3 (130PS) Turbo D	2297	1203	30.0 (9.4)	34.8 (8.1)	32.8 (8.6)	224	33,600.00	34,498.33
3500 2.3 (145PS) Turbo D Start/Stop	2297	1203	34.0 (8.3)	35.3 (8.0)	34.8 (8.1)	211	34,710.00	35,608.33
3500 DRW 2.3 (130PS) Turbo D	2352	1148	29.1 (9.7)	33.2 (8.5)	31.4 (9.0)	233	34,200.00	35,098.33
3500 DRW 2.3 (145PS) Turbo D Start/Stop	2352	1148	31.7 (8.9)	33.6 (8.4)	32.8 (8.6)	225	35,310.00	36,208.33
4500 DRW 2.3 (130PS) Turbo D Tacho	2352	2148	N/A (N2)	N/A (N2)	N/A (N2)	N/A (N2)	35,855.00	36,658.33
4500 DRW 2.3 (165PS) Turbo D Start/Stop Tacho	2352	2148	N/A (N2)	N/A (N2)	N/A (N2)	N/A (N2)	38,215.00	39,018.33
L3 H3 RWD EDITION PANEL VAN EURO VId								
3500 2.3 (130PS) Turbo D	2315	1185	30.0 (9.4)	34.8 (8.1)	32.8 (8.6)	224	34,300.00	35,198.33
3500 2.3 (145PS) Turbo D Start/Stop	2315	1185	34.0 (8.3)	35.3 (8.0)	34.8 (8.1)	211	35,410.00	36,308.33
3500 DRW 2.3 (130PS) Turbo D	2375	1125	29.1 (9.7)	33.2 (8.5)	31.4 (9.0)	233	34,900.00	35,798.33
3500 DRW 2.3 (145PS) Turbo D Start/Stop	2375	1125	31.7 (8.9)	33.6 (8.4)	32.8 (8.6)	225	36,010.00	36,908.33
4500 DRW 2.3 (130PS) Turbo D Tacho	2375	2125	N/A (N2)	N/A (N2)	N/A (N2)	N/A (N2)	36,555.00	37,358.33
4500 DRW 2.3 (165PS) Turbo D Start/Stop Tacho	2375	2125	N/A (N2)	N/A (N2)	N/A (N2)	N/A (N2)	38,915.00	39,718.33

DRW = Dual Rear Wheels.

Please note: On-the-road recommended retail prices (RRP) include number plates and delivery to Retailer of £583.33, 12 months' Vehicle Excise Duty at £260.00 (£165.00 on 4500kg models) and new vehicle first registration fee of £55.00. Excludes fuel and insurance. All Movanos include BlueInjection. Vehicles with BlueInjection technology will need regular AdBlue® top-ups also between servicing requirements. An indicator integrated into the on-board computer will warn you when you need to top up. More information under www.vauxhall.co.uk/adblue. In accordance with regulations R (EC) No. 715/2007 and R (EC) No. 692/2008 (in the versions respectively applicable). #Fuel consumption and CO₂ data is official government environmental data, tested in accordance with the relevant EU directive. Official EU-regulated test data is provided for comparison purposes. The values do not take into account in particular use and driving conditions, equipment or options and may vary depending on the format of tyres. For more information on official fuel consumption and CO₂ emission values, please read the guidelines at http://vanfueldata.dft.gov.uk/



			Fuele	economy mpg (litres/10	Okm)#			
	Minimum Mass (kg)*	Maximum Payload (kg)*	Urban driving	Extra-urban driving	Combined figure	CO₂ (g/km)#	Price (£) exc. VAT	On-the-road RRP (£) exc. VA
L4 H2 RWD EDITION PANEL VAN EURO VId								
3500 2.3 (130PS) Turbo D	2296	1204	30.0 (9.4)	34.8 (8.1)	32.8 (8.6)	224	34,500.00	35,398.33
3500 2.3 (145PS) Turbo D Start/Stop	2296	1204	34.0 (8.3)	35.3 (8.0)	34.8 (8.1)	211	35,610.00	36,508.33
3500 2.3 (165PS) Turbo D Start/Stop	2296	1204	34.0 (8.3)	35.3 (8.0)	34.8 (8.1)	211	36,860.00	37,758.33
3500 DRW 2.3 (130PS) Turbo D	2392	1108	29.1 (9.7)	33.2 (8.5)	31.4 (9.0)	233	35,100.00	35,998.33
3500 DRW 2.3 (145PS) Turbo D Start/Stop	2392	1108	31.7 (8.9)	33.6 (8.4)	32.8 (8.6)	225	36,210.00	37,108.33
4500 DRW 2.3 (130PS) Turbo D Tacho	2392	2108	N/A (N2)	N/A (N2)	N/A (N2)	N/A (N2)	36,755.00	37,558.33
4500 DRW 2.3 (165PS) Turbo D Start/Stop Tacho	2392	2108	N/A (N2)	N/A (N2)	N/A (N2)	N/A (N2)	39,115.00	39,918.33
L4 H3 RWD EDITION PANEL VAN EURO VId								
3500 2.3 (130PS) Turbo D	2343	1157	30.0 (9.4)	34.8 (8.1)	32.8 (8.6)	224	35,200.00	36,098.33
3500 2.3 (145PS) Turbo D Start/Stop	2343	1157	34.0 (8.3)	35.3 (8.0)	34.8 (8.1)	211	36,310.00	37,208.33
3500 2.3 (165PS) Turbo D Start/Stop	2343	1157	34.0 (8.3)	35.3 (8.0)	34.8 (8.1)	211	37,560.00	38,458.33
3500 DRW 2.3 (130PS) Turbo D	2463	1037	29.1 (9.7)	33.2 (8.5)	31.4 (9.0)	233	35,800.00	36,698.33
3500 DRW 2.3 (145PS) Turbo D Start/Stop	2463	1037	31.7 (8.9)	33.6 (8.4)	32.8 (8.6)	225	36,910.00	37,808.33
4500 DRW 2.3 (130PS) Turbo D Tacho	2463	2037	N/A (N2)	N/A (N2)	N/A (N2)	N/A (N2)	37,455.00	38,258.33
4500 DRW 2.3 (165PS) Turbo D Start/Stop Tacho	2463	2037	N/A (N2)	N/A (N2)	N/A (N2)	N/A (N2)	39,815.00	40,618.33

DRW = Dual Rear Wheels.

Please note: On-the-road recommended retail prices (RRP) include number plates and delivery to Retailer of £583.33, 12 months' Vehicle Excise Duty at £260.00 (£165.00 on 4500kg models) and new vehicle first registration fee of £55.00. Excludes fuel and insurance. All Movanos include BlueInjection. Vehicles with BlueInjection technology will need regular AdBlue[®] top-ups also between servicing requirements. An indicator integrated into the on-board computer will warn you when you need to top up. More information under www.vauxhall.co.uk/adblue. In accordance with regulations R (EC) No. 715/2007 and R (EC) No. 692/2008 (in the versions respectively applicable). *Fuel consumption and CO₂ data is official government environmental data, tested in accordance with the relevant EU directive. Official EU-regulated test data is provided for comparison purposes. The values do not take into account in particular use and driving conditions, equipment or options and may vary depending on the format of tyres. For more information on official fuel consumption and CO₂ emission values, please read the guidelines at http://vanfueldata.dft.gov.uk/

*For definitions please refer to Glossary of Terms.

hd /AT

NEW MOVANO DOUBLECAB PRICES

Fuel economy mpg (litres/100km)#										
Minimum Mass (kg)*	Maximum Payload (kg)*	Urban driving	Extra-urban driving	Combined figure	CO₂ (g/km)#	Price (£) exc. VAT	On-the-road RRP (£) exc. VA			
2167	1333	42.0 - 42.2 (6.7 - 6.7)	38.7 – 42.2 (7.3 – 6.7)	39.9 – 42.2 (7.1 – 6.7)	187 – 177	33,250.00	34,148.33			
2167	1333	53.2 – 51.6 (5.3 – 5.5)	43.7 - 46.0 (6.5 - 6.1)	46.3 - 48.5 (6.1 - 5.8)	161 – 154	34,360.00	35,258.33			
2262	1238	42.0 - 42.2 (6.7 - 6.7)	38.7 - 42.2 (7.3 - 6.7)	39.9 – 42.2 (7.1 – 6.7)	187 – 177	33,950.00	34,848.33			
2262	1238	53.2 – 51.6 (5.3 – 5.5)	43.7 - 46.0 (6.5 - 6.1)	46.3 - 48.5 (6.1 - 5.8)	161 – 154	35,060.00	35,958.33			
2490	1010	30.0 (9.4)	34.8 (8.1)	32.8 (8.6)	224	35,250.00	36,148.33			
2490	1010	34.0 (8.3)	35.3 (8.0)	34.8 (8.1)	211	36,360.00	37,258.33			
	Mass (kg)* 2167 2167 2262 2262 2262 2490	Mass (kg)* Payload (kg)* 2167 1333 2167 1333 2167 1333 2262 1238 2262 1238 2262 1238 2262 1238 1010 1010	Minimum Mass (kg)*Maximum Payload (kg)*Urban driving2167133342.0 - 42.2 (6.7 - 6.7)2167133353.2 - 51.6 (5.3 - 5.5)2262123842.0 - 42.2 (6.7 - 6.7)2262123853.2 - 51.6 (5.3 - 5.5)2262123853.2 - 51.6 (5.3 - 5.5)2262123853.2 - 51.6 (5.3 - 5.5)	Minimum Mass (kg)*Maximum Payload (kg)*Urban drivingExtra-urban driving2167133342.0 - 42.2 (6.7 - 6.7)38.7 - 42.2 (7.3 - 6.7)2167133353.2 - 51.6 (5.3 - 5.5)43.7 - 46.0 (6.5 - 6.1)2167123842.0 - 42.2 (6.7 - 6.7)38.7 - 42.2 (7.3 - 6.7)2262123853.2 - 51.6 (5.3 - 5.5)43.7 - 46.0 (6.5 - 6.1)2262123853.2 - 51.6 (5.3 - 5.5)43.7 - 46.0 (6.5 - 6.1)2262123853.2 - 51.6 (5.3 - 5.5)43.7 - 46.0 (6.5 - 6.1)2262123853.2 - 51.6 (5.3 - 5.5)43.7 - 46.0 (6.5 - 6.1)2490101030.0 (9.4)34.8 (8.1)	Minimum Mass (kg)*Maximum Payload (kg)*Urban drivingExtra-urban drivingCombined 	Minimum Mass (kg)* Maximum Payload (kg)* Urban driving Extra-urban driving Combined figure CO2 (g/km)# 2167 1333 42.0 - 42.2 (6.7 - 6.7) 38.7 - 42.2 (7.3 - 6.7) 39.9 - 42.2 (7.1 - 6.7) 187 - 177 2167 1333 53.2 - 51.6 (5.3 - 5.5) 43.7 - 46.0 (6.5 - 6.1) 46.3 - 48.5 (6.1 - 5.8) 161 - 154 2262 1238 42.0 - 42.2 (6.7 - 6.7) 38.7 - 42.2 (7.3 - 6.7) 39.9 - 42.2 (7.1 - 6.7) 187 - 177 2262 1238 42.0 - 42.2 (6.7 - 6.7) 38.7 - 42.2 (7.3 - 6.7) 39.9 - 42.2 (7.1 - 6.7) 187 - 177 2262 1238 53.2 - 51.6 (5.3 - 5.5) 43.7 - 46.0 (6.5 - 6.1) 46.3 - 48.5 (6.1 - 5.8) 161 - 154 2262 1238 53.2 - 51.6 (5.3 - 5.5) 43.7 - 46.0 (6.5 - 6.1) 46.3 - 48.5 (6.1 - 5.8) 161 - 154 2262 1238 53.2 - 51.6 (5.3 - 5.5) 43.7 - 46.0 (6.5 - 6.1) 46.3 - 48.5 (6.1 - 5.8) 161 - 154 22490 1010 30.0 (9.4) 34.8 (8.1) 32.8 (8.6) 224	Minimum Mass (kg)*Maximum Payload (kg)*Urban drivingExtra-urban drivingCombined figureCO2 (g/km)#Price (£) exc. VAT2167133342.0 - 42.2 (6.7 - 6.7)38.7 - 42.2 (7.3 - 6.7)39.9 - 42.2 (7.1 - 6.7)187 - 17733.250.002167133353.2 - 51.6 (5.3 - 5.5)43.7 - 46.0 (6.5 - 6.1)46.3 - 48.5 (6.1 - 5.8)161 - 15434,360.002262123842.0 - 42.2 (6.7 - 6.7)38.7 - 42.2 (7.3 - 6.7)39.9 - 42.2 (7.1 - 6.7)187 - 17733,950.002262123853.2 - 51.6 (5.3 - 5.5)43.7 - 46.0 (6.5 - 6.1)46.3 - 48.5 (6.1 - 5.8)161 - 15435,060.002262123853.2 - 51.6 (5.3 - 5.5)43.7 - 46.0 (6.5 - 6.1)46.3 - 48.5 (6.1 - 5.8)161 - 15435,060.002262123853.2 - 51.6 (5.3 - 5.5)43.7 - 46.0 (6.5 - 6.1)46.3 - 48.5 (6.1 - 5.8)161 - 15435,060.002262123853.2 - 51.6 (5.3 - 5.5)43.7 - 46.0 (6.5 - 6.1)46.3 - 48.5 (6.1 - 5.8)161 - 15435,060.002262123853.2 - 51.6 (5.3 - 5.5)43.7 - 46.0 (6.5 - 6.1)46.3 - 48.5 (6.1 - 5.8)161 - 15435,060.002490101030.0 (9.4)34.8 (8.1)32.8 (8.6)22435,250.00			

Please note: On-the-road recommended retail prices (RRP) include number plates and delivery to Retailer of £583.33, 12 months' Vehicle Excise Duty (£260.00) and new vehicle first registration fee of £55.00. Excludes fuel and insurance.

All Movanos include BlueInjection. Vehicles with BlueInjection technology will need regular AdBlue[®] top-ups also between servicing requirements. An indicator integrated into the on-board computer will warn you when you need to top up. More information under www.vauxhall.co.uk/adblue. In accordance with regulations R (EC) No. 692/2008 (in the versions respectively applicable).

[#]FWD fuel consumption and CO₂ data are determined using the Worldwide harmonized Light vehicles Test Procedure (WLTP), and the relevant values are translated back to allow the comparability into NEDC, according to regulations R (EC) No. 715/2007, R (EU) No. 2017/1153 and R (EU) No. 2017/1151. RWD fuel consumption and CO₂ data is official government environmental data, tested in accordance with the relevant EU directive. Official EU-regulated test data is provided for comparison purposes. The values do not take into account in particular use and driving conditions, equipment or options and may vary depending on the format of tyres. For more information on official fuel consumption and CO₂ emission values, please read the guidelines at http://vanfueldata.dft.gov.uk/



NEW MOVANO CHASSIS CAB PRICES

			Fuele	economy mpg (litres/10	Okm)#			
	Minimum Mass (kg)*	Maximum Payload (kg)*	Urban driving	Extra-urban driving	Combined figure	CO₂ (g/km)#	Price (£) exc. VAT	On-the-road RRP (£) exc. VA
L2 H1 FWD CHASSIS CAB EURO 6D TEMP								
3500 2.3 (135PS) Turbo D	1765	1735	42.1 (6.7)	37.4 (7.5)	39.0 (7.2)	191	29,900.00	30,798.33
L3 H1 FWD CHASSIS CAB EURO 6D TEMP								
3500 2.3 (135PS) Turbo D	1786	1714	42.1 (6.7)	37.4 (7.5)	39.0 (7.2)	191	30,400.00	31,298.33
3500 2.3 (150PS) Turbo D Start/Stop	1786	1714	48.6 (5.8)	39.7 (7.1)	42.6 (6.6)	175	31,510.00	32,408.33
L2 H1 RWD CHASSIS CAB EURO 6D TEMP								
3500 2.3 (130PS) Turbo D	1878	1622	30.0 (9.4)	34.8 (8.1)	32.8 (8.6)	224	31,200.00	32,098.33
3500 DRW 2.3 (130PS) Turbo D	2058	1442	34.0 (8.3)	35.3 (8.0)	34.8 (8.1)	211	31,815.00	32,713.33
4500 DRW 2.3 (165PS) Turbo D Start/Stop Tacho	2058	2442	N/A (N2)	N/A (N2)	N/A (N2)	N/A (N2)	35,830.00	36,633.33
L3 H1 RWD CHASSIS CAB EURO VId								
3500 2.3 (130PS) Turbo D	1928	1572	30.0 (9.4)	34.8 (8.1)	32.8 (8.6)	224	31,700.00	32,598.33
3500 2.3 (145PS) Turbo D Start/Stop	1928	1572	29.1 (9.7)	33.2 (8.5)	31.4 (9.0)	233	32,810.00	33,708.33
3500 DRW 2.3 (130PS) Turbo D	2069	1431	34.0 (8.3)	35.3 (8.0)	34.8 (8.1)	211	32,300.00	33,198.33
3500 DRW 2.3 (145PS) Turbo D Start/Stop	2069	1431	31.7 (8.9)	33.6 (8.4)	32.8 (8.6)	225	33,410.00	34,308.33
4500 DRW 2.3 (165PS) Turbo D Start/Stop Tacho	2069	2431	N/A (N2)	N/A (N2)	N/A (N2)	N/A (N2)	36,315.00	37,118.33

DRW = Dual Rear Wheels.

Please note: On-the-road recommended retail prices (RRP) include number plates and delivery to Retailer of £583.33 (exc. VAT), 12 months' Vehicle Excise Duty at £260.00 (£165.00 on 4500kg models) and new vehicle first registration fee of £55.00. Excludes fuel and insurance.

All Movanos include BlueInjection. Vehicles with BlueInjection technology will need regular AdBlue[®] top-ups also between servicing requirements. An indicator integrated into the on-board computer will warn you when you need to top up. More information under www.vauxhall.co.uk/adblue. In accordance with regulations R (EC) No. 715/2007 and R (EC) No. 692/2008 (in the versions respectively applicable).

All conversions must follow 'Vauxhall Convertor Requirements' including recommended dimensional data, detailed within Part 1, available at: www.converters-and-groupe-psa.com. The weight of any fitted conversion body will have to be deducted from these figures to establish actual payload and is subject to correct weight distribution. Variations from the recommended dimensions or weights may affect the vehicle's overall centre of gravity and stability. From 29 April 2013 conversion of N1 vehicles was affected by changes to type approval – for further information refer to the VCA website (N2 vehicles were affected from 29 October 2014). For further information please contact conversions@vauxhall.co.uk

[#]FWD fuel consumption and CO₂ data are determined using the Worldwide harmonized Light vehicles Test Procedure (WLTP), and the relevant values are translated back to allow the comparability into NEDC, according to regulations R (EC) No. 715/2007, R (EU) No. 2017/1153 and R (EU) No. 2017/1151. RWD fuel consumption and CO₂ data is official government environmental data, tested in accordance with the relevant EU directive. Official EU-regulated test data is provided for comparison purposes. The values do not take into account in particular use and driving conditions, equipment or options and may vary depending on the format of tyres. For more information on official fuel consumption and CO₂ emission values, please read the guidelines at http://vanfueldata.dft.gov.uk/



NEW MOVANO CHASSIS CAB PRICES

	Fuel economy mpg (litres/100km)#									
	Minimum Mass (kg)*	Maximum Payload (kg)*	Urban driving	Extra-urban driving	Combined figure	CO₂ (g/km)#	Price (£) exc. VAT	On-the-road RRP (£) exc. VA		
L4 H1 RWD CHASSIS CAB EURO VId										
3500 DRW 2.3 (130PS) Turbo D	2074	1426	34.0 (8.3)	35.3 (8.0)	34.8 (8.1)	211	33,000.00	33,898.33		
3500 DRW 2.3 (145PS) Turbo D Start/Stop	2074	1426	31.7 (8.9)	33.6 (8.4)	32.8 (8.6)	225	34,110.00	35,008.33		
4500 DRW 2.3 (165PS) Turbo D Start/Stop Tacho	2074	2426	N/A (N2)	N/A (N2)	N/A (N2)	N/A (N2)	37,015.00	37,818.33		

DRW = Dual Rear Wheels.

Please note: On-the-road recommended retail prices (RRP) include number plates and delivery to Retailer of £583.33 (exc. VAT), 12 months' Vehicle Excise Duty at £260.00 (£165.00 on 4500kg models) and new vehicle first registration fee of £55.00. Excludes fuel and insurance.

All Movanos include BlueInjection. Vehicles with BlueInjection technology will need regular AdBlue[®] top-ups also between servicing requirements. An indicator integrated into the on-board computer will warn you when you need to top up. More information under www.vauxhall.co.uk/adblue. In accordance with regulations R (EC) No. 715/2007 and R (EC) No. 692/2008 (in the versions respectively applicable).

All conversions must follow 'Vauxhall Convertor Requirements' including recommended dimensional data, detailed within Part 1, available at: www.converters-and-groupe-psa.com. The weight of any fitted conversion body will have to be deducted from these figures to establish actual payload and is subject to correct weight distribution. Variations from the recommended dimensions or weights may affect the vehicle's overall centre of gravity and stability. From 29 April 2013 conversion of N1 vehicles was affected by changes to type approval – for further information refer to the VCA website (N2 vehicles were affected from 29 October 2014). For further information please contact conversions@vauxhall.co.uk

[#]Fuel consumption and CO₂ data is official government environmental data, tested in accordance with the relevant EU directive. Official EU-regulated test data is provided for comparison purposes. The values do not take into account in particular use and driving conditions, equipment or options and may vary depending on the format of tyres. For more information on official fuel consumption and CO₂ emission values, please read the guidelines at http://vanfueldata.dft.gov.uk/



NEW MOVANO CREW CAB PRICES

			Fuele	economy mpg (litres/10	Okm)#			
	Minimum Mass (kg)*	Maximum Payload (kg)*	Urban driving	Extra-urban driving	Combined figure	CO₂ (g/km)#	Price (£) exc. VAT	On-the-road RRP (£) exc. VA
L2 H1 FWD CREW CAB EURO 6D TEMP								
3500 2.3 (135PS) Turbo D	1949	1551	42.1 (6.7)	37.4 (7.5)	39.0 (7.2)	191	30,800.00	31,698.33
L3 H1 FWD CREW CAB EURO 6D TEMP								
3500 2.3 (135PS) Turbo D	1958	1542	42.1 (6.7)	37.4 (7.5)	39.0 (7.2)	191	31,300.00	32,198.33
L2 H1 RWD CREW CAB EURO VId								
3500 2.3 (130PS) Turbo D	2086	1414	30.0 (9.4)	34.8 (8.1)	32.8 (8.6)	224	32,100.00	32,998.33
L3 H1 RWD CREW CAB EURO VId								
3500 2.3 (130PS) Turbo D	2099	1401	30.0 (9.4)	34.8 (8.1)	32.8 (8.6)	224	32,600.00	33,498.33
3500 DRW 2.3 (130PS) Turbo D	2224	1276	34.0 (8.3)	35.3 (8.0)	34.8 (8.1)	211	33,200.00	34,098.33
4500 DRW 2.3 (135PS) Turbo D Tacho	2224	2276	N/A (N2)	N/A (N2)	N/A (N2)	N/A (N2)	34,855.00	35,658.33
4500 DRW 2.3 (165PS) Turbo D Start/Stop Tacho	2224	2276	N/A (N2)	N/A (N2)	N/A (N2)	N/A (N2)	37,215.00	38,018.33
L4 H1 RWD CREW CAB EURO VId								
3500 2.3 (130PS) Turbo D	2273	1227	34.0 (8.3)	35.3 (8.0)	34.8 (8.1)	211	33,900.00	34,798.33
4500 DRW 2.3 (165PS) Turbo D Start/Stop Tacho	2273	2227	N/A (N2)	N/A (N2)	N/A (N2)	N/A (N2)	37,915.00	38,718.33

DRW = Dual Rear Wheels.

Please note: On-the-road recommended retail prices (RRP) include number plates and delivery to Retailer of £583.33 (exc. VAT), 12 months' Vehicle Excise Duty at £260.00 (£165.00 on 4500kg models) and new vehicle first registration fee of £55.00. Excludes fuel and insurance. All Movanos include BlueInjection. Vehicles with BlueInjection technology will need regular AdBlue[®] top-ups also between servicing requirements. An indicator integrated into the on-board computer will warn you when you need to top up. More information under www.vauxhall.co.uk/adblue. In accordance with regulations R (EC) No. 715/2007 and R (EC) No. 692/2008 (in the versions respectively applicable).

All conversions must follow 'Vauxhall Convertor Requirements' including recommended dimensional data, detailed within Part 1, available at: www.converters-and-groupe-psa.com. The weight of any fitted conversion body will have to be deducted from these figures to establish actual payload and is subject to correct weight distribution. Variations from the recommended dimensions or weights may affect the vehicle's overall centre of gravity and stability. From 29 April 2013 conversion of N1 vehicles was affected by changes to type approval – for further information please contact conversions@vauxhall.co.uk

[#]FWD fuel consumption and CO₂ data are determined using the Worldwide harmonized Light vehicles Test Procedure (WLTP), and the relevant values are translated back to allow the comparability into NEDC, according to regulations R (EC) No. 715/2007, R (EU) No. 2017/1153 and R (EU) No. 2017/1151. RWD fuel consumption and CO₂ data is official government environmental data, tested in accordance with the relevant EU directive. Official EU-regulated test data is provided for comparison purposes. The values do not take into account in particular use and driving conditions, equipment or options and may vary depending on the format of tyres. For more information on official fuel consumption and CO₂ emission values, please read the guidelines at http://vanfueldata.dft.gov.uk/



NEW MOVANO PLATFORM CAB PRICES

		Fuel economy mpg (litres/100km)#								
	Minimum Mass (kg)*	Maximum Payload (kg)*	Urban driving	Extra-urban driving	Combined figure	CO₂ (g/km)#	Price (£) exc. VAT	On-the-road RRP (£) exc. VA		
L3 H1 FWD PLATFORM CAB EURO 6D TEMP										
3500 2.3 (135PS) Turbo D	1679	1821	42.1 (6.7)	37.4 (7.5)	39.0 (7.2)	191	30,400.00	31,298.33		
3500 2.3 (150PS) Turbo D Start/Stop	1679	1821	48.6 (5.8)	39.7 (7.1)	42.6 (6.6)	175	31,510.00	32,408.33		
L3 H2 FWD PLATFORM CAB EURO 6D TEMP										
3500 2.3 (135PS) Turbo D	1698	1802	42.1 (6.7)	37.4 (7.5)	39.0 (7.2)	191	31,000.00	31,898.33		
3500 2.3 (150PS) Turbo D Start/Stop	1698	1802	48.6 (5.8)	39.7 (7.1)	42.6 (6.6)	175	32,110.00	33,008.33		

Please note: On-the-road recommended retail prices (RRP) include number plates and delivery to Retailer of £583.33 (exc. VAT), 12 months' Vehicle Excise Duty at £260.00 and new vehicle first registration fee of £55.00. Excludes fuel and insurance. All Movanos include BlueInjection. Vehicles with BlueInjection technology will need regular AdBlue[®] top-ups also between servicing requirements. An indicator integrated into the on-board computer will warn you when you need to top up. More information under www.vauxhall.co.uk/adblue. In accordance with regulations R (EC) No. 692/2008 (in the versions respectively applicable).

All conversions must follow 'Vauxhall Convertor Requirements' including recommended dimensional data, detailed within Part 1, available at: www.converters-and-groupe-psa.com. The weight of any fitted conversion body will have to be deducted from these figures to establish actual payload and is subject to correct weight distribution. Variations from the recommended dimensions or weights may affect the vehicle's overall centre of gravity and stability. From 29 April 2013 conversion of N1 vehicles was affected by changes to type approval – for further information please contact conversions@vauxhall.co.uk

[#]Fuel consumption data and CO₂ emission data are determined using the Worldwide harmonized Light vehicles Test Procedure (WLTP), and the relevant values are translated back to allow the comparability into NEDC, according to regulations R (EC) No. 715/2007, R (EU) No. 2017/1153 and R (EU) No. 2017/1151. The values do not take into account in particular use and driving conditions, equipment or options and may vary depending on the format of tyres. For more information on official fuel consumption and CO₂ emission values, please read the guidelines at http://vanfueldata.dft.gov.uk/



NEW MOVANO TIPPER PRICES

			Fuele	conomy mpg (litres/10	0km)#			
	Minimum Mass (kg)*	Maximum Payload (kg)*	Urban driving	Extra-urban driving	Combined figure	CO ₂ (g/km)#	Price (£) exc. VAT	On-the-road RRP (£) exc. VA
L2 H1 FWD CHASSIS CAB TIPPER EURO 6D TEMP								
3500 2.3 (135PS) Turbo D	2262	1238	42.1 (6.7)	37.4 (7.5)	39.0 (7.2)	191	36,800.00	37,698.33
3500 2.3 (150PS) Turbo D Start/Stop	2262	1238	48.6 (5.8)	39.7 (7.1)	42.6 (6.6)	175	37,910.00	38,808.33
3500 2.3 (180PS) Turbo D Start/Stop	2262	1238	46.3 (6.1)	38.7 (7.3)	41.2 (6.9)	181	39,160.00	40,058.33
L2 H1 RWD CHASSIS CAB TIPPER EURO VId								
3500 DRW 2.3 (130PS) Turbo D	2544	956	29.1 (9.7)	33.2 (8.5)	31.4 (9.0)	233	38,715.00	39,613.33
3500 DRW 2.3 (145PS) Turbo D Start/Stop	2544	956	31.7 (8.9)	33.6 (8.4)	32.8 (8.6)	225	39,825.00	40,723.33
3500 DRW 2.3 (165PS) Turbo D Start/Stop	2544	956	31.7 (8.9)	33.6 (8.4)	32.8 (8.6)	225	40,775.00	41,673.33
4500 DRW 2.3 (165PS) Turbo D S/S Tacho	2544	1956	N/A (N2)	N/A (N2)	N/A (N2)	N/A (N2)	42,730.00	43,533.33
L3 H1 RWD CHASSIS CAB TIPPER EURO VId								
3500 DRW 2.3 (130PS) Turbo D	2658	842	29.1 (9.7)	33.2 (8.5)	31.4 (9.0)	233	39,200.00	40,098.33
3500 DRW 2.3 (145PS) Turbo D Start/Stop	2658	842	31.7 (8.9)	33.6 (8.4)	32.8 (8.6)	225	40,310.00	41,208.33
4500 DRW 2.3 (165PS) Turbo D S/S Tacho	2658	1842	N/A (N2)	N/A (N2)	N/A (N2)	N/A (N2)	43,215.00	44,018.33

DRW = Dual Rear Wheels.

Please note: On-the-road recommended retail prices (RRP) include number plates and delivery to Retailer of £583.33 (exc. VAT), 12 months' Vehicle Excise Duty at £260.00 (£165.00 on 4500kg models) and new vehicle first registration fee of £55.00. Excludes fuel and insurance.

All Movanos include BlueInjection. Vehicles with BlueInjection technology will need regular AdBlue[®] top-ups also between servicing requirements. An indicator integrated into the on-board computer will warn you when you need to top up. More information under www.vauxhall.co.uk/adblue. In accordance with regulations R (EC) No. 715/2007 and R (EC) No. 692/2008 (in the versions respectively applicable).

[#]FWD fuel consumption and CO₂ data are determined using the Worldwide harmonized Light vehicles Test Procedure (WLTP), and the relevant values are translated back to allow the comparability into NEDC, according to regulations R (EC) No. 715/2007, R (EU) No. 2017/1153 and R (EU) No. 2017/1151. RWD fuel consumption and CO₂ data is official government environmental data, tested in accordance with the relevant EU directive. Official EU-regulated test data is provided for comparison purposes. The values do not take into account in particular use and driving conditions, equipment or options and may vary depending on the format of tyres. For more information on official fuel consumption and CO₂ emission values, please read the guidelines at http://vanfueldata.dft.gov.uk/



NEW MOVANO TIPPER PRICES

	Fuel economy mpg (litres/100km)#								
	Minimum Mass (kg)*	Maximum Payload (kg)*	Urban driving	Extra-urban driving	Combined figure	CO₂ (g/km)#	Price (£) exc. VAT	On-the-road RRP (£) exc. VA	
L3 H1 FWD CREW CAB TIPPER EURO 6D TEMP									
3500 2.3 (145PS) Turbo D Start/Stop	2446	1054	39.8 (7.1)	38.1 (7.4)	38.7 (7.3)	191	39,310.00	40,208.33	
L3 H1 RWD CREW CAB TIPPER EURO VId									
4500 DRW 2.3 (165PS) Turbo D Start/Stop Tacho	2727	1773	N/A (N2)	N/A (N2)	N/A (N2)	N/A (N2)	44,115.00	44,918.33	

DRW = Dual Rear Wheels.

Please note: On-the-road recommended retail prices (RRP) include number plates and delivery to Retailer of £583.33 (exc. VAT), 12 months' Vehicle Excise Duty at £260.00 (£165.00 on 4500kg models) and new vehicle first registration fee of £55.00. Excludes fuel and insurance.

All Movanos include BlueInjection. Vehicles with BlueInjection technology will need regular AdBlue[®] top-ups also between servicing requirements. An indicator integrated into the on-board computer will warn you when you need to top up. More information under www.vauxhall.co.uk/adblue. In accordance with regulations R (EC) No. 715/2007 and R (EC) No. 692/2008 (in the versions respectively applicable).

[#]FWD fuel consumption and CO₂ data are determined using the Worldwide harmonized Light vehicles Test Procedure (WLTP), and the relevant values are translated back to allow the comparability into NEDC, according to regulations R (EC) No. 715/2007, R (EU) No. 2017/1153 and R (EU) No. 2017/1151. RWD fuel consumption and CO₂ data is official government environmental data, tested in accordance with the relevant EU directive. Official EU-regulated test data is provided for comparison purposes. The values do not take into account in particular use and driving conditions, equipment or options and may vary depending on the format of tyres. For more information on official fuel consumption and CO₂ emission values, please read the guidelines at http://vanfueldata.dft.gov.uk/



NEW MOVANO DROPSIDE PRICES

			Fuele	economy mpg (litres/10	Okm)#			
	Minimum Mass (kg)*	Maximum Payload (kg)*	Urban driving	Extra-urban driving	Combined figure	CO₂ (g/km)#	Price (£) exc. VAT	On-the-road RRP (£) exc. VA
L2 H1 FWD CHASSIS CAB DROPSIDE EURO 6D TEMP								
3500 2.3 (135PS) Turbo D	2077	1423	42.1 (6.7)	37.4 (7.5)	39.0 (7.2)	191	31,850.00	32,748.33
3500 2.3 (150PS) Turbo D Start/Stop	2077	1423	48.6 (5.8)	39.7 (7.1)	42.6 (6.6)	175	32,960.00	33,858.33
L3 H1 FWD CHASSIS CAB DROPSIDE EURO 6D TEMP								
3500 2.3 (135PS) Turbo D	2151	1349	42.1 (6.7)	37.4 (7.5)	39.0 (7.2)	191	32,850.00	33,748.33
3500 2.3 (150PS) Turbo D Start/Stop	2151	1349	48.6 (5.8)	39.7 (7.1)	42.6 (6.6)	175	33,960.00	34,858.33
L2 H1 RWD CHASSIS CAB DROPSIDE EURO VId								
3500 2.3 (130PS) Turbo D	2288	1212	30.0 (9.4)	34.8 (8.1)	32.8 (8.6)	224	33,150.00	34,048.33
3500 2.3 (145PS) Turbo D Start/Stop	2288	1212	34.0 (8.3)	35.3 (8.0)	34.8 (8.1)	211	34,260.00	35,158.33
3500 DRW 2.3 (130PS) Turbo D	2391	1109	29.1 (9.7)	33.2 (8.5)	31.4 (9.0)	233	33,765.00	34,663.33
3500 DRW 2.3 (145PS) Turbo D Start/Stop	2391	1109	31.7 (8.9)	33.6 (8.4)	32.8 (8.6)	225	34,875.00	35,773.33
L3 H1 RWD CHASSIS CAB DROPSIDE EURO VId								
3500 DRW 2.3 (145PS) Turbo D Start/Stop	2442	1058	31.7 (8.9)	33.6 (8.4)	32.8 (8.6)	225	35,860.00	36,758.33
4500 DRW 2.3 (130PS) Turbo D Tacho	2442	2058	N/A (N2)	N/A (N2)	N/A (N2)	N/A (N2)	36,405.00	37,208.33
L4 H1 RWD CHASSIS CAB DROPSIDE EURO VId								
3500 DRW 2.3 (145PS) Turbo D Start/Stop	2483	1017	31.7 (8.9)	33.6 (8.4)	32.8 (8.6)	225	36,560.00	37,458.33
4500 DRW 2.3 (130PS) Turbo D Tacho	2483	2017	N/A (N2)	N/A (N2)	N/A (N2)	N/A (N2)	37,105.00	37,908.33
4500 DRW 2.3 (165PS) Turbo D Start/Stop Tacho	2483	2017	N/A (N2)	N/A (N2)	N/A (N2)	N/A (N2)	39,465.00	40,268.33

DRW = Dual Rear Wheels.

Please note: On-the-road recommended retail prices (RRP) include number plates and delivery to Retailer of £583.33 (exc. VAT), 12 months' Vehicle Excise Duty at £260.00 (£165.00 on 4500kg models) and new vehicle first registration fee of £55.00. Excludes fuel and insurance.

All Movanos include BlueInjection. Vehicles with BlueInjection technology will need regular AdBlue[®] top-ups also between servicing requirements. An indicator integrated into the on-board computer will warn you when you need to top up. More information under www.vauxhall.co.uk/adblue. In accordance with regulations R (EC) No. 715/2007 and R (EC) No. 692/2008 (in the versions respectively applicable).

[#]FWD fuel consumption and CO₂ data are determined using the Worldwide harmonized Light vehicles Test Procedure (WLTP), and the relevant values are translated back to allow the comparability into NEDC, according to regulations R (EC) No. 715/2007, R (EU) No. 2017/1153 and R (EU) No. 2017/1151. RWD fuel consumption and CO₂ data is official government environmental data, tested in accordance with the relevant EU directive. Official EU-regulated test data is provided for comparison purposes. The values do not take into account in particular use and driving conditions, equipment or options and may vary depending on the format of tyres. For more information on official fuel consumption and CO₂ emission values, please read the guidelines at http://vanfueldata.dft.gov.uk/

*For definitions please refer to Glossary of Terms.

d VAT

NEW MOVANO DROPSIDE PRICES


			Fuel	economy mpg (litres/10	Okm)#			
	Minimum Mass (kg)*	Maximum Payload (kg)*	Urban driving	Extra-urban driving	Combined figure	CO₂ (g/km)#	Price (£) exc. VAT	On-the-road RRP (£) exc. VA
L2 H1 FWD CREW CAB DROPSIDE EURO 6D TEMP								
3500 2.3 (135PS) Turbo D	2215	1285	42.1 (6.7)	37.4 (7.5)	39.0 (7.2)	191	32,750.00	33,648.33
L3 H1 FWD CREW CAB DROPSIDE EURO 6D TEMP								
3500 2.3 (135PS) Turbo D	2271	1229	42.1 (6.7)	37.4 (7.5)	39.0 (7.2)	191	33,250.00	34,148.33
3500 2.3 (150PS) Turbo D Start/Stop	2271	1229	48.6 (5.8)	39.7 (7.1)	42.6 (6.6)	175	34,360.00	35,258.33
L2 H1 RWD CREW CAB DROPSIDE EURO VId								
3500 2.3 (130PS) Turbo D	2352	1148	30.0 (9.4)	34.8 (8.1)	32.8 (8.6)	224	34,050.00	34,948.33
L4 H1 RWD CREW CAB DROPSIDE EURO VId								
4500 DRW 2.3 (165PS) Turbo D Start/Stop Tacho	2627	1873	N/A (N2)	N/A (N2)	N/A (N2)	N/A (N2)	40,365.00	41,168.33

DRW = Dual Rear Wheels.

Please note: On-the-road recommended retail prices (RRP) include number plates and delivery to Retailer of £583.33 (exc. VAT), 12 months' Vehicle Excise Duty at £260.00 (£165.00 on 4500kg models) and new vehicle first registration fee of £55.00. Excludes fuel and insurance.

All Movanos include BlueInjection. Vehicles with BlueInjection technology will need regular AdBlue[®] top-ups also between servicing requirements. An indicator integrated into the on-board computer will warn you when you need to top up. More information under www.vauxhall.co.uk/adblue. In accordance with regulations R (EC) No. 715/2007 and R (EC) No. 692/2008 (in the versions respectively applicable).

[#]FWD fuel consumption and CO₂ data are determined using the Worldwide harmonized Light vehicles Test Procedure (WLTP), and the relevant values are translated back to allow the comparability into NEDC, according to regulations R (EC) No. 715/2007, R (EU) No. 2017/1153 and R (EU) No. 2017/1151. RWD fuel consumption and CO₂ data is official government environmental data, tested in accordance with the relevant EU directive. Official EU-regulated test data is provided for comparison purposes. The values do not take into account in particular use and driving conditions, equipment or options and may vary depending on the format of tyres. For more information on official fuel consumption and CO₂ emission values, please read the guidelines at http://vanfueldata.dft.gov.uk/



NEW MOVANO BOX VAN PRICES

	Fuel economy mpg (litres/100km)#							
	Minimum Mass (kg)*	Maximum Payload (kg)*	Urban driving	Extra-urban driving	Combined figure	CO₂ (g/km)#	Price (£) exc. VAT	On-the-road RRP (£) exc. VA
L3 H1 FWD CHASSIS CAB BOX VAN 20 cu.m EURO Vld								
3500 2.3 (145PS) Turbo D	2367	1133	39.8 (7.1)	38.1 (7.4)	38.7 (7.3)	191	37,190.00	38,088.33

Please note: On-the-road recommended retail prices (RRP) include number plates and delivery to Retailer of £583.33 (exc. VAT), 12 months' Vehicle Excise Duty £165.00 and new vehicle first registration fee of £55.00. Excludes fuel and insurance.

All Movanos include BlueInjection. Vehicles with BlueInjection technology will need regular AdBlue[®] top-ups also between servicing requirements. An indicator integrated into the on-board computer will warn you when you need to top up. More information under www.vauxhall.co.uk/adblue. In accordance with regulations R (EC) No. 715/2007 and R (EC) No. 692/2008 (in the versions respectively applicable).

[#]Fuel consumption data and CO₂ emission data are determined using the Worldwide harmonized Light vehicles Test Procedure (WLTP), and the relevant values are translated back to allow the comparability into NEDC, according to regulations R (EC) No. 715/2007, R (EU) No. 2017/1153 and R (EU) No. 2017/1151. The values do not take into account in particular use and driving conditions, equipment or options and may vary depending on the format of tyres. For more information on official fuel consumption and CO₂ emission values, please read the guidelines at http://vanfueldata.dft.gov.uk/



SAFETY

Driver/passenger airbags

• Driver's airbag

• Front passengers' airbag with deactivation switch – Not available with Convenience Pack option.

Stability

 Electronic Stability Programme-plus (ESP-plus) with traction control and side wind assist – Works in and engine systems to keep the vehicle stable in many different situations. ESP monitors a variety of lose traction, it can then immediately respond by varying the brake pressure between up to three who the loss of traction and improve stability.

Braking

- Four-channel Anti-lock Braking System (ABS) Prevents the vehicle's wheels from locking up under pressure at the appropriate wheel, ensuring that you can maintain control of the steering.
- Emergency brake assist When emergency braking is detected the vehicle automatically applies the
- Electronic brakeforce distribution Automatically apportions the optimum braking force to each whe
- Hill start assist Briefly maintains rear brake pressure to stop the vehicle rolling back on an incline.

Advanced emergency brake assist

- Standard on RWD DRW 4500 models.

Advanced Safety Assist Pack

• High beam headlight assist • Lane departure warning • Side blind spot alert

Bulkhead

- Full-height steel bulkhead without window Standard on Panel Van/optional on Platform Cab mode
- Full-height ABS plastic bulkhead with window Doublecab only.
- Full-height steel bulkhead with window
- Standard on Chassis/Crew Cab models. Optional on Panel Van/Platform Cab models.

Opt cod	ion de	Movano	Price (£) exc. VAT	Price (£ inc. VA
		•		
AK	(5 (0	260.00	312.00
in conjunction with the vehicle's electronic braking of inputs to determine when the vehicle starts to heels and adjust the engine output to help correct		•		
r heavy braking by momentarily reducing brake ne maximum possible braking assistance. heel.		•		
		•		
XiF	EN (0	550.00	660.00
lels.	(6 (0	135.00	162.00
AX	(9)	0	50.00	60.00



SECURITY

Standard security features

• Electronic engine deadlock immobiliser • Steering column lock • Secure fuel filler flap

Internal lockable rear and sliding side-access doors
 Under-floor spare wheel storage
 Wind down only when rear doors opened. Standard on Panel Van/Doublecab.

Remote control door locking (features depending on body type)

• Selective door locking • Two keys with integral remote • Door deadlocks

• Third key with integral remote

Security alarm system

• Engine compartment protection • Ultrasonic detectors in load area • Siren • Thatcham Category 1 ap

- Not available on Platform Cab models.

	Option code	Movano	Price (£) exc. VAT	Price (£ inc. VA
		•		
		•		
	K69	0	60.00	72.00
approved (TCL1-101/1103)	UA6	0	370.00	444.00



0 0

HEATING AND VENTILATION

Cab heating

• Four-speed fan • Illuminated controls • Four adjustable facia vents • Windscreen demist vents • Side

Air conditioning

• Air recirculation facility • Pollen filter • Illuminated controls • Chilled glovebox facility

CABIN STORAGE

Accessory sockets

12-volt accessory socket beside gear lever

Facia storage

- Driver's coin, ticket and card holder Driver's oddments storage Lidded glovebox (11-litre capacity)
- Central drinks holder Front passenger semi-covered document tray

Front door pockets

• Large door pocket with capacity for a 2-litre drink bottle • Oddments pocket

Additional storage

• Overhead storage shelf

Please note: The air conditioning in vehicles with N1, N2 or M2 type approval relies upon fluorinated greenhouse gases (R134a) for its functioning. The front system contains a quantity of overall 580g of R 134a, which corresponds to a CO₂ equivalent of 0.83 tons. The front and rear system in versions with up to 9-seats contains a quantity of overall 1,100g of R 134a, which corresponds to a CO₂ equivalent of 1.57 tons. The front and rear system in versions with more than 16-seats contains a quantity of overall 1,700g of R 134a, which corresponds to a CO₂ equivalent of 2.43 tons. The global warming potential amounts to 1430. Information acc. to R (EU) No. 517/2014.

• = Standard equipment. \bigcirc = Optional at extra cost.

	Option code	Movano	Price (£) exc. VAT	Price (£ inc. VA
de window demist vents		•		
	C60	0	700.00	840.00
			1	
		•		
/)		•		
		•		
		•		
	1	1		





COMFORT AND SEATING

Comfort

- Height-adjustable steering wheel Facia-mounted gear lever
- Floor-mounted handbrake lever Pulse cloth seat trim
- Vinyl floor covering Inertia-reel lap and diagonal seatbelts
- Height-adjustable outer front seatbelts

Vinyl seat trim

 Grey vinyl seat trim – Not available on Doublecab models or with Convenience Pack/air-suspended d dual front passengers' multi-function office bench seat.

Driver's seat

• Height • Reach • Backrest recline • Height-adjustable padded head restraint • Driver's seat armrest

'Comfort' driver's seat

- Lumbar adjustment Height Reach Backrest recline
- Height-adjustable padded head restraint Centre fold-away armrest
- Not available on L4 R3500 DRW Dropside models.

Dual front passengers' bench seat

- Fixed position bench seat and backrest
- Height-adjustable outer front padded head restraint
- Fixed centre seat padded head restraint
- Not available on Doublecab models.

Dual front passengers' multi-function office bench seat

- Dual front passengers' bench seat
- Centre seat features flat-folding backrest with twin drinks holders, flat work surface and swivelling tra
- Underseat storage
- Standard on Doublecab models.

	Option code	Movano	Price (£) exc. VAT	Price (£ inc. VA
		•		
driver's seat options/	TAVX	0	50.00	60.00
t				
	B21	0	135.00	162.00
		•		
ray				



COMFORT AND SEATING CONTINUED

Single front passenger's seat

- Reach Backrest recline Height-adjustable padded head restraint
- Not available with Convenience Pack option.


Convenience Pack (Panel Van)

- 'Comfort' driver's seat with armrest and lumbar support
- Multi-function office bench seat with folding seat back on centre passenger seat including swivellir tilt forward seat cushions with underseat storage
- Retractable A4 facia document clip 'One-touch down' facility for driver's electrically operated wine
- Bulkhead soundproofing
- Not available when single front passenger's seat, front passengers' airbag or vinyl seat trim are spec

Doublecab rear seating

- Four-individually contoured rear seats Inertia-reel lap and diagonal seatbelts Padded head restrai
- Integrated storage nets and cup holders Full-length tray under rear seat cushion

	Option code	Movano	Price (£) exc. VAT	Price (£ inc. VA
	AE1	0	60.00	72.00
ing work tray and ndow ecified.	XHIA	0	450.00	540.00
aints		•		



DRIVER ASSISTANCE

Windscreen wipers

• Rain-sensitive windscreen wipers • Electric screenwash

Parking assistance

- Surround rear vision Panel Van/Doublecab models.
- Front and rear parking distance sensors
- Rear-view camera Front and rear parking distance sensors
- Rear parking distance sensors Not available on Chassis/Crew/Platform Cab models or derivatives.
- Nearside blind spot/junction mirror located in front passenger sunvisor

Cruise control, speed limiter and multi-function trip computer

- Cruise control Trip odometer Vehicle range based on remaining fuel Average speed
- Average fuel economy Instantaneous fuel economy Driving time

Speed limiter - These are factory-fitted speed limiters that cannot be adjusted by driver.

Choice of three speeds: 56mph/62mph/68mph – 56mph speed limiter standard on RWD DRW 4500

	Option code	Movano	Price (£) exc. VAT	Price (£ inc. VA
		•		
	5J6	0	850.00	1,020.00
	UD5	0	300.00	360.00
	UE5	0	450.00	540.00
	UD7	0	275.00	330.00
	K34	0	260.00	312.00
nodels.	KYJ (56mph) KYK (62mph) KYL (68mph)	0	85.00	102.00
nodels.	UD7 K34 KYJ (56mph) KYK (62mph)	0 • 0	275.00	



00

0

0

0

0

0

DRIVER INFORMATION

Instrumentation

- Speedometer Rev counter Digital fuel gauge with low fuel warning light
- Coolant temperature gauge with warning light

ECO features

• Shift-up indicator (manual models) – Indicates when to change gear for optimum fuel economy.

Driver information display

- Monochrome display located in instrument cluster Odometer Service-due indicator
- Displays trip computer data (when fitted)

Central facia display

- Audio information Digital clock with automatic RDS time adjustment Outside air temperature wit
- Additional features and location dependent on infotainment unit (see Infotainment for details)

Warning indicators

• Low oil level, low brake fluid, brake pad wear, battery, fuel filter, low AdBlue® level, seatbelt warning an

Smart digital tachograph

- CANbus interface Odometer display is changed from miles to kilometres
- Standard on RWD DRW 4500 models.
- Important: The digital tachograph must be specified at time of ordering as it cannot be fitted retrospection price does not include calibration which must be carried out at an approved tachograph center 14 days of the vehicle's registration. Please note: The legislation regarding the use of tachographs is a and operators should seek independent advice or speak to the Commercial Vehicle specialist at you Retailer to ensure compliance. Alternatively your local DVLA office will also be able to provide clarific the relevant legislation.

	Option code	Movano	Price (£) exc. VAT	Price (£ inc. VA
		•		
		•		
vith ice warning function		•		
and doors open		•		
spectively. ntre within s complex our Vauxhall fication of	TGF	Ο	535.00	642.00



INFOTAINMENT

CD 16 BT USB

Onboard features:

DAB digital radio
 AM/FM stereo radio with 18-station presets
 CD/MP3 CD player
 High-level display

Media connections:

• USB connection with iPod control • Aux-in socket • Bluetooth® audio streaming (A2DP Profile)

Mobile phone portal:

• Bluetooth® connectivity • Vehicle microphone • Phone book access - Contacts/last calls/missed cal

Multimedia Navi Pro

Onboard features:

- •7-inch colour touchscreen AM/FM stereo radio with 15 Station presets DAB Digital radio RDS wi
- Four speakers (eight on Doublecab models)

Navigation features:

- Satellite navigation system 3D street level mapping European coverage Structured or one-box
- Eco routing Map updates via USB

Wi-fi enabled connected navigation features:

- Three years subscription to TomTom Live* On-line navigation services provided by TomTom® include
- Local weather information Nearby fuel station display Local address search and contact info for p

Media connections:

USB connection with iPod control
 Bluetooth[®] A2DP audio streaming (Advanced Audio Distribution)

Mobile phone portal:

- Bluetooth[®] connectivity Handsfree calls via steering wheel controls Vehicle microphone
- Phone book access Contacts/last calls/missed calls etc. are mirrored on the display and are easily n (features dependent on mobile phone).

Smartphone interface:

- Apple CarPlay[™]
- Android Auto[™] Smartphone projection that allows operations via voice command, touchscreen an

Additional features

Steering column mounted audio controls
 Flexible roof-mounted aerial

*Additional terms and conditions apply to connected services, including customer acceptance of location sharing prior to activation.

• = Standard equipment. O = Optional at extra cost.

	Option code	Movano	Price (£) exc. VAT	Price (£) inc. VAT
ay • RDS with Traffic Programme • Two 15-watt speakers		•		
alls etc. (features dependent on mobile phone).				
with Traffic Programme • 20 watts per channel output				
x destination entry • Points-of-interest search				
de: • TomTom [®] live traffic updates points of interest	10R	0	760.00	912.00
on Profile)				
navigated using the touchscreen				
nd buttons to control apps and music playback.				



LOAD ACCESS

Nearside access

Nearside side-access door:

- Nearside sliding side-access door Unglazed
- Standard on Panel Van.

Nearside side-access door with fixed windows:

- Fixed window to standard nearside sliding side-access door (£200)
- Fixed window to opposite offside body panel (£165)
- Standard on Doublecab.

Nearside side-access door with sliding windows:

- Sliding window to standard nearside sliding side-access door (£335)
- Sliding window to opposite offside body panel (£335)

Offside access

Offside side-access door:

- Offside sliding side-access door Unglazed
- Panel Van only.

Offside side-access door with fixed windows:

- Fixed window to standard nearside sliding side-access door (£200)
- Offside side-access door (£310)
- Fixed window to offside side-access door (£165)

Offside side-access door with sliding windows:

- Sliding window to standard nearside sliding side-access door (£335)
- Offside side-access door (£310)
- Sliding window to offside side-access door (£335)

Option code	Movano	Price (£) exc. VAT	Price (£ inc. VA
	•		
		365.00	438.00
		670.00	804.00
		310.00	372.00
		675.00	810.00
		980.00	1,176.00



LOAD ACCESS CONTINUED

Rear access

Rear solid doors:

- Twin rear doors 90°/180° opening
- Twin rear doors 270° opening
- Not available on L1 models.

Rear glazed doors:

- Glazed rear doors 90°/180° opening
- Heated rear windows Only available with glazed rear doors.

Glazed Pack

- Fixed window to standard nearside side-access door Fixed window to opposite offside body pane
- Rear glazed doors Rear glazed side panels

	Option code	Movano	Price (£) exc. VAT	Price (£) inc. VAT
		•		
	7U4	0	285.00	342.00
	J1X	0	110.00	132.00
	C49	0	110.00	132.00
el	A10	0	430.00	516.00



LOAD RESTRAINT

Load anchorage

- Fixed floor-mounted load restraint lashing eyes (L1 models x 6, L2/L3 models x 8, L4 models x 10)
- Nearside/offside rear door column load restraint lashing eyes

Load lining

- Full-height plywood load lining
- Plywood wheel arch protection
- Not available with glazed side-access door(s). Only available with resin-coated plywood load floor co

• Resin-coated plywood load floor covering – Panel Van only.

Illuminated load area

	Option code	Movano	Price (£) exc. VAT	Price (£ inc. VA
		•		
		L1 H1 O	590.00	708.00
		L1 H2 ()	600.00	720.00
overing.	N20	L2 ()	615.00	738.00
		L3 ()	630.00	756.00
		L4 ()	780.00	936.00
	DCO	L1/L2 ()	330.00	396.00
	B68	L3/L4 ()	370.00	444.00
	1			



00

0

00

00

EXTERIOR CONVENIENCE/STYLING

Exterior features

• Integral steps in front bumper • Laminated windscreen • Body side-protection mouldings

- Front and rear mudflaps
- Rear bumper with integral step Standard on RWD/RWD DRW Panel Van/Doublecab models. Optional on FWD Panel Van/Doublecab models.

Windows

• Electrically operated front windows

Door mirrors

- Foldable electrically adjustable/heated door mirrors
- Wide-angle mirror on driver's side Integrated side-repeat indicators

Extendable door mirrors (Chassis, Crew and Platform Cab)

• Long arm exterior mirrors – Long arm exterior mirrors should be applied to any vehicle with an overall width of 2.17 to 2.35 metres.

Paint finish

• Special paint – Restrictions apply, please consult your Retailer for details.

EXTERIOR LIGHTING

Standard lighting

- Automatic lighting control with tunnel detection Lights-on audible warning Manual headlight bea
- Hazard warning lights Rear fog lights Centre rear brake light (excluding Chassis/Crew/Platform Ca
- Side-repeater in exterior mirrors
- Front fog lights Standard on 4500 models.

	Option code	Movano	Price (£) exc. VAT	Price (£ inc. VA
		•		
	Q8H	0	80.00	96.00
	VF6	0	260.00	312.00
		•		
		•		
	DBE	0	85.00	102.00
		0	At ext	ra cost
eam levelling • Twin reversing lights Cab models or derivatives)		•		
	T3U	0	105.00	126.00



MECHANICAL

Transmission

Six-speed manual gearbox:

FWD models: • Transverse engine/gearbox • L1/L2/L3 models RWD/RWD DRW models: • Longitudinal engine/gearbox • L3/L4 models

Tecshift six-speed transmission:

Tecshift transmission adds electronic control for both the clutch and gear selection to the standard size

- Electronic clutch control Tecshift automatically operates the clutch, meaning that there is no clutch the vehicle can be driven by an 'automatic-only' driving licence holder.
- Electronic gear selection Tecshift also controls gear selection, leaving the driver with two gear-shift automatic or manual.
- Automatic mode The driver selects forward or reverse gear and Tecshift does everything else, just
- Manual mode The driver can change gear sequentially by pushing the lever forward (higher gear) or
- A 'kickdown' function Going through two or more gears is also possible in manual mode.

Steering

• Power-assisted rack and pinion system • Turns lock-to-lock: 3.7

Turning circles	Kerb-to-kerb	Wall-to-wall
FWD L1	12.0m (39.3ft.)	12.5m (41.0ft.)
FWD/RWD/RWD DRW L2	13.6m (44.6ft.)	14.1m (46.2ft.)
FWD L3	15.7m (51.5ft.)	16.2m (53.1ft.)
RWD/RWD DRW L3	13.6m (44.6ft.)	14.1m (46.2ft.)
RWD/RWD DRW L4	15.7m (51.5ft.)	16.2m (53.1ft.)

Brakes

Front ventilated disc brakes:

• FWD/RWD/RWD DRW: 302mm x 28mm

Rear disc brakes:

• FWD/RWD: 305mm x 12mm • RWD DRW: 305mm x 18mm

• = Standard equipment. O = Optional at extra cost.

	Option code	Movano	Price (£) exc. VAT	Price (£ inc. VA
		•		
six speed transmission. ch pedal and ifting options t like an automatic gearbox. or pulling it backwards (lower gear).		Ο	See pric	e pages
		•		



MECHANICAL CONTINUED

Fuel tank

• 80 litres (17.6 gallons) capacity

• 105 litres (23.1 gallons) capacity – Not available on Core Conversions (excluding L3 Box).

AdBlue[®] tank

• 26 litres (5.7 gallons) capacity

Towing

- Tow bar with 13-pin electrics (does not suit trailers with LED lights) Trailer stability programme
- Unless specific exemptions apply, vehicles operated with a trailer, where the combined weight of the trailer and payload exceeds 3500kg, require a digital tachograph. For trailers with LED lights use gen Vauxhall Accessory tow bars which also include trailer stability programme. Not available on Aluminin Tipper L4 H1 RWD Crew Cab DRW models.

Electrical

• 95Ah maintenance-free battery (105Ah on Tecshift models) • 185A alternator

• Second battery – Requires six-pin electrical connector. Not available with single passenger seat options

CANbus interface

Allows the vehicle's electrical systems to integrate with additional equipment.

- Standard on RWD DRW 4500 models.

Six-pin electrical connector for conversions

- Standard on Dropside/Tipper.

	Option code	Movano	Price (£) exc. VAT	Price (£ inc. VA
		•		
	NH7	0	110.00	132.00
		•		
e vehicle, enuine nium	VR2/VTO	0	385.00	462.00
		•		
ns, spare wheel or Convenience Pack on FWD models.	OBC	0	485.00	582.00
	KC6	0	135.00	162.00
	KPD	0	60.00	72.00



MECHANICAL CONTINUED

Front suspension

• MacPherson type • Independent double wishbones • Coil springs • Telescopic dampers

Rear suspension

Tubular axle • Telescopic dampers • Variable rate leaf springs
FWD models: • Single leaf springs • Single rear wheels
RWD models: • Double leaf springs • Single rear wheels
RWD DRW models: • Triple leaf springs • Twin rear wheels

Body Conversion Pack A (Chassis and Platform Cab)

• Extended wiring loom • Six-pin connector for conversions • 16-pin connector for cab-based conver

Body Conversion Pack B (Crew Cab)

• Extended wiring loom • Six-pin connector for conversions

	Option code	Movano	Price (£) exc. VAT	Price (£ inc. VA
		•		
		•		
ersions	XZCM	0	95.00	114.00
	XZCN	0	60.00	72.00





ADDITIONAL FEATURES

Tipper

Tipper assembly:

- Five-stage chrome-plated underfloor ram Sliding and internal self-lubricating components made o
- Anti-vibration Teflon plates on a secondary frame

Tipper deck:

- Steel platform, powder coated in dark grey Integrated cabin protection and ladder rack
- 400mm anodised aluminium removable side and rear alloy panels with recessed hinges
- Top and bottom hinged rear panel Recessed side and tailboard operating levers
- Removable rear posts Galvanised fixing bolts Automatically releasing rear panel during the rear ti
- Frame and cross-members in edged galvanised sheet

Electrics:

- Audible warning during operation Fused power supply with isolator switch Electro/hydraulic power
- Side lights where required Remote control on wander lead located behind driver's seat

Exterior:

- Additional half-height tool box on L3 Chassis Cab Tipper models (2100 x 650 x 750mm)
 Rear mudfle
- Side-protection under-run bars 4500 models only

Load restraint:

• Eight integrated load lashing points conforming to DIN 75410 standards

Dropside

Exterior:

- Plywood load floor with non-slip resin surface coating Integrated cabin protection and ladder rack
- 400mm anodised aluminium removable side and rear alloy panels with recessed hinges Removable
- Integrated load lashing rings conforming to DIN 75410 standards Rear mudguards Galvanised fixi
- Side lights where required Frame and cross-members in edged galvanised sheet Side-protection

Box Van

Interior/exterior:

- Polyester lightweight box with smooth external appearance Aluminium frame Long arm exterior r
- 18mm plywood covered anti-slip floor Twin rear 270° opening aluminium doors Folding rear step

Rear roller shutter door

• = Standard equipment. \bigcirc = Optional at extra cost.

	Option code	Movano	Price (£) exc. VAT	Price (£) inc. VAT
of reinforced nylon and Teflon				
tipping phase ver pack		•		
flaps				
< de rear posts xing bolts n under-run bars – 4500 models only		•		
r mirrors o fitted to offside	D5W	•	760.00	912.00



NEW MOVANO EXTERIOR COLOURS



The colours reproduced may vary slightly from the actual paint colour. As a result they should be used as a guide only. Your Vauxhall Retailer has a comprehensive display of our paint samples. On Cab and Conversion variants the colours illustrated apply to the vehicle cab only.

• = Standard equipment. O = Optional at extra cost.

		Movano	Price (£) exc. VAT	Price (£) inc. VAT
L_NorthSeaBlue_24U	North Sea Blue (24U)			
L/VX_COL_SlateGrey_GGL	Slate Grey (GGL)	•		
L_MandarinOrange_99U	Mandarin Orange (99U)	0	320.00	384.00
L_PearlBlack_GUK	Pearl Black metallic (GUK)			
		0	600.00	720.00



NEW MOVANO WHEELS AND TYRES

FWD 2800/FWD 3300 models

- 6.5J x 16-inch steel wheels
- 215/65 R 16 tyres
- Full-size spare wheel
- Wheel centre covers

FWD 3500/3900 models

- 6.5J x 16-inch steel wheels
- 225/65 R 16 tyres
- Full-size spare wheel
- Wheel centre covers

RWD 3500 models

- 7J x 16-inch steel wheels
- 235/65 R 16 tyres
- Full-size spare wheel
- Wheel centre covers

RWD DRW 3500/RWD DRW 4500 models

- 5.5J x 16-inch steel wheels
- 195/75 R 16 tyres
- Twin rear wheels
- Full-size spare wheel

• = Standard equipment.

Option code	Movano	Price (£) exc. VAT	Price (£ inc. VA
	•		
	•		
	•		



NEW MOVANO WHEELS AND TYRES

All-season tyres – Continental Vanco Four Season 2

FWD models: 225/65 R 16 – Not available on FWD 2800 models. RWD models: 235/65 R 16 RWD DRW models: 195/75 R 16 – Not available on RWD 4500 models.

Full-diameter wheel covers

- Not available on RWD DRW models.

Tyre inflation kit in lieu of spare wheel

- Not available on RWD/RWD DRW models.

Tyre Rating

	Fuel efficiency	Wet grip	External noise		
Tyre size	group	performance	Measured (dB)	Group	
195/75 R 16	В	В	72		
215/65 R 16	В	В	71		
225/65 R 16	B-E	B-C	70		
235/65 R 16	C-E	В	70		

Tyre rating according to EU Regulation 1222/2009

Option code	Movano	Price (£) exc. VAT	Price (£ inc. VA ⁻
NRK	0	360.00	432.00
QP9	0	60.00	72.00
WTC	N/C	No-cos	toption

(£) AT DO

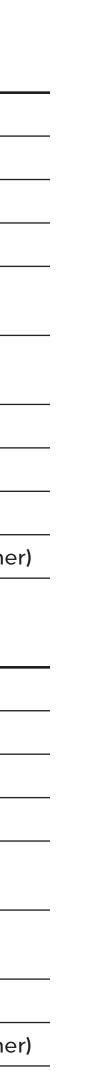
NEW MOVANO DIESEL ENGINES

Engine (Front-wheel drive models)	2.3 (135PS) Turbo D BlueInjection	2.3 (150PS) Turbo D BlueInjection with S/S	2.3 (180PS) Turbo D BlueInjection with S/S		
Capacity	2298cc	2298cc	2298cc		
Maximum power	135PS (99kW) @ 3500rpm	150PS (110kW) @ 3500rpm	180PS (132kW)		
Maximum torque	360Nm (266 lb.ft.) @ 1600rpm	385Nm (284 lb.ft.) @ 1750rpm	400Nm (295 lb.ft.) @ 1500-2750rpm		
Configuration	4 cylinders, 4 valves per cylinder, double overhead camshafts	4 cylinders, 4 valves per cylinder, double overhead camshafts	4 cylinders, 4 valves per cylinder, double overhead camshafts		
Fuel/induction system	Twin variable geometry turbochargers with intercoolers. Common rail fuel injection	Twin variable geometry turbochargers with intercoolers. Common rail fuel injection	Twin variable geometry turbochargers with intercoolers. Common rail fuel injection		
Emission compliance	Euro 6D TEMP	Euro 6D TEMP	Euro 6D TEMP		
WLTP fuel economy range – mpg (l/100km)	26.9 (10.5) – 31.4 (9.0)	27.4 (10.3) – 32.2 (8.8)	26.9 (10.5) – 31.4 (9.0)		
WLTP CO_2 emission range – g/km	276 – 236	270 – 230	277 – 235		
Service interval	25,000 miles or two years (whichever occurs sooner)	25,000 miles or two years (whichever occurs sooner)	25,000 miles or two years (whichever occurs sooner)		

Engine (Rear-wheel drive models*)	2.3 (130PS) Turbo D BlueInjection	2.3 (145PS) Turbo D BlueInjection with S/S	2.3 (165PS) Turbo D BlueInjection with S/S
Capacity	2298cc	2298cc	2298cc
Maximum power	130PS (96kW) @ 3500rpm	145PS (107kW)	165PS (120kW)
Maximum torque	330Nm (243 lb.ft.) @ 1500rpm	360Nm (266 lb.ft.) @ 1500rpm	380Nm (266 lb.ft.) @ 2000rpm
Configuration	4 cylinders, 4 valves per cylinder, double overhead camshafts	4 cylinders, 4 valves per cylinder, double overhead camshafts	4 cylinders, 4 valves per cylinder, double overhead camshafts
Fuel/induction system	Twin variable geometry turbochargers with intercoolers. Common rail fuel injection	Twin variable geometry turbochargers with intercoolers. Common rail fuel injection	Twin variable geometry turbochargers with intercoolers. Common rail fuel injection
Emission compliance	EuroVId	EuroVId	EuroVId
Service interval	25,000 miles or two years (whichever occurs sooner)	25,000 miles or two years (whichever occurs sooner)	25,000 miles or two years (whichever occurs sooner)

S/S = Start/Stop. *RWD heavy-duty engines have no requirement to comply with WLTP legislation.

Vehicles with BlueInjection technology will need regular AdBlue[®] top-ups also between servicing requirements. An indicator integrated into the on-board computer will warn you when you need to top up. More information under www.vauxhall.co.uk/adblue In accordance with regulations R (EC) No. 715/2007 and R (EC) No. 692/2008 (in the versions respectively applicable).



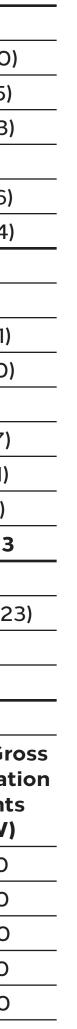
NEW MOVANO FWD PANEL VAN SPECIFICATIONS

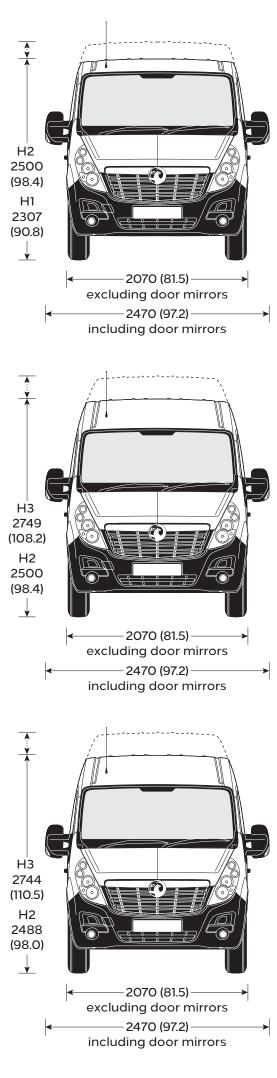
Loadspace Dimensions			L1	L	.2	L3
Maximum length			2583 (101.7)	3083	(121.4)	3733 (147.0)
Maximum width			1765 (69.5)	1765	(69.5)	1765 (69.5)
Width between wheel a	rches		1380 (54.3)	1380	(54.3)	1380 (54.3)
Maximum height – H1		1700 (66.9)		_	_	
Maximum height – H2		1894 (74.6)	1894	(74.6)	1894 (74.6)	
Maximum height – H3		_	2144	(84.4)	2144 (84.4)	
Loadspace Access						
Side door aperture height – H1			1581 (62.2)		_	
Side door aperture heig	ht – H2/H3		1780 (70.1)	1780	(70.1)	1780 (70.1)
Side door aperture widt	:h		1050 (41.3)	1270	(50.0)	1270 (50.0)
Rear door aperture heig	ght – H1		1627 (64.0)		_	_
Rear door aperture heig	ght – H2/H3		1820 (71.7)	1820	(71.7)	1820 (71.7)
Rear door aperture wid	th		1577 (62.1)	1577	(62.1)	1577 (62.1)
Loading height (unlade	n)		563 (22.2)	562	562 (22.1)	
	L1 H1	L1 H2	L2 H2	L2 H3	L3 H2	L3 H3
Loadspace Volumes cu.	m (cu.ft.)					
Panel Van – Maximum	7.8 (275)	8.6 (304)	10.8 (381)	12.3 (434) 13.0 (45		14.8 (523
Panel Van – VDA	7.0 (247)	_	9.4 (322)	_	11.3 (399)	_

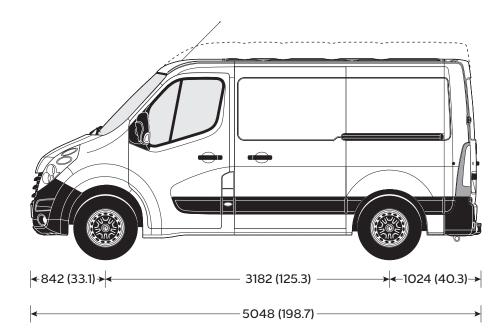
Plated Weights and Towing Data kg							
		Gross Vehicle	Plated	weights	Towing	weights	Plated Gro Combinat
Model		Weights (GVW)	Front axle	Rear axle	Braked	Un- braked	Weights (GCW)
L1 H1/H2 Panel Van	F2800	2800	1550	1650	2500	750	5300
	F3300	3300	1650	1900	2500	750	5800
	F3500	3500	1850	2100	2500	750	6000
L2 H2/H3 Panel Van	F3300	3300	1700	1900	2500	750	5800
	F3500	3500	1850	2100	2500	750	6000
L3 H2/H3 Panel Van	F3500	3500	1850	2100	2500	750	6000

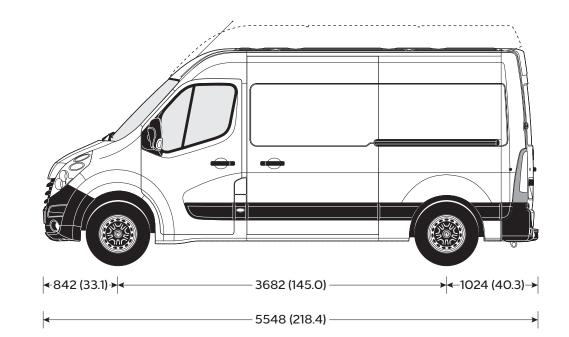
Gross plated weights (including axle weights) quoted on the vehicle plate are to UK plated weight specification and must never be exceeded. For further information please see Glossary of Terms.

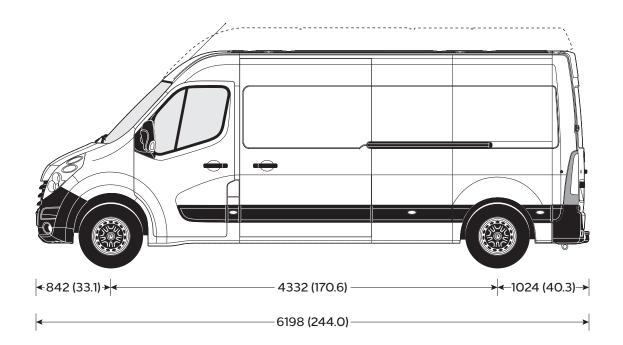
All measurements are in mm (inches) unless stated otherwise. Heights shown unladen.

















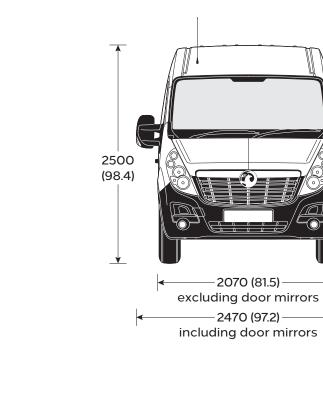
NEW MOVANO FWD DOUBLECAB SPECIFICATIONS

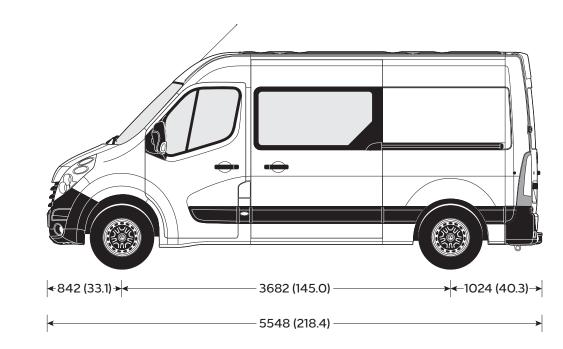
Loadspace Dimensions	L2	L3
Maximum length at load floor	2175 (85.6)	2825 (111.2)
Maximum length behind rear seats	1990 (78.3)	2640 (103.9)
Maximum width	1765 (69.5)	1765 (69.5)
Width between wheel arches	1380 (54.3)	1380 (54.3)
Maximum height	1894 (74.6)	1894 (74.6)
Loadspace Access		
Side door aperture height	1780 (70.1)	1780 (70.1)
Side door aperture width	1270 (50.0)	1270 (50.0)
Rear door aperture height	1820 (71.7)	1820 (71.7)
Rear door aperture width	1577 (62.1)	1577 (62.1)
Loading height (unladen)	562 (22.1)	557 (21.9)
Loadspace Volumes cu.m (cu.ft.)		
Doublecab	6.9 (244)	9.0 (318)

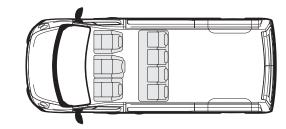
Plated Weights and Towing Data keep	9					
	Gross Vehicle	Plated weights lowing		Towing weights		Plated Gross Combination
Model	Weights (GVW)	Front axle	Rear axle	Braked	Un- braked	Weights (GCW)
L2 H2/L3 H2 Doublecab F3500	3500	1850	2100	2500	750	6000

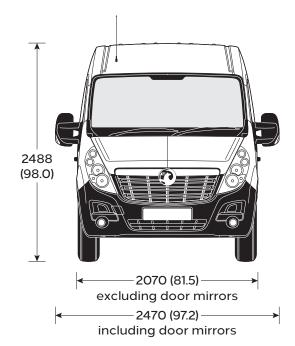
Gross plated weights (including axle weights) quoted on the vehicle plate are to UK plated weight specification and must never be exceeded. For further information please see Glossary of Terms.

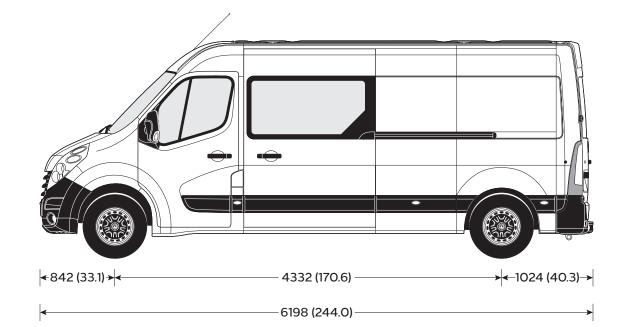
All measurements are in mm (inches) unless stated otherwise. Heights shown unladen.

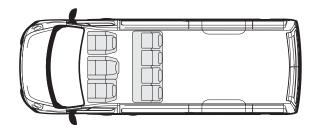
















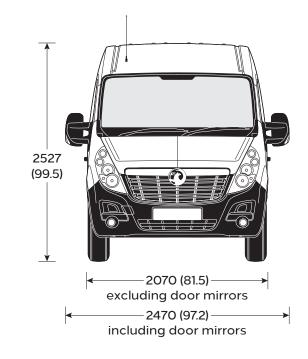
NEW MOVANO RWD DOUBLECAB SPECIFICATIONS

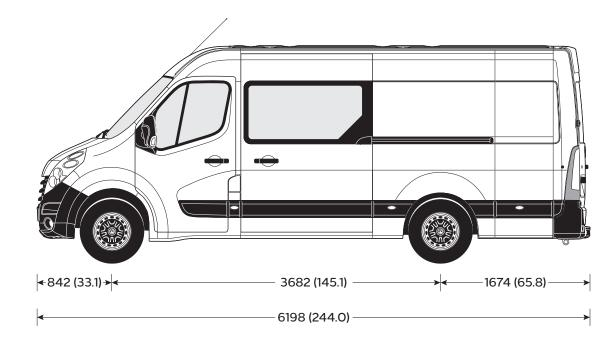
Loadspace Dimensions	L3
Maximum length at load floor	2825 (111.2)
Maximum length behind rear seats	2640 (103.9)
Maximum width	1765 (69.5)
Width between wheel arches	1380 (54.3)
Maximum height	1798 (70.8)
Loadspace Access	
Side door aperture height	1684 (66.3)
Side door aperture width	1270 (50.0)
Rear door aperture height	1724 (67.9)
Rear door aperture width	1577 (62.1)
Loading heights (unladen)	674 (26.5) – 696 (27.4)
Loadspace Volumes cu.m (cu.ft.)	
Doublecab	8.4 (297)

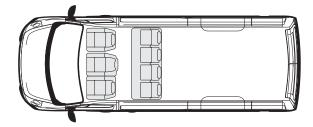
Plated Weights and Te	owing Data kg							
		Gross Vehicle Weights (GVW)	Plated weights		Towing weights		Plated Gro Combinati	
Model			Front axle	Rear axle	Braked	Un- braked	Weights (GCW)	
L3 H2 Doublecab	R3500	3500	1850	2300	2500	750	6000	

Gross plated weights (including axle weights) quoted on the vehicle plate are to UK plated weight specification and must never be exceeded. For further information please see Glossary of Terms.

All measurements are in mm (inches) unless stated otherwise. Heights shown unladen.







ross tion ts ')



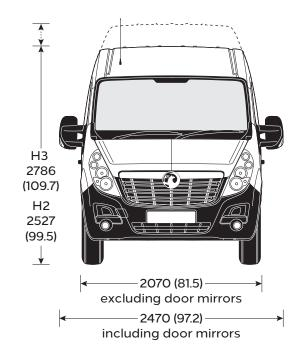
NEW MOVANO RWD PANEL VAN SPECIFICATIONS

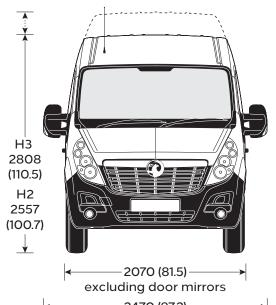
Loadspace Dimensions		L3		L4
Maximum length		3733 (147.0)		83 (172.6)
Maximum width		1765 (69.5) 1765 (69		65 (69.5)
Width between wheel arches		1380 (54.3)	138	80 (54.3)
Maximum height – H2		1798 (70.8)	179	98 (70.8)
Maximum height – H3		2048 (80.6)	20	48 (80.6)
Loadspace Access				
Side door aperture height		1684 (66.3) 1684		84 (66.3)
Side door aperture width		1270 (50.0) 1270 (50		70 (50.0)
Rear door aperture height		1724 (67.9) 1724 (67.		24 (67.9)
Rear door aperture width		1577 (62.1) 1577 (62.1)		77 (62.1)
Loading heights (unladen)	69	696 (27.4) – 724 (28.5) 717 (28.2		17 (28.2)
	L3 H2	L3 H3	L4 H2	L4 H3
Loadspace Volumes cu.m (cu.ft.)				
Panel Van – Maximum	12.4 (438)	14.2 (501)	14.9 (526)	17.0 (600)
Panel Van – VDA	10.9 (385)	12.2 (431)	12.9 (456)	14.1 (498)

Plated Weights and Toy	wing Data kg						
		Gross Vehicle	Plated	weights	Towing	weights	Plated Gross Combination
Model		Weights (GVW)	Front axle	Rear axle	Braked	Un- braked	Weights (GCW)
L3 H2/H3 Panel Van	R3500	3500	1850	2300	2500	750	6000
L4 H2/H3 Panel Van	R3500	3500	1850	2300	2500	750	6000

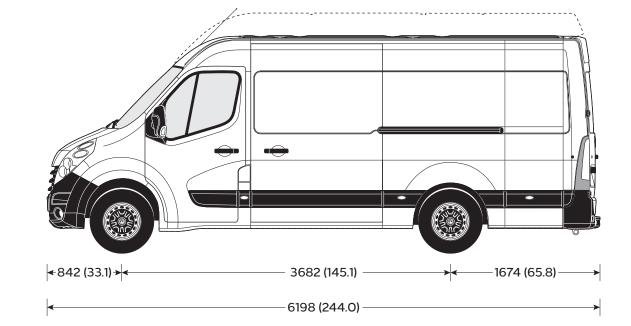
Gross plated weights (including axle weights) quoted on the vehicle plate are to UK plated weight specification and must never be exceeded. For further information please see Glossary of Terms.

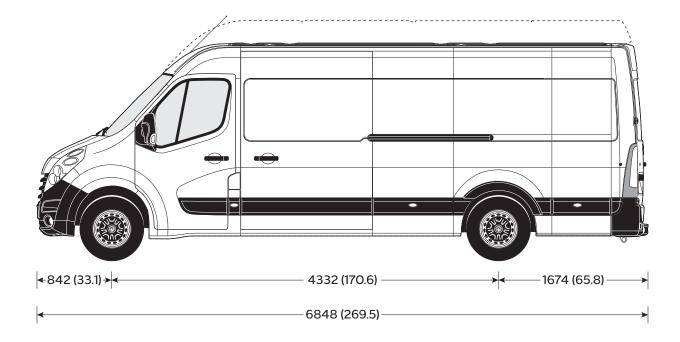
All measurements are in mm (inches) unless stated otherwise. Heights shown unladen.





2470 (97.2) including door mirrors





L3 H2/H3



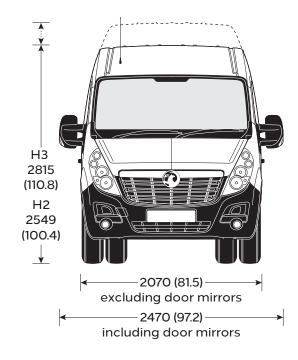
NEW MOVANO RWD DRW PANEL VAN SPECIFICATIONS

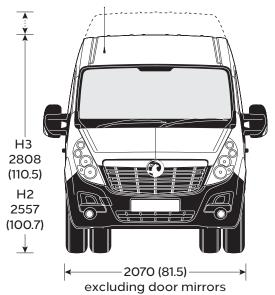
Loadspace Dimensions		L3		L4	
Maximum length		3733 (147.0)		4383 (172.6)	
Maximum width		1765 (69.5) 1765 (69		65 (69.5)	
Width between wheel arches		1080 (42.5)	10	80 (42.5)	
Maximum height – H2		1798 (70.8)	179	98 (70.8)	
Maximum height – H3		2048 (80.6)	20	48 (80.6)	
Loadspace Access					
Side door aperture height		1684 (66.3) 1684 (6		84 (66.3)	
Side door aperture width		1270 (50.0) 1270 (50.0)		70 (50.0)	
Rear door aperture height		1724 (67.9) 1724 (67.9)		24 (67.9)	
Rear door aperture width		1577 (62.1) 1577 (62.1		77 (62.1)	
Loading heights	72	723 (28.4) – 724 (28.5) 717 (28.2		17 (28.2)	
	L3 H2	L3 H3	L4 H2	L4 H3	
Loadspace Volumes cu.m (cu.ft.)					
Panel Van – Maximum	12.4 (438)	14.2 (501)	14.9 (526)	17.0 (600)	
Panel Van – VDA	10.7 (378)	12.0 (424)	12.7 (448)	13.9 (491)	

Plated Weights and Towing Data kg							
		Gross Vehicle	Plated weights		Towing weights		Plated Gross Combination
Model	Weight (GVW)		Front axle	Rear axle	Braked		Weights (GCW)
L3 H2/H3 Panel Van	R3500 DRW	3500	1850	2800	3000	750	6500
L3 H2/H3 Panel Van	R4500 DRW	4500	1850	3200	3000	750	7500
L4 H2/H3 Panel Van	R3500 DRW	3500	1850	2800	3000	750	6500
L4 H2/H3 Panel Van	R4500 DRW	4500	1850	3200	3000	750	7500

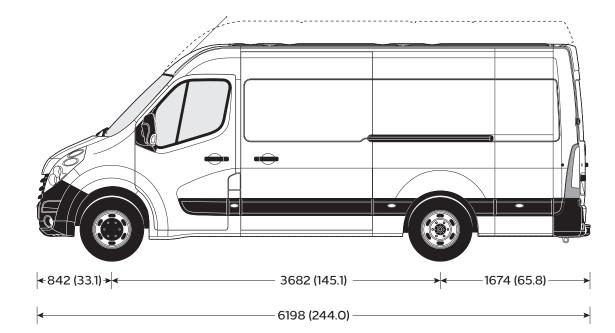
Gross plated weights (including axle weights) quoted on the vehicle plate are to UK plated weight specification and must never be exceeded. For further information please see Glossary of Terms.

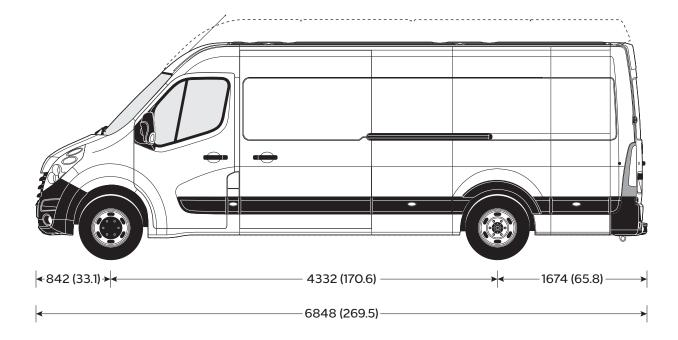
All measurements are in mm (inches) unless stated otherwise. Heights shown unladen.





- 2470 (97.2) including door mirrors








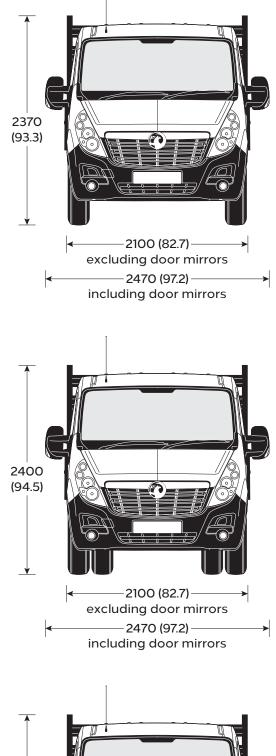
L3 H2/H3

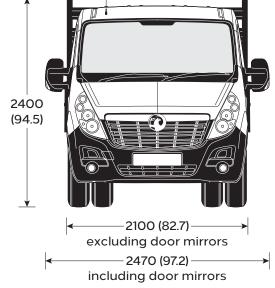


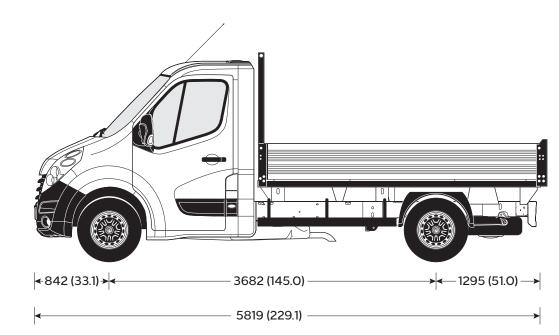
NEW MOVANO TIPPER SPECIFICATIONS

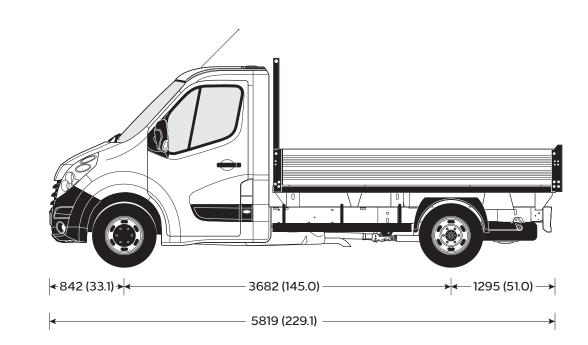
Loadspace Dimensions	L2 FWD	L2 RWD DRW	L3 RWD DRV
Maximum length	3205 (126.2)	3205 (126.2)	3105 (122.2)
Maximum width	2040 (80.3)	2040 (80.3)	2040 (80.3)
Body side height	400 (15.7)	400 (15.7)	400 (15.7)
Loading height (unladen)	1090 (42.9)	1090 (42.9)	1090 (42.9)
Load area sq.m (sq.ft.)	6.5 (69.4)	6.5 (69.4)	6.3 (68.2)

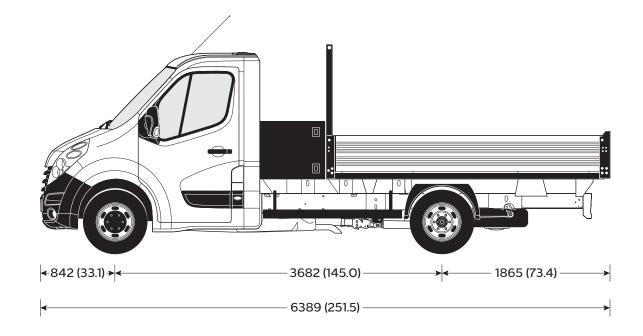















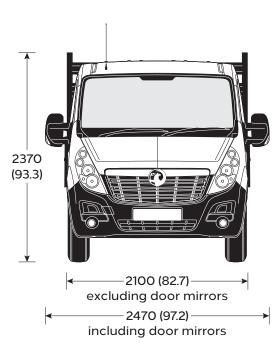


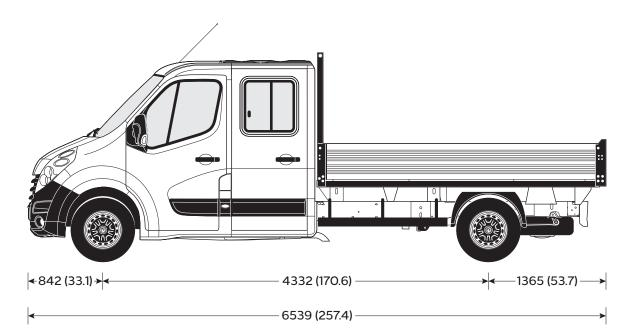


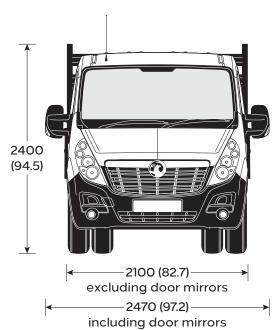
NEW MOVANO CREW CAB TIPPER SPECIFICATIONS

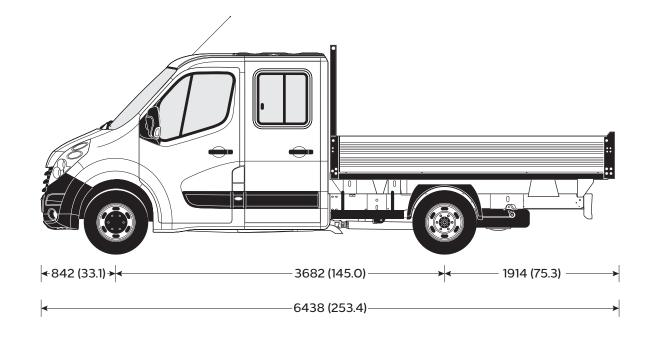
Loadspace Dimensions	L3 FWD	L3 RWD DRV
Maximum length	3205 (126.2)	3105 (122.2)
Maximum width	2040 (80.3)	2040 (80.3)
Body side height	400 (15.7)	400 (15.7)
Loading height (unladen)	1090 (42.9)	1090 (42.9)
Load area sq.m (sq.ft.)	6.5 (69.4)	6.3 (68.2)












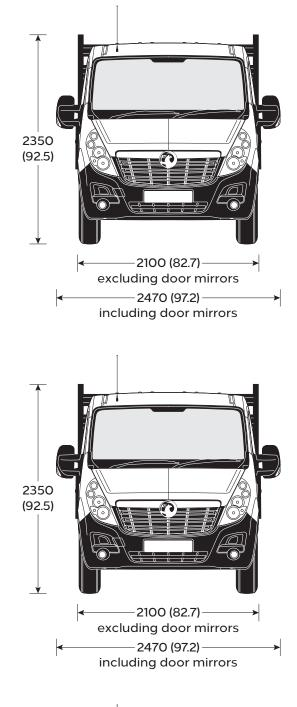


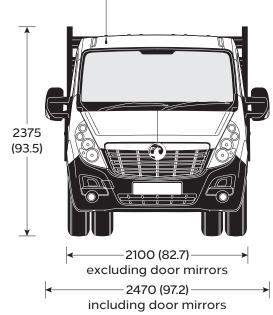


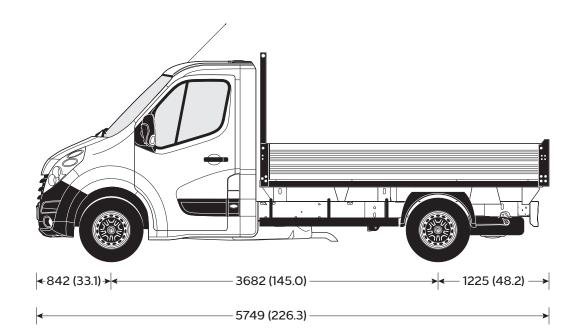
NEW MOVANO DROPSIDE SPECIFICATIONS

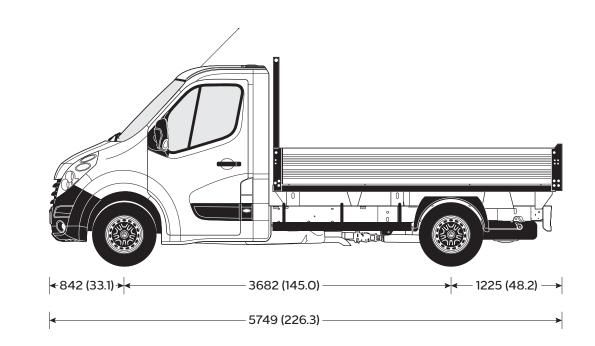
Loadspace Dimensions	L2 FWD	L2 RWD	L2 RWD DRV
Maximum length	3170 (124.8)	3170 (124.8)	3170 (124.8)
Maximum width	2040 (80.3)	2040 (80.3)	2040 (80.3)
Body side height	400 (15.7)	400 (15.7)	400 (15.7)
Loading height (unladen)	1026 (40.4)	1026 (40.4)	1026 (40.4)
Load area sq.m (sq.ft.)	6.5 (70.0)	6.5 (70.0)	6.5 (70.0)

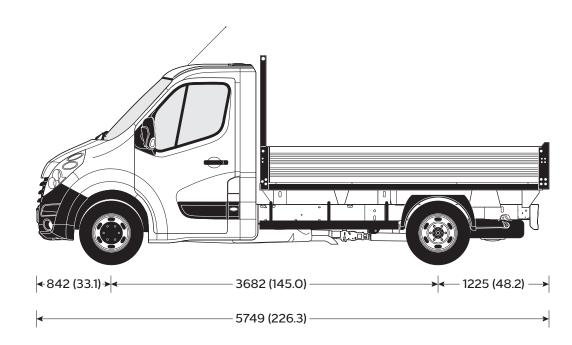












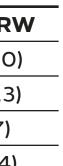


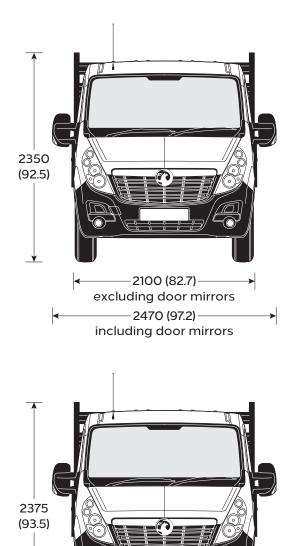


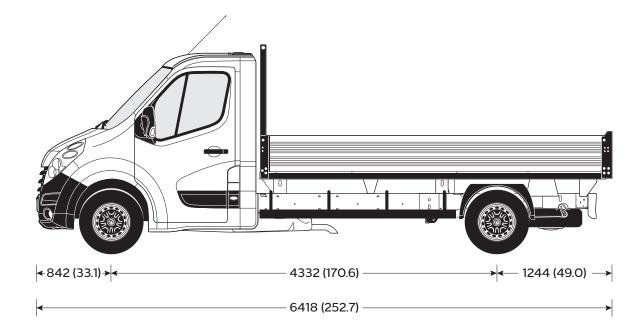


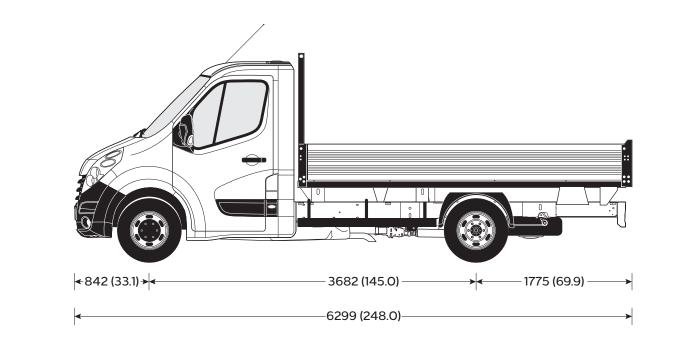
NEW MOVANO DROPSIDE SPECIFICATIONS

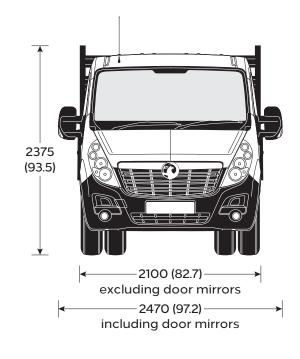
Loadspace Dimensions	L3 FWD	L3 RWD DRW	L4 RWD DRV
Maximum length	3900 (153.5)	3700 (145.7)	4470 (176.0)
Maximum width	2040 (80.3)	2040 (80.3)	2040 (80.3)
Body side height	400 (15.7)	400 (15.7)	400 (15.7)
Loading height (unladen)	1026 (40.4)	1026 (40.4)	1026 (40.4)
Load area sq.m (sq.ft.)	7.8 (83.9)	7.6 (81.8)	8.9 (95.8)





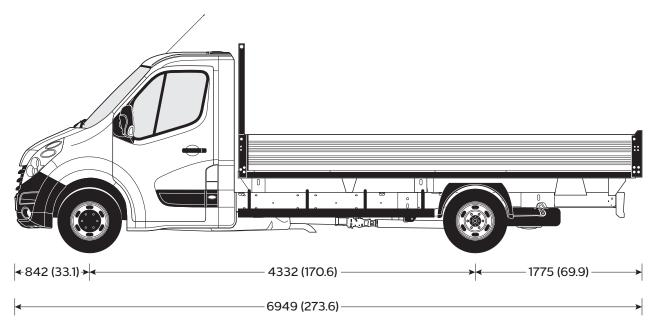






—2100 (82.7)—

excluding door mirrors



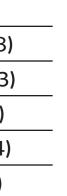


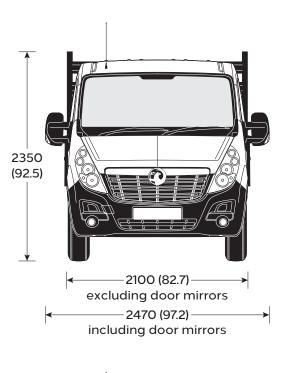


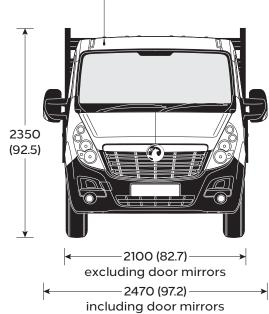


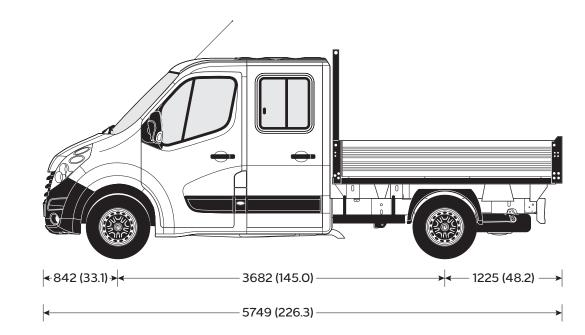
NEW MOVANO DROPSIDE CREW CAB SPECIFICATIONS

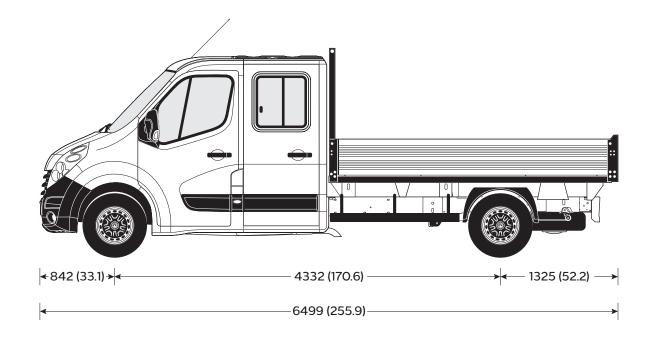
Loadspace Dimensions	L2 FWD	L3 FWD
Maximum length	2501 (98.5)	3170 (124.8)
Maximum width	2040 (80.3)	2040 (80.3)
Body side height	400 (15.7)	400 (15.7)
Loading height (unladen)	1026 (40.4)	1026 (40.4)
Load area sq.m (sq.ft.)	4.9 (52.7)	6.5 (70.0)











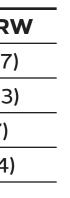


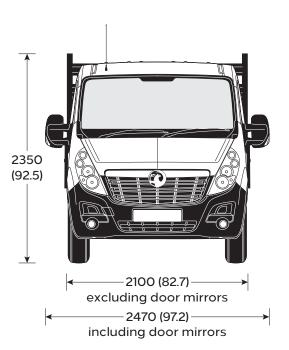


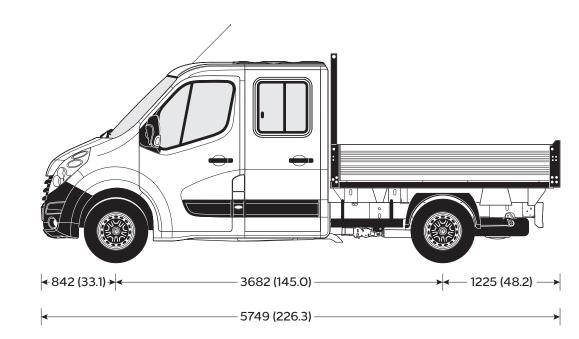


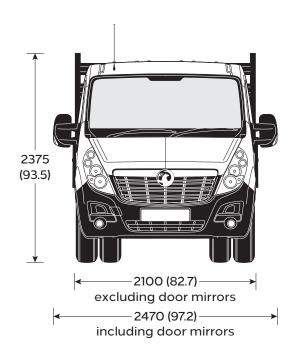
NEW MOVANO DROPSIDE CREW CAB SPECIFICATIONS

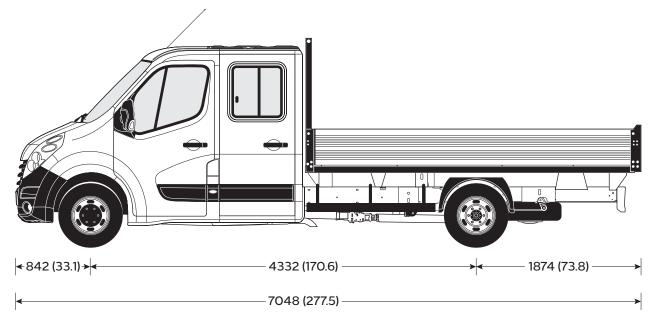
Loadspace Dimensions	L2 RWD	L4 RWD DRV
Maximum length	2501 (98.5)	3702 (145.7)
Maximum width	2040 (80.3)	2040 (80.3)
Body side height	400 (15.7)	400 (15.7)
Loading height (unladen)	1026 (40.4)	1026 (40.4)
Load area sq.m (sq.ft.)	4.9 (52.7)	7.6 (81.8)














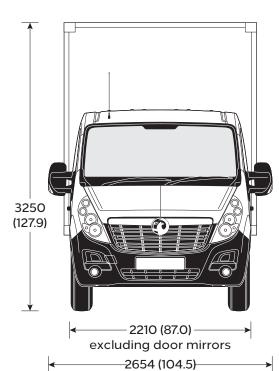


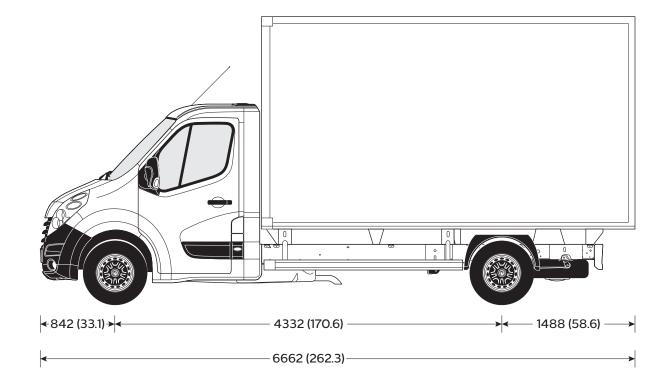


NEW MOVANO BOX VAN SPECIFICATIONS

Loadspace Dimensions	L3 20cu.m FW
Maximum internal length	4100 (161.4)
Maximum internal width	2150 (84.6)
Maximum internal height	2200 (86.6)
Loading height (unladen)	1050 (41.3)
Loadspace Volumes cu.m (cu.ft.)	
VDA method	19.4 (685.1)







Ľ FWD (20cu.m)

NEW MOVANO CHASSIS CAB SPECIFICATIONS

New Movano chassis cab models feature rugged box section chassis rails, featuring wide top sections with built-in mounting points. The bolted rear under-run bar on 4.5T variants provides additional in-built safety, as well as ample margins for additional bodywork while retaining outstanding payloads.

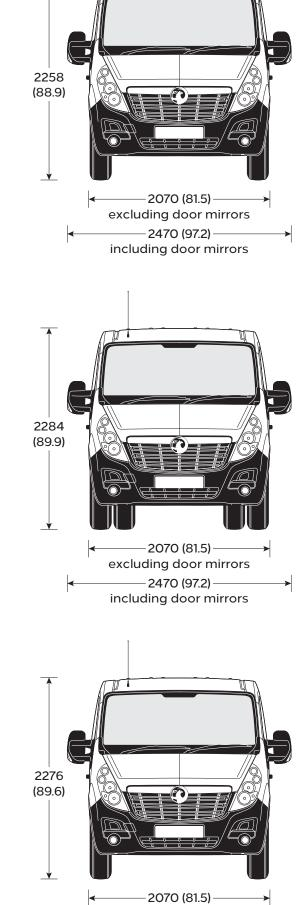
Plated Weights and	d Towing Data kg							
		Gross Vehicle	Plated weights		Towing weights		Plated Gro Combinat	
Model		Weights (GVW)	Front axle	Rear axle	Braked	Un- braked	Weights (GCW)	
L2 H1/L3 H1	F3500	3500	1850	2100	2500	750	6000	
Chassis	R3500	3500	1850	2300	2500	750	6000	
	R3500 DRW	3500	1850	2800	3500	750	7000	
	R4500 DRW	4500	1850	3200	3000	750	7500	

All conversions must follow 'Vauxhall Convertor Requirements' including recommended dimensional data, detailed within Part 1, available at: www.converters-and-groupe-psa.com. The weight of any fitted conversion body will have to be deducted from these figures to establish actual payload and is subject to correct weight distribution. Variations from the recommended dimensions or weights may affect the vehicle's overall centre of gravity and stability. From 29 April 2013 conversion of N1 vehicles was affected by changes to type approval for further information refer to the VCA website (N2 vehicles were affected from 29 October 2014). For further information please contact conversions@vauxhall.co.uk

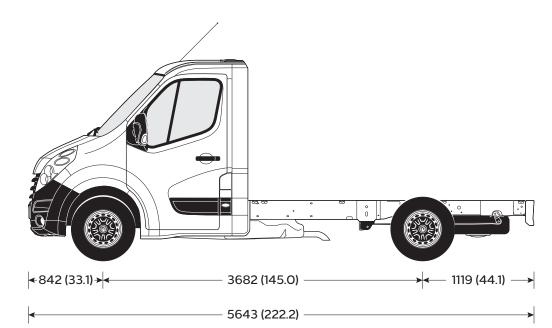
Gross plated weights (including axle weights) quoted on the vehicle plate are to UK plated weight specification and must never be exceeded. For further information please see Glossary of Terms.

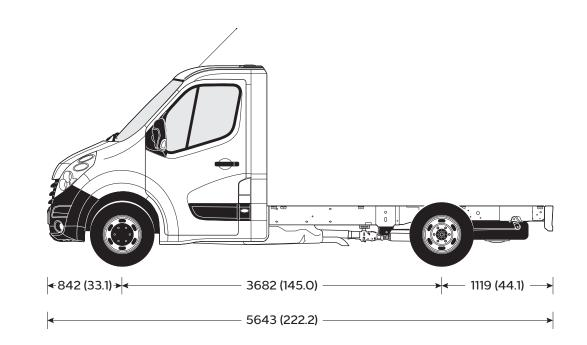
All measurements are in mm (inches) unless stated otherwise. Heights shown unladen.

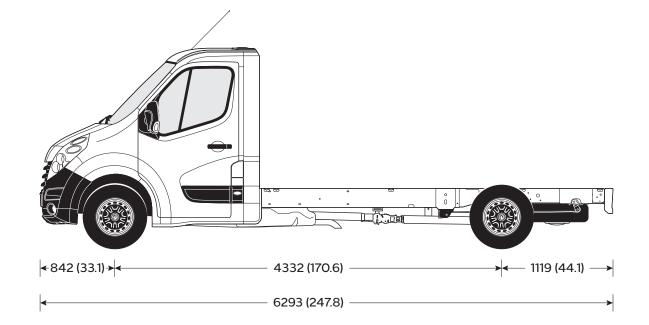
ross ation ts



excluding door mirrors - 2470 (97.2) including door mirrors









Ň RWD. N RWD DRW



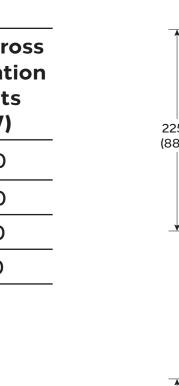
NEW MOVANO CHASSIS CAB SPECIFICATIONS

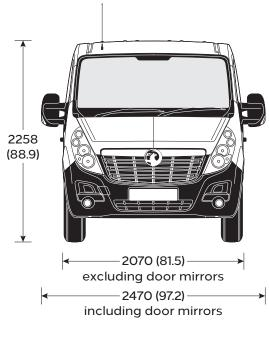
Plated Weights and	d Towing Data kg						
		Gross Vehicle Plated we		weights Towing		weights	Plated Gro Combinati
Model		Weights (GVW)	Front axle	Rear axle	Braked	Un- braked	Weights (GCW)
L3 H1/L4 H1	F3500	3500	1850	2100	2500	750	6000
Chassis	R3500	3500	1850	2300	2500	750	6000
	R3500 DRW	3500	1850	2800	3500	750	7000
	R4500 DRW	4500	1850	3200	3000	750	7500

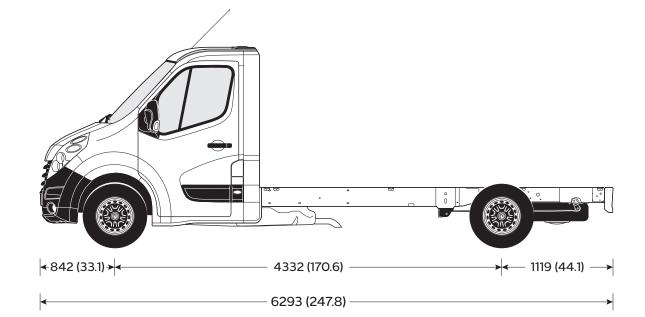
All conversions must follow 'Vauxhall Convertor Requirements' including recommended dimensional data, detailed within Part 1, available at: www.converters-and-groupe-psa.com. The weight of any fitted conversion body will have to be deducted from these figures to establish actual payload and is subject to correct weight distribution. Variations from the recommended dimensions or weights may affect the vehicle's overall centre of gravity and stability. From 29 April 2013 conversion of N1 vehicles was affected by changes to type approval – for further information refer to the VCA website (N2 vehicles were affected from 29 October 2014). For further information please contact conversions@vauxhall.co.uk

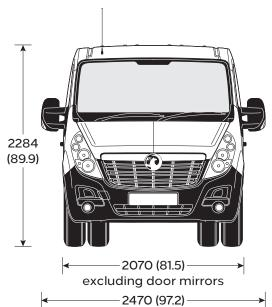
Gross plated weights (including axle weights) quoted on the vehicle plate are to UK plated weight specification and must never be exceeded. For further information please see Glossary of Terms.

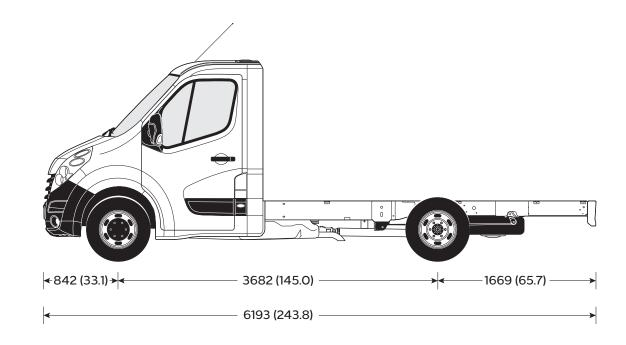
All measurements are in mm (inches) unless stated otherwise. Heights shown unladen.

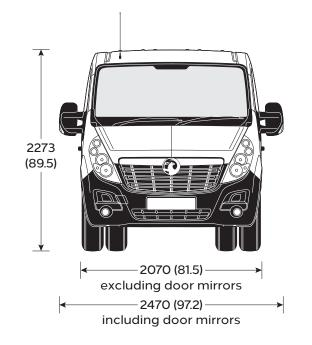


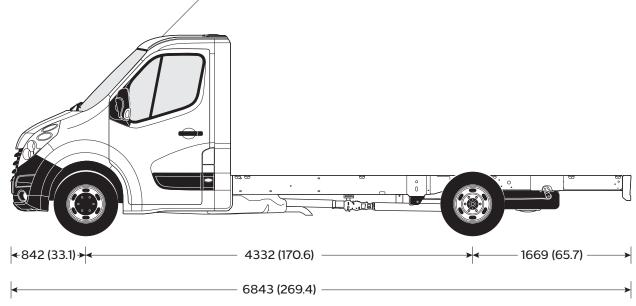


















NEW MOVANO CHASSIS CREW CAB SPECIFICATIONS

Crew cab models provide the same choice of body configurations and GVWs as our chassis cab variants but introduce an added dose of versatility by providing extra accommodation for four additional crew members.

Plated Weights and Te	owing Data kg						
		Gross Vehicle Plated weights Towing weights		Towing weights			
Model		Weights (GVW)	Front axle	Rear axle	Braked	Un- braked	Weights (GCW)
L2 H1/L3 H1	F3500	3500	1850	2100	2500	750	6000
Chassis Crew Cab	R3500	3500	1850	2300	2500	750	6000
	R3500 DRW	3500	1850	2800	3500	750	7000
	R4500 DRW	4500	1850	3200	3000	750	7500

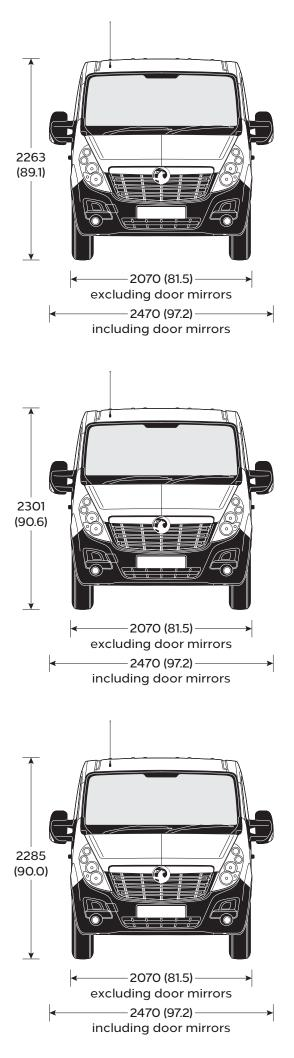
All conversions must follow 'Vauxhall Convertor Requirements' including recommended dimensional data, detailed within Part 1, available at: www.converters-and-groupe-psa.com. The weight of any fitted conversion body will have to be deducted from these figures to establish actual payload and is subject to correct weight distribution. Variations from the recommended dimensions or weights may affect the vehicle's overall centre of gravity and stability. From 29 April 2013 conversion of N1 vehicles was affected by changes to type approval for further information refer to the VCA website (N2 vehicles were affected from 29 October 2014). For further information please contact conversions@vauxhall.co.uk

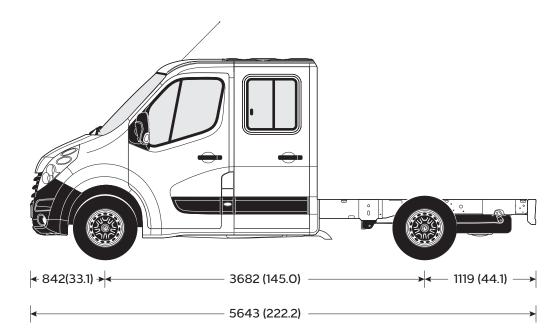
Gross plated weights (including axle weights) quoted on the vehicle plate are to UK plated weight specification and must never be exceeded. For further information please see Glossary of Terms.

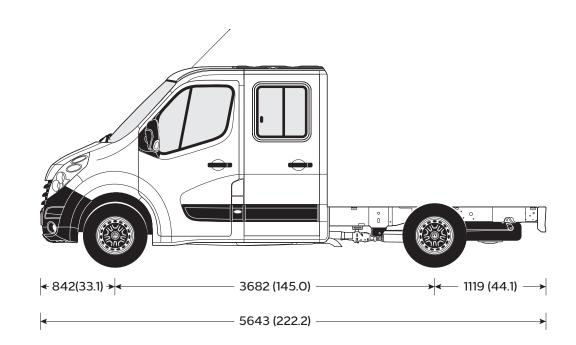
All measurements are in mm (inches) unless stated otherwise. Heights shown unladen.

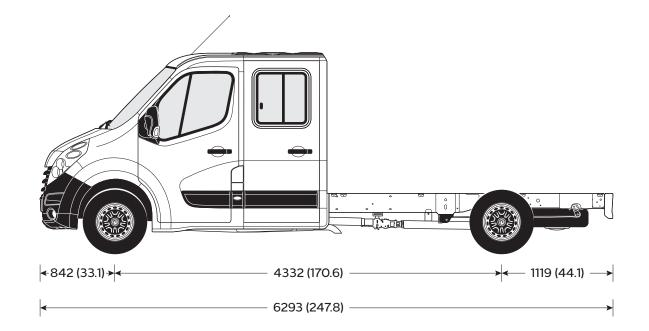


ation ts















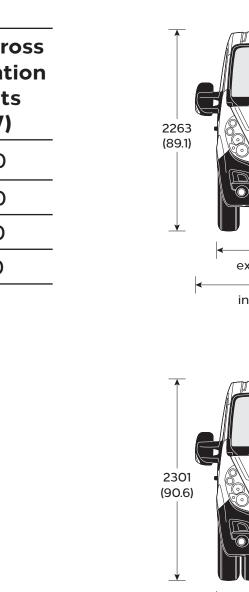
NEW MOVANO CHASSIS CREW CAB SPECIFICATIONS

Plated Weights and Te	owing Data kg						
		Gross Vehicle Plated w	weights	Towing	Towing weights		
Model		Weights (GVW)	Front axle	Rear axle	Braked	Un- braked	Weights (GCW)
L3 H1/L4 H1	F3500	3500	1850	2100	2500	750	6000
Chassis Crew Cab	R3500	3500	1850	2300	2500	750	6000
	R3500 DRW	3500	1850	2800	3500	750	7000
	R4500 DRW	4500	1850	3200	3000	750	7500

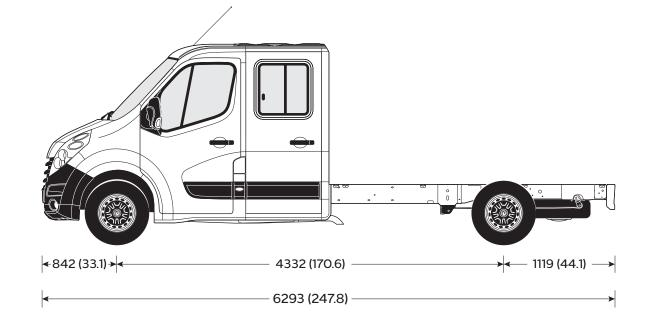
All conversions must follow 'Vauxhall Convertor Requirements' including recommended dimensional data, detailed within Part 1, available at: www.converters-and-groupe-psa.com. The weight of any fitted conversion body will have to be deducted from these figures to establish actual payload and is subject to correct weight distribution. Variations from the recommended dimensions or weights may affect the vehicle's overall centre of gravity and stability. From 29 April 2013 conversion of N1 vehicles was affected by changes to type approval – for further information refer to the VCA website (N2 vehicles were affected from 29 October 2014). For further information please contact conversions@vauxhall.co.uk

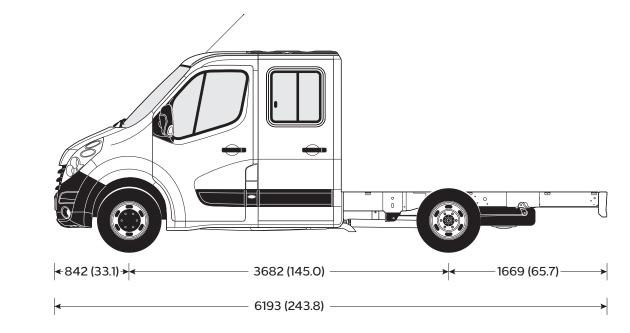
Gross plated weights (including axle weights) quoted on the vehicle plate are to UK plated weight specification and must never be exceeded. For further information please see Glossary of Terms.

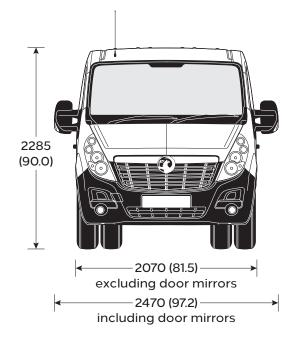
All measurements are in mm (inches) unless stated otherwise. Heights shown unladen.



63 2.1) 2070 (81.5) excluding door mirrors 2470 (97.2)including door mirrors

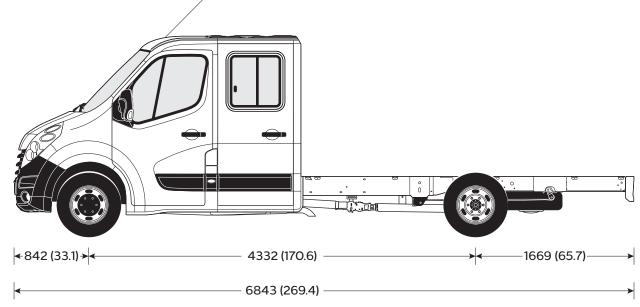






-2070 (81.5) -

excluding door mirrors









NEW MOVANO PLATFORM CAB SPECIFICATIONS

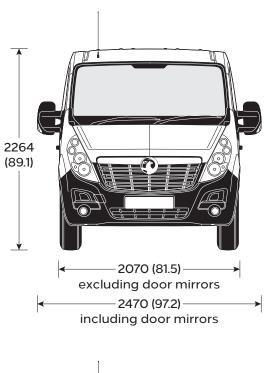
Plated Weights and	Plated Weights and Towing Data kg								
		Gross Vehicle	Plated weights		Towing weights		Plated Gro Combinati		
Model	Weights (GVW)	Front axle	Rear axle	Braked	Un- braked	Weights (GCW)			
L3 H1/L3 H2 Platform Cab	F3500	3500	1850	2100	2500	750	6000		

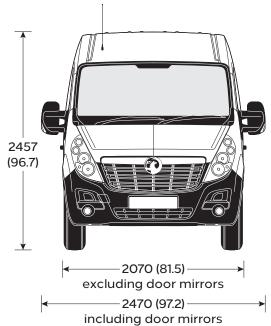
All conversions must follow 'Vauxhall Convertor Requirements' including recommended dimensional data, detailed within Part 1, available at: www.converters-and-groupe-psa.com. The weight of any fitted conversion body will have to be deducted from these figures to establish actual payload and is subject to correct weight distribution. Variations from the recommended dimensions or weights may affect the vehicle's overall centre of gravity and stability. From 29 April 2013 conversion of N1 vehicles was affected by changes to type approval – for further information refer to the VCA website (N2 vehicles were affected from 29 October 2014). For further information please contact conversions@vauxhall.co.uk

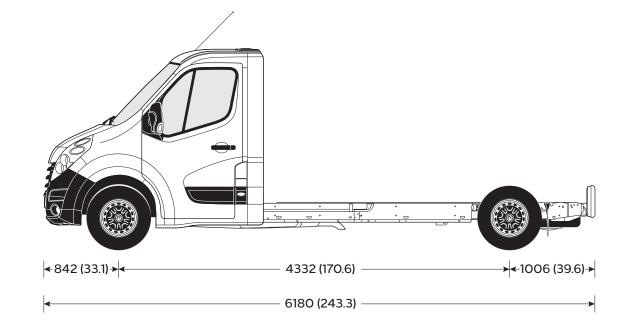
Gross plated weights (including axle weights) quoted on the vehicle plate are to UK plated weight specification and must never be exceeded. For further information please see Glossary of Terms.

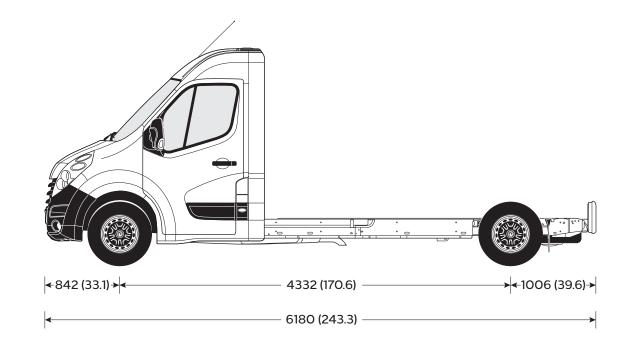
All measurements are in mm (inches) unless stated otherwise. Heights shown unladen.

ross ation ats /)













NEW MOVANO ACCESSORIES

SAFETY	Total (exc. VAT)
Safety pack – first aid kit, warning	
triangle, hi-visibility vest	£25
First aid kit	£13
Warning triangle (Large)	£17
Hi-visibility vest	£8
PRACTICAL	
Spare bulb kit	£18
Stretch tow rope – 3 tonne	£30
Smoker Pack	£63
SECURITY	
Rear window grille – H1	£171
Side sliding door (right) window gril Side sliding door (right) window gril	
– L2, L3, L4	£149
PROTECTION	
Carpet front floor mat	£57
Mudflaps – set of four	
– L1/L2	from £109
Rear-view camera	£311

ROOF CARRIER SYSTEM	Total (e	exc. '
Base carrier (set of 2 bars)		
– H1		£
– H2		£
Aluminium roof rack tray (including r	oller)	
L1H1		£
Aluminium roof rack tray (including r	oller)	
L1H2		£
Aluminium roof rack tray (including r	oller)	_
L2H2		£1,
Aluminium roof rack tray (including r	oller)	
L3H2		£1,
Aluminium roof rack tray (including r	oller)	C 1
L4H2 Alternative in the set of th	- 11 - vA	£1,
Aluminium roof rack tray (including r	oller)	c
- Black L4 H2 Doof Dock tray Stool walkway L1		£ £
Roof Rack tray Steel walkway L1 Roof Rack tray Steel walkway L2		£
Roof Rack tray Steel walkway L2		_ ح
Roof Rack tray Steel walkway L3		£
Roof Rack tray Black Steel walkway L4	4	£
Roof Carrier Ladder H1		£
Roof Carrier Ladder H2		£
TOWING		

Flange tow bar with 13-pin electrics from £656

:. VAT)			
£298 £300			
£961			
£961			
1,079			
1,070			
1,065			
£985			
£289			
£334			
£331			
£328			
£272			
£273			
£292			

GLOSSARY OF TERMS

Plated weight

The maximum weight to which a vehicle or an axle may be loaded, determined either by the design of the components or by legislation. All commercial vehicles must carry a manufacturer's 'plate' showing the vehicle and axle gross 'plated weights'. It is an offence to drive a vehicle in a condition where any of these weights are exceeded.

Minimum Mass

Minimum Mass ('Mass in running order' on Certificate of Conformity and 'Mass in Service' on V5C form) is defined according to European Type Approval and include all fluids, tools and 90% fuel load. It is minimum mass for this variant and does not consider local specification/trim or deletable options (specific to Movano). Weights are also subject to manufacturing tolerances (EU Legislation allows 5% tolerance).

Gross Vehicle Weight (GVW)

The total permissible weight of a vehicle including payload and passengers, as shown on the manufacturer's plate.

Gross Combination Weight (GCW)

The maximum permissible weight of a vehicle, including payload and passengers, combined with the total weight of any trailer it is towing. The maximum GCW weight limit is quoted on the vehicle plate and must not be exceeded.

Payload

The total permissible weight that can be carried without exceeding the vehicle's plated weight. Payload do not include driver but do take into consideration specification/trim level:

Weights are also subject to manufacturing tolerances (EU Legislation allows 5% tolerance). Payload does not consider any additional options that a customer may order.

Roof loads

Combo roof load should not exceed 100kg including the weight of the roof rack/carrier.

- Vivaro roof load should not exceed 170kg including the weight of the roof rack/carrier
- Movano roof load should not exceed 200kg (150kg on H1 models) including the weight of the roof rack/carrier. H3 are not permitted to carry roof loads

Maximum towing weight

The maximum weight of any trailer and its load which may be towed within the limit of the vehicle's plated Gross Combination Weight (GCW). It is based on the ability of the vehicle – at full GCW – to restart on a 12% gradient, which is approximately 1 in 8.3, at sea level. At altitudes above 1500 metres. the engine output may drop with a corresponding reduction in towing capability. It is the operator's responsibility to ensure that the trailer noseweight does not cause the rear axle plated weight of the towing vehicle to be exceeded.

Always fit Vauxhall towing attachments and accessories available from your Vauxhall Commercial Vehicle Retailer. They are designed specifically for Vauxhall models and carry a 12–month warranty.

Light Duty and Heavy Duty cycles

For a Light Duty cycle (EC regulation 715/2007 with designation 'Euro 6') the emissions of the whole vehicle are evaluated whereas for Heavy Duty cycle (EC regulation 595/2009 with designation 'Euro VI') only the engine is bench tested. The requirement of which cycle is necessary is determined by the reference mass of the vehicle. In the case of Movano, reference mass calculations dictate that:

- N1 FWD and M1 FWD are approved as Light Duty
- N1 RWD, N2 RWD and M2 FWD are approved as Heavy Duty

Conversions

With Vivaro a new conversion portal is introduced. This significantly improves the transparency and response of all communication with body-builders, and converters:

www.converters-and-groupe-psa.com

This website contains complete technical guidelines necessary to convert Vauxhall commercial vehicles - New Combo (K9), New Vivaro (KO) and Movano (X62). All vital and fundamental information is now located in one place:

- Conversion Guidelines
- Technical Data
- 3D CAD (coming)
- WLTP guidance
- Body shell ordering

Additionally there is a new Q&A service for technical questions, and the new conversion approval process will also be managed through this portal.

Any converter of Vauxhall product should create an account on this portal including those using IVA as approval process. In fact WLTP will make this necessary.



GLOSSARY OF TERMS

Commercial Vehicle Categories Differences between M1/N1 and M2/ N2 (Vehicles with GVW above 3500kg)

Category M: Passenger carriers Category M1: Vehicles designed and constructed for the carriage of passengers and comprising no more than eight seats in addition to the driver's seat.

Category M2: Vehicles designed and constructed for the carriage of passengers, comprising more than eight seats in addition to the driver's seat, and having a maximum mass not exceeding 5 tonnes.

Category N: Goods vehicles

Category N1: Vehicles designed and constructed for the carriage of goods and having a maximum mass not exceeding 3.5 tonnes.

Category N2: Vehicles designed and constructed for the carriage of goods and having a maximum mass exceeding 3.5 tonnes but not exceeding 12 tonnes.

Specific differences, all M2/N2 require the following:

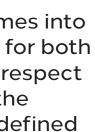
Speed limiter: All M2/N2 vehicles are legally required to be speed limited. M2 to 62mph and N2 to 56mph.

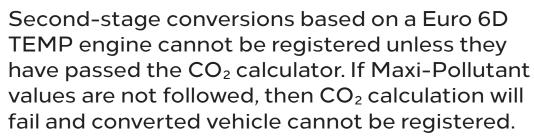
Driver licence: Commercial vehicles with GVV greater than 3.5 tonnes have different license requirements. For any new drivers C1 categor is necessary. Under some circumstances (social purposes for a non-commercial body) it is possible to drive a minibus without a D1 entitlement (Minibus) however eligibility for the exemption should be confirmed with DVSA.

Driver CPC: Driver Certificate of Professional Competence mandates 35 hours of periodic training every 5 years to maintain licence (from September 2014).

Tachograph: It is a legal requirement to administer the activities of drivers subject to EU or AETR drivers' hours rules, and also reco the vehicle's speed, distance and time. A Sma Card is required for digital tachograph and th are available from the DVLA. The tachograph new vehicle must be calibrated within two we of first registration.

V	Operator's Licence: This may also be required	Conversions – WLTP		
Ð	to ensure that vehicles are kept safe and in	There is a mandatory CO ₂ target that comes in		
ry his	good condition at all times. Specifically for M2, PSV (public service vehicle) operator's licence is required. Exemptions in some circumstances may be permitted but this should always be confirmed with DVSA.	effect in 2020. There are specific targets for b cars and light commercial vehicles. With respe to LCVs, Vauxhall will be responsible for the CO ₂ of complete converted vehicle, and define Maxi-Pollutant Values must be respected.		
	MOT Testing: M2/N2 must be tested each year, and vehicle presented with a completed Certificate of Conformity (CoC). This is available from Vauxhall (regdata@gm.com) or from converter in case of second-stage conversion.	These values are: • Mass in Running Order (kg) • Frontal Surface (m ²) • Rolling Resistance Coefficient of tyres (kg/t) • Air Inlet Surface to cool the engine (dm ²)		
the		Conversion Guidelines; Maxi-Pollutant Values and links to CO2 calculator can all		
ord		be found on the converter portal at		
art		www.converters-and-groupe-psa.com		
nese		Second-stage conversions based on a Euro 6		
n of a		TEMP engine cannot be registered unless the		
eeks		have passed the CO ₂ calculator. If Maxi-Pollut values are not followed, then CO ₂ calculation v		





It would be necessary then to change the

conversion.

FURTHER INFORMATION

Vauxhall on-the-road recommended retail prices (RRP)

To eliminate uncertainty about hidden costs incurred when buying a new commercial vehicle, Vauxhall publishes on-the-road prices and these are shown in the pricing tables within this price guide. The prices shown are manufacturer's recommended retail prices (RRP) unless otherwise stated, exclusive of VAT (currently at a rate of 20% which may be payable). These prices include the recommended cost of number plates, delivery to a Vauxhall Retailer of £583.33 (£700.00 including VAT), 12 months' Government Vehicle Excise Duty* and the DVLA new vehicle first registration fee of £55.00*.

Please note: The RRP does not include fuel supplied by the Retailer, motor insurance or any other goods or services supplied by agreement between the Retailer and customer.

Price protection for all Vauxhalls

Order a new Vauxhall for build in the current model year (as confirmed by your Retailer) for delivery no more than three months in advance and the price you are quoted is the price you pay. This is irrespective of any subsequent price rises between placing your order and delivery of your new commercial vehicle, but you must take delivery as soon as the commercial vehicle is available. Vauxhall Motors Limited is not liable for price adjustments caused by Government changes in the rate of VAT (currently 20%), Vehicle Excise Duty, DVLA new vehicle first registration fee or by any other applicable legislation or regulations.

In the event of an accident...

Vauxhall Accident Management helps keep you mobile following an accident. Benefits include vehicle recovery, Vauxhall-approved repairs and contacting your insurer. For more details, visit www.vauxhall.co.uk/AccidentManagement

Vehicle Excise Duty

The amount of Vehicle Excise Duty (road funclicence) payable on new commercial vehicles varies depending on gross vehicle weight (GV and European standard emissions compliance as shown below*.

Up to 3500kg GVW	£260
Over 3500kg GVW	£165

*Correct at time of publication.

Customer Care Commitment

For added peace of mind, Vauxhall has an innovative Customer Care Commitment** tha offers the following:

- Three-year vehicle warranty consisting of a cyear/unlimited mileage manufacturer's warrand a second and third year manufacturer's warranty with a 60,000 miles (Combo) and 100,000 miles (Vivaro and Movano) limitatio
- Vauxhall Assistance for 12 months from first registration
- Five years' body panel anti-perforation warra
- **Warranty is only on vehicles sourced from Vauxhall Motors Limited. Terms and conditions apply – please see your Vaux Retailer for details.

Vauxhall Assistance

Vauxhall Assistance is provided automatically with every new Vauxhall Commercial Vehicle for 12 months from first registration and covers everything from accidents, mechanica breakdown to flat tyres. With Vauxhall Assista help is literally just a free[†] phone call away, 24 hours a day, 365 days a year! [†]Mobile phone users will be charged at their standard tariff.

Mobile phone users will be charged at their standard i

Vauxhall Extended Warranty

For complete peace of mind Vauxhall offers an extended warranty that can be purchased on an annual basis following the expiry of the original new vehicle warranty. It covers most mechanical

nd s	and electrical components. Terms and conditions apply, for further details please contact your local Vauxhall Retailer.	• Fully • We u				
GVW) nce,	Protecting the environment Our products are increasingly winning environmental awards, both through the use	equij • Full a techi				
60.00	of more recycled materials and by becoming	We ar				
65.00	cleaner and more efficient. For information on Vauxhall's efforts to achieve an environmentally	• Our i price				
	sustainable future, including information on	We ar				
	Design for Recycling, take-back of End-of-Life Vehicles (ELVs), and the recycling of ELVs, see	• We v repai				
hat	www.vauxhall.co.uk/recycling	genu				
	Van Business Centres	We ar				
a one-	Keeping your van on the road. We know how	• Flexi • 'One				
rranty s	important your van is to you, that's why we're geared up to minimise your downtime.	Vaux				
	Our nationwide Van Business Centres provide	• While				
ion st	fast, convenient value for money servicing, repairs and MOTs.	batte • Free				
rranty	 All work is carried out by Vauxhall trained 	annu We ar				
ors	technicians using only genuine partsNo appointments are required for diagnosis	• 25 pc				
auxhall	and we offer a 'while you wait' service	• No o				
	We have all the expertise required and will	essei • Free				
lly	spare no effort to get you back in business	upgr				
е	as soon as possible.	• Free				
cal	Vauxhall Service Plan Vauxhall Retailers offer a great service for owners	• Free annu				
stance	of all Vauxhall vehicles. Value for money, regular	^{††} A radiu				
24	offers and free check-ups, combined with the	For m				
f.	peace of mind that comes from using Vauxhall- trained technicians and genuine parts, help keep					
	your vehicle in peak condition at all times. Every	locatio call 0 3				
an	Vauxhall Retailer supports our customer promise:	found				
n an						

We are Vauxhall experts

- Fully Vauxhall-trained technicians
- We use Vauxhall approved diagnostic equipment and specialist tools
- Full access to Vauxhall repair databases and technical centres

We are transparent

• Our invoicing will clearly set out the work at the price agreed with no hidden extras

We are never beaten on price

 We will match any written like for like service/ repair quote from a local^{††} competitor using genuine repair methods and parts

We are convenient

- Flexible booking times to suit you
- 'One-stop shop' for every type of Vauxhall service
- While you wait facility on stocked tyres, batteries and exhausts
- Free courtesy vehicle or local collection with annual services and warranty work

We are thorough

- 25 point safety check with any workshop visit
- No obligation advice on essential and nonessential work
- Free check for safety enhancements and upgrades to your vehicle and software
- Free 'Wash and Vac' with every annual service
- Free fitting of wipers and external bulbs with annual services

⁺⁺A radius of five miles/20 minutes from your Vauxhall Retailer.

For more product information

For further information on the Vauxhall range or location of your nearest Vauxhall Retailer please call **0345 600 1500**. Alternatively, details can be found on our website at **www.vauxhall.co.uk**

Take the next step:



Join us online:

Discover the full Vauxhall range at vauxhall.co.uk >

Privacy Policy: For full details please visit vauxhall.co.uk/privacy

The invoice price, including delivery to Retailer, factory-fitted options, accessories fitted by the Retailer and number plates, is subject to VAT. Some feature descriptions in this guide may refer to, and some illustrations may show, optional equipment not included in the standard delivery. The information contained in this guide was accurate at the time of publication. We reserve the right to make changes in design and equipment. Please note that Vauxhall Retailers are not the agents of Vauxhall Motors Limited and are not authorised to bind Vauxhall Motors Limited by any specific or implied undertaking or representation. It is advisable to ensure that your motor insurance policy provides adequate cover for additional fitted options and accessories. The colours in this guide are only approximate actual colours. Illustrated optional equipment is available at extra charge. Availability, technical features and equipment provided on our vehicles can vary by model. For precise information on the equipment provided on our vehicles, please contact your local Vauxhall Retailer.

Published 15 January 2020 ©2020 Vauxhall Motors Limited Vauxhall Motors Limited, Luton LU4 9TT



