LCV RANGE

Price and Specification Guide | 24 July 2019 | Model Year 2020





Vew Vivar



CONTENTS To find the information you want use the links below to navigate around the guide:

NEW COMBO CARGO

Range Highlights >

Models >

Prices, Weights, Fuel Economy and Emissions >

Features/Options >

Exterior Colours >

Wheels and Tyres >

Specifications >

Dimensions >

Accessories >

NEW VIVARO

Range Highlights >

Models >

Prices, Weights, Fuel Economy and Emissions >

Features/Options >

Exterior Colours >

Wheels and Tyres >

Specifications >

Dimensions >

NEW MOVANO

Prices, Weights, Fuel Economy and Emissions >

Features/Options >

Exterior Colours >

Wheels and Tyres >

Specifications >

Dimensions >

Accessories >

GLOSSARY OF TERMS >

FURTHER INFORMATION >



NEW COMBO CARGO RANGE HIGHLIGHTS



VX_COMV_29785

EDITION

OTR from £17,278.33*

Standard features include:

Infotainment:

- AM/FM/DAB digital radio, Bluetooth[®] audio streaming, Bluetooth[®] mobile phone portal, USB audio connection with 3.5-inch display
- Vauxhall Connect

Interior convenience/styling:

• Steering column adjustable for reach and rake

Exterior convenience/styling:

- Electrically adjustable/heated door mirrors
- Electrically operated front windows
- Nearside sliding side-access door L1 models
- Nearside and offside sliding side-access doors
- L2 models
- Twin solid rear doors
- Emergency tyre inflation kit
- Side-protection mouldings

Safety/security:

- Driver's airbag
- Anti-lock braking system
- Hill start assist
- Full-height steel bulkhead
- Daytime running lights
- Automatic lighting control
- Remote control central deadlocking
- Keyless entry and start standard on automatic models
- Engine deadlock immobiliser
- Electronically protected audio equipment



VX_COMV_28911

SPORTIVE OTR from £18,628.33*

Features over Edition:

Interior convenience/styling:

- Steering wheel mounted audio controls
- Air conditioning
- Driver's top-lidded glovebox
- Height-adjustable driver's seat
- Four-way adjustable passenger's seat
- Driver's seat with manual lumbar adjustment
- Electronic cruise control

Exterior convenience/styling:

- Rear parking distance sensors
- Body-colour front and rear bumpers
- Metallic paint
- 16-inch steel wheels with 185/65 R16 tyres with full-diameter wheel trims

Security:

• Remote control security alarm system

Crew Van (Edition and Sportive) models additionally feature:

- Two-position moveable ladder frame bulkhead
- Three-seat second-row bench
- Lap and diagonal inertia-reel seatbelts
- Nearside and offside sliding side-access doors



OTR from £20,653.33*

Features over Sportive:

Infotainment:

LE NAV

- Navi IntelliLink
- 8-inch colour touchscreen
- Satellite navigation system

Exterior convenience/styling:

- Body-colour side-protection mouldings
- Body-colour door handles
- Body-colour sliding side-access door rail cover
- Front fog lights
- Protective front skid plate
- 16-inch alloy wheels with 205/60 R16 tyres

<section-header>

L1 PANEL VAN ON-THE-ROAD PRICES		
EURO 6D (6.3)	OTR RRP exc. VAT	CO₂(g/km)
Petrol		
2000 1.2 (110PS) Turbo Start/Stop	£17,628.33	124
EURO 6D TEMP (6.2)		
Diesel		
2000 1.5 (75PS) Turbo D	£17,278.33	111
2000 1.5 (100PS) Turbo D Start/Stop	£18,103.33	107
2000 1.5 (130PS) Turbo D Start/Stop	£18,753.33	117
2000 1.5 (130PS) Turbo D Start/Stop automatic	£20,703.33	114
2300 1.5 (75PS) Turbo D	£17,628.33	114
2300 1.5 (100PS) Turbo D Start/Stop	£18,453.33	110
2300 1.5 (130PS) Turbo D Start/Stop	£19,103.33	117
2300 1.5 (130PS) Turbo D Start/Stop automatic	£21,053.33	114
L2 PANEL VAN ON-THE-ROAD PRICES		
EURO 6D TEMP (6.2)		
Diesel		
2300 1.5 (100PS) Turbo D Start/Stop	£19,353.33	110
2300 1.5 (130PS) Turbo D Start/Stop automatic	£21,953.33	114

Please note: On-the-road recommended retail prices (RRP) include number plates and delivery to retailer of £583.33, 12 months' Vehicle Excise Duty (£260.00) and new vehicle first registration fee of £55.00. Excludes fuel and insurance.





VX_COMV_28951

FEATURES

Infotainment:

- AM/FM/DAB digital radio
- Bluetooth[®] audio streaming
- Bluetooth® mobile phone portal
- USB audio connection
- Four speakers
- Vauxhall Connect

Interior convenience/styling:

- Steering column adjustable for reach and rake
- Full-width overhead storage shelf
- Four-way adjustable driver's seat
- Front passenger's seat with underseat storage

Exterior convenience/styling:

- Electrically adjustable/heated door mirrors
- Electrically operated front windows with one-touch facility
- Nearside sliding side-access door
- Twin solid rear doors
- Emergency tyre inflation kit
- Side-protection mouldings
- 15-inch steel wheels with 195/65 R15 tyres with centre caps (2000 models)
- 16-inch steel wheels with 205/60 R16 tyres with centre caps (2300 models)

Safety/security:

- Driver's airbag
- Height-adjustable front lap and diagonal inertia-reel seatbelts
- Electronic stability programme with traction control
- Anti-lock braking system
- Full-height steel bulkhead
- Hill start assist
- Daytime running lights
- Remote control central deadlocking
- Keyless entry and start standard on automatic models
- Engine deadlock immobiliser
- Electronically protected audio equipment



SPORTIVE



L1 PANEL VAN ON-THE-ROAD PRICES				
EURO 6D (6.3)	OTR RRP exc. VAT	CO₂(g/km		
Petrol				
2000 1.2 (110PS) Turbo Start/Stop	£18,978.33	124		
EURO 6D TEMP (6.2)				
Diesel				
2000 1.5 (75PS) Turbo D	£18,628.33	111		
2000 1.5 (100PS) Turbo D Start/Stop	£19,453.33	107		
2000 1.5 (130PS) Turbo D Start/Stop	£20,103.33	117		
2000 1.5 (130PS) Turbo D Start/Stop automatic	£22,003.33	114		
2300 1.5 (100PS) Turbo D Start/Stop	£19,803.33	110		
L2 PANEL VAN ON-THE-ROAD PRICES				
EURO 6D TEMP (6.2)				
Diesel				
2300 1.5 (100PS) Turbo D Start/Stop	£20,703.33	110		

Please note: On-the-road recommended retail prices (RRP) include number plates and delivery to retailer of £583.33, 12 months' Vehicle Excise Duty (£260.00) and new vehicle first registration fee of £55.00. Excludes fuel and insurance.





VX_COMV_28952

FEATURES

Infotainment:

- AM/FM/DAB digital radio
- Bluetooth[®] audio streaming
- Bluetooth[®] mobile phone portal
- USB audio connection
- Four speakers
- Vauxhall Connect

Interior convenience/styling:

- Air conditioning
- Driver's top-lidded glovebox
- Six-way adjustable driver's seat with manual lumbar adjustment, armrest and underseat storage tray
- Four-way adjustable front passenger's seat
- Full-width overhead storage shelf
- Electronic cruise control
- Steering wheel mounted audio controls
- Steering column adjustable for reach and rake

Exterior convenience/styling:

- Electrically adjustable/heated door mirrors
- Electrically operated front windows with one-touch facility
- Nearside sliding side-access door
- Rear parking distance sensors
- Body-colour front and rear bumpers
- Twin solid rear doors Metallic paint
- 16-inch steel wheels with 185/65 R16 tyres with full-diameter wheel trims
- Emergency tyre inflation kit

Safety/security:

- Driver's airbag
- Height-adjustable front lap and diagonal inertia-reel seatbelts
- Electronic stability programme with traction control
- Anti-lock braking system
- Full-height steel bulkhead Hill start assist
- Daytime running lights
- Remote control central deadlocking
- Remote control security alarm system
 Koyloss optry and start standard op
- Keyless entry and start standard on automatic models
- Engine deadlock immobiliser
- Electronically protected audio equipment



LIMITED EDITION NAV



VX_COMV_28954

L1 PANEL VAN ON-THE-ROAD PRICES		
EURO 6D TEMP (6.2)	OTR RRP exc. VAT	CO₂(g/km)
Diesel		
2000 1.5 (100PS) Turbo D Start/Stop	£20,653.33	107
2000 1.5 (130PS) Turbo D Start/Stop	£21,303.33	117
2300 1.5 (100PS) Turbo D Start/Stop	£21,003.33	110
L2 PANEL VAN ON-THE-ROAD PRICES		
EURO 6D TEMP (6.2)		
Diesel		
2300 1.5 (100PS) Turbo D Start/Stop	£21,903.33	110

Please note: On-the-road recommended retail prices (RRP) include number plates and delivery to retailer of £583.33, 12 months' Vehicle Excise Duty (£260.00) and new vehicle first registration fee of £55.00. Excludes fuel and insurance.





FEATURES

Infotainment:

- Navi IntelliLink system
- Fully integrated European sat nav system
- 8-inch colour touchscreen
- Voice control
- AM/FM/DAB digital radio
- Bluetooth[®] audio streaming
- Bluetooth[®] mobile phone portal
- USB audio connection
- Second USB charging connection
- Four speakers
- Vauxhall Connect

Interior convenience/styling:

- Air conditioning
- Driver's top-lidded glovebox
- Six-way adjustable driver's seat with manual lumbar adjustment, armrest and underseat storage tray
- Four-way adjustable front passenger's seat
- Full-width overhead storage shelf
- Electronic cruise control
- Steering wheel mounted audio controls
- Steering column adjustable for reach and rake

Exterior convenience/styling:

- Electrically adjustable/heated door mirrors
- Electrically operated front windows with one-touch facility
- Nearside sliding side-access door
- Rear parking distance sensors
- Body-colour door mirrors
- Body-colour side-protection mouldings
- Body-colour door handles
- Body-colour sliding side-access door rail cover
- Body-colour front and rear bumpers
- Front fog lights
- Protective front skid plate
- Twin solid rear doors Metallic paint
- 16-inch alloy wheels with 205/60 R16 tyres

Safety/security:


- Driver's airbag
- Height-adjustable front lap and diagonal inertia-reel seatbelts
- Electronic stability programme with traction control
- Anti-lock braking system
- Full-height steel bulkhead Hill start assist
- Daytime running lights
- Remote control central deadlocking
- Remote control security alarm system
- Engine deadlock immobiliser
- Electronically protected audio equipment



CREW VAN VX_COMV_28907 **L2 CREW VAN EDITION ON-THE-ROAD PRICES** OTR RRP exc. VAT CO₂(g/km) **EURO 6D TEMP (6.2)** Diesel 2300 1.5 (100PS) Turbo D Start/Stop £20,353.33 113 **L2 CREW VAN SPORTIVE ON-THE-ROAD PRICES EURO 6D TEMP (6.2)** Diesel 2300 1.5 (100PS) Turbo D Start/Stop £21,703.33 113

Please note: On-the-road recommended retail prices (RRP) include number plates and delivery to retailer of £583.33, 12 months' Vehicle Excise Duty (£260.00) and new vehicle first registration fee of £55.00. Excludes fuel and insurance.

The Combo Crew Van is classified as a Commercial Vehicle (Category N). It is not pre-approved for VAT reclaimable status and it is advisable that customers consult their local HMRC Office or visit www.hmrc.gov.uk for further details



- USB audio connection
- Four speakers
- Vauxhall Connect

Interior convenience/styling:

- Steering column adjustable for reach and rake
- Full-width overhead storage shelf
- Four-way adjustable driver's seat
- Four-way adjustable, folding front passenger's seat
- Three-seat second-row bench
- Vinyl load floor covering

Exterior convenience/styling:

- Electrically adjustable/heated door mirrors
- Electrically operated front windows with one-touch facility
- Nearside and offside sliding side-access doors
- Twin solid rear doors Emergency tyre inflation kit
- Side-protection mouldings
- 16-inch steel wheels with 205/60 R16 tyres with centre caps

Safety/security:

- Driver's airbag
- Height-adjustable front lap and diagonal inertia-reel seatbelts

- Hill start assist Daytime running lights
- Remote control central deadlocking
- Engine deadlock immobiliser
- Electronically protected audio equipment

SPORTIVE MODELS ADDITIONALLY FEATURE

Security:

• Remote control security alarm system

Interior convenience/styling:

- Steering wheel mounted audio controls
- Air conditioning
- Driver's top-lidded glovebox
- Height-adjustable driver's seat
- Manual lumbar adjustment
- Electronic cruise control

Exterior convenience/styling:

- Rear parking distance sensors
- Body-colour front and rear bumpers
- Metallic paint
- 16-inch steel wheels with 205/60 R16 tyres with full-diameter wheel trims

NEW COMBO CARGO PANEL VAN PRICES

					····· · · · · · · · · · · · · · · · ·				
	Fuel type	Minimum Mass (kg)*	Maximum indicative payload (kg)*	Urban driving	Extra-urban driving	Combined figure	CO₂ (g/km)#	Price (£) exc. VAT	On-the-road RRP (£) exc. VA
L1 EDITION PANEL VAN EURO 6D (6.3)									
2000 1.2 (110PS) Start/Stop	Petrol	1280	735	45.5 (6.2)	57.6 (4.9)	52.3 (5.4)	124	16,730.00	17,628.33
L1 EDITION PANEL VAN EURO 6D TEMP (6.2)									
2000 1.5 (75PS) Turbo D	Diesel	1395	660	60.1 (4.7)	72.4 (3.9)	67.2 (4.2)	111	16,380.00	17,278.33
2000 1.5 (100PS) Turbo D Start/Stop	Diesel	1395	665	64.2 (4.4)	72.4 (3.9)	68.8 (4.1)	107	17,205.00	18,103.33
2000 1.5 (130PS) Turbo D Start/Stop	Diesel	1437	658	57.6 (4.9)	68.8 (4.1)	64.2 (4.4)	117	17,855.00	18,753.33
2000 1.5 (130PS) Turbo D Start/Stop automatic	Diesel	1451	654	61.4 (4.6)	67.2 (4.2)	65.6 (4.3)	114	19,805.00	20,703.33
2300 1.5 (75PS) Turbo D	Diesel	1430	985	57.6 (4.9)	70.6 (4.0)	65.6 (4.3)	114	16,730.00	17,628.33
2300 1.5 (100PS) Turbo D Start/Stop	Diesel	1436	984	62.8 (4.5)	70.6 (4.0)	67.2 (4.2)	110	17,555.00	18,453.33
2300 1.5 (130PS) Turbo D Start/Stop	Diesel	1458	987	57.6 (4.9)	68.8 (4.1)	64.2 (4.4)	117	18,205.00	19,103.33
2300 1.5 (130PS) Turbo D Start/Stop automatic	Diesel	1470	985	61.4 (4.6)	67.2 (4.2)	65.6 (4.3)	114	20,155.00	21,053.33

Fuel economy mpg (litres/100km)#

Please note: On-the-road recommended retail prices (RRP) include number plates and delivery to retailer of £583.33, 12 months' Vehicle Excise Duty (£260.00) and new vehicle first registration fee of £55.00. Excludes fuel and insurance.

All Combo Vans include BlueInjection. Vehicles with BlueInjection technology will need regular AdBlue[®] top-ups also between servicing requirements. An indicator integrated into the on-board computer will warn you when you need to top up. More information under www.vauxhall.co.uk/adblue In accordance with regulations R (EC) No. 715/2007 and R (EC) No. 692/2008 (in the versions respectively applicable).

[#]Fuel consumption data and CO₂ emission data are determined using the Worldwide harmonized Light vehicles Test Procedure (WLTP), and the relevant values are translated back to allow the comparability into NEDC, according to regulations R (EC) No. 715/2007, R (EU) No. 2017/1153 and R (EU) No. 2017/1151. The values do not take into account in particular use and driving conditions, equipment or options and may vary depending on the format of tyres. For more information on official fuel consumption and CO₂ emission values, please read the guidelines at http://vanfueldata.dft.gov.uk/

*Minimum Mass for standard vehicles include coolant, oil and 90% full fuel tank. They will vary according to the vehicle specification (including trim, options and accessories) with a corresponding variation in payload.

ad VAT

NEW COMBO CARGO PANEL VAN PRICES

	Fuel type	Minimum Mass (kg)*	Maximum indicative payload (kg)*	Urban driving	Extra-urban driving	Combined figure	CO₂ (g/km)#	Price (£) exc. VAT	On-the-road RRP (£) exc. VA
L1 SPORTIVE PANEL VAN EURO 6D (6.3)									
2000 1.2 (110PS) Start/Stop	Petrol	1280	735	45.5 (6.2)	57.6 (4.9)	52.3 (5.4)	124	18,080.00	18,978.33
L1 SPORTIVE PANEL VAN EURO 6D TEMP (6.2)									
2000 1.5 (75PS) Turbo D	Diesel	1395	660	60.1 (4.7)	72.4 (3.9)	67.2 (4.2)	111	17,730.00	18,628.33
2000 1.5 (100PS) Turbo D Start/Stop	Diesel	1395	665	64.2 (4.4)	72.4 (3.9)	68.8 (4.1)	107	18,555.00	19,453.33
2000 1.5 (130PS) Turbo D Start/Stop	Diesel	1437	658	57.6 (4.9)	68.8 (4.1)	64.2 (4.4)	117	19,205.00	20,103.33
2000 1.5 (130PS) Turbo D Start/Stop automatic	Diesel	1451	654	61.4 (4.6)	67.2 (4.2)	65.6 (4.3)	114	21,105.00	22,003.33
2300 1.5 (100PS) Turbo D Start/Stop	Diesel	1436	984	62.8 (4.5)	70.6 (4.0)	67.2 (4.2)	110	18,905.00	19,803.33
L1 LIMITED EDITION NAV PANEL VAN EURO 6D TEMP	9 (6.2)								
2000 1.5 (100PS) Turbo D Start/Stop	Diesel	1395	665	64.2 (4.4)	72.4 (3.9)	68.8 (4.1)	107	19,755.00	20,653.33
2000 1.5 (130PS) Turbo D Start/Stop	Diesel	1437	658	57.6 (4.9)	68.8 (4.1)	64.2 (4.4)	117	20,405.00	21,303.33
2300 1.5 (100PS) Turbo D Start/Stop	Diesel	1436	984	62.8 (4.5)	70.6 (4.0)	67.2 (4.2)	110	20,105.00	21,003.33

Fuel economy mpg (litres/100km)#

Please note: On-the-road recommended retail prices (RRP) include number plates and delivery to retailer of £583.33, 12 months' Vehicle Excise Duty (£260.00) and new vehicle first registration fee of £55.00. Excludes fuel and insurance. All Combo Vans include BlueInjection. Vehicles with BlueInjection technology will need regular AdBlue[®] top-ups also between servicing requirements. An indicator integrated into the on-board computer will warn you when you need to top up. More information under www.vauxhall.co.uk/adblue In accordance with regulations R (EC) No. 715/2007 and R (EC) No. 692/2008 (in the versions respectively applicable).

[#]Fuel consumption data and CO₂ emission data are determined using the Worldwide harmonized Light vehicles Test Procedure (WLTP), and the relevant values are translated back to allow the comparability into NEDC, according to regulations R (EC) No. 715/2007, R (EU) No. 2017/1153 and R (EU) No. 2017/1151. The values do not take into account in particular use and driving conditions, equipment or options and may vary depending on the format of tyres. For more information on official fuel consumption and CO₂ emission values, please read the guidelines at http://vanfueldata.dft.gov.uk/

*Minimum Mass for standard vehicles include coolant, oil and 90% full fuel tank. They will vary according to the vehicle specification (including trim, options and accessories) with a corresponding variation in payload.

NEW COMBO CARGO PANEL VAN PRICES

	Fuel economy mpg (litres/100km)#								
	Fuel type	Minimum Mass (kg)*	Maximum indicative payload (kg)*	Urban driving	Extra-urban driving	Combined figure	CO₂ (g/km)#	Price (£) exc. VAT	On-the-road RRP (£) exc. VA
L2 EDITION PANEL VAN EURO 6D TEMP (6.2)									
2300 1.5 (100PS) Turbo D Start/Stop	Diesel	1492	938	62.8 (4.5)	70.6 (4.0)	67.2 (4.2)	110	18,455.00	19,353.33
2300 1.5 (130PS) Turbo D Start/Stop automatic	Diesel	1470	985	61.4 (4.6)	67.2 (4.2)	65.6 (4.3)	114	21,055.00	21,953.33
L2 SPORTIVE PANEL VAN EURO 6D TEMP (6.2)									
2300 1.5 (100PS) Turbo D Start/Stop	Diesel	1492	938	62.8 (4.5)	70.6 (4.0)	67.2 (4.2)	110	19,805.00	20,703.33
L2 LIMITED EDITION NAV PANEL VAN EURO 6D TEMP (6	5.2)								
2300 1.5 (100PS) Turbo D Start/Stop	Diesel	1492	938	62.8 (4.5)	70.6 (4.0)	67.2 (4.2)	110	21,005.00	21,903.33

Please note: On-the-road recommended retail prices (RRP) include number plates and delivery to retailer of £583.33, 12 months' Vehicle Excise Duty (£260.00) and new vehicle first registration fee of £55.00. Excludes fuel and insurance.

All Combo Vans include BlueInjection. Vehicles with BlueInjection technology will need regular AdBlue[®] top-ups also between servicing requirements. An indicator integrated into the on-board computer will warn you when you need to top up. More information under www.vauxhall.co.uk/adblue In accordance with regulations R (EC) No. 715/2007 and R (EC) No. 692/2008 (in the versions respectively applicable).

[#]Fuel consumption data and CO₂ emission data are determined using the Worldwide harmonized Light vehicles Test Procedure (WLTP), and the relevant values are translated back to allow the comparability into NEDC, according to regulations R (EC) No. 715/2007, R (EU) No. 2017/1153 and R (EU) No. 2017/1151. The values do not take into account in particular use and driving conditions, equipment or options and may vary depending on the format of tyres. For more information on official fuel consumption and CO₂ emission values, please read the guidelines at http://vanfueldata.dft.gov.uk/

*Minimum Mass for standard vehicles include coolant, oil and 90% full fuel tank. They will vary according to the vehicle specification (including trim, options and accessories) with a corresponding variation in payload.



NEW COMBO CARGO CREW VAN PRICES

	Fuel economy mpg (litres/100km)#								
	Fuel type	Minimum Mass (kg)*	Maximum indicative payload (kg)*	Urban driving	Extra-urban driving	Combined figure	CO₂ (g/km)#	Price (£) exc. VAT	On-the-road RRP (£) exc. VA
L2 EDITION CREW VAN EURO 6D TEMP (6.2)									
2300 1.5 (100PS) Turbo D Start/Stop	Diesel	1465	985	61.4 (4.6)	68.8 (4.1)	65.6 (4.3)	113	19,455.00	20,353.33
L2 SPORTIVE CREW VAN EURO 6D TEMP (6.2)									
2300 1.5 (100PS) Turbo D Start/Stop	Diesel	1465	985	61.4 (4.6)	68.8 (4.1)	65.6 (4.3)	113	20,805.00	21,703.33

Please note: On-the-road recommended retail prices (RRP) include number plates and delivery to retailer of £583.33, 12 months' Vehicle Excise Duty (£260.00) and new vehicle first registration fee of £55.00. Excludes fuel and insurance. The Combo Crew Van is classified as a Commercial Vehicle (Category N). It is not pre-approved for VAT reclaimable status and it is advisable that customers consult their local HMRC Office or visit www.hmrc.gov.uk for further details.

All Combo Vans include BlueInjection. Vehicles with BlueInjection technology will need regular AdBlue[®] top-ups also between servicing requirements. An indicator integrated into the on-board computer will warn you when you need to top up. More information under www.vauxhall.co.uk/adblue In accordance with regulations R (EC) No. 692/2008 (in the versions respectively applicable).

[#]Fuel consumption data and CO₂ emission data are determined using the Worldwide harmonized Light vehicles Test Procedure (WLTP), and the relevant values are translated back to allow the comparability into NEDC, according to regulations R (EC) No. 715/2007, R (EU) No. 2017/1153 and R (EU) No. 2017/1151. The values do not take into account in particular use and driving conditions, equipment or options and may vary depending on the format of tyres. For more information on official fuel consumption and CO₂ emission values, please read the guidelines at http://vanfueldata.dft.gov.uk/

*Minimum Mass for standard vehicles include coolant, oil and 90% full fuel tank. They will vary according to the vehicle specification (including trim, options and accessories) with a corresponding variation in payload.



NEW COMBO CARGO PLATED WEIGHTS/TOWING DATA

		Plated we	reights (kg)* Towing weights (kg)			
	Gross Vehicle Weights (GVW) (kg)	Front axle	Rear axle	Braked	Unbraked	Plated Gross Combinatio Weights (GCW) (kg)
L1 EDITION PANEL VAN EURO 6D (6.3)						
2000 1.2 (110PS) Turbo Start/Stop	1940	1110	1075	1200	600	3140
L1 EDITION PANEL VAN EURO 6D TEMP (6.2)						
2000 1.5 (75PS) Turbo D	1980	1110	1075	1000	600	2980
2000 1.5 (100PS) Turbo D Start/Stop	1985	1200	1075	1350	600	3335
2000 1.5 (130PS) Turbo D Start/Stop	2020	1110	1075	1500	600	3520
2000 1.5 (130PS) Turbo D Start/Stop automatic	2030	1200	1075	1350	600	3380
2300 1.5 (75PS) Turbo D	2340	1200	1400	850	600	3190
2300 1.5 (100PS) Turbo D Start/Stop	2345	1200	1400	1000	600	3345
2300 1.5 (130PS) Turbo D Start/Stop	2370	1200	1400	1200	600	3570
2300 1.5 (130PS) Turbo D Start/Stop automatic	2380	1200	1400	1000	600	3380
L1 SPORTIVE PANEL VAN EURO 6D (6.3)						
2000 1.2 (110PS) Turbo Start/Stop	1940	1110	1075	1200	600	3140
L1 SPORTIVE PANEL VAN EURO 6D TEMP (6.2)						
2000 1.5 (75PS) Turbo D	1980	1110	1075	1200	600	3180
2000 1.5 (100PS) Turbo D Start/Stop	1985	1200	1075	1350	600	3335
2000 1.5 (130PS) Turbo D Start/Stop	2020	1110	1075	1500	600	3520
2000 1.5 (130PS) Turbo D Start/Stop automatic	2030	1110	1075	1350	600	3380
2300 1.5 (100PS) Turbo D Start/Stop	2345	1200	1400	1000	600	3345

*Provisional data.

Gross plated weights (including axle weights) quoted on the vehicle plate are to UK plated weight specification and must never be exceeded.



NEW COMBO CARGO PLATED WEIGHTS/TOWING DATA

		Plated we	eights (kg)*	Towing weights (kg)		
	Gross Vehicle Weights (GVW) (kg)	Front axle	Rear axle	Braked	Unbraked	Plated Gross Combinatio Weights (GCW) (kg)
L1 LIMITED EDITION NAV PANEL VAN EURO 6D TEM	IP (6.2)					
2000 1.5 (100PS) Turbo D Start/Stop	1985	1200	1075	1350	600	3335
2000 1.5 (130PS) Turbo D Start/Stop	2020	1110	1075	1500	600	3520
2300 1.5 (100PS) Turbo D Start/Stop	2345	1200	1400	1000	600	3345
L2 EDITION PANEL VAN EURO 6D TEMP (6.2)						
2300 1.5 (100PS) Turbo D Start/Stop	2355	1200	1400	1000	600	3355
2300 1.5 (130PS) Turbo D Start/Stop automatic	2380	1200	1400	1000	600	3380
L2 SPORTIVE PANEL VAN EURO 6D TEMP (6.2)						
2300 1.5 (100PS) Turbo D Start/Stop	2355	1200	1400	1000	600	3355
L2 LIMITED EDITION NAV PANEL VAN EURO 6D TEN	1P (6.2)					
2300 1.5 (100PS) Turbo D Start/Stop	2355	1200	1400	1000	600	3355
L2 EDITION CREW VAN EURO 6D TEMP (6.2)						
2300 1.5 (100PS) Turbo D Start/Stop	2375	1200	1400	850	tbc	3225
L2 SPORTIVE CREW VAN EURO 6D TEMP (6.2)						
2300 1.5 (100PS) Turbo D Start/Stop	2375	1200	1400	850	tbc	3225
	•					

*Provisional data.

Gross plated weights (including axle weights) quoted on the vehicle plate are to UK plated weight specification and must never be exceeded.



DRIVER ASSISTANCE

Mechanical parking brake

• Floor-mounted handbrake lever

Electronic cruise control

Cruise control with speed limiter and intelligent speed adaptation

The cruise control feature enables you to maintain a constant speed – making it ideal for economical n set to ensure that you do not exceed the speed limit and can be easily overridden if required. Working in optional Safety Pack), when a new speed limit is detected a message appears in the driver informati new speed limit with a simple press on a steering wheel button.

- Diesel manual models. Only available in conjunction with Winter and Safety Pack.

Parking sensors

• Rear parking distance sensors • Audible warning

Parking Pack

Intelligent ultrasonic sensors form part of the solution for today's crowded roads and car parks. Delive protecting you on the open road. Only available in conjunction with Navi infotainment system.

- Front and rear parking distance sensors
- Permanent rear-view camera
- Flank guard Ultrasonic side sensors.
- Electrically adjustable/heated/power-folding door mirrors
- Front fog lights with cornering light function (standard on LE Nav)

Sight and Light Pack

- High beam assist
 Rain-sensitive windscreen wipers
 3.5-inch colour information display Include
- Automatic anti-dazzle rear-view mirror Only available when glazed rear door option is specified. Standard on automatic models.

	Option code	Edition	Sportive	LE Nav	Price (£) exc. VAT	Price (£ inc. VA
		•	•	•		
	K33	0			150.00	180.00
motorway driving. The speed limiter function can be g in conjunction with speed sign recognition (included tion display. You can then set the cruise control to the	K38	0	Ο	0	250.00	300.00
	UD7	0	•	•	200.00	240.00
vering exceptional assistance both when parking and	XIEE	Ο	Ο	Ο	666.67	800.00
les driver drowsiness indicator.	CWX	0	Ο	0	145.83	175.00



DRIVER ASSISTANCE CONTINUED

Head-up display

• Navigation directions • Speedometer • Rev counter • Set speed of cruise control and speed limiter

Only available in conjunction with optional audio units. Projects key information onto the windscreen the driver's eyes remain on the road at all times. The display is adjustable for height and brightness.

IntelliGrip Pack


For those drivers who regularly take their vehicle off road, this pack helps the driver cope with whateve control is designed to increase grip in difficult conditions without the additional weight of a convention control system that provides improved traction on certain terrain and conditions through a combinate wheel spin, managed through the electronic stability programme.

• IntelliGrip: A choice of five selectable modes to suit the driving conditions: ESP on, ESP off, snow, m

Construction Pack

Improved protection and grip with engine sump guard/shield and Michelin Latitude Tour Mud and Sr
 Underride protection
 215/65 R16 tyres
 Increased chassis height (+30mm)

	Option code	Edition	Sportive	LE Nav	Price (£) exc. VAT	Price (£ inc. VA
• Forward collision alert n so that	UV6		0	0	300.00	360.00
ever conditions they encounter. IntelliGrip traction tional four-wheel drive system. It's an innovative grip ation of optimised torque distribution and limited mud, sand	PS4	0			200.00	240.00
Snow tyres.	HMG	0			575.00	690.00



SAFETY

Driver/passenger airbags

- Driver's airbag
- Driver and front passenger's airbag
- Standard on automatic models and when keyless entry and start is specified on LE Nav models.

• Driver and front passenger's side-impact airbags

• Driver and front passenger's side-impact and curtain airbags

Seatbelts

- Height-adjustable lap and diagonal inertia-reel front seatbelts Three lap and diagonal inertia-reel re
- Front body-lock diagonal seatbelt pretensioner system Tightens the seatbelt during the early stage
- Drivers and front passenger's lap belt pretensioner system
- Front seatbelt force limiters Reduces potential upper body injuries during a frontal impact.
- Anti-submarining ramps in front seats Help prevent occupants sliding underneath the lap belt durir

Child safety

- Deactivation switch for front passenger's front and side-impact airbags (when specified)
- Permits the safe use of a child seat in the front passenger seat.

Driver/passenger safety

• Energy-absorbing steering column • Side-impact protection beams • Reinforced passenger safety c

Braking and stability

- Electronic stability programme Anti-lock braking system Corner stability control Traction control
- Engine drag torque control Improves directional stability by preventing the driven wheels from lock under the influence of engine braking.
- Emergency brake assist Electronic brakeforce distribution

Tyre pressure

Deflation detection system

Overload indicator

Prevents risk of overloading. Avoids risk of a fine for exceeding the load limit.

• = Standard equipment. \bigcirc = Optional at extra cost.

	Option code	Edition	Sportive	LE Nav	Price (£) exc. VAT	Price (£) inc. VAT
		•	•	•		
	AK5	0	0	0	120.00	144.00
	AJ7	0	0	0	390.00	468.00
	AKB	0	0	0	490.00	588.00
rear seatbelts (Crew Van) ges of a frontal impact. ring a collision.		•	•	•		
		•	•	•		
cell • Deformation zones front and rear		•				
rol • Hill start assist king on slippery surfaces		•	•	•		
	OLU	0	0	0	185.00	222.00
	J89	0	0	0	260.00	312.00
						·



SAFETY CONTINUED

Bulkhead

• Full-height steel bulkhead

• Full-height steel bulkhead with window – Panel Van.

• Two-position moveable ladder frame bulkhead – Crew Van.

Safety Pack - Standard on automatic models.

Front camera system

A range of class-leading driver assistance and safety features are controlled by the front camera syst

Lane keep assist with lane departure warning

If the driver has not actively steered or signalled, the lane departure warning system provides gentle outside of lane markings at speeds above 40mph.

• Warning light in instrument cluster • Audible warning • Facia on/off switch

Speed sign recognition

Detects and then displays speed limits, reducing uncertainty and the risk of speeding.

Driver drowsiness system

The system monitors driving time and driving behaviour to help prevent accidents caused by tiredne

Forward collision alert

The system operates automatically from 3mph and gives an audible warning as well as a visual warnin

Automatic emergency braking with pedestrian detection

The system works automatically in conjunction with forward collision alert, at speeds between 3mph pedestrians. If no avoiding action is taken by the driver, at speeds below 19mph the system automatic braking of 0.9g. At speeds from 19mph to 70mph it brakes automatically to reduce speed by a maxim driver must brake him/herself. The operational speed range of the system depends on the detected of target: from 3 to 70mph; pedestrian: from 3 to 37mph). Vauxhall driver assistance systems are intended limitations. The driver remains responsible for the driving task.

	Option code	Edition	Sportive	LE Nav	Price (£) exc. VAT	Price (£ inc. VA ⁻
		•	•	•		
	AX9	0	0	0	175.00	210.00
		•	•			
esteering correction and warns when the vehicle moves esteering correction and warns when the vehicle moves ess. ing when approaching another vehicle too quickly. th and 70mph, and detects both vehicles and tically slows the vehicle to a full stop with emergency mum of 30mph – to reduce speed even further the l obstacle (mobile target: from 3 to 53mph; fixed ded to support the driver within the system-imminent	B26	Ο	Ο	Ο	570.00	684.00



)

SECURITY

Standard security features

- Electronically protected audio equipment Engine deadlock immobiliser
- Visible Vehicle Identification Number (VIN) Locking wheel bolts for alloy wheels (where fitted)

Remote control central locking

- Operates on all doors and fuel filler flap Deadlocking
- Driver's internal central locking activation switch
- Two folding keys, each with integral remote control function

Remote control security alarm system

- Remote control Operates in conjunction with central locking.
- Bonnet protection Prevents access to the engine bay.
- Visible security LED on facia
- Load area protection Monitors the load compartment preventing access.
- Door protection Monitors the position of all doors.
- Ultrasonic intrusion sensor Power alarm sounder
- Vehicle theft attempt and diagnostic indication Shows in the display any attempt to enter or steal

Keyless entry and start

Standard on automatic models. Only available on LE Nav models when one of the FlexCargo options is

	Option code	Edition	Sportive	LE Nav	Price (£) exc. VAT	Price (£) inc. VAT
		•	•	•		
		•	•	•		
l the vehicle during driver absence.	PS6	0	•	•	150.00	180.00
is specified.	ATH			0	200.00	240.00



DRIVER INFORMATION

Instrumentation

- Speedometer
 Rev counter
- Fuel gauge with low fuel level warning light
- Water temperature gauge with warning light
- Shift-up indication light (manual models only) Indicates when to change gear for optimum fuel ecor

Driver information display

Centrally located in instrument cluster.

• Displays trip computer data • Total mileage • Service-due indicator

Multi-function trip computer

Displayed on driver information display.

- Trip mileage Vehicle range based on remaining fuel
- Average speed
 Average fuel economy
- Instantaneous fuel economy

Central facia display

Format dependent on infotainment unit.

- Audio information Digital clock with automatic RDS time adjustment
- Outside air temperature with ice warning function
- Additional features dependent on infotainment unit See infotainment for details.

	Option code	Edition	Sportive	LE Nav	Price (£) exc. VAT	Price (£ inc. VA
onomy.		•	•	•		
		•	•	•		
		•	•	•		
		•	•	•		



SEATING AND COMFORT

Adjustable steering column

• Reach and rake-adjustable steering column

Driver's seat

4-way adjustable.

Reach
 Backrest recline

Driver's seat

6-way adjustable.

• Height • Reach • Manual lumbar adjustment • Armrest • Underseat storage

Front passenger's seat

4-way adjustable.

• Reach • Backrest recline • Manual lumbar adjustment

Front passenger's seat

• Fixed • Underseat storage

Front passenger's seat – Crew Van models.

4-way adjustable and foldable.

Reach
 Backrest recline

Second-row – Crew Van models.

- Three-person layout 60/40 split-folding rear seat Fold and tumble facility
- Height-adjustable and removable head restraints

Seat trim

• Mistral Grey with Curitiba fabric seat trim inserts

Cab flooring

Carpeted

• = Standard equipment. O = Optional at extra cost.

Option code	Edition	Sportive	LE Nav	Price (£) exc. VAT	Price (£ inc. VA
	•	•	•		
	•				
XFCF (was AM1)	Ο	•	•	250.00	300.00
	•				
	•	•			
	•	•			
	•	•	•		
	•	•	•		



SEATING AND COMFORT CONTINUED

FlexCargo Pack

Panel Van.

- Dual front passengers' fixed bench seat Fold-flat centre seat backrest with table
- Two-way foldable outer seat Load-through bulkhead Electric parking brake
- 'Seatbelt unfastened' audible warning and warning light
- Manual models only. Includes 6-way adjustable driver's seat on Edition models.

FlexCargo Glazed Pack

Panel Van.

- Dual front passengers' fixed bench seat Fold-flat centre seat backrest with table
- Two-way foldable outer seat Load-through glazed bulkhead Electric parking brake
- 'Seatbelt unfastened' audible warning and warning light
- Manual models only. Available only when glazed rear door option is specified. Includes 6-way adjustable driver's seat on Edition models.

Option code	Edition	Sportive	LE Nav	Price (£) exc. VAT	Price (£ inc. VA
AYW	0	Ο	0	510.00	612.00
AYV	Ο	Ο	Ο	575.00	690.00



HEATING AND VENTILATION

Cab heating

- Six-speed fan Illuminated controls Four adjustable facia vents
- Windscreen demist vents Side window demist vents

Air conditioning

- Air recirculation facility
- Cabin particulate filter Removes dust, airborne particles and pollen.


Electronic climate control including air conditioning

- Dual-zone control allowing different temperature settings for driver and front passenger.
- Advanced predictive logic control system using sun sensors
- Partial air recirculation faster warm up/cool down.
- Cabin particulate filter removes dust, airborne particles and pollen.
- Automatic air direction and fan speed with manual override LCD temperature display
- Illuminated controls
- Only available when the Sight and Light Pack is specified.

Winter Pack

- Heated outer front seats Heated leather-covered steering wheel
- Only available when cruise control and Safety Pack are specified. Not available on automatic or Cre

	Option code	Edition	Sportive	LE Nav	Price (£) exc. VAT	Price (£ inc. VA ⁻
		•	•	•		
	C60	0	•	•	600.00	720.00
	CJ2		0	Ο	200.00	240.00
rew Van models.	XIBV		0	0	208.33	250.00



INTERIOR CONVENIENCE AND STORAGE

Mirrors

- Dipping rear-view mirror When glazed bulkhead and rear doors are specified.
- Driver's and front passenger's sunvisors Vanity mirror on rear of driver's sunvisor

Front compartments

- Two facia-mounted drinks holders
- Two drinks holders in centre console
- Large open storage pocket behind infotainment screen
- Small open storage compartment behind gear lever
- Two large and two small open door pockets
- Open storage compartment below glovebox
- Full-width overhead storage shelf with ambient lighting

• Underseat drawer (driver's side)

• = Standard equipment.

Option code	Edition	Sportive	LE Nav	Price (£) exc. VAT	Price (£ inc. VA
	•	•	•		
	•	•	•		
		•	•		



LOAD AREA

Load floor covering – Panel Van only.

Plywood load floor covering

• Vinyl load floor covering – Standard on Crew Van models.

Illuminated load area

Fixed floor-mounted load restraint lashing eyes – Six.

LED illuminated load area – Panel Van only.

Rear roof flap – L1 models only. Available later in model year.

Side access – Unglazed.

• Nearside sliding side-access door – L1 models.

• Nearside and offside sliding side-access doors – Standard on L2 and Crew Van models.

Side access – Glazed. Panel Van only.

• Fixed window in nearside sliding side-access door • Fixed window in opposite panel – L1 models.

Side access – Glazed. Panel Van only.

Offside sliding side-access door
 Fixed window in nearside sliding side-access door
 Fixed window
 L1 models.

Side access – Glazed. Panel Van only.

Fixed window in nearside sliding side-access door
 Fixed window in offside sliding side-access door
 L2 models.

Rear access – Unglazed.

• Twin solid rear doors

Rear access – Glazed.

• Twin glazed rear doors – Only available with glazed bulkhead options.

• = Standard equipment. O = Optional at extra cost.

	Option code	Edition	Sportive	LE Nav	Price (£) exc. VAT	Price (£ inc. VA
	CRJ	0	0	0	180.00	216.00
	CRK	0	0	0	60.00	72.00
	8G8	0	0	0	200.00	240.00
	AD3	0			240.00	288.00
		•	•	•		
	CVM	0	0	0	220.00	264.00
	BSB	0	0	0	320.00	384.00
v in offside sliding side-access door	BSA	0	0	0	540.00	648.00
r	BSB	0	0	0	320.00	384.00
		•	•	•		
	J1X	0	0	0	160.00	192.00

(£) /AT

0

00

00

00

00

00

INFOTAINMENT

Radio

Onboard features:

• AM/FM stereo radio • DAB Digital radio • RDS with Traffic Programme • 20 watts per channel outpu

Media connections:

• USB connection with iPod control • Bluetooth® A2DP audio streaming (Advanced Audio Distribution

Mobile phone portal:

• Bluetooth[®] connectivity • Handsfree calls via steering wheel controls • Vehicle microphone

Multimedia

Onboard features:

- 8-inch colour touchscreen AM/FM stereo radio with 25 station presets DAB Digital radio RDS w
- 20 watts per channel output Four speakers

Media connections:

• USB connection with iPod control • Bluetooth® A2DP audio streaming (Advanced Audio Distribution

Mobile phone portal:

- Bluetooth[®] connectivity Handsfree calls via steering wheel controls Vehicle microphone
- Phone book access Contacts/last calls/missed calls etc. are mirrored on the display and are easily n (features dependent on mobile phone).

Smartphone interface:

- Apple CarPlay[™]
- Android Auto[™] Smartphone projection that allows operations via voice command, touchscreen and

	Option code	Edition	Sportive	LE Nav	Price (£) exc. VAT	Price (£) inc. VAT
out • Four speakers on Profile)			•			
with Traffic Programme on Profile) navigated using the touchscreen nd buttons to control apps and music playback.	i05	Ο	Ο		300.00	360.00



INFOTAINMENT CONTINUED

Multimedia Navi Pro

Onboard features:

- 8-inch colour touchscreen AM/FM stereo radio with 25 station presets DAB Digital radio RDS w
- 20 watts per channel output Four speakers

Navigation features:

- Satellite navigation system 3D street level mapping European coverage Structured or one-box
- Points-of-interest search Eco routing Map updates via USB

Media connections:

• USB connection with iPod control • Bluetooth® A2DP audio streaming (Advanced Audio Distribution

Mobile phone portal:

- Bluetooth[®] connectivity Handsfree calls via steering wheel controls Vehicle microphone
- Phone book access Contacts/last calls/missed calls etc. are mirrored on the display and are easily n (features dependent on mobile phone).

Smartphone interface:

- Apple CarPlay[™]
- Android Auto[™] Smartphone projection that allows operations via voice command, touchscreen and

Steering wheel mounted audio controls

- Standard on automatic Edition models.
- 12-volt electrical accessory socket Centre console.
- 12-volt electrical accessory socket Passenger side.
- USB charging point in glovebox
- USB charging/infotainment points Infotainment unit and rear of centre console.

230-volt electrical accessory socket – In lieu of passenger side 12-volt electrical accessory socket.

Wireless charger for mobile devices – Inductive wireless charging facility in lower facia.

Vauxhall Connect

	Option code	Edition	Sportive	LE Nav	Price (£) exc. VAT	Price (£) inc. VAT
with Traffic Programme c destination entry on Profile)	106	Ο	Ο		700.00	840.00
nd buttons to control apps and music playback.						
			•	•		
		•	•	•		
	KI5	0	0	0	100.00	120.00
	K4C	0	0	0	80.00	96.00

EXTERIOR STYLING AND CONVENIENCE

Body styling

• Nearside sliding side-access door • Twin solid rear doors • Side-protection mouldings

• Body-colour front and rear bumper

Body-colour door mirrors
Body-colour side-protection mouldings
Body-colour door handles
Protective front skid plate
Body-colour sliding side-access door rail cover

Windscreen/windows

- Solar heat-absorbing windscreen Two-speed windscreen wipers with variable intermittent wipe
- Electrically operated front windows with safety autoreverse and one-touch facility Tinted windows

Door mirrors

• Twin electrically adjustable/heated door mirrors • Manually folding door mirrors

Front fog lights

Tow bar pre-installation kit

Tow bar – Requires Tow bar pre-installation kit.

Roof rails

	Option code	Edition	Sportive	LE Nav	Price (£) exc. VAT	Price (£ inc. VA
		•		•		
		•				
S						
		•	•	•		
				•		
	JNK	0	0	0	410.00	492.00
	VTO	0	0	0	210.00	252.00
	E2R	0	0	0	125.00	150.00

(£) AT

0

0

NEW COMBO CARGO EXTERIOR COLOURS



The colours reproduced may vary slightly from the actual paint colour. As a result they should be used as a guide only. Your Vauxhall Retailer has a comprehensive display of our paint samples.

• = Standard equipment. \bigcirc = Optional at extra cost. N/C = No-cost option.

		Edition	Sportive	LE Nav	Price (£) exc. VAT	Price (£) inc. VAT
Jade_G2o	Jade White (G2O)		•	•		
lue_GBT	Night Blue metallic (GBT)	Ο	N/C	N/C	470.83	565.00



NEW COMBO CARGO WHEELS AND TYRES

15-inch steel spare wheel • 185/65 R15 tyres • In lieu of emergency tyre inflation k

16-inch steel spare wheel • 205/60 R16 tyres • In lieu of emergency tyre inflation



15-inch steel wheels with centre caps (2000 models)

- 185/65 R15 tyres
- Emergency tyre inflation kit (in lieu of spare wheel)

16-inch steel wheels with centre caps (2300 models)

- 205/60 R16 tyres
- Emergency tyre inflation kit (in lieu of spare wheel)



16-inch steel wheels with full-diameter wheel trims (2300 models)

- 205/60 R16 tyres
- Emergency tyre inflation kit (in lieu of spare wheel)



16-inch alloy wheels

- 205/60 R 16 tyres
- Emergency tyre inflation kit (in lieu of spare wheel)

	Option code	Edition	Sportive	LE Nav	Price (£) exc. VAT	Price (£) inc. VAT
kit (2000 models)		N/C			No-cost	option
n kit (2300/Sportive/LE Nav models)		N/C	N/C	N/C	No-cost	option
		•				
			•			
	RRZ		0		400.00	480.00



NEW COMBO CARGO SPECIFICATIONS

Transmission

- Front-wheel drive
- Five-speed manual gearbox 1.6 (75/100PS)/1.5 (130PS) Turbo D models
- Six-speed manual gearbox 1.5 (130PS) Turbo D/1.2 (110PS) Turbo* models
- Eight-speed automatic transmission available on 1.5 (130PS) Turbo D/1.2 (130PS) Turbo* models

Replacing the traditional lever, the automatic transmission selection-mode dial/drive wheel is an innovative solution that is both elegant and intuitive. By simply twisting the dial, the following modes can be selected:

- Park, for when the vehicle is stationary and the wheels are locked
- Drive, for automatic forward motion
- Neutral, for when the vehicle is stationary, wheels are free
- Reverse, for automatic backward motion

For an extra experience of dynamism, the shift paddles for automatic transmissions are located behind the steering wheel, offering drivers an extra level of control that is highly ergonomic and intuitive. The shift paddles function in the following way:

- To go up a gear, the driver must pull the right lever towards themselves
- To go down a gear, the driver must pull the left lever towards themselves**

Steering

- Speed-sensitive electric power-assisted system
- Turning circle (kerb-to-kerb) -
- 11.0m (36 ft) L1 models, 11.8m (38.7 ft) L2 models

Suspension

Front: Independent. MacPherson struts with gas-pressure dampers and linear-rate coil springs. Anti-roll bar

Rear: Torsion beam with gas-pressure dampers and constant-rate coil springs (variable-rate on 2300 models)

Roof Loads

• New Combo roof load should not exceed 100kg including the weight of the roof rack/carrier

Fuel Tank Capacity

- 61 litres (13.0 gallons) Petrol models*
- 50 litres (10.9 gallons) Diesel models

AdBlue Tank Capacity • 17 Litres (3.7 gallons)

NEW COMBO CARGO PETROL ENGINES

Engine	1.2 (110PS) Turbo Start/Stop
Capacity	1199сс
Maximum power	110PS (81kW) @ 5500rpm
Maximum torque	205Nm (151 lb.ft.) @ 1750rpm
Configuration	3 cylinders, 4 valves per cylinder, double overhead camshafts
Fuel/induction system	Turbocharger. Variable Valve Timing. Direct fuel injection
Emission compliance	Euro 6D (6.3)
Service interval	12,500 miles or 1 year (whichever occurs sooner)

)

NEW COMBO CARGO DIESEL ENGINES

Engine	1.5 (75PS) Turbo D BlueInjection	1.5 (100PS) Turbo D Start/Stop BlueInjection	1.5 (130PS) Turbo D Start/Stop BlueInjection
Capacity	1499cc	1499cc	1499cc
Maximum power	75PS (55kW) @ 3500rpm	100PS (75kW) @ 3500rpm	130PS (96kW) @ 3750rpm
Maximum torque	230Nm (170 lb.ft.) @ 1750rpm	250Nm (184 lb.ft.) @ 1750rpm	300Nm (221 lb.ft.) @ 1750rpm
Configuration	4 cylinders, 4 valves per cylinder, double overhead camshafts	4 cylinders, 4 valves per cylinder, double overhead camshafts	4 cylinders, 4 valves per cylinder, double overhead camshafts
Fuel/induction system	Turbocharger with intercooler. Common rail fuel injection	Variable-nozzle turbocharger with electric switching. Common rail direct injection	Variable-nozzle turbocharger with electric switching Common rail direct injection
Emission compliance	Euro 6d-TEMP (6.2) with Diesel Particulate Filter	Euro 6d-TEMP (6.2) with Diesel Particulate Filter	Euro 6d-TEMP (6.2)
Service interval	25,000 miles or 2 years (whichever occurs sooner)	25,000 miles or 2 years (whichever occurs sooner)	25,000 miles or 2 years (whichever occurs sooner)

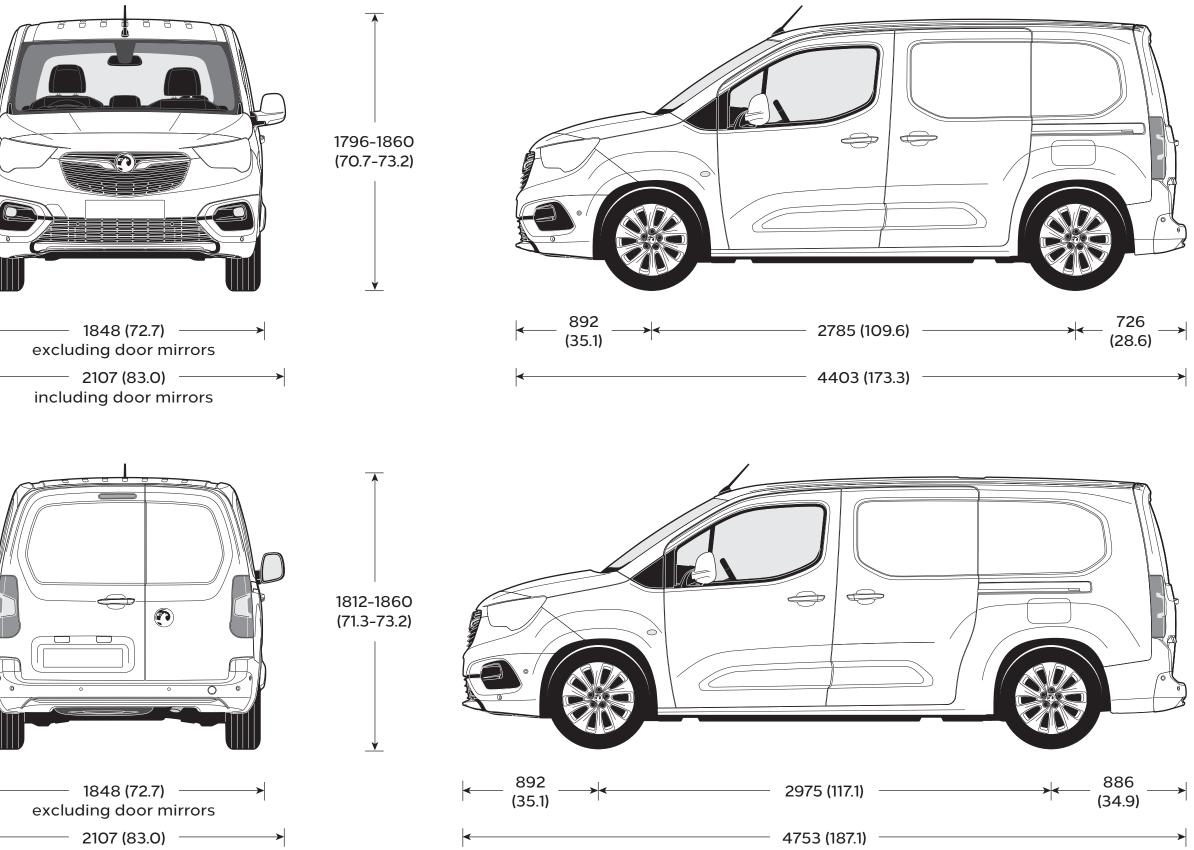
ng.

NEW COMBO CARGO DIMENSIONS

	Pane	Crew Van L2	
Loadspace Dimensions	L1 L2		
Load length	1527 (60.1) – 1817 (71.5)	1877 (73.9) – 2167 (85.3)	1051 (41.4) – 2110 (83.1)
Load length – With 'load through'	3090 (121.7)	3440 (135.4)	3050 (120.1)
Maximum load height	1236 (48.7)	1243 (48.9)	1243 (48.9)
Load width – With nearside side-access door	1630 (64.2)	_	_
Load width – With nearside and offside side-access doors	1527 (60.1)	1527 (60.1)	1527 (60.1)
Maximum width between wheel arches	1229 (48.4)	1229 (48.4)	1229 (48.4)
Loading height	548 (21.6) – 610 (24.0)	548 (21.6) – 610 (24.0)	620 (24.4)
Maximum rear door aperture width	1241 (48.9)	1241 (48.9)	1241 (48.9)
Maximum rear door aperture height	1196 (47.1)	1196 (47.1)	1196 (47.1)
Maximum side-access aperture width	675 (26.6)	675 (26.6)	759 (29.9)
Maximum side-access aperture height	1072 (42.2)	1072 (42.2)	1072 (42.2)
Loadspace Volumes cu.m (cu.ft.)			
Panel Van	3.3 (116.5)	3.9 (137.7)	_
Panel Van – With 'load through'	3.8 (134.2)	4.4 (155.4)	_
Crew Van – With seats folded	_	_	4.0 (141.2)
Crew Van – With seats up (to top of seats)	_	_	1.8 (63.6)
Crew Van – With seats up (to roof)	_	_	3.5 (123.6)

All measurements are in mm (inches) unless stated otherwise. Heights shown unladen.





including door mirrors

5

2

NEW COMBO CARGO ACCESSORIES

SAFETY	Total (exc. VAT)
Safety kit	£31
First aid kit	£13
Warning triangle (small)	£10
Hi-vis vest	£8
PRACTICAL	
Spare bulb kit	£23
Stretch tow rope – 3 tonne	£30
Smokers pack	£28
PROTECTION	
Carpet mats (set of 2 – front)	£21
Rubber mats (set of 2 – front)	£33
Front parking sensors	£348
Rear parking sensors	£304

TRANSPORT SYSTEMS	otal exc. VAT)	TRANSPORT SYSTEMS	Total (exc. VAT)
Roof base carrier ¹ (set of 2 bars)	£159	Hard shell roof boxes (requires bas	e carrier)
Additional roof base carrier (1 bar)	£80	Thule Ocean 80	
Aluminium roof rack		(320 litre/1330 x 860 x 370mm)	£128
– L1	£594	Thule Ocean 200	
– L2	£639	(450 litre/1750 x 820 x 450mm)	£269
Steel roof rack		Thule Motion 800	
– L1	£481	(460 litre/2050 x 840 x 450mm)	from £386
- L2	£549	Thule Touring 200	
Thule Ladder Tilt 311	£425	(400 litre/1720 x 820 x 450mm)	£282
Thule Ladder holder 330	£101	Thule Touring 700	
Thule Ladder Roller 335	£66	(430 litre/1960 x 780 x 430mm)	£320
Thule front load stop system (Side prof	files) £140		
Thule front load stop system 321 (Front	:) £66		
Thule Ratchet Tie Down Strap	£22		
Thule Fold Down Load Stop 315	£44		
Thule Square Bar Adapter	£31		
Roof carriers (requires base carrier)			
Bike roof carrier – Thule Freeride 532	£65		
Surf board roof carrier – Thule 833	£68		
Kayak roof carrier – Thule 837	£143		
Ski roof carrier (up to 4 pairs)			
Thule 7324	£134		
Ski roof carrier (up to 6 pairs)			
Thule 7326	£158		

Please note: Prices shown are fully fitted and painted, where applicable and include VAT. Please check with your local Vauxhall Retailer for details. It is advisable to ensure your insurance policy is adequate to cover additional fitted accessories. Prices correct at time of publication.

¹A dedicated T-Track adapter (Thule 697-4 or Thule 697-6) is required for the installation of specific roof boxes, contact your local Vauxhall Retailer for details.

- **ZIJO**

NEW VIVARO RANGE HIGHLIGHTS



EDITION

OTR from £22,918.33*

Standard features include:

- Electronic stability programme
- Traction control
- ABS with electronic brakeforce distribution
- Hill start assist
- Driver and front passengers' airbag
- Remote control central deadlocking
- Selective door locking
- Full-height steel bulkhead (Panel Van only)
- Six-way adjustable driver's seat with lumbar adjustment and armrest
- Dual front passengers' seat with underseat storage
- Multi-function trip computer
- Cruise control with speed limiter
- Vauxhall Connect box
- Digital radio/AM/FM stereo radio
- Bluetooth[®] connectivity
- Steering wheel mounted audio and phone controls
- Dual front passengers' bench seat
- Facia-mounted drinks holders
- Nearside and offside sliding side-access doors
- Twin solid rear doors
- Electrically operated front windows with one-touch facility
- Electrically adjustable/heated door mirrors
- 16-inch steel wheels
- Steel spare wheel



SPORTIVE OTR from £25,168.33*

Features over Edition:

- FlexCargo load-through bulkhead (Panel Van only)
- Remote control security alarm system
- Driver drowsiness alert (based on driving time)
- Fold-flat centre seat backrest providing flat work surface
- Cab soundproofing
- Multimedia infotainment unit
- 7-inch colour touchscreen
- Air conditioning
- Laminated acoustic windscreen
- Body-colour front and rear bumpers
- Chrome-effect front grille
- Front fog lights
- Rear parking distance sensors
- Rain-sensitive windscreen wipers
- Automatic lighting control
- LED daytime running lights
- Front cornering lights
- 16-inch steel wheels with full-diameter wheel trims
- Two-coat metallic paint



OTR from £27,268.33*

Features over Sportive:

ELITE

- Multimedia Navi Pro satellite navigation system
- Lane departure warning
- Speed sign recognition
- Intelligent speed adaptation
- Side blind spot alert
- Electrically folding door mirrors
- Front and rear parking distance sensors
- 17-inch silver alloy wheels**

**Model illustrated with optional 17-inch diamond-cut alloy wheels.

EDITION



VX_VIV_29456

L1 PANEL VAN ON-THE-ROAD PRICES

	OTR RRP exc. VAT
2700 1.5 (100PS) Turbo D S/S	£22,918.33
2700 1.5 (120PS) Turbo D S/S	£23,618.33
2900 1.5 (100PS) Turbo D S/S	£23,418.33
3100 2.0 (120PS) Turbo D S/S	£24,118.33
L2 PANEL VAN ON-THE-ROAD PRICES	
2900 1.5 (100PS) Turbo D S/S	£23,818.33
3100 2.0 (120PS) Turbo D S/S	£25,018.33
L1 DOUBLECAB ON-THE-ROAD PRICES	
3100 2.0 (120PS) Turbo D S/S	£26,648.33
L2 DOUBLECAB ON-THE-ROAD PRICES	

3100 2.0 (120PS) Turbo D S/S

Please note: On-the-road recommended retail prices (RRP) include number plates and delivery to retailer of £583.33, 12 months' Vehicle Excise Duty (£260.00) and new vehicle first registration fee of £55.00. Excludes fuel and insurance. S/S = Start/Stop.

£27,548.33

FEATURES

Infotainment:

- AM/FM/DAB digital radio
- Bluetooth[®] audio streaming
- Bluetooth[®] mobile phone portal
- USB audio connection

Interior convenience/styling:

- Multi-function trip computer
- Cruise control with speed limiter
- Vauxhall Connect box
- Steering column mounted audio and phone controls
- Six-way adjustable driver's seat with lumbar adjustment and armrest
- Dual front passengers' bench seat with underseat storage
- Three-individually contoured rear seats
- Doublecab models

Please note: Doublecab rear seating is not equipped with ISOFIX child seat mountings.

Exterior convenience/styling:

- Electrically adjustable/heated door mirrors
- Electrically operated front windows
- Nearside and offside sliding side-access doors
- Twin solid rear doors
- Side-protection mouldings

Safety/security:

- Driver and front passengers' airbags
- Driver and front passengers' curtain and side-impact airbags Doublecab models
- Height-adjustable front lap and diagonal inertia-reel seatbelts
- Electronic stability programme with traction control
- Anti-lock braking system
- Full-height steel bulkhead Panel Van
- Folding bulkhead with integrated steel-framed mesh
 Doublecab models
- Hill start assist
- Daytime running lights
- Remote control central deadlocking
- Selective door locking
- Electronic engine deadlock immobiliser

. . . .

SPORTIVE



L1 PANEL VAN ON-THE-ROAD PRICES

OTR RRP exc. VA1
£25,168.33
£25,868.33
£25,668.33
Available Q1 2020
£26,368.33
£27,468.33
£26,068.33
£27,268.33
£28,368.33
£28,368.33
Available Q1 2020
£29,468.33

L2 DOUBLECAB ON-THE-ROAD PRICES

3100 2.0 (120PS) Turbo D S/S

Please note: On-the-road recommended retail prices (RRP) include number plates and delivery to retailer of £583.33, 12 months' Vehicle Excise Duty (£260.00) and new vehicle first registration fee of £55.00. Excludes fuel and insurance.

S/S = Start/Stop.

£29,268.33

FEATURES

Infotainment:

- Multimedia audio system
- 7-inch colour touchscreen
- AM/FM/DAB digital radio
- Bluetooth[®] audio streaming
- Bluetooth[®] mobile phone portal
- Apple CarPlay[™]/Android Auto[™]
- Bluetooth[®] mobile phone portal
- USB audio connection

Interior convenience/styling:

- Air conditioning
- FlexCargo load-through bulkhead
- Multi-function trip computer
- Cruise control with speed limiter
- Vauxhall Connect box
- Steering column mounted audio and phone controls
- Six-way adjustable driver's seat with lumbar adjustment and armrest
- Dual front passengers' bench seat with underseat storage
- Three-individually contoured rear seats
 Doublecab models

Please note: Doublecab rear seating is not equipped with ISOFIX child seat mountings.

Exterior convenience/styling:

- Rear parking distance sensors
- Laminated acoustic windscreen
- Body-colour front and rear bumpers
- Body-colour side-protection mouldings
- Body-colour door handles and mirror housings
- Chrome-effect front grille
- Front fog lights
- Front cornering light
- High beam assist
- LED daytime running lights
- Rain-sensitive windscreen wipers
- Electrically adjustable/heated door mirrors
- Electrically operated front windows
- Nearside and offside sliding side-access doors
- Twin solid rear doors
- Side-protection mouldings

Safety/security:

- Driver and front passengers' airbags
- Driver and front passengers' curtain and side-impact airbags Doublecab models
- Height-adjustable front lap and diagonal inertia-reel seatbelts
- Electronic stability programme with traction control
- Anti-lock braking system
- Full-height steel bulkhead Panel Van
- Full-height ABS plastic bulkhead with window
 Doublecab only
- Hill start assist
- Remote control central deadlocking
- Selective door locking
- Electronic engine deadlock immobiliser
- Remote control security alarm system

ELITE



VX_VIV_29602

L1 PANEL VAN ON-THE-ROAD PRICES

	OTR RRP exc. VAT
2700 1.5 (120PS) Turbo D S/S	£27,268.33
3100 2.0 (120PS) Turbo D S/S	£27,768.33
3100 2.0 (150PS) Turbo D S/S	£28,868.33
3100 2.0 (180PS) Turbo D S/S automatic	£31,268.33
L2 PANEL VAN ON-THE-ROAD PRICES	
3100 2.0 (120PS) Turbo D S/S	£28,668.33
L1 DOUBLECAB ON-THE-ROAD PRICES	
3100 2.0 (120PS) Turbo D S/S	£29,768.33
3100 2.0 (150PS) Turbo D S/S	£30,868.33
3000 2.0 (180PS) Turbo D S/S automatic	£33,268.33
12 DOUBLECAR ON THE DOAD DDICES	

L2 DOUBLECAB ON-THE-ROAD PRICES

3100 2.0 (120PS) Turbo D S/S

Please note: On-the-road recommended retail prices (RRP) include number plates and delivery to retailer of £583.33, 12 months' Vehicle Excise Duty (£260.00) and new vehicle first registration fee of £55.00. Excludes fuel and insurance.

S/S = Start/Stop.

Model illustrated with optional 17-inch diamond-cut alloy wheels.

£30,668.33

FEATURES

Infotainment:

- Multimedia Navi Pro
- Fully integrated European sat nav system
- 7-inch colour touchscreen
- Voice control
- AM/FM/DAB digital radio
- Bluetooth[®] audio streaming
- Bluetooth[®] mobile phone portal
- USB audio connection
- Second USB charging connection
- Four speakers

Interior convenience/styling:

- Air conditioning
- FlexCargo load-through bulkhead
- Multi-function trip computer
- Cruise control with speed limiter
- Vauxhall Connect box
- Steering column mounted audio and phone controls
- Six-way adjustable driver's seat with lumbar adjustment and armrest
- Dual front passengers' bench seat with underseat storage
- Three-individually contoured rear seats
- Doublecab models

Please note: Doublecab rear seating is not equipped with ISOFIX child seat mountings.

Exterior convenience/styling:

- Front and rear parking distance sensors
- Heat-reflective/acoustic windscreen
- Body-colour front and rear bumpers
- Chrome-effect front grille
- Front fog lights
- Front cornering light
- High beam assist
- LED daytime running lights
- Rain-sensitive windscreen wipers
- Electrically adjustable/heated door mirrors
- Electrically folding door mirrors
- Electrically operated front windows with one-touch facility
- Nearside and offside sliding side-access doors
- Twin solid rear doors
- Side-protection mouldings
- 17-inch silver alloy wheels

Safety/security:

- Lane departure warning
- Speed sign recognition with intelligent speed adaptation
- Side blind spot alert
- Driver drowsiness system
- Driver and front passengers' airbags
- Driver and front passengers' curtain and side-impact airbags – Doublecab model
- Height-adjustable front lap and diagonal inertia-reel seatbelts
- Electronic stability programme with traction control
- Anti-lock braking system
- Full-height steel bulkhead
- Full-height ABS plastic bulkhead with window
 Doublecab models
- Hill start assist
- Daytime running lights
- Remote control central deadlocking
- Selective door locking
- Electronic engine deadlock immobiliser
- Remote control security alarm system

NEW VIVARO PANEL VAN PRICES/WEIGHTS

					Plated w	eights (kg)				
	Pack Code	Minimum Mass (kg)*	Maximum indicative payload (kg)*	Gross Vehicle Weights (GVW) (kg)	Front axle	Rear axle	Towing weights (kg) Braked	Plated Gross Combination Weights (GCW) (kg)	Price (£) exc. VAT	On-the-road RR (£) exc. VAT
L1 EDITION PANEL VAN EURO 6D TEMP (6.2)										
2700 1.5 (100PS) Turbo D S/S	8C05 i1LA	1660	975	2635	1500	1500	1400	4035	22,020.00	22,918.33
2700 1.5 (120PS) Turbo D S/S	8C05 iNLB	1581	1079	2660	1500	1500	1800	4460	22,720.00	23,618.33
2900 1.5 (100PS) Turbo D S/S	8C05 i1LC	1660	1170	2830	1500	1800	1400	4230	22,520.00	23,418.33
3100 2.0 (120PS) Turbo D S/S	8C05 MKPG	1642	1458	3100	1500	1800	2500	5000	23,220.00	24,118.33
L1 SPORTIVE PANEL VAN EURO 6D TEMP (6.2)										
2700 1.5 (100PS) Turbo D S/S	8D05 i1LA	1660	975	2635	1500	1500	1400	4035	24,270.00	25,168.33
2700 1.5 (120PS) Turbo D S/S	8D05 iNLA	1581	1079	2660	1500	1500	1800	4460	24,970.00	25,868.33
2900 1.5 (100PS) Turbo D S/S	8D05 i1LC	1660	1170	2830	1500	1800	1400	4230	24,770.00	25,668.33
3100 2.0 (120PS) Turbo D S/S automatic	8D05 MH8C	1770	1330	3100	1500	1800	1800	4900	Available Q1 2020	Available Q1 202
3100 2.0 (120PS) Turbo D S/S	8D05 MKPG	1642	1458	3100	1500	1800	2500	5000	25,470.00	26,368.33
3100 2.0 (150PS) Turbo D S/S	8D05 MLPG	1642	1458	3100	1500	1800	2500	5000	26,570.00	27,468.33
L1 ELITE PANEL VAN EURO 6D TEMP (6.2)										
2700 1.5 (120PS) Turbo D S/S	8E05 iNLA	1581	1079	2660	1500	1500	1800	4460	26,370.00	27,268.33
3100 2.0 (120PS) Turbo D S/S	8E05 MKPG	1642	1458	3100	1500	1800	2500	5000	26,870.00	27,768.33
3100 2.0 (150PS) Turbo D S/S	8E05 MLPG	1642	1458	3100	1500	1800	2500	5000	27,970.00	28,868.33
3100 2.0 (180PS) Turbo D S/S automatic	8E05 MG8E	1682	1418	3100	1500	1800	2500	4900	30,370.00	31,268.33

S/S = Start/Stop.

Please note: On-the-road recommended retail prices (RRP) include number plates and delivery to retailer of £583.33 exc. VAT (£700.00 inc. VAT), 12 months' Vehicle Excise Duty (£260.00) and new vehicle first registration fee of £55.00 (correct at time of publication). Excludes fuel and insurance.

All Vivaro models include BlueInjection. Vehicles with BlueInjection technology will need regular AdBlue® top-ups also between servicing requirements. An indicator integrated into the on-board computer will warn you when you need to top up. More information under www.vauxhall.co.uk/blueinjection. In accordance with regulations R (EC) No. 715/2007 and R (EC) No. 692/2008 (in the versions respectively applicable). Gross plated weights (including axle weights) quoted on the vehicle plate are to UK plated weight specification and must never be exceeded. Unbraked towing weight 750kg – all models. *Minimum Mass for standard vehicles include coolant, oil and 90% full fuel tank. They will vary according to the vehicle specification (including trim, options and accessories) with a corresponding variation in payload. .



NEW VIVARO PANEL VAN PRICES/WEIGHTS

					Plated w	eights (kg)				
	Pack Code	Minimum Mass (kg)*	Maximum indicative payload (kg)*	Gross Vehicle Weights (GVW) (kg)	Front axle	Rear axle	Towing weights (kg) Braked	Plated Gross Combination Weights (GCW) (kg)	Price (£) exc. VAT	On-the-road RRI (£) exc. VAT
L2 EDITION PANEL VAN EURO 6D TEMP (6.2)										
2900 1.5 (100PS) Turbo D S/S	8C05 i1LD	1770	1060	2830	1500	1800	1400	4230	22,920.00	23,818.33
3100 2.0 (120PS) Turbo D S/S	8C05 MKPF	1685	1415	3100	1500	1800	2500	5000	24,120.00	25,018.33
L2 SPORTIVE PANEL VAN EURO 6D TEMP (6.2))									
2900 1.5 (100PS) Turbo D S/S	8D05 i1LF	1770	1060	2830	1500	1800	1400	4230	25,170.00	26,068.33
3100 2.0 (120PS) Turbo D S/S	8D05 MKPF	1685	1415	3100	1500	1800	2500	5000	26,370.00	27,268.33
3100 2.0 (150PS) Turbo D S/S	8D05 MLPF	1685	1415	3100	1500	1800	2500	5000	27,470.00	28,368.33
L2 ELITE PANEL VAN EURO 6D TEMP (6.2)										
3100 2.0 (120PS) Turbo D S/S	8E05 MKPF	1685	1415	3100	1500	1800	2500	5000	27,770.00	28,668.33

S/S = Start/Stop.

Please note: On-the-road recommended retail prices (RRP) include number plates and delivery to retailer of £583.33 exc. VAT (£700.00 inc. VAT), 12 months' Vehicle Excise Duty (£260.00) and new vehicle first registration fee of £55.00 (correct at time of publication). Excludes fuel and insurance.

All Vivaro models include BlueInjection. Vehicles with BlueInjection technology will need regular AdBlue[®] top-ups also between servicing requirements. An indicator integrated into the on-board computer will warn you when you need to top up. More information under www.vauxhall.co.uk/blueinjection. In accordance with regulations R (EC) No. 715/2007 and R (EC) No. 692/2008 (in the versions respectively applicable). Gross plated weights (including axle weights) quoted on the vehicle plate are to UK plated weight specification and must never be exceeded. Unbraked towing weight 750kg – all models. *Minimum Mass for standard vehicles include coolant, oil and 90% full fuel tank. They will vary according to the vehicle specification (including trim, options and accessories) with a corresponding variation in payload. .

NEW VIVARO DOUBLECAB PRICES/WEIGHTS

					Plated we	eights (kg)				
	Pack Code	Minimum Mass (kg)*	Maximum indicative payload (kg)*	Gross Vehicle Weights (GVW) (kg)	Front axle	Rear axle	Towing weights (kg) Braked	Plated Gross Combination Weights (GCW) (kg)	Price (£) exc. VAT	On-the-road RR (£) exc. VAT
L1 EDITION DOUBLECAB EURO 6D TEMP (6.2)										
3100 2.0 (120PS) Turbo D S/S	8CF5 MKPG	1752	1308	3060	1500	1800	2500	5000	25,750.00	26,648.33
L1 SPORTIVE DOUBLECAB EURO 6D TEMP (6	.2)									
3100 2.0 (120PS) Turbo D S/S	8DC5 MKPG	1752	1308	3060	1500	1800	2500	5000	27,470.00	28,368.33
3100 2.0 (120PS) Turbo D S/S automatic	8DC5 MH8C	1770	1330	3100	1500	1800	1800	4900	Available Q1 2020	Available Q1 202
3100 2.0 (150PS) Turbo D S/S	8DC5 MLPG	1752	1308	3060	1500	1800	2500	5000	28,570.00	29,468.33
L1 ELITE DOUBLECAB EURO 6D TEMP (6.2)										
3100 2.0 (120PS) Turbo D S/S	8EC5 MKPG	1752	1308	3060	1500	1800	2500	5000	28,870.00	29,768.33
3100 2.0 (150PS) Turbo D S/S	8EC5 MLPG	1752	1308	3060	1500	1800	2500	5000	29,970.00	30,868.33
3000 2.0 (180PS) Turbo D S/S automatic	8EC5 MG8E	1765	1235	3000	1500	1800	2000	4900	32,370.00	33,268.33
L2 EDITION DOUBLECAB EURO 6D TEMP (6.2	2)									
3100 2.0 (120PS) Turbo D S/S	8CF5 MKPF	1770	1170	2940	1500	1800	2500	5000	26,650.00	27,548.33
L2 SPORTIVE DOUBLECAB EURO 6D TEMP (6	5.2)									
3100 2.0 (120PS) Turbo D S/S	8DC5 MKPF	1770	1170	2940	1500	1800	2500	5000	28,370.00	29,268.33
L2 ELITE DOUBLECAB EURO 6D TEMP (6.2)										
3100 2.0 (120PS) Turbo D S/S	8EC5 MKPF	1770	1170	2940	1500	1800	2500	5000	29,770.00	30,668.33

					Plated w	eights (kg)				
	Pack Code	Minimum Mass (kg)*	Maximum indicative payload (kg)*	Gross Vehicle Weights (GVW) (kg)	Front axle	Rear axle	Towing weights (kg) Braked	Plated Gross Combination Weights (GCW) (kg)	Price (£) exc. VAT	On-the-road RR (£) exc. VAT
L1 EDITION DOUBLECAB EURO 6D TEMP (6.2)										
3100 2.0 (120PS) Turbo D S/S	8CF5 MKPG	1752	1308	3060	1500	1800	2500	5000	25,750.00	26,648.33
L1 SPORTIVE DOUBLECAB EURO 6D TEMP (6.2	2)									
3100 2.0 (120PS) Turbo D S/S	8DC5 MKPG	1752	1308	3060	1500	1800	2500	5000	27,470.00	28,368.33
3100 2.0 (120PS) Turbo D S/S automatic	8DC5 MH8C	1770	1330	3100	1500	1800	1800	4900	Available Q1 2020	Available Q1 202
3100 2.0 (150PS) Turbo D S/S	8DC5 MLPG	1752	1308	3060	1500	1800	2500	5000	28,570.00	29,468.33
L1 ELITE DOUBLECAB EURO 6D TEMP (6.2)										
3100 2.0 (120PS) Turbo D S/S	8EC5 MKPG	1752	1308	3060	1500	1800	2500	5000	28,870.00	29,768.33
3100 2.0 (150PS) Turbo D S/S	8EC5 MLPG	1752	1308	3060	1500	1800	2500	5000	29,970.00	30,868.33
3000 2.0 (180PS) Turbo D S/S automatic	8EC5 MG8E	1765	1235	3000	1500	1800	2000	4900	32,370.00	33,268.33
L2 EDITION DOUBLECAB EURO 6D TEMP (6.2)										
3100 2.0 (120PS) Turbo D S/S	8CF5 MKPF	1770	1170	2940	1500	1800	2500	5000	26,650.00	27,548.33
L2 SPORTIVE DOUBLECAB EURO 6D TEMP (6.2	2)									
3100 2.0 (120PS) Turbo D S/S	8DC5 MKPF	1770	1170	2940	1500	1800	2500	5000	28,370.00	29,268.33
L2 ELITE DOUBLECAB EURO 6D TEMP (6.2)										
3100 2.0 (120PS) Turbo D S/S	8EC5 MKPF	1770	1170	2940	1500	1800	2500	5000	29,770.00	30,668.33

S/S = Start/Stop.

Please note: On-the-road recommended retail prices (RRP) include number plates and delivery to retailer of £583.33 exc. VAT (£700.00 inc. VAT), 12 months' Vehicle Excise Duty (£260.00) and new vehicle first registration fee of £55.00 (correct at time of publication). Excludes fuel and insurance.

All Vivaro models include BlueInjection. Vehicles with BlueInjection technology will need regular AdBlue® top-ups also between servicing requirements. An indicator integrated into the on-board computer will warn you when you need to top up. More information under www.vauxhall.co.uk/blueinjection. In accordance with regulations R (EC) No. 715/2007 and R (EC) No. 692/2008 (in the versions respectively applicable). Gross plated weights (including axle weights) quoted on the vehicle plate are to UK plated weight specification and must never be exceeded. Unbraked towing weight 750kg - all models.

*Minimum Mass for standard vehicles include coolant, oil and 90% full fuel tank. They will vary according to the vehicle specification (including trim, options and accessories) with a corresponding variation in payload.

RP 020

NEW VIVARO PLATFORM CAB PRICES/WEIGHTS

		Provis	ional*		Plated w	eights (kg)				
	Pack Code	Minimum Mass (kg)**	Maximum indicative payload (kg)*	Gross Vehicle Weights (GVW) (kg)	Front axle	Rear axle	Towing weights (kg) Braked	Plated Gross Combination Weights (GCW) (kg)	Price (£) exc. VAT	On-the-road RRI (£) exc. VAT
L1 EDITION PLATFORM CAB EURO 6D TEM	P (6.2)									
3100 2.0 (120PS) Turbo D S/S	8C03 MKPG	1483	1617	3100	1500	1800	N/A	3100	22,325.00	23,223.33

*All Minimum Mass and Payload measurements are provisional and subject to change.

S/S = Start/Stop.

Please note: On-the-road recommended retail prices (RRP) include number plates and delivery to retailer of £583.33 exc. VAT (£700.00 inc. VAT), 12 months' Vehicle Excise Duty (£260.00) and new vehicle first registration fee of £55.00 (correct at time of publication). Excludes fuel and insurance.

All Vivaro models include BlueInjection. Vehicles with BlueInjection technology will need regular AdBlue[®] top-ups also between servicing requirements. An indicator integrated into the on-board computer will warn you when you need to top up. More information under www.vauxhall.co.uk/blueinjection. In accordance with regulations R (EC) No. 715/2007 and R (EC) No. 692/2008 (in the versions respectively applicable). Gross plated weights (including axle weights) quoted on the vehicle plate are to UK plated weight specification and must never be exceeded.

** Minimum Mass for standard vehicles include coolant, oil and 90% full fuel tank. They will vary according to the vehicle specification (including trim, options and accessories) with a corresponding variation in payload...

RP

	NEDC F	uel economy mpg (litres	s/100km)#		WLTP Fuel econom	y mpg (litres/100km) ^{##}		
					Combined	Combined	CO ₂ ((g/km)##
	Urban	Extra-urban	Combined	CO₂ (g/km) [#]	Low	High	High	Low
L1 EDITION PANEL VAN EURO 6D TEMP (6.2)								
2700 1.5 (100PS) Turbo D S/S	52.3 (5.4)	60.1 (4.7)	57.6 (4.9)	130	38.1 (7.4)	44.8 (6.3)	194	165
2700 1.5 (120PS) Turbo D S/S	56.5 (5.0)	61.4 (4.6)	60.1 (4.7)	125	40.9 (6.9)	47.0 (6.0)	181	159
2900 1.5 (100PS) Turbo D S/S	52.3 (5.4)	60.1 (4.7)	56.5 (5.0)	131	38.2 (7.4)	44.8 (6.3)	194	165
3100 2.0 (120PS) Turbo D S/S	46.3 (6.1)	57.6 (4.9)	52.3 (5.4)	144	35.3 (8.0)	40.3 (7.0)	211	183
L1 SPORTIVE PANEL VAN EURO 6D TEMP (6.2)								
2700 1.5 (100PS) Turbo D S/S	52.3 (5.4)	60.1 (4.7)	57.6 (4.9)	130	38.1 (7.4)	44.8 (6.3)	194	165
2700 1.5 (120PS) Turbo D S/S	56.5 (5.0)	61.4 (4.6)	60.1 (4.7)	125	40.9 (6.9)	47.0 (6.0)	181	159
2900 1.5 (100PS) Turbo D S/S	52.3 (5.4)	60.1 (4.7)	56.4 (5.0)	131	38.1 (7.4)	44.8 (6.3)	194	165
3100 2.0 (120PS) Turbo D S/S automatic	46.3 (6.1)	55.3 (5.1)	52.3 (5.4)	144	34.4 (8.2)	39.8 (7.1)	215	187
3100 2.0 (120PS) Turbo D S/S	46.3 (6.1)	57.6 (4.9)	52.3 (5.4)	142	35.3 (8.0)	40.3 (7.0)	211	183
3100 2.0 (150PS) Turbo D S/S	48.7 (5.8)	57.6 (4.9)	54.3 (5.2)	138	36.2 (7.8)	41.5 (6.8)	206	180
L1 ELITE PANEL VAN EURO 6D TEMP (6.2)								
2700 1.5 (120PS) Turbo D S/S	55.4 (5.1)	60.1 (4.7)	57.6 (4.9)	125	40.9 (6.9)	47.0 (6.0)	181	159
3100 2.0 (120PS) Turbo D S/S	46.3 (6.1)	57.6 (4.9)	52.3 (5.4)	142	35.3 (8.0)	40.3 (7.0)	211	183
3100 2.0 (150PS) Turbo D S/S	47.9 (5.9)	56.4 (5.0)	52.3 (5.4)	138	36.2 (7.8)	41.5 (6.8)	206	180
3100 2.0 (180PS) Turbo D S/S automatic	45.5 (6.2)	55.3 (5.1)	51.3 (5.5)	145	35.3 (8.0)	40.9 (6.9)	209	183

S/S = Start/Stop.

For fuel economy and CO₂ two sets of data are provided. All engines are validated to emissions standard Euro 6D Temp (6.2) which uses the newer WLTP cycle. This cycle is intended to be a closer representation to economy achieved in the real world and is included for this transparency. NEDC figures are not from the older cycle but in fact are a derived back-correlation calculation from the WLTP test data. Some systems and protocols such as the 2020 CO₂ target will use this figure, and hence it is included for this, and also to enable comparison to outgoing models.

[#]Fuel consumption and CO₂ emission data are determined using the Worldwide harmonised Light vehicles Test Procedure (WLTP), and the relevant values are translated back to allow the comparability into NEDC, according to regulations R (EC) No. 715/2007, R (EU) No. 2017/1153 and R (EU) No. 2017/1151. The values do not take into account in particular use and driving conditions, equipment or options and may vary depending on the format of tyres. For more information on official fuel consumption and CO₂ emission values, please read the guidelines at http://vanfueldata.dft.gov.uk/

^{##}Fuel consumption and CO₂ emission data are determined according to the WLTP test cycle. Full data relating to WLTP test cycles can be found at: www.vauxhall.co.uk/wltp

	NEDC F	uel economy mpg (litres	s/100km)#	WLTP Fuel economy mpg (litres/100km)## Combined Low Combined High 135 38.1 (7.4) 44.8 (6.3) 148 35.3 (8.0) 40.3 (7.0) 135 38.1 (7.4) 44.8 (6.3) 148 35.3 (8.0) 40.3 (7.0) 135 38.1 (7.4) 44.8 (6.3) 143 35.3 (8.0) 40.3 (7.0) 143 36.2 (7.8) 41.5 (6.8)				
					Combined	Combined	CO ₂ (g/km)##	
	Urban	Extra-urban	Combined	CO₂ (g/km) [#]			High	Low
L2 EDITION PANEL VAN EURO 6D TEMP (6.2)								
2900 1.5 (100PS) Turbo D S/S	50.4 (5.6)	57.6 (4.9)	55.3 (5.1)	135	38.1 (7.4)	44.8 (6.3)	194	165
3100 2.0 (120PS) Turbo D S/S	44.1 (6.4)	54.3 (5.2)	50.4 (5.6)	148	35.3 (8.0)	40.3 (7.0)	211	183
L2 SPORTIVE PANEL VAN EURO 6D TEMP (6.2)								
2900 1.5 (100PS) Turbo D S/S	50.4 (5.6)	57.6 (4.9)	55.3 (5.1)	135	38.1 (7.4)	44.8 (6.3)	194	165
3100 2.0 (120PS) Turbo D S/S	44.1 (6.4)	54.3 (5.2)	50.4 (5.6)	148	35.3 (8.0)	40.3 (7.0)	211	183
3100 2.0 (150PS) Turbo D S/S	48.7 (5.8)	55.3 (5.1)	52.3 (5.4)	143	36.2 (7.8)	41.5 (6.8)	206	180
L2 ELITE PANEL VAN EURO 6D TEMP (6.2)	·							
3100 2.0 (120PS) Turbo D S/S	44.1 (6.4)	54.3 (5.2)	50.4 (5.6)	148	35.3 (8.0)	40.3 (7.0)	211	183

S/S = Start/Stop.

For fuel economy and CO₂ two sets of data are provided. All engines are validated to emissions standard Euro 6D Temp (6.2) which uses the newer WLTP cycle. This cycle is intended to be a closer representation to economy achieved in the real world and is included for this transparency. NEDC figures are not from the older cycle but in fact are a derived back-correlation calculation from the WLTP test data. Some systems and protocols such as the 2020 CO₂ target will use this figure, and hence it is included for this, and also to enable comparison to outgoing models.

[#]Fuel consumption and CO₂ emission data are determined using the Worldwide harmonised Light vehicles Test Procedure (WLTP), and the relevant values are translated back to allow the comparability into NEDC, according to regulations R (EC) No. 715/2007, R (EU) No. 2017/1153 and R (EU) No. 2017/1151. The values do not take into account in particular use and driving conditions, equipment or options and may vary depending on the format of tyres. For more information on official fuel consumption and CO₂ emission values, please read the guidelines at http://vanfueldata.dft.gov.uk/

^{##}Fuel consumption and CO₂ emission data are determined according to the WLTP test cycle. Full data relating to WLTP test cycles can be found at: www.vauxhall.co.uk/wltp

	NEDC F	uel economy mpg (litres	5/100km)#		WLTP Fuel econom	y mpg (litres/100km) ^{##}	:	
					Combined	Combined	CO ₂ (g/km)##
	Urban	Extra-urban	Combined	CO₂ (g/km) [#]	Low	High	High	Low
L1 EDITION DOUBLECAB EURO 6D TEMP (6.2)								
3100 2.0 (120PS) Turbo D S/S	44.1 (6.4)	55.3 (5.1)	50.4 (5.6)	148	35.3 (8.0)	40.3 (7.0)	211	183
L1 SPORTIVE DOUBLECAB EURO 6D TEMP (6.2)								
3100 2.0 (120PS) Turbo D S/S	44.1 (6.4)	55.3 (5.1)	50.4 (5.6)	148	35.3 (8.0)	40.3 (7.0)	211	183
3100 2.0 (120PS) Turbo D S/S automatic	46.3 (6.1)	55.3 (5.1)	52.3 (5.4)	144	34.4 (8.2)	39.8 (7.1)	215	187
3100 2.0 (150PS) Turbo D S/S	48.7 (5.8)	55.3 (5.1)	52.3 (5.4)	142	36.2 (7.8)	41.5 (6.8)	206	180
L1 ELITE DOUBLECAB EURO 6D TEMP (6.2)								
3100 2.0 (120PS) Turbo D S/S	44.1 (6.4)	55.3 (5.1)	50.4 (5.6)	148	35.3 (8.0)	40.3 (7.0)	211	183
3100 2.0 (150PS) Turbo D S/S	45.6 (6.2)	54.3 (5.2)	51.3 (5.5)	142	36.2 (7.8)	41.5 (6.8)	206	180
3000 2.0 (180PS) Turbo D S/S automatic	45.6 (6.2)	55.3 (5.1)	51.3 (5.5)	145	35.3 (8.0)	40.9 (6.9)	209	183
L2 EDITION DOUBLECAB EURO 6D TEMP (6.2)								
3100 2.0 (120PS) Turbo D S/S	44.1 (6.4)	54.3 (5.2)	50.4 (5.6)	148	35.3 (8.0)	40.3 (7.0)	211	183
L2 SPORTIVE DOUBLECAB EURO 6D TEMP (6.2)								
3100 2.0 (120PS) Turbo D S/S	44.1 (6.4)	54.3 (5.2)	50.4 (5.6)	148	35.3 (8.0)	40.3 (7.0)	211	183
L2 ELITE DOUBLECAB EURO 6D TEMP (6.2)								
3100 2.0 (120PS) Turbo D S/S	44.1 (6.4)	54.3 (5.2)	50.4 (5.6)	148	35.3 (8.0)	40.3 (7.0)	211	183

S/S = Start/Stop.

For fuel economy and CO₂ two sets of data are provided. All engines are validated to emissions standard Euro 6D Temp (6.2) which uses the newer WLTP cycle. This cycle is intended to be a closer representation to economy achieved in the real world and is included for this transparency. NEDC figures are not from the older cycle but in fact are a derived back-correlation calculation from the WLTP test data. Some systems and protocols such as the 2020 CO₂ target will use this figure, and hence it is included for this, and also to enable comparison to outgoing models.

[#]Fuel consumption and CO₂ emission data are determined using the Worldwide harmonised Light vehicles Test Procedure (WLTP), and the relevant values are translated back to allow the comparability into NEDC, according to regulations R (EC) No. 715/2007, R (EU) No. 2017/1153 and R (EU) No. 2017/1151. The values do not take into account in particular use and driving conditions, equipment or options and may vary depending on the format of tyres. For more information on official fuel consumption and CO₂ emission values, please read the guidelines at http://vanfueldata.dft.gov.uk/

^{##}Fuel consumption and CO₂ emission data are determined according to the WLTP test cycle. Full data relating to WLTP test cycles can be found at: www.vauxhall.co.uk/wltp

		uel economy mpg (litre	s/ 100km) #					
	Urban	Extra-urban	Combined	CO₂ (g/km) [#]	Combined	Combined High		g/km)##
L1 EDITION PLATFORM CAB EURO 6D TEMP (6.2)	Orban		Combined		Low		High	Low
3100 2.0 (120PS) Turbo D S/S	tbc	tbc	tbc	142-152	35.3 (8.0)	40.3 (7.0)	211	183

S/S = Start/Stop.

For fuel economy and CO₂ two sets of data are provided. All engines are validated to emissions standard Euro 6D Temp (6.2) which uses the newer WLTP cycle. This cycle is intended to be a closer representation to economy achieved in the real world and is included for this transparency.

NEDC figures are not from the older cycle but in fact are a derived back-correlation calculation from the WLTP test data. Some systems and protocols such as the 2020 CO₂ target will use this figure, and hence it is included for this, and also to enable comparison to outgoing models. *Fuel consumption and CO2 emission data are determined using the Worldwide harmonised Light vehicles Test Procedure (WLTP), and the relevant values are translated back to allow the comparability into NEDC, according to regulations R (EC) No. 715/2007, R (EU) No. 2017/1153 and R (EU) No. 2017/1151. The values do not take into account in particular use and driving conditions, equipment or options and may vary depending on the format of tyres. For more information on official fuel consumption and CO₂ emission values, please read the guidelines at http://vanfueldata.dft.gov.uk/

^{##}Fuel consumption and CO₂ emission data are determined according to the WLTP test cycle. Full data relating to WLTP test cycles can be found at: www.vauxhall.co.uk/wltp *Provisional data.

SAFETY

Driver Safety Pack

- Cruise control with intelligent speed adaptation
- Forward collision alert with automatic emergency braking and pedestrian detection
- 3.5-inch colour information display
- Head-up display Elite models. Only available in conjunction with Multimedia Navi Pro on Sportive m

Airbag

Driver and front passengers airbag:

• Front passengers' airbag with deactivation switch

• Driver and front passengers' curtain and side-impact airbags, front passenger's airbag with deactivat Not available on Platform Cab models.

Stability

Electronic Stability Programme-plus (ESP-plus) with traction control – Works in conjunction with the to keep the vehicle stable in many different situations. ESP monitors a variety of inputs to determine w immediately respond by varying the brake pressure between up to three wheels and adjust the engine improve stability.

Tyre pressure

• Tyre pressure monitoring system – Not available when the Worksite Pack option is specified.

Braking

Four-channel Anti-lock Braking System (ABS) – Prevents the vehicle's wheels from locking up under he at the appropriate wheel, ensuring that you can maintain control of the steering.

Emergency brake assist – When emergency braking is detected the vehicle automatically applies the Electronic brakeforce distribution – Automatically apportions the optimum braking force to each whe Hill start assist – Briefly maintains rear brake pressure to stop the vehicle rolling back on an incline.

	Option code	Edition	Sportive	Elite	Price (£) exc. VAT	Price (£ inc. VA
models.	B26		0	0	990.00	1,188.00
		•	•	•		
ation switch – Standard on Doublecab models.	AYO	0	0	0	150.00	180.00
e vehicle's electronic braking and engine systems when the vehicle starts to lose traction, it can then ne output to help correct the loss of traction and		•	•	•		
	OLO	0	0	0	50.00	60.00
heavy braking by momentarily reducing brake pressure e maximum possible braking assistance. eel.		•	•	•		

(£) ΆΤ 00

SAFETY CONTINUED

Bulkhead

- Full-height steel bulkhead without window Standard on Panel Van.
- Full-height ABS plastic bulkhead with window Doublecab only.
- Folding bulkhead with integrated steel-framed mesh Doublecab only.
- Full-height steel bulkhead with window Panel Van.

FlexCargo load-through bulkhead – Panel Van only

• Dual front passengers' seat • Load-through bulkhead

SECURITY

Features

• Electronic engine deadlock immobiliser • Steering column lock • Lockable fuel filler cap • Anti-theft

Remote control door locking (features depending on body type)

Remote control door locking
 • Two keys with integral remote
 • Door deadlocks
 • Selective door locki

Keyless open and start

Keyless open and start


Security alarm system

• Engine compartment protection • Ultrasonic detectors in load area • Siren

	Option code	Edition	Sportive	Elite	Price (£) exc. VAT	Price (£ inc. VA
		•				
		•				
	AX9	0	0	0	150.00	180.00
	ATM	0	•	•	tbc	tbc
		1	1	1	l	
t spare wheel cradle		•	•	•		
king		•	•	•		
	ATH		0	0	200.00	240.00

PS6

0



170.00

DRIVER ASSISTANCE

Visibility Pack

• Laminated acoustic windscreen • Rain-sensitive windscreen wipers • Automatic lighting control

Driver Assistance Pack

• Lane keep assist with lane departure warning • Speed limit information/Intelligent speed adaptatio

• Driver drowsiness system • White text Instrument panel

Multi-function trip computer

• Trip odometer • Vehicle range based on remaining fuel • Average speed • Average fuel economy • In

Parking assistance

• Rear parking distance sensors

• Front and rear parking distance sensors • Side blind spot alert • Front fog lights • Electrically folding

• Rear-view camera – requires UD7 on Edition models.

• Panoramic rear-view camera – requires UD5 on Sportive models.

Cruise control, speed limiter

Instrumentation

• Speedometer • Rev counter • Fuel gauge with low fuel warning light • Fuel economy gauge • Coolan

• = Standard equipment. O = Optional at extra cost.

Y74	0	•	•	200.00	
					240.00
ion • High beam assist			•		
Instantaneous fuel economy • Driving time	•	•	•		
UD7	0	•		200.00	240.00
g door mirrors UD5	0	0		400.00	480.00
UVC	0			400.00	480.00
UL3		0	0	700.00	840.00
K34					
Int temperature warning light	•		•		



0

00

00

DRIVER ASSISTANCE CONTINUED

IntelliGrip Pack

For those drivers who regularly take their vehicle off road, this pack helps the driver cope with whateve control is designed to increase grip in difficult conditions without the additional weight of a conventi control system that provides improved traction on certain terrain and conditions through a combinate wheel spin, managed through the electronic stability programme.

IntelliGrip: A choice of five selectable modes to suit the driving conditions: ESP on, ESP off, snow, m
 Only available when 17-inch wheels are specified for Edition/Sportive models.

Worksite Pack

• Underride protection • Increased ground clearance (+25mm)

- Not available on 2700 models or 1.5 (120PS) Turbo D models.

COMFORT


Comfort

• Reach and rake-adjustable steering wheel • Facia-mounted gear lever • Floor-mounted handbrake lever

• Inertia-reel lap and diagonal seatbelts • Height-adjustable outer front seatbelts • Cab headliner - Ex

	Option code	Edition	Sportive	Elite	Price (£) exc. VAT	Price (£ inc. VA
ever conditions they encounter. IntelliGrip traction tional four-wheel drive system. It's an innovative grip ation of optimised torque distribution and limited mud, sand	H4H	Ο	0	0	460.00	552.00
	HMG	0	0		375.00	450.00

lever	•	•	•	
xcludes Doublecab Edition models.				



SEATING

Driver's seat

• Height • Reach • Backrest recline • Lumbar adjustment • Driver's seat armrest • Padded head restra

Dual front passengers' seat with underseat storage

• Fixed position bench seat and backrest • Height-adjustable front padded head restraints

Single front passenger's seat

Reach
 Backrest recline
 Padded head restraint

• Reach • Backrest recline • Padded head restraint • Folding backrest • Passenger's seat armrest

REAR SEATING – DOUBLECAB

Doublecab second-row seating

• Three-individually contoured rear seats – Not equipped with ISOFIX child seat mountings. • Inertia-re

Folding seat/upper mesh bulkhead
 Padded head restraints

• Three-individually contoured rear seats – Not equipped with ISOFIX child seat mountings. • Inertia-re

• Underseat storage • 12-volt accessory socket • Padded head restraints

Seat trim

• Curitiba Tritone Grey cloth inert with Carla black vinyl side bolsters – Panel Van.

• Carla black vinyl – Doublecab.

• Curitiba Tritone Grey cloth – Doublecab.

	Option code	Edition	Sportive	Elite	Price (£) Price (exc. VAT inc. VA	
raint		•	•	•		
		•	•	•		
	AE1	N/C			No-cost option	
	AQR		N/C	N/C	No-cost option	

reel lap and diagonal seatbelts	•			
reel lap and diagonal seatbelts		•	•	
	•	•	•	



CABIN STORAGE

Facia storage

- Upper glovebox Open lower glovebox with 12v socket and aux-in facility Lower shelf A4 storage
- Open storage compartments in facia Two drinks holders on top of facia Storage pocket in front of

Front door pockets

• Three separate compartments in each door

INFOTAINMENT

Radio BT

Onboard features:

• AM/FM stereo radio • DAB Digital radio • RDS with Traffic Programme • 20 watts per channel outpu

Media connections:

• USB connection with iPod control • Bluetooth® A2DP audio streaming (Advanced Audio Distribution

Mobile phone portal:

• Bluetooth[®] connectivity • Handsfree calls via steering wheel controls • Vehicle microphone

Multimedia

Onboard features:

- •7-inch colour touchscreen AM/FM stereo radio with 25 Station presets DAB Digital radio RDS w
- 20 watts per channel output Four speakers (eight on Doublecab models)

Media connections:

• USB connection with iPod control • Bluetooth® A2DP audio streaming (Advanced Audio Distribution

Mobile phone portal:


- Bluetooth[®] connectivity Handsfree calls via steering wheel controls Vehicle microphone
- Phone book access Contacts/last calls/missed calls etc. are mirrored on the display and are easily n
 (features dependent on mobile phone).
- Bluetooth[®] connectivity Handsfree calls via steering wheel controls Vehicle microphone

Smartphone interface:

- Apple CarPlay[™]
- Android Auto[™] Smartphone projection that allows operations via voice command, touchscreen and

• = Standard equipment. O = Optional at extra cost.

	Option code	Edition	Sportive	Elite	Price (£) exc. VAT	Price (£ inc. VA
e compartment on top of facia of gear lever		•	•	•		
		•	•	•		
	I					
out • Four speakers (eight on Doublecab models) on Profile)		•				
with Traffic Programme on Profile) navigated using the touchscreen	i05	Ο			400.00	480.00
nd buttons to control apps and music playback.						



INFOTAINMENT CONTINUED

Multimedia Navi Pro

Onboard features:

- •7-inch colour touchscreen AM/FM stereo radio with 15 Station presets DAB Digital radio RDS wi
- Four speakers (eight on Doublecab models)

Navigation features:

- Satellite navigation system 3D street level mapping European coverage Structured or one-box
- Eco routing Map updates via USB

Wi-fi enabled connected navigation features:

- Three years subscription to TomTom Live* On-line navigation services provided by TomTom® include
- Local weather information Nearby fuel station display Local address search and contact info for p

Media connections:

• USB connection with iPod control • Bluetooth® A2DP audio streaming (Advanced Audio Distribution

Mobile phone portal:

- Bluetooth[®] connectivity Handsfree calls via steering wheel controls Vehicle microphone
- Phone book access Contacts/last calls/missed calls etc. are mirrored on the display and are easily n (features dependent on mobile phone).

Smartphone interface:

- Apple CarPlay[™]
- Android Auto[™] Smartphone projection that allows operations via voice command, touchscreen an

Additional features

• Steering column mounted audio controls • Flexible roof-mounted aerial

*Additional terms and conditions apply to connected services, including customer acceptance of location sharing prior to activation.

• = Standard equipment. O = Optional at extra cost.

	Option code	Edition	Sportive	Elite	Price (£) exc. VAT	Price (£) inc. VAT
with Traffic Programme •20 watts per channel output						
x destination entry • Points-of-interest search						
de: • TomTom [®] live traffic updates points of interest	i06		0	•	200.00	240.00
on Profile)						
navigated using the touchscreen						
nd buttons to control apps and music playback.						
		•	•	•		



HEATING AND VENTILATION

Air conditioning

• Air recirculation facility • Pollen filter • Illuminated controls • Chilled glovebox facility

Electronic climate control

- LCD temperature display Automatic air direction and fan speed with manual override
- Illuminated controls
 Pollen filter
 Chilled glovebox facility

LOAD ACCESS

Side access – Panel Van only

Nearside and offside side-access door:

Nearside sliding side-access door
 Offside sliding side-access door
 Unglazed

Nearside and offside access

Nearside and offside side-access door with fixed windows – Standard on Doublecab: • Fixed window to nearside side-access door • Fixed window to offside side-access door

Nearside and offside side-access door with sliding windows - Doublecab only:
Sliding window to nearside side-access door
Sliding window to offside side-access door

Handsfree electrically operated sliding side-access doors – Panel Van only.

• Keyless open and start • Auto anti-dazzle rear-view mirror

Rear access

Rear solid doors:Twin rear doors • 90°/180° opening

Rear glazed doors:

• Glazed rear doors • 90°/180° opening • Heated rear windows with wash/wipe facility

Tailgate:

• Glazed tailgate • Heated rear windows with wash/wipe facility

Option code	Edition	Sportive	Elite	Price (£) exc. VAT	Price (£ inc. VA
C60	0	•		800.00	960.00
CJ2		0	0	500.00	600.00

	•	•	•		
8P9	0	0	0	100.00	120.00
5B0	0			650.00	780.00
DFO		0	0	1,125.00	1,350.00
	•	•	•		
J1X	0	0	0	200.00	240.00
J1U	0	0	0	200.00	240.00

LOAD RESTRAINT

Load anchorage

• Fixed floor-mounted load restraint lashing eyes – Six on L1 and 8 on L2 models.

Load lining

- 9mm untreated wooden load floor Panel Van only. Not available when tailgate option(s) are specifie
- 6mm untreated wooden load side and wheel arch lining Panel Van only. Only available when the 9m
- 9mm coated anti-slip wooden load floor with aluminium rails Not available on Edition Doublecab m
- 6mm coated wooden load side and wheel arch lining Not available on Edition Doublecab models. O with aluminium rails is specified (CR1).

EXTERIOR LIGHTING

Standard lighting

- Lights-on audible warning Reversing lights Hazard warning lights Rear fog lights High-level br
- Side-repeat indicators Daytime running lights LED on Sportive/Elite models.

EXTERIOR CONVENIENCE/STYLING

Appearance Pack

- Body-colour front and rear bumpers Body-colour mirror housings and door handles Body-colour
- Chrome-effect front grille Front fog lights LED daytime running lights

Windows

• Electrically operated front windows with one-touch up/down facility

Door mirrors

• Foldable electrically adjustable/heated door mirrors

	Option code	Edition	Sportive	Elite	Price (£) exc. VAT	Price (£ inc. VA
		•	•	•		
ied.	CRJ	0	0	0	180.00	216.00
mm wooden load floor is specified (CRJ).	ERK	0	0	0	300.00	360.00
models or when tailgate option(s) are specified.	CR1	0	0	0	225.00	270.00
Only available when the 9mm coated wooden load floor	ERO	0	0	0	400.00	480.00
		<u> </u>	1	<u> </u>	1	
orake light		•	•	•		
				1	1	
r side-protection mouldings			•	•		
		•	•	•		
		•	•			
					<u> </u>	



MECHANIC	AL	Option code	Edition	Sportive	Elite	Price (£) exc. VAT	Price (£) inc. VAT	
Transmission Six-speed manual gearbox								
• Front-wheel drive • Transv								
Eight-speed automatic tra	nsmission							
Front-wheel drive • Trans	verse engine/gearbox							
Replacing the traditional le	ever, the automatic transmission selection-mode dial/drive wheel is an innovation solution that is both elegant and intuitive.							
Park, for when the vehicleDrive, for automatic forward	icle is stationary, wheels are free							
 control that is highly ergon To go up a gear, the driver To go down a gear, the dri 	dynamism, the shift paddles for automatic transmissions are located behind the steering wheel, offering drivers an extra leve nomic and intuitive. The shift paddles function in the following way: r must pull the right lever towards themselves iver must pull the left lever towards themselves utive gear changes are possible.	el of						
Steering								
 Hydraulic power-assisted 	rack and pinion system • Energy absorbing steering column							
Turning circles	Kerb-to-kerb							
L1/L2	12.4m (40.7ft.)							
Brakes								
Front ventilated disc brake • 304mm x 28mm	es:			•	•			
Rear disc brakes: • 290mm x 12mm								
Fuel tank								
• 70 litres (15.4 gallons) capa	acity							

• = Standard equipment. \blacktriangle = See price page for details.



MECHANICAL CONTINUED

AdBlue[®] tank

• 22.5 litres (4.95 gallons) capacity

Connector for conversions



Tow bar

- Heavy duty removable towing hook with tool (ball and hook)
- Provison for tow bar Towing connector



Tow bar

- Removable monoblock towing ball with tool (ball)
- Provison for tow bar Towing connector



Tow bar

- Removable monoblock towing ball without tool
- Provison for tow bar Towing connector

Option code	Edition	Sportive	Elite	Price (£) exc. VAT	Price (£ inc. VA
	•	•	•		
WRF	0	0	0	90.00	108.00
8PI	Ο	Ο	Ο	400.00	480.00
V76	0	0	Ο	300.00	360.00
VQ9	Ο	Ο	Ο	400.00	480.00



NEW VIVARO EXTERIOR COLOURS



The colours reproduced may vary slightly from the actual paint colour. As a result they should be used as a guide only. Your Vauxhall Retailer has a comprehensive display of our paint samples.

• = Standard equipment. \bigcirc = Optional at extra cost. N/C = No-cost option.

		Edition	Sportive	Elite	Price (£) exc. VAT	Price (£ inc. VA
		•	•	•		
		0			200.00	240.00
<mark>Grey_G4i</mark>	Quartz Grey metallic (G4i)					
Red_GoX	Amber Red metallic (GoX)	0	N/C	N/C	460.00	552.00
ndBlack_G7o	Diamond Black metallic (G7o)					



NEW VIVARO WHEELS AND TYRES

Full-size spare wheel

All-season tyres

• 215/65 R 17 – Only available when 17-inch wheels are specified.

Tyre inflation kit in lieu of spare wheel



• 215/65 R 16 tyres



16-inch steel wheels with full-diameter wheel trims

• 215/65 R 16 tyres



17-inch silver alloy wheels

• 215/60 R 17 tyres

Locking wheel bolts

Option code	Edition	Sportive	Elite	Price (£) exc. VAT	Price (£ inc. VA
Q40	0	0	0	200.00	240.00
KTi	N/C	N/C	N/C	No-cos	t option
RVF		Ο	•	400.00	480.00



NEW VIVARO WHEELS AND TYRES



17-inch diamond-cut alloy wheels

- 215/60 R 17 tyres
- Locking wheel bolts



- 17-inch steel wheels with centre cap
- 215/60 R 17 tyres



- 17-inch steel wheels with full-diameter wheel trims
- 215/60 R 17 tyres

Option code	Edition	Sportive	Elite	Price (£) exc. VAT	Price (£ inc. VA
WQX			Ο	100.00	120.00
RS9	0			120.00	144.00
RVE		0		200.00	240.00



NEW VIVARO DIESEL ENGINES

Engine	1.5 (100PS) Turbo D Start/Stop BlueInjection	1.5 (120PS) Turbo D Start/Stop BlueInjection	2.0 (120PS) Turbo D Start/Stop BlueInjection		
Capacity	1499cc	1499cc	1997cc		
Maximum power	100PS (75kW) @ 3500rpm	120PS (88kW) @ 3500rpm	120PS (88kW) @ 3500rpm		
Maximum torque	270Nm (184 lb.ft.) @ 1600rpm	300Nm (221 lb.ft.) @ 1750rpm	340Nm (251 lb.ft.) @ 2000rpm		
Configuration	4 cylinders, 4 valves per cylinder, double overhead camshafts	4 cylinders, 4 valves per cylinder, double overhead camshafts	4 cylinders, 4 valves per cylinder, double overhead camshafts		
Emission compliance	Euro 6D TEMP (6.2)	Euro 6D TEMP (6.2)	Euro 6D TEMP (6.2)		
Service interval	25,000 miles or 2 years (whichever occurs sooner)	25,000 miles or 2 years (whichever occurs sooner)	30,000 miles or 2 years (whichever occurs sooner)		

Engine	2.0 (150PS) Turbo D Start/Stop BlueInjection	2.0 (180PS) Turbo D Start/Stop BlueInjection
Capacity	1997cc	1997cc
Maximum power	150PS (110kW) @ 3500rpm	180PS (130kW) @ 3500rpm
Maximum torque	370Nm (273 lb.ft.) @ 2000rpm	400Nm (295 lb.ft.) @ 2000rpm
Configuration	4 cylinders, 4 valves per cylinder, double overhead camshafts	4 cylinders, 4 valves per cylinder, double overhead camshafts
Emission compliance	Euro 6D TEMP (6.2)	Euro 6D TEMP (6.2)
Service interval	30,000 miles or 2 years (whichever occurs sooner)	30,000 miles or 2 years (whichever occurs sooner)

NEW VIVARO DIMENSIONS

Loadspace Dimensions	L1	L2	Loadspace Volumes cu.m (cu.ft.)	L1	L2
Maximum length at load floor – Panel Van	2512 (98.9)	2862 (112.7)	Panel Van	5.3 (187.2)	6.1 (215.4)
Mid-height load length – Panel Van	2185 (86.0)	2535 (99.8)	Panel Van with load-through facility	5.8 (204.8)	6.6 (233.1)
Maximum length with load-through facility maximum length to front footwell – Panel Van	3674 (144.6)	4024 (158.4)	Doublecab	3.2 (113.0)	4.0 (141.3)
Maximum length at load floor – Doublecab	2017 (79.4)	2365 (93.1)	Doublecab with folding bulkhead	4.7 (166.0)	5.5 (194.2)
	· · ·		Exterior dimensions		
Mid-height load length behind rear seats – Doublecab	1352 (53.3)	1700 (66.9)	Overall length	4959 (129.0)	5309 (209.0)
Maximum length at load floor – Doublecab with folding bulkhead (bench seat down)	2018 (79.5)	2367 (93.2)	Width – including door mirrors	2204 (86.8)	2204 (86.8)
Maximum length at load floor – Doublecab with folding	2020 (70.0)		Width – excluding door mirrors	1920 (75.6)	1920 (75.6)
bulkhead (bench seat folded up)	2029 (79.9)	2376 (93.5)	Height – standard payload	1905 (75.0)	_
Maximum width	1636 (64.4)	1636 (64.4)	Height – increased payload	1940 (76.4)	1935 (76.2)
Width between wheel arches	1258 (49.5)	1258 (49.5)	Height – Platform Cab	1930 (76.0)	_
Maximum height	1397 (55.0)	1397 (55.0)	Wheelbase	3275 (129.0)	3275 (129.0)
Loadspace Access millimetres (inches)			Front overhang	881 (34.7)	881 (34.7)
Side door aperture height	1241 (48.8)	1241 (48.8)	Rear overhang	803 (31.6)	1153 (45.4)
Side door aperture width	935 (36.8)	935 (36.8)	Ground clearance	150 (5.9)	150 (5.9)
Rear door aperture height	1220 (48.0)	1220 (48.0)			
Rear door aperture width	1282 (50.5)	1282 (50.5)			
Loading height – Maximum	613 (24.1)	633 (24.9)			
Loading height – Minimum	544 (21.4)	600 (23.6)			

		Fuel economy mpg (litres/100km)#									
	Minimum Mass (kg)*	Maximum Payload (kg)*	Urban driving	Extra-urban driving	Combined figure	CO₂ (g/km) [#]	Price (£) exc. VAT	On-the-road RRP (£) exc. VA			
L1 H1 FWD EDITION PANEL VAN EURO 6D TEMP											
2800 2.3 (135PS) Turbo D	1880	920	42.0 - 42.2 (6.7 - 6.7)	38.7 - 42.2 (7.3 - 6.7)	39.9 – 42.2 (7.1 – 6.7)	187 – 177	27,745.00	28,643.33			
3300 2.3 (135PS) Turbo D	1880	1420	42.0 - 42.2 (6.7 - 6.7)	38.7 - 42.2 (7.3 - 6.7)	39.9 – 42.2 (7.1 – 6.7)	187 – 177	28,995.00	29,893.33			
3500 2.3 (135PS) Turbo D	1880	1620	42.0 - 42.2 (6.7 - 6.7)	38.7 - 42.2 (7.3 - 6.7)	39.9 – 42.2 (7.1 – 6.7)	187 – 177	29,645.00	30,543.33			
3500 2.3 (150PS) Turbo D Start/Stop	1880	1620	51.6 – 53.2 (5.5 – 5.3)	43.7 - 46.3 (6.5 - 5.8)	46.3 - 48.4 (6.1 - 5.8)	161 – 154	30,755.00	31,653.33			
L1 H2 FWD EDITION PANEL VAN EURO 6D TEMP											
2800 2.3 (135PS) Turbo D	1902	898	42.0 - 42.2 (6.7 - 6.7)	38.7 – 42.2 (7.3 – 6.7)	39.9 – 42.2 (7.1 – 6.7)	187 – 177	28,345.00	29,243.33			
3300 2.3 (135PS) Turbo D	1902	1398	42.0 - 42.2 (6.7 - 6.7)	38.7 - 42.2 (7.3 - 6.7)	39.9 – 42.2 (7.1 – 6.7)	187 – 177	29,595.00	30,493.33			
3500 2.3 (135PS) Turbo D	1902	1598	42.0 - 42.2 (6.7 - 6.7)	38.7 - 42.2 (7.3 - 6.7)	39.9 – 42.2 (7.1 – 6.7)	187 – 177	30,245.00	31,143.33			
3500 2.3 (150PS) Turbo D Start/Stop	1902	1598	51.6 – 53.2 (5.5 – 5.3)	43.7 - 46.0 (6.5 - 5.8)	46.3 - 48.5 (6.1 - 5.8)	161 – 154	31,355.00	32,253.33			
L2 H2 FWD EDITION PANEL VAN EURO 6D TEMP											
3300 2.3 (135PS) Turbo D	1971	1329	42.0 - 42.2 (6.7 - 6.7)	38.7 – 42.2 (7.3 – 6.7)	39.9 - 42.1 (7.1 - 6.7)	187 – 177	30,950.00	31,848.33			
3500 2.3 (135PS) Turbo D	1971	1529	42.0 - 42.2 (6.7 - 6.7)	38.7 – 42.2 (7.3 – 6.7)	39.9 - 42.1 (7.1 - 6.7)	187 – 177	31,600.00	32,498.33			
3500 2.3 (150PS) Turbo D Start/Stop	1971	1529	51.6 – 53.2 (5.5 – 5.3)	43.7 - 46.0 (6.5 - 5.8)	46.3 - 48.4 (6.1 - 5.8)	161 – 154	32,710.00	33,608.33			
3500 2.3 (180PS) Turbo D Start/Stop Tecshift	tbc	tbc	tbc	tbc	tbc	tbc	34,835.00	35,733.33			

Please note: On-the-road recommended retail prices (RRP) include number plates and delivery to retailer of £583.33, 12 months' Vehicle Excise Duty (£260.00) and new vehicle first registration fee of £55.00. Excludes fuel and insurance. All Movanos include BlueInjection. Vehicles with BlueInjection technology will need regular AdBlue[®] top-ups also between servicing requirements. An indicator integrated into the on-board computer will warn you when you need to top

All Movanos include BlueInjection. Vehicles with BlueInjection technology will need regular AdBlue[®] top-ups also between servicing requirements. An indicator integrated into the on-board computer will warn you when you need to top up. More information under www.vauxhall.co.uk/adblue. In accordance with regulations R (EC) No. 715/2007 and R (EC) No. 692/2008 (in the versions respectively applicable).

[#]Fuel consumption data and CO₂ emission data are determined using the Worldwide harmonized Light vehicles Test Procedure (WLTP), and the relevant values are translated back to allow the comparability into NEDC, according to regulations R (EC) No. 715/2007, R (EU) No. 2017/1153 and R (EU) No. 2017/1151. The values do not take into account in particular use and driving conditions, equipment or options and may vary depending on the format of tyres. For more information on official fuel consumption and CO₂ emission values, please read the guidelines at http://vanfueldata.dft.gov.uk/



			Fuel	economy mpg (litres/10	Okm)#			
	Minimum Mass (kg)*	Maximum Payload (kg)*	Urban driving	Extra-urban driving	Combined figure	CO₂ (g/km)#	Price (£) exc. VAT	On-the-road RRP (£) exc. VA
L2 H3 FWD EDITION PANEL VAN EURO 6D TEMP								
3500 2.3 (135PS) Turbo D	2000	1500	42.0 - 42.2 (6.7 - 6.7)	38.7 - 42.2 (7.3 - 6.7)	39.9 – 42.2 (7.1 – 6.7)	187 – 177	32,300.00	33,198.33
3500 2.3 (150PS) Turbo D Start/Stop	2000	1500	51.6 - 53.2 (5.5 - 5.3)	43.7 - 46.0 (6.5 - 5.8)	46.3 - 48.5 (6.1 - 5.8)	161 – 154	33,410.00	34,308.33
3500 2.3 (180PS) Turbo D Start/Stop Tecshift	tbc	tbc	tbc	tbc	tbc	tbc	35,535.00	36,433.33
L3 H2 FWD EDITION PANEL VAN EURO 6D TEMP								
3500 2.3 (135PS) Turbo D	2069	1431	42.0 - 42.2 (6.7 - 6.7)	38.7 - 42.2 (7.3 - 6.7)	39.9 – 42.2 (7.1 – 6.7)	187 – 177	32,300.00	33,198.33
3500 2.3 (150PS) Turbo D Start/Stop	2069	1431	51.6 – 53.2 (5.5 – 5.3)	43.7 - 46.0 (6.5 - 6.1)	46.3 - 48.4 (6.1 - 5.8)	161 – 154	33,410.00	34,308.33
3500 2.3 (180PS) Turbo D Start/Stop	2069	1431	41.7 - 46.3 (6.8 - 6.1)	38.7 - 40.2 (7.3 - 7.0)	40.8 - 41.2 (6.9 - 6.9)	183 – 175	34,660.00	35,558.33
3500 2.3 (180PS) Turbo D Start/Stop Tecshift	tbc	tbc	tbc	tbc	tbc	tbc	35,535.00	36,433.33
L3 H3 FWD EDITION PANEL VAN EURO 6D TEMP								
3500 2.3 (135PS) Turbo D	2076	1424	42.0 - 42.2 (6.7 - 6.7)	38.7 - 42.2 (7.3 - 6.7)	39.9 – 42.2 (7.1 – 6.7)	187 – 177	33,000.00	33,898.33
3500 2.3 (150PS) Turbo D Start/Stop	2076	1424	51.6 - 53.2 (5.5 - 5.3)	43.7 - 46.0 (6.5 - 6.1)	46.3 - 48.4 (6.1 - 5.8)	161 – 154	34,110.00	35,008.33

Please note: On-the-road recommended retail prices (RRP) include number plates and delivery to retailer of £583.33, 12 months' Vehicle Excise Duty (£260.00) and new vehicle first registration fee of £55.00. Excludes fuel and insurance.

All Movanos include BlueInjection. Vehicles with BlueInjection technology will need regular AdBlue[®] top-ups also between servicing requirements. An indicator integrated into the on-board computer will warn you when you need to top up. More information under www.vauxhall.co.uk/adblue. In accordance with regulations R (EC) No. 715/2007 and R (EC) No. 692/2008 (in the versions respectively applicable).

[#]Fuel consumption data and CO₂ emission data are determined using the Worldwide harmonized Light vehicles Test Procedure (WLTP), and the relevant values are translated back to allow the comparability into NEDC, according to regulations R (EC) No. 715/2007, R (EU) No. 2017/1153 and R (EU) No. 2017/1151. The values do not take into account in particular use and driving conditions, equipment or options and may vary depending on the format of tyres. For more information on official fuel consumption and CO₂ emission values, please read the guidelines at http://vanfueldata.dft.gov.uk/



		Fuel economy mpg (litres/100km)#									
	Minimum Mass (kg)*	Maximum Payload (kg)*	Urban driving	Extra-urban driving	Combined figure	CO₂ (g/km)#	Price (£) exc. VAT	On-the-road RRP (£) exc. VA			
L3 H2 RWD EDITION PANEL VAN EURO VId											
3500 2.3 (130PS) Turbo D	2297	1203	30.0 (9.4)	34.8 (8.1)	32.8 (8.6)	224	33,600.00	34,498.33			
3500 2.3 (145PS) Turbo D Start/Stop	2297	1203	34.0 (8.3)	35.3 (8.0)	34.8 (8.1)	211	34,710.00	35,608.33			
3500 HD 2.3 (130PS) Turbo D	2352	1148	29.1 (9.7)	33.2 (8.5)	31.4 (9.0)	233	34,200.00	35,098.33			
3500 HD 2.3 (145PS) Turbo D Start/Stop	2352	1148	31.7 (8.9)	33.6 (8.4)	32.8 (8.6)	225	35,310.00	36,208.33			
4500 HD 2.3 (130PS) Turbo D Tacho	2352	2148	N/A (N2)	N/A (N2)	N/A (N2)	N/A (N2)	35,855.00	36,658.33			
4500 HD 2.3 (165PS) Turbo D Start/Stop Tacho	2352	2148	N/A (N2)	N/A (N2)	N/A (N2)	N/A (N2)	38,215.00	39,018.33			
L3 H3 RWD EDITION PANEL VAN EURO VId											
3500 2.3 (130PS) Turbo D	2315	1185	30.0 (9.4)	34.8 (8.1)	32.8 (8.6)	224	34,300.00	35,198.33			
3500 2.3 (145PS) Turbo D Start/Stop	2315	1185	34.0 (8.3)	35.3 (8.0)	34.8 (8.1)	211	35,410.00	36,308.33			
3500 HD 2.3 (130PS) Turbo D	2375	1125	29.1 (9.7)	33.2 (8.5)	31.4 (9.0)	233	34,900.00	35,798.33			
3500 HD 2.3 (145PS) Turbo D Start/Stop	2375	1125	31.7 (8.9)	33.6 (8.4)	32.8 (8.6)	225	36,010.00	36,908.33			
4500 HD 2.3 (130PS) Turbo D Tacho	2375	2125	N/A (N2)	N/A (N2)	N/A (N2)	N/A (N2)	36,555.00	37,358.33			
4500 HD 2.3 (165PS) Turbo D Start/Stop Tacho	2375	2125	N/A (N2)	N/A (N2)	N/A (N2)	N/A (N2)	38,915.00	39,718.33			

Please note: On-the-road recommended retail prices (RRP) include number plates and delivery to retailer of £583.33, 12 months' Vehicle Excise Duty at £260.00 (£165.00 on 4500kg models) and new vehicle first registration fee of £55.00. Excludes fuel and insurance. All Movanos include Bluelnjection. Vehicles with Bluelnjection technology will need regular AdBlue® top-ups also between servicing requirements. An indicator integrated into the on-board computer will warn you when you need to top up. More information under www.vauxhall.co.uk/adblue. In accordance with regulations R (EC) No. 715/2007 and R (EC) No. 692/2008 (in the versions respectively applicable). #Fuel consumption and CO₂ data is official government environmental data, tested in accordance with the relevant EU directive. Official EU-regulated test data is provided for comparison purposes. The values do not take into account in particular use and driving conditions, equipment or options and may vary depending on the format of tyres. For more information on official fuel consumption and CO₂ emission values, please read the guidelines at http://vanfueldata.dft.gov.uk/ *For definitions please refer to Glossary of Terms.



		Fuel economy mpg (litres/100km)#									
	Minimum Mass (kg)*	Maximum Payload (kg)*	Urban driving	Extra-urban driving	Combined figure	CO₂ (g/km)#	Price (£) exc. VAT	On-the-road RRP (£) exc. VA			
L4 H2 RWD EDITION PANEL VAN EURO VId											
3500 2.3 (130PS) Turbo D	2296	1204	30.0 (9.4)	34.8 (8.1)	32.8 (8.6)	224	34,500.00	35,398.33			
3500 2.3 (145PS) Turbo D Start/Stop	2296	1204	34.0 (8.3)	35.3 (8.0)	34.8 (8.1)	211	35,610.00	36,508.33			
3500 2.3 (165PS) Turbo D Start/Stop	2296	1204	34.0 (8.3)	35.3 (8.0)	34.8 (8.1)	211	36,860.00	37,758.33			
3500 HD 2.3 (130PS) Turbo D	2392	1108	29.1 (9.7)	33.2 (8.5)	31.4 (9.0)	233	35,100.00	35,998.33			
3500 HD 2.3 (145PS) Turbo D Start/Stop	2392	1108	31.7 (8.9)	33.6 (8.4)	32.8 (8.6)	225	36,210.00	37,108.33			
4500 HD 2.3 (130PS) Turbo D Tacho	2392	2108	N/A (N2)	N/A (N2)	N/A (N2)	N/A (N2)	36,755.00	37,558.33			
4500 HD 2.3 (165PS) Turbo D Start/Stop Tacho	2392	2108	N/A (N2)	N/A (N2)	N/A (N2)	N/A (N2)	39,115.00	39,918.33			
L4 H3 RWD EDITION PANEL VAN EURO VId											
3500 2.3 (130PS) Turbo D	2343	1157	30.0 (9.4)	34.8 (8.1)	32.8 (8.6)	224	35,200.00	36,098.33			
3500 2.3 (145PS) Turbo D Start/Stop	2343	1157	34.0 (8.3)	35.3 (8.0)	34.8 (8.1)	211	36,310.00	37,208.33			
3500 2.3 (165PS) Turbo D Start/Stop	2343	1157	34.0 (8.3)	35.3 (8.0)	34.8 (8.1)	211	37,560.00	38,458.33			
3500 HD 2.3 (130PS) Turbo D	2392	1108	29.1 (9.7)	33.2 (8.5)	31.4 (9.0)	233	35,800.00	36,698.33			
3500 HD 2.3 (145PS) Turbo D Start/Stop	2463	1037	31.7 (8.9)	33.6 (8.4)	32.8 (8.6)	225	36,910.00	37,808.33			
4500 HD 2.3 (130PS) Turbo D Tacho	2392	2108	N/A (N2)	N/A (N2)	N/A (N2)	N/A (N2)	37,455.00	38,258.33			
4500 HD 2.3 (165PS) Turbo D Start/Stop Tacho	2463	2037	N/A (N2)	N/A (N2)	N/A (N2)	N/A (N2)	39,815.00	40,618.33			

Please note: On-the-road recommended retail prices (RRP) include number plates and delivery to retailer of £583.33, 12 months' Vehicle Excise Duty at £260.00 (£165.00 on 4500kg models) and new vehicle first registration fee of £55.00. Excludes fuel and insurance. All Movanos include BlueInjection. Vehicles with BlueInjection technology will need regular AdBlue® top-ups also between servicing requirements. An indicator integrated into the on-board computer will warn you when you need to top up. More information under www.vauxhall.co.uk/adblue. In accordance with regulations R (EC) No. 715/2007 and R (EC) No. 692/2008 (in the versions respectively applicable). #Fuel consumption and CO₂ data is official government environmental data, tested in accordance with the relevant EU directive. Official EU-regulated test data is provided for comparison purposes. The values do not take into account in particular use and driving conditions, equipment or options and may vary depending on the format of tyres. For more information on official fuel consumption and CO₂ emission values, please read the guidelines at http://vanfueldata.dft.gov.uk/ *For definitions please refer to Glossary of Terms.



NEW MOVANO DOUBLECAB PRICES

	Fuel economy mpg (litres/100km)#									
	Minimum Mass (kg)*	Maximum Payload (kg)*	Urban driving	Extra-urban driving	Combined figure	CO₂ (g/km)#	Price (£) exc. VAT	On-the-road RRP (£) exc. VA		
L2 H2 FWD EDITION DOUBLECAB EURO 6D TEMP										
3500 2.3 (135PS) Turbo D	2167	1333	42.0 - 42.2 (6.7 - 6.7)	38.7 - 42.2 (7.3 - 6.7)	39.9 – 42.2 (7.1 – 6.7)	187 – 177	33,250.00	34,148.33		
3500 2.3 (150PS) Turbo D Start/Stop	2167	1333	53.2 - 51.6 (5.3 - 5.5)	43.7 - 46.0 (6.5 - 5.8)	46.3 - 48.5 (6.1 - 5.8)	161 – 154	34,360.00	35,258.33		
L3 H2 FWD EDITION DOUBLECAB EURO 6D TEMP										
3500 2.3 (135PS) Turbo D	2262	1238	42.0 - 42.2 (6.7 - 6.7)	38.7 - 42.2 (7.3 - 6.7)	39.9 – 42.2 (7.1 – 6.7)	187 – 177	33,950.00	34,848.33		
3500 2.3 (150PS) Turbo D Start/Stop	2262	1238	53.2 - 51.6 (5.3 - 5.5)	43.7 - 46.0 (6.5 - 5.8)	46.3 - 48.5 (6.1 - 5.8)	161 – 154	35,060.00	35,958.33		
L3 H2 RWD EDITION DOUBLECAB EURO VId										
3500 2.3 (130PS) Turbo D	2490	1010	30.0 (9.4)	34.8 (8.1)	32.8 (8.6)	224	35,250.00	36,148.33		
3500 2.3 (145PS) Turbo D Start/Stop	2490	1010	34.0 (8.3)	35.3 (8.0)	34.8 (8.1)	211	36,360.00	37,258.33		

Please note: On-the-road recommended retail prices (RRP) include number plates and delivery to retailer of £583.33, 12 months' Vehicle Excise Duty (£260.00) and new vehicle first registration fee of £55.00. Excludes fuel and insurance.

All Movanos include BlueInjection. Vehicles with BlueInjection technology will need regular AdBlue[®] top-ups also between servicing requirements. An indicator integrated into the on-board computer will warn you when you need to top up. More information under www.vauxhall.co.uk/adblue. In accordance with regulations R (EC) No. 692/2008 (in the versions respectively applicable).

[#]FWD fuel consumption and CO₂ data are determined using the Worldwide harmonized Light vehicles Test Procedure (WLTP), and the relevant values are translated back to allow the comparability into NEDC, according to regulations R (EC) No. 715/2007, R (EU) No. 2017/1153 and R (EU) No. 2017/1151. RWD fuel consumption and CO₂ data is official government environmental data, tested in accordance with the relevant EU directive. Official EU-regulated test data is provided for comparison purposes. The values do not take into account in particular use and driving conditions, equipment or options and may vary depending on the format of tyres. For more information on official fuel consumption and CO₂ emission values, please read the guidelines at http://vanfueldata.dft.gov.uk/



NEW MOVANO CHASSIS CAB PRICES

		Fuel economy mpg (litres/100km)#								
	Minimum Mass (kg)*	Maximum Payload (kg)*	Urban driving	Extra-urban driving	Combined figure	CO₂ (g/km)#	Price (£) exc. VAT	On-the-road RRP (£) exc. VA		
L2 H1 FWD CHASSIS CAB EURO 6D TEMP										
3500 2.3 (135PS) Turbo D	1784	1756	tbc	tbc	tbc	tbc	29,900.00	30,798.33		
L3 H1 FWD CHASSIS CAB EURO 6D TEMP										
3500 2.3 (135PS) Turbo D	1810	1730	tbc	tbc	tbc	tbc	30,400.00	31,298.33		
3500 2.3 (150PS) Turbo D Start/Stop	1819	1721	tbc	tbc	tbc	tbc	31,510.00	32,408.33		
L2 H1 RWD CHASSIS CAB EURO 6D TEMP										
3500 2.3 (130PS) Turbo D	1928	1612	tbc	tbc	tbc	tbc	31,200.00	32,098.33		
3500 HD 2.3 (130PS) Turbo D	2095	1445	tbc	tbc	tbc	tbc	31,815.00	32,713.33		
4500 HD 2.3 (165PS) Turbo D Start/Stop Tacho	2095	2445	N/A (N2)	N/A (N2)	N/A (N2)	N/A (N2)	35,830.00	36,633.33		
L3 H1 RWD CHASSIS CAB EURO VId										
3500 2.3 (130PS) Turbo D	1979	1561	tbc	tbc	tbc	tbc	31,700.00	32,598.33		
3500 2.3 (145PS) Turbo D Start/Stop	1979	1561	tbc	tbc	tbc	tbc	32,810.00	33,708.33		
3500 HD 2.3 (130PS) Turbo D	2103	1437	tbc	tbc	tbc	tbc	32,300.00	33,198.33		
3500 HD 2.3 (145PS) Turbo D Start/Stop	2103	1437	tbc	tbc	tbc	tbc	33,410.00	34,308.33		
4500 HD 2.3 (165PS) Turbo D Start/Stop Tacho	2095	2445	N/A (N2)	N/A (N2)	N/A (N2)	N/A (N2)	36,315.00	37,118.33		

Please note: On-the-road recommended retail prices (RRP) include number plates and delivery to Retailer of £583.33 (exc. VAT), 12 months' Vehicle Excise Duty at £260.00 (£165.00 on 4500kg models) and new vehicle first registration fee of £55.00. Excludes fuel and insurance.

All Movanos include BlueInjection. Vehicles with BlueInjection technology will need regular AdBlue[®] top-ups also between servicing requirements. An indicator integrated into the on-board computer will warn you when you need to top up. More information under www.vauxhall.co.uk/adblue. In accordance with regulations R (EC) No. 715/2007 and R (EC) No. 692/2008 (in the versions respectively applicable).

All conversions must follow 'Vauxhall Convertor Requirements' including recommended dimensional data, detailed within Part 1, available at: www.converters-and-groupe-psa.com. The weight of any fitted conversion body will have to be deducted from these figures to establish actual payload and is subject to correct weight distribution. Variations from the recommended dimensions or weights may affect the vehicle's overall centre of gravity and stability. From 29 April 2013 conversion of N1 vehicles was affected by changes to type approval – for further information refer to the VCA website (N2 vehicles were affected from 29 October 2014). For further information please contact conversions@vauxhall.co.uk

[#]FWD fuel consumption and CO₂ data are determined using the Worldwide harmonized Light vehicles Test Procedure (WLTP), and the relevant values are translated back to allow the comparability into NEDC, according to regulations R (EC) No. 715/2007, R (EU) No. 2017/1153 and R (EU) No. 2017/1151. RWD fuel consumption and CO₂ data is official government environmental data, tested in accordance with the relevant EU directive. Official EU-regulated test data is provided for comparison purposes. The values do not take into account in particular use and driving conditions, equipment or options and may vary depending on the format of tyres. For more information on official fuel consumption and CO₂ emission values, please read the guidelines at http://vanfueldata.dft.gov.uk/



NEW MOVANO CHASSIS CAB PRICES

	Fuel economy mpg (litres/100km)#							
	Minimum Mass (kg)*	Maximum Payload (kg)*	Urban driving	Extra-urban driving	Combined figure	CO₂ (g/km)#	Price (£) exc. VAT	On-the-road RRP (£) exc. VA
L4 H1 RWD CHASSIS CAB EURO VId								
3500 HD 2.3 (130PS) Turbo D	2133	1407	tbc	tbc	tbc	tbc	33,000.00	33,898.33
3500 HD 2.3 (145PS) Turbo D Start/Stop	2133	1407	tbc	tbc	tbc	tbc	34,110.00	35,008.33
4500 HD 2.3 (165PS) Turbo D Start/Stop Tacho	2133	2407	N/A (N2)	N/A (N2)	N/A (N2)	N/A (N2)	37,015.00	37,818.33

Please note: On-the-road recommended retail prices (RRP) include number plates and delivery to Retailer of £583.33 (exc. VAT), 12 months' Vehicle Excise Duty at £260.00 (£165.00 on 4500kg models) and new vehicle first registration fee of £55.00. Excludes fuel and insurance.

All Movanos include BlueInjection. Vehicles with BlueInjection technology will need regular AdBlue[®] top-ups also between servicing requirements. An indicator integrated into the on-board computer will warn you when you need to top up. More information under www.vauxhall.co.uk/adblue. In accordance with regulations R (EC) No. 715/2007 and R (EC) No. 692/2008 (in the versions respectively applicable).

All conversions must follow 'Vauxhall Convertor Requirements' including recommended dimensional data, detailed within Part 1, available at: www.converters-and-groupe-psa.com. The weight of any fitted conversion body will have to be deducted from these figures to establish actual payload and is subject to correct weight distribution. Variations from the recommended dimensions or weights may affect the vehicle's overall centre of gravity and stability. From 29 April 2013 conversion of N1 vehicles was affected by changes to type approval – for further information refer to the VCA website (N2 vehicles were affected from 29 October 2014). For further information please contact conversions@vauxhall.co.uk

[#]Fuel consumption and CO₂ data is official government environmental data, tested in accordance with the relevant EU directive. Official EU-regulated test data is provided for comparison purposes. The values do not take into account in particular use and driving conditions, equipment or options and may vary depending on the format of tyres. For more information on official fuel consumption and CO₂ emission values, please read the guidelines at http://vanfueldata.dft.gov.uk/



NEW MOVANO CREW CAB PRICES

	Fuel economy mpg (litres/100km)#							
	Minimum Mass (kg)*	Maximum Payload (kg)*	Urban driving	Extra-urban driving	Combined figure	CO₂ (g/km)#	Price (£) exc. VAT	On-the-road RRP (£) exc. VA
L2 H1 FWD CREW CAB EURO 6D TEMP								
3500 2.3 (135PS) Turbo D	1990	1550	tbc	tbc	tbc	tbc	30,800.00	31,698.33
L3 H1 FWD CREW CAB EURO 6D TEMP								
3500 2.3 (135PS) Turbo D	2034	1506	tbc	tbc	tbc	tbc	31,300.00	32,198.33
L2 H1 RWD CREW CAB EURO VId								
3500 2.3 (130PS) Turbo D	2164	1376	tbc	tbc	tbc	tbc	32,100.00	32,998.33
L3 H1 RWD CREW CAB EURO VId								
3500 2.3 (130PS) Turbo D	2197	1343	tbc	tbc	tbc	tbc	32,600.00	33,498.33
3500 HD 2.3 (130PS) Turbo D	2283	1257	tbc	tbc	tbc	tbc	33,200.00	34,098.33
4500 HD 2.3 (135PS) Turbo D Tacho	2283	2257	N/A (N2)	N/A (N2)	N/A (N2)	N/A (N2)	34,855.00	35,658.33
4500HD 2.3 (165PS) Turbo D Start/Stop Tacho	tbc	tbc	tbc	tbc	tbc	tbc	37,215.00	38,018.33
L4 H1 RWD CREW CAB EURO VId								
3500 2.3 (130PS) Turbo D	2352	1188	tbc	tbc	tbc	tbc	33,900.00	34,798.33
4500 HD 2.3 (165PS) Turbo D Start/Stop Tacho	2352	2188	N/A (N2)	N/A (N2)	N/A (N2)	N/A (N2)	37,915.00	38,718.33

Please note: On-the-road recommended retail prices (RRP) include number plates and delivery to Retailer of £583.33 (exc. VAT), 12 months' Vehicle Excise Duty at £260.00 (£165.00 on 4500kg models) and new vehicle first registration fee of £55.00. Excludes fuel and insurance. All Movanos include BlueInjection. Vehicles with BlueInjection technology will need regular AdBlue[®] top-ups also between servicing requirements. An indicator integrated into the on-board computer will warn you when you need to top up. More information under www.vauxhall.co.uk/adblue. In accordance with regulations R (EC) No. 692/2008 (in the versions respectively applicable).

All conversions must follow 'Vauxhall Convertor Requirements' including recommended dimensional data, detailed within Part 1, available at: www.converters-and-groupe-psa.com. The weight of any fitted conversion body will have to be deducted from these figures to establish actual payload and is subject to correct weight distribution. Variations from the recommended dimensions or weights may affect the vehicle's overall centre of gravity and stability. From 29 April 2013 conversion of N1 vehicles was affected by changes to type approval – for further information refer to the VCA website (N2 vehicles were affected from 29 October 2014). For further information please contact conversions@vauxhall.co.uk

[#]FWD fuel consumption and CO₂ data are determined using the Worldwide harmonized Light vehicles Test Procedure (WLTP), and the relevant values are translated back to allow the comparability into NEDC, according to regulations R (EC) No. 715/2007, R (EU) No. 2017/1153 and R (EU) No. 2017/1151. RWD fuel consumption and CO₂ data is official government environmental data, tested in accordance with the relevant EU directive. Official EU-regulated test data is provided for comparison purposes. The values do not take into account in particular use and driving conditions, equipment or options and may vary depending on the format of tyres. For more information on official fuel consumption and CO₂ emission values, please read the guidelines at http://vanfueldata.dft.gov.uk/



NEW MOVANO PLATFORM CAB PRICES

	Fuel economy mpg (litres/100km)#							
	Minimum Mass (kg)*	Maximum Payload (kg)*	Urban driving	Extra-urban driving	Combined figure	CO₂ (g/km)#	Price (£) exc. VAT	On-the-road RRP (£) exc. VA
L3 H1 FWD PLATFORM CAB EURO 6D TEMP								
3500 2.3 (135PS) Turbo D	1719	1821	tbc	tbc	tbc	tbc	30,400.00	31,298.33
3500 2.3 (150PS) Turbo D Start/Stop	1728	1812	tbc	tbc	tbc	tbc	31,510.00	32,408.33
L3 H2 FWD PLATFORM CAB EURO 6D TEMP								
3500 2.3 (135PS) Turbo D	1735	1805	tbc	tbc	tbc	tbc	31,000.00	31,898.33
3500 2.3 (150PS) Turbo D Start/Stop	1744	1796	tbc	tbc	tbc	tbc	32,110.00	33,008.33

Please note: On-the-road recommended retail prices (RRP) include number plates and delivery to Retailer of £583.33 (exc. VAT), 12 months' Vehicle Excise Duty at £260.00 and new vehicle first registration fee of £55.00. Excludes fuel and insurance. All Movanos include BlueInjection. Vehicles with BlueInjection technology will need regular AdBlue[®] top-ups also between servicing requirements. An indicator integrated into the on-board computer will warn you when you need to top up. More information under www.vauxhall.co.uk/adblue. In accordance with regulations R (EC) No. 692/2008 (in the versions respectively applicable).

All conversions must follow 'Vauxhall Convertor Requirements' including recommended dimensional data, detailed within Part 1, available at: www.converters-and-groupe-psa.com. The weight of any fitted conversion body will have to be deducted from these figures to establish actual payload and is subject to correct weight distribution. Variations from the recommended dimensions or weights may affect the vehicle's overall centre of gravity and stability. From 29 April 2013 conversion of N1 vehicles was affected by changes to type approval – for further information refer to the VCA website (N2 vehicles were affected from 29 October 2014). For further information please contact conversions@vauxhall.co.uk

[#]Fuel consumption data and CO₂ emission data are determined using the Worldwide harmonized Light vehicles Test Procedure (WLTP), and the relevant values are translated back to allow the comparability into NEDC, according to regulations R (EC) No. 715/2007, R (EU) No. 2017/1153 and R (EU) No. 2017/1151. The values do not take into account in particular use and driving conditions, equipment or options and may vary depending on the format of tyres. For more information on official fuel consumption and CO₂ emission values, please read the guidelines at http://vanfueldata.dft.gov.uk/



NEW MOVANO TIPPER PRICES

	Fuel economy mpg (litres/100km)#							
	Minimum Mass (kg)*	Maximum Payload (kg)*	Urban driving	Extra-urban driving	Combined figure	CO₂ (g/km)#	Price (£) exc. VAT	On-the-road RRP (£) exc. VA
L2 H1 FWD CHASSIS CAB TIPPER EURO 6D TEMP								
3500 2.3 (135PS) Turbo D	2381	1159	tbc	tbc	tbc	tbc	36,800.00	37,698.33
3500 2.3 (150PS) Turbo D Start/Stop	2391	1149	tbc	tbc	tbc	tbc	37,910.00	38,808.33
3500 2.3 (180PS) Turbo D Start/Stop Tecshift	2391	1149	tbc	tbc	tbc	tbc	39,160.00	40,058.33
L2 H1 RWD CHASSIS CAB TIPPER EURO VId								
3500 HD 2.3 (130PS) Turbo D	2661	879	tbc	tbc	tbc	tbc	38,715.00	39,613.33
3500 HD 2.3 (145PS) Turbo D Start/Stop	2661	879	tbc	tbc	tbc	tbc	39,825.00	40,723.33
3500 HD 2.3 (165PS) Turbo D Start/Stop	2661	879	tbc	tbc	tbc	tbc	40,775.00	41,673.33
4500 HD 2.3 (165PS) Turbo D S/S Tacho BlueInjection	2661	1879	N/A (N2)	N/A (N2)	N/A (N2)	N/A (N2)	42,730.00	43,533.33
L3 H1 RWD CHASSIS CAB TIPPER EURO VId								
3500 HD 2.3 (130PS) Turbo D	2773	767	tbc	tbc	tbc	tbc	39,200.00	40,098.33
3500 HD 2.3 (145PS) Turbo D Start/Stop	2773	767	tbc	tbc	tbc	tbc	40,310.00	41,208.33
4500 HD 2.3 (165PS) Turbo D S/S Tacho BlueInjection	2773	1617	N/A (N2)	N/A (N2)	N/A (N2)	N/A (N2)	43,215.00	44,018.33

Please note: On-the-road recommended retail prices (RRP) include number plates and delivery to Retailer of £583.33 (exc. VAT), 12 months' Vehicle Excise Duty at £260.00 (£165.00 on 4500kg models) and new vehicle first registration fee of £55.00. Excludes fuel and insurance.

All Movanos include BlueInjection. Vehicles with BlueInjection technology will need regular AdBlue[®] top-ups also between servicing requirements. An indicator integrated into the on-board computer will warn you when you need to top up. More information under www.vauxhall.co.uk/adblue. In accordance with regulations R (EC) No. 715/2007 and R (EC) No. 692/2008 (in the versions respectively applicable).

[#]FWD fuel consumption and CO₂ data are determined using the Worldwide harmonized Light vehicles Test Procedure (WLTP), and the relevant values are translated back to allow the comparability into NEDC, according to regulations R (EC) No. 715/2007, R (EU) No. 2017/1153 and R (EU) No. 2017/1151. RWD fuel consumption and CO₂ data is official government environmental data, tested in accordance with the relevant EU directive. Official EU-regulated test data is provided for comparison purposes. The values do not take into account in particular use and driving conditions, equipment or options and may vary depending on the format of tyres. For more information on official fuel consumption and CO₂ emission values, please read the guidelines at http://vanfueldata.dft.gov.uk/



NEW MOVANO TIPPER PRICES

		Fuel economy mpg (litres/100km)#									
	Minimum Mass (kg)*	Maximum Payload (kg)*	Urban driving	Extra-urban driving	Combined figure	CO₂ (g/km) [#]	Price (£) exc. VAT	On-the-road RRP (£) exc. VA			
L3 H1 FWD CREW CAB TIPPER EURO 6D TEMP											
3500 2.3 (145PS) Turbo D Start/Stop	2520	1020	tbc	tbc	tbc	tbc	39,310.00	40,208.33			
L3 H1 RWD CREW CAB TIPPER EURO VId											
4500 HD 2.3 (165PS) Turbo D Start/Stop Tacho	2830	1710	N/A (N2)	N/A (N2)	N/A (N2)	N/A (N2)	44,115.00	44,918.33			

Please note: On-the-road recommended retail prices (RRP) include number plates and delivery to Retailer of £583.33 (exc. VAT), 12 months' Vehicle Excise Duty at £260.00 (£165.00 on 4500kg models) and new vehicle first registration fee of £55.00. Excludes fuel and insurance.

All Movanos include BlueInjection. Vehicles with BlueInjection technology will need regular AdBlue[®] top-ups also between servicing requirements. An indicator integrated into the on-board computer will warn you when you need to top up. More information under www.vauxhall.co.uk/adblue. In accordance with regulations R (EC) No. 692/2008 (in the versions respectively applicable).

[#]FWD fuel consumption and CO₂ data are determined using the Worldwide harmonized Light vehicles Test Procedure (WLTP), and the relevant values are translated back to allow the comparability into NEDC, according to regulations R (EC) No. 715/2007, R (EU) No. 2017/1153 and R (EU) No. 2017/1151. RWD fuel consumption and CO₂ data is official government environmental data, tested in accordance with the relevant EU directive. Official EU-regulated test data is provided for comparison purposes. The values do not take into account in particular use and driving conditions, equipment or options and may vary depending on the format of tyres. For more information on official fuel consumption and CO₂ emission values, please read the guidelines at http://vanfueldata.dft.gov.uk/



NEW MOVANO DROPSIDE PRICES

			Fuele	economy mpg (litres/10	Okm)#			
	Minimum Mass (kg)*	Maximum Payload (kg)*	Urban driving	Extra-urban driving	Combined figure	CO₂ (g/km)#	Price (£) exc. VAT	On-the-road RRP (£) exc. VA
L2 H1 FWD CHASSIS CAB DROPSIDE EURO 6D TEMP								
3500 2.3 (135PS) Turbo D	2156	1384	tbc	tbc	tbc	tbc	31,850.00	32,748.33
3500 2.3 (150PS) Turbo D Start/Stop	2166	1374	tbc	tbc	tbc	tbc	32,960.00	33,858.33
L3 H1 FWD CHASSIS CAB DROPSIDE EURO 6D TEMP								
3500 2.3 (135PS) Turbo D	2228	1312	tbc	tbc	tbc	tbc	32,850.00	33,748.33
3500 2.3 (150PS) Turbo D Start/Stop	2237	1303	tbc	tbc	tbc	tbc	33,960.00	34,858.33
L2 H1 RWD CHASSIS CAB DROPSIDE EURO VId								
3500 2.3 (130PS) Turbo D	2356	1184	tbc	tbc	tbc	tbc	33,150.00	34,048.33
3500 2.3 (145PS) Turbo D Start/Stop	2356	1184	tbc	tbc	tbc	tbc	34,260.00	35,158.33
3500 HD 2.3 (130PS) Turbo D	2447	1093	tbc	tbc	tbc	tbc	33,765.00	34,663.33
3500 HD 2.3 (145PS) Turbo D Start/Stop	2447	1093	tbc	tbc	tbc	tbc	34,875.00	35,773.33
L3 H1 RWD CHASSIS CAB DROPSIDE EURO VId								
3500 HD 2.3 (145PS) Turbo D Start/Stop	2491	1049	tbc	tbc	tbc	tbc	35,860.00	36,758.33
4500 HD 2.3 (130PS) Turbo D Tacho	2496	2044	N/A (N2)	N/A (N2)	N/A (N2)	N/A (N2)	36,405.00	37,208.33
L4 H1 RWD CHASSIS CAB DROPSIDE EURO VId								
3500 HD 2.3 (145PS) Turbo D Start/Stop	2576	964	tbc	tbc	tbc	tbc	36,560.00	37,458.33
4500 HD 2.3 (130PS) Turbo D Tacho	2581	1959	N/A (N2)	N/A (N2)	N/A (N2)	N/A (N2)	37,105.00	37,908.33
4500 HD 2.3 (165PS) Turbo D Start/Stop Tacho	2581	1959	N/A (N2)	N/A (N2)	N/A (N2)	N/A (N2)	39,465.00	40,268.33
					-			

Please note: On-the-road recommended retail prices (RRP) include number plates and delivery to Retailer of £583.33 (exc. VAT), 12 months' Vehicle Excise Duty at £260.00 (£165.00 on 4500kg models) and new vehicle first registration fee of £55.00. Excludes fuel and insurance. All Movanos include BlueInjection. Vehicles with BlueInjection technology will need regular AdBlue[®] top-ups also between servicing requirements. An indicator integrated into the on-board computer will warn you when you need to top up. More information under www.vauxhall.co.uk/adblue. In accordance with regulations R (EC) No. 692/2008 (in the versions respectively applicable).

[#]FWD fuel consumption and CO₂ data are determined using the Worldwide harmonized Light vehicles Test Procedure (WLTP), and the relevant values are translated back to allow the comparability into NEDC, according to regulations R (EC) No. 715/2007, R (EU) No. 2017/1153 and R (EU) No. 2017/1151. RWD fuel consumption and CO₂ data is official government environmental data, tested in accordance with the relevant EU directive. Official EU-regulated test data is provided for comparison purposes. The values do not take into account in particular use and driving conditions, equipment or options and may vary depending on the format of tyres. For more information on official fuel consumption and CO₂ emission values, please read the guidelines at http://vanfueldata.dft.gov.uk/



NEW MOVANO DROPSIDE PRICES

			Fuel	economy mpg (litres/10	Okm)#			
	Minimum Mass (kg)*	Maximum Payload (kg)*	Urban driving	Extra-urban driving	Combined figure	CO ₂ (g/km)#	Price (£) exc. VAT	On-the-road RRP (£) exc. VA
L2 H1 FWD CREW CAB DROPSIDE EURO 6D TEMP								
3500 2.3 (135PS) Turbo D	2313	1227	tbc	tbc	tbc	tbc	32,750.00	33,648.33
L3 H1 FWD CREW CAB DROPSIDE EURO 6D TEMP								
3500 2.3 (135PS) Turbo D	2384	1156	tbc	tbc	tbc	tbc	33,250.00	34,148.33
3500 2.3 (150PS) Turbo D Start/Stop	2393	1147	tbc	tbc	tbc	tbc	34,360.00	35,258.33
L2 H1 RWD CREW CAB DROPSIDE EURO VId								
3500 2.3 (130PS) Turbo D	2471	1069	tbc	tbc	tbc	tbc	34,050.00	34,948.33
L4 H1 RWD CREW CAB DROPSIDE EURO Vid								
4500 HD 2.3 (165PS) Turbo D Start/Stop Tacho	2626	1914	N/A (N2)	N/A (N2)	N/A (N2)	N/A (N2)	40,365.00	41,168.33

Please note: On-the-road recommended retail prices (RRP) include number plates and delivery to Retailer of £583.33 (exc. VAT), 12 months' Vehicle Excise Duty at £260.00 (£165.00 on 4500kg models) and new vehicle first registration fee of £55.00. Excludes fuel and insurance.

All Movanos include BlueInjection. Vehicles with BlueInjection technology will need regular AdBlue[®] top-ups also between servicing requirements. An indicator integrated into the on-board computer will warn you when you need to top up. More information under www.vauxhall.co.uk/adblue. In accordance with regulations R (EC) No. 715/2007 and R (EC) No. 692/2008 (in the versions respectively applicable).

[#]FWD fuel consumption and CO₂ data are determined using the Worldwide harmonized Light vehicles Test Procedure (WLTP), and the relevant values are translated back to allow the comparability into NEDC, according to regulations R (EC) No. 715/2007, R (EU) No. 2017/1153 and R (EU) No. 2017/1151. RWD fuel consumption and CO₂ data is official government environmental data, tested in accordance with the relevant EU directive. Official EU-regulated test data is provided for comparison purposes. The values do not take into account in particular use and driving conditions, equipment or options and may vary depending on the format of tyres. For more information on official fuel consumption and CO₂ emission values, please read the guidelines at http://vanfueldata.dft.gov.uk/



NEW MOVANO BOX VAN PRICES

		Fuel economy mpg (litres/100km)#								
	Minimum Mass (kg)*	Maximum Payload (kg)*	Urban driving	Extra-urban driving	Combined figure	CO₂ (g/km)#	Price (£) exc. VAT	On-the-road RRP (£) exc. VA		
L3 H1 FWD CHASSIS CAB BOX VAN 20 cu.m l	EURO 6D TEMP									
3500 2.3 (145PS) Turbo D	2400	1140	tbc	tbc	tbc	tbc	37,190.00	38,088.33		

Please note: On-the-road recommended retail prices (RRP) include number plates and delivery to Retailer of £583.33 (exc. VAT), 12 months' Vehicle Excise Duty £165.00 and new vehicle first registration fee of £55.00. Excludes fuel and insurance.

All Movanos include BlueInjection. Vehicles with BlueInjection technology will need regular AdBlue[®] top-ups also between servicing requirements. An indicator integrated into the on-board computer will warn you when you need to top up. More information under www.vauxhall.co.uk/adblue. In accordance with regulations R (EC) No. 692/2008 (in the versions respectively applicable).

[#]Fuel consumption data and CO₂ emission data are determined using the Worldwide harmonized Light vehicles Test Procedure (WLTP), and the relevant values are translated back to allow the comparability into NEDC, according to regulations R (EC) No. 715/2007, R (EU) No. 2017/1153 and R (EU) No. 2017/1151. The values do not take into account in particular use and driving conditions, equipment or options and may vary depending on the format of tyres. For more information on official fuel consumption and CO₂ emission values, please read the guidelines at http://vanfueldata.dft.gov.uk/



NEW MOVANO MINIBUS PRICES

	Fuel economy mpg (litres/100km)#							
	Minimum Mass (kg)*	Maximum Payload (kg)*	Urban driving	Extra-urban driving	Combined figure	CO₂ (g/km)#	Price (£) exc. VAT	On-the-road RRP (£) inc. VA
L3 H2 FWD 17-SEAT MINIBUS EURO VId								
3900 HD 2.3 (145PS) Turbo D Start/Stop	2660	1340	N/A (M2)	N/A (M2)	N/A (M2)	N/A (M2)	37,879.17	46,375.00

Please note: On-the-road recommended retail prices (RRP) include number plates and delivery to retailer of £700.00 (inc. £116.67 VAT), 12 months' Vehicle Excise Duty at £165.00 and new vehicle first registration fee of £55.00. Excludes fuel and insurance.

All Movanos include BlueInjection. Vehicles with BlueInjection technology will need regular AdBlue[®] top-ups also between servicing requirements. An indicator integrated into the on-board computer will warn you when you need to top up. More information under www.vauxhall.co.uk/adblue. In accordance with regulations R (EC) No. 715/2007 and R (EC) No. 692/2008 (in the versions respectively applicable).

[#]Fuel consumption data and CO₂ emission data are determined using the Worldwide harmonized Light vehicles Test Procedure (WLTP), and the relevant values are translated back to allow the comparability into NEDC, according to regulations R (EC) No. 715/2007, R (EU) No. 2017/1153 and R (EU) No. 2017/1151. The values do not take into account in particular use and driving conditions, equipment or options and may vary depending on the format of tyres. For more information on official fuel consumption and CO₂ emission values, please read the guidelines at http://vanfueldata.dft.gov.uk/



NEW MOVANO TRABUS PRICES/FEATURES

	Fuel economy mpg (litres/100km)#								
	Minimum Mass (kg)*	Maximum Payload (kg)*	Urban driving	Extra-urban driving	Combined figure	CO₂ (g/km)#	Price (£) exc. VAT	On-the-road RRP (£) exc. VA	
L3 H2 FWD TRABUS EURO VId									
3900 HD 2.3 (145PS) Turbo D Start/Stop	2093	1837	N/A (M2)	N/A (M2)	N/A (M2)	N/A (M2)	34,540.00	35,343.33	

The Vauxhall Trabus is a fully glazed panel van without bulkhead suitable for conversion into a passer Trabus includes basic Type Approval for registration as a Category M** Passenger Vehicle and 2nd st the Convertor to enable registration. Available in two wheelbases the Trabus is fitted with the highly engine with Start/Stop. There are no interior seats or internal trim within the load compartment.

Trabus highlights (The Trabus is an incomplete vehicle that can only be ordered through 'Special Build Request' process):

- Type-approved for Euro VI Category M emissions
- Driver's airbag
- Electronic stability programme
- Six-way adjustable driver's seat with armrest
- Dual front passengers' bench seat with dump latch facility
- Pulse cloth trim for front seats
- Digital Tachograph
- 62mph hardcoded Speed Limiter
- Front fog lights
- High beam assist
- Lane departure warning

- Multi-function trip compu
- Bulkhead not fitted
- Digital radio/CD/MP3 CD connectivity for compatib integrated display/four 15-
- No second or third-row sea
- Fixed windows nearside
- Selective door locking with
- Uprated battery (110Ah)
- Glazed rear doors (90/180)
- Underfloor-mounted full-
- Centre wheel covers (full-covers)

Please note: On-the-road recommended retail prices (RRP) include number plates and delivery to Retailer of £583.33 (exc. VAT), 12 months' Vehicle Excise Duty at £165.00 and new vehicle first registration fee of £55.00. Excludes fuel and insurance. All Movanos include BlueInjection. Vehicles with BlueInjection technology will need regular AdBlue® top-ups also between servicing requirements. An indicator integrated into the on-board computer will warn you when you need to top up. More information under www.vauxhall.co.uk/adblue. In accordance with regulations R (EC) No. 715/2007 and R (EC) No. 692/2008 (in the versions respectively applicable).

All conversions must follow 'Vauxhall Convertor Requirements' including recommended dimensional data, detailed within Part 1, available at: www.converters-and-groupe-psa.com. The weight of any fitted conversion body will have to be deducted from these figures to establish actual payload and is subject to correct weight distribution. Variations from the recommended dimensions or weights may affect the vehicle's overall centre of gravity and stability. From 29 April 2013 conversion of N1 vehicles was affected by changes to type approval - for further information refer to the VCA website (N2 vehicles were affected from 29 October 2014). For further information please contact conversions@vauxhall.co.uk

[#]Fuel consumption data and CO₂ emission data are determined using the Worldwide harmonized Light vehicles Test Procedure (WLTP), and the relevant values are translated back to allow the comparability into NEDC, according to regulations R (EC) No. 715/2007, R (EU) No. 2017/1153 and R (EU) No. 2017/1151. The values do not take into account in particular use and driving conditions, equipment or options and may vary depending on the format of tyres. For more information on official fuel consumption and CO₂ emission values, please read the guidelines at http://vanfueldata.dft.gov.uk/

*For definitions please refer to Glossary of Terms. **M1 or M2 dependent on passenger configuration.

for conversion into a passenger vehicle by a third-party Convertor. The assenger Vehicle and 2nd stage Type Approval must be completed by bus is fitted with the highly efficient and economical 2.3 Turbo D Euro VI the load compartment.
 Multi-function trip computer Bulkhead not fitted Digital radio/CD/MP3 CD player/stereo radio/aux-in socket/Bluetooth[®] connectivity for compatible mobile phones/USB connectivity/ integrated display/four 15-watt speakers (CD 16 DAB BT USB) No second or third-row seating Fixed windows – nearside and offside rear panels Selective door locking with three-button key Uprated battery (110Ah) Glazed rear doors (90/180° opening)
 Underfloor-mounted full-size spare wheel Centre wheel covers (full-diameter wheel covers optional) Nearside sliding side-access door and opposite panel with fixed windows



SAFETY

Driver/passenger airbags

• Driver's airbag

• Front passengers' airbag with deactivation switch – Not available with Convenience Pack option.

Stability

 Electronic Stability Programme-plus (ESP-plus) with traction control and side wind assist – Works in and engine systems to keep the vehicle stable in many different situations. ESP monitors a variety of lose traction, it can then immediately respond by varying the brake pressure between up to three who the loss of traction and improve stability.

Braking

- Four-channel Anti-lock Braking System (ABS) Prevents the vehicle's wheels from locking up under pressure at the appropriate wheel, ensuring that you can maintain control of the steering.
- Emergency brake assist When emergency braking is detected the vehicle automatically applies the
- Electronic brakeforce distribution Automatically apportions the optimum braking force to each who
- Hill start assist Briefly maintains rear brake pressure to stop the vehicle rolling back on an incline.

Advanced emergency brake assist

– Standard on RWD HD 4500 models.

Safety Assist Pack


• High beam headlight assist • Lane departure warning

Advanced Safety Assist Pack

• High beam headlight assist • Lane departure warning • Side blind spot alert

- Standard on RWD HD 4500 models.

	Option code	Movano	Minibus	Trabus	Price (£) exc. VAT	Price (£ inc. VA
		•	•	•		
	AK5	0	0	0	260.00	312.00
in conjunction with the vehicle's electronic braking of inputs to determine when the vehicle starts to heels and adjust the engine output to help correct		•	•	•		
r heavy braking by momentarily reducing brake ne maximum possible braking assistance. heel.		•	•	•		
		•	•	•		
	XiFH	0			770.00	924.00
	XiFJ	0	•	•	550.00	660.00



SAFETY CONTINUED

Bulkhead

• Full-height steel bulkhead without window – Standard on Panel Van/optional on Platform Cab mode

• Full-height ABS plastic bulkhead with window – Doublecab only.

Full-height steel bulkhead with window

- Standard on Chassis/Crew Cab models. Optional on Panel Van/Platform Cab models.

M1 Type Approval

 M1 Type Approval for all rear seatbelt anchorages – European test procedures are calculated on the b be higher in smaller vehicles because the deceleration rate is greater. The anchorage requirements the An M1 category vehicle is one which is used for the carriage of passengers and has no more than eight vehicle has more than eight seats in addition to the driver's seat and a maximum weight not exceeding this latter category, to ensure optimum safety, Vauxhall has insisted that these minibuses are tested the seatbelt and their anchorages to perform satisfactorily under deceleration loading of 20G – twice

SECURITY

Standard security features

• Electronic engine deadlock immobiliser • Steering column lock • Secure fuel filler flap

Internal lockable rear and sliding side-access doors
 Under-floor spare wheel storage
 Wind down only when rear doors opened. Standard on Panel Van/Doublecab.

Remote control door locking (features depending on body type)

• Selective door locking • Two keys with integral remote • Door deadlocks

Third key with integral remote

Security alarm system

• Engine compartment protection • Ultrasonic detectors in load area • Siren • Thatcham Category 1 ap

- Not available on Platform Cab models.

	Option code	Movano	Minibus	Trabus	Price (£) exc. VAT	Price (£ inc. VA
lels.	AX6	0			135.00	
	AX9	0			50.00	
e basis that seatbelt loading in an accident is likely to therefore vary according to the category of vehicle. ght seats in addition to the driver's seat; an M2 category ling five tonnes. Although Movano minibuses fall into d to ECE regulation 14.05 at M1 loading, which requires ce that required by the M2 test.						

		•	•	•		
		•	•	•		
		•	•	•		
	K69	0	0	0	60.00	72.00
approved (TCL1-101/1103)	UA6	0			370.00	



HEATING AND VENTILATION

Cab heating

• Four-speed fan • Illuminated controls • Four adjustable facia vents • Windscreen demist vents • Side

Air conditioning

• Air recirculation facility • Pollen filter • Illuminated controls • Chilled glovebox facility

• Air conditioning front and rear

Electronic climate control

- Incorporating air conditioning LCD temperature display Automatic air direction and fan speed wit
- Illuminated controls Pollen filter Chilled glovebox facility

Please note: The air conditioning in vehicles with N1, N2 or M2 type approval relies upon fluorinated greenhouse gases (R134a) for its functioning. The front system contains a quantity of overall 580g of R 134a, which corresponds to a CO₂ equivalent of 0.83 tons. The front and rear system in versions with up to 9-seats contains a quantity of overall 1,100g of R 134a, which corresponds to a CO₂ equivalent of 1.57 tons. The front and rear system in versions with more than 16-seats contains a quantity of overall 1,700g of R 134a, which corresponds to a CO₂ equivalent of 2.43 tons. The global warming potential amounts to 1430. Information acc. to R (EU) No. 517/2014.

	Option code	Movano	Minibus	Trabus	Price (£) exc. VAT	Price (£ inc. VA
de window demist vents		•	•	•		
	C60	0		0	700.00	840.00
	CJ5		0	0	2,210.00	2,652.00
vith manual override	C61	0			910.00	





COMFORT AND SEATING

Comfort

- Height-adjustable steering wheel Facia-mounted gear lever
- Floor-mounted handbrake lever Pulse cloth seat trim
- Vinyl floor covering Inertia-reel lap and diagonal seatbelts
- Height-adjustable outer front seatbelts
- Slip-resistant floor covering Minibus models.

Vinyl seat trim

• Grey vinyl seat trim - Not available with Convenience Pack/Construction Pack/air-suspended driver's dual front passengers' multi-function office bench seat.

Driver's seat

• Height • Reach • Backrest recline • Height-adjustable padded head restraint • Driver's seat armrest

'Comfort' driver's seat

- Lumbar adjustment Height Reach Backrest recline
- Height-adjustable padded head restraint Centre fold-away armrest
- Not available with Construction Pack option or on L4 R3500 HD Dropside models.

Dual front passengers' bench seat

- Fixed position bench seat and backrest
- Height-adjustable outer front padded head restraint
- Fixed centre seat padded head restraint
- Not available on Doublecab models.

Dual front passengers' multi-function office bench seat

- Dual front passengers' bench seat
- Centre seat features flat-folding backrest with twin drinks holders, flat work surface and swivelling tra
- Underseat storage
- Standard on Doublecab models.

	Option code	Movano	Minibus	Trabus	Price (£) exc. VAT	Price (£) inc. VAT
			•			
r's seat options/	TACQ	0			50.00	
t		•	•	•		
	B21	0	0	0	135.00	162.00
		•	•	•		
ray		•				



COMFORT AND SEATING CONTINUED

Single front passenger's seat

- Reach Backrest recline Height-adjustable padded head restraint
- Not available with Convenience Pack option.

Convenience Pack

- 'Comfort' driver's seat with armrest and lumbar support
- Multi-function office bench seat with folding seat back on centre passenger seat including swivellin tilt forward seat cushions with underseat storage – Excluding RWD Chassis Cab Tipper models
- Dual front passengers' bench seat with dump latch facility RWD Chassis Cab Tipper models
- Retractable A4 facia document clip 'One-touch down' facility for driver's electrically operated wine
- Bulkhead soundproofing (excluding Platform Cab)
- Not available on Crew Cab models or when single passenger's seat/passengers' airbag/vinyl seat tr

Full-length soft-trimmed headlining

Full-height interior side mouldings

Doublecab rear seating

• Four-individually contoured rear seats • Inertia-reel lap and diagonal seatbelts • Padded head restrai


• Integrated storage nets and cup holders • Full-length tray under rear seat cushion

Minibus rear seating

• 14-individual rear passenger seats in staggered layout • Raised seating with illuminated gangway

	Option code	Movano	Minibus	Trabus	Price (£) exc. VAT	Price (£ inc. VA
	AE1	0		0	60.00	
ing work tray and ndow trim are specified.	XiC6	0			450.00	
			•			
aints						
			•			





CABIN STORAGE

Accessory sockets

• 12-volt accessory socket beside gear lever

Facia storage

- Driver's coin, ticket and card holder Driver's oddments storage Lidded glovebox (11–litre capacity)
- Central drinks holder Front passenger semi-covered document tray

Front door pockets

• Large door pocket with capacity for a 2-litre drink bottle • Oddments pocket

Additional storage

• Overhead storage shelf

	Option code	Movano	Minibus	Trabus	Price (£) exc. VAT	Price (£ inc. VA ⁻
		•	•	•		
/)		•	•	•		
		•	•	•		
			•	•		



DRIVER ASSISTANCE

Windscreen wipers

• Rain-sensitive windscreen wipers • Electric screenwash

Parking assistance

- Rear-view camera Panel Van/Doublecab models.
- Permanent rear-view camera Panel Van/Doublecab models.
- Front and rear parking distance sensors
- Rear-view camera Front and rear parking distance sensors
- Rear parking distance sensors Not available on Chassis/Crew/Platform Cab models or derivatives.
- Rear-view camera Rear parking distance sensors Panel Van/Doublecab models
- Nearside blind spot/junction mirror located in front passenger sunvisor

Cruise control, speed limiter and multi-function trip computer

- Cruise control Trip odometer Vehicle range based on remaining fuel Average speed
- Average fuel economy Instantaneous fuel economy Driving time

Speed limiter – These are factory-fitted speed limiters that cannot be adjusted by driver.

• Choice of three speeds: 56mph/62mph/68mph – 56mph speed limiter standard on RWD HD 4500 m 62mph speed limiter standard on Minibus/Trabus.

	Option code	Movano	Minibus	Trabus	Price (£) exc. VAT	Price (£) inc. VAT
			•	•		
	UVC	0			760.00	
	5J6	0			850.00	
	UD5	0			300.00	
	UE5	0			450.00	
•	UD7	0	0	0	275.00	330.00
	UCI	0			1,025.00	1,230.00
	K34	0	0	0	260.00	312.00
models.	KYJ (56mph) KYK (62mph) KYL (68mph)	0	•	•	85.00	102.00
	-		•	-		



00

0

DRIVER INFORMATION

Instrumentation

- Speedometer Rev counter Digital fuel gauge with low fuel warning light
- Coolant temperature gauge with warning light

ECO features

• Shift-up indicator (manual models) – Indicates when to change gear for optimum fuel economy.

Driver information display

- Monochrome display located in instrument cluster Odometer Service-due indicator
- Displays trip computer data (when fitted)

Central facia display

- Audio information Digital clock with automatic RDS time adjustment Outside air temperature wit
- Additional features and location dependent on infotainment unit (see Infotainment for details)

Warning indicators

• Low oil level, low brake fluid, brake pad wear, battery, fuel filter, low AdBlue® level, seatbelt warning an

Digital tachograph

- CANbus interface Odometer display is changed from miles to kilometres
- Standard on RWD HD 4500/Minibus/Trabus models. Not available with pneumatic rear suspension.
- Important: The digital tachograph must be specified at time of ordering as it cannot be fitted retrosp Option price does not include calibration which must be carried out at an approved tachograph cent 14 days of the vehicle's registration. Please note: The legislation regarding the use of tachographs is of and operators should seek independent advice or speak to the Commercial Vehicle specialist at you retailer to ensure compliance. Alternatively your local DVLA office will also be able to provide clarificathe relevant legislation.

	Option code	Movano	Minibus	Trabus	Price (£) exc. VAT	Price (£ inc. VA
		•	•	•		
		•	•	•		
		•	•	•		
vith ice warning function		•	•	•		
and doors open		•	•	•		
n. spectively. ntre within s complex our Vauxhall ication of	TGF	Ο	•		535.00	642.00



INFOTAINMENT

CD 16 BT USB

Onboard features:

DAB digital radio
 AM/FM stereo radio with 18-station presets
 CD/MP3 CD player
 High-level displayed

Media connections:

• USB connection with iPod control • Aux-in socket • Bluetooth® audio streaming (A2DP Profile)

Mobile phone portal:

- Bluetooth[®] connectivity Handsfree calls via steering wheel controls Vehicle microphone
- Phone book access Contacts/last calls/missed calls etc. (features dependent on mobile phone).

Multimedia Navi Pro

Onboard features:

- •7-inch colour touchscreen AM/FM stereo radio with 15 Station presets DAB Digital radio RDS wi
- Four speakers (eight on Doublecab models)

Navigation features:

- Satellite navigation system 3D street level mapping European coverage Structured or one-box
- Eco routing Map updates via USB

Wi-fi enabled connected navigation features:

- Three years subscription to TomTom Live* On-line navigation services provided by TomTom® include
- Local weather information Nearby fuel station display Local address search and contact info for p

Media connections:

USB connection with iPod control
 Bluetooth[®] A2DP audio streaming (Advanced Audio Distribution

Mobile phone portal:

- Bluetooth[®] connectivity Handsfree calls via steering wheel controls Vehicle microphone
- Phone book access Contacts/last calls/missed calls etc. are mirrored on the display and are easily r (features dependent on mobile phone).

Smartphone interface:

- Apple CarPlay[™]
- Android Auto[™] Smartphone projection that allows operations via voice command, touchscreen an

Additional features

• Steering column mounted audio controls • Flexible roof-mounted aerial

*Additional terms and conditions apply to connected services, including customer acceptance of location sharing prior to activation.

 \bullet = Standard equipment. \bigcirc = Optional at extra cost.

Option code	Movano	Minibus	Trabus	Price (£) exc. VAT	Price (£) inc. VAT
	•	•	•		
10R	Ο		Ο	760.00	912.00
	code				



LOAD ACCESS

Nearside access

Nearside side-access door:

- Nearside sliding side-access door Unglazed
- Standard on Panel Van.

Nearside side-access door with fixed windows:

- Fixed window to standard nearside sliding side-access door (£200)
- Fixed window to opposite offside body panel (£165)
- Standard on Doublecab.

Nearside side-access door with sliding windows:

- Sliding window to standard nearside sliding side-access door (£335)
- Sliding window to opposite offside body panel (£335)

Nearside sidestep:

Electrically operated sidestep

Offside access

Offside side-access door:

- Offside sliding side-access door Unglazed
- Panel Van only.

Offside side-access door with fixed windows:

- Fixed window to standard nearside sliding side-access door (£200)
- Offside side-access door (£310)
- Fixed window to offside side-access door (£165)

Offside side-access door with sliding windows:

- Sliding window to standard nearside sliding side-access door (£335)
- Offside side-access door (£310)
- Sliding window to offside side-access door (£335)

Option code	Movano	Minibus	Trabus	Price (£) exc. VAT	Price (£) inc. VAT
	•				
		•	•	365.00	
				670.00	
		•			
				310.00	
				675.00	
				980.00	1,176.00



LOAD ACCESS CONTINUED

Rear access

Rear solid doors:

- Twin rear doors 90°/180° opening
- Twin rear doors 270° opening
- Not available on L1 models.

Rear glazed doors:

- Glazed rear doors 90°/180° opening
- Heated rear windows Only available with glazed rear doors.

Glazed Pack

- Fixed window to standard nearside side-access door Fixed window to opposite offside body pane
- Rear glazed doors Rear glazed side panels

	Option code	Movano	Minibus	Trabus	Price (£) exc. VAT	Price (£) inc. VAT
		•				
	7U4	0			285.00	
	J1X	0	•	•	110.00	
	C49	0	0	0	110.00	132.00
el	A10	0	•	•	430.00	



LOAD RESTRAINT

Load anchorage

- Fixed floor-mounted load restraint lashing eyes (L1 models x 6, L2/L3 models x 8, L4 models x 10)
- Nearside/offside rear door column load restraint lashing eyes

Load lining

- Full-height plywood load lining
- Plywood wheel arch protection
- Not available with glazed side-access door(s). Only available with resin-coated plywood load floor cov

• Resin-coated plywood load floor covering – Panel Van only.

Illuminated load area

LED illuminated load area

Individual saloon lighting

	Option code	Movano	Minibus	Trabus	Price (£) exc. VAT	Price (£ inc. VA
		•				
		L1 H1 ()			590.00	
overing.	N20	L1 H2 🔿			600.00	
		L2 ()			615.00	
		L3 ()			630.00	
		L4 ()			780.00	
	DCO	L1 H2 ()			330.00	
	B68	L3 H4 ()			370.00	
	8G9	0			100.00	
					•	



EXTERIOR CONVENIENCE/STYLING

Exterior features

• Integral steps in front bumper • Laminated windscreen • Body side-protection mouldings

- Front and rear mudflaps
- Rear bumper with integral step Standard on RWD/RWD HD Panel Van/Doublecab models. Optional on FWD Panel Van/Doublecab models.

Windows

• Electrically operated front windows

Door mirrors

- Foldable electrically adjustable/heated door mirrors
- Wide-angle mirror on driver's side Integrated side-repeat indicators

Extendable door mirrors (Chassis, Crew and Platform Cab)

• Long arm exterior mirrors – Long arm exterior mirrors should be applied to any vehicle with an overall width of 2.17 to 2.35 metres.

Paint finish

• Special paint – Restrictions apply, please consult your Retailer for details.

Option code	Movano	Minibus	Trabus	Price (£) Price exc. VAT inc. V	e (£ VA
	•	•	•		
Q8H	0	0	0	80.00 96.	00
VF6	0			260.00 312.	.00
	•	•	•		
	•	•	•		
DBE	0			85.00	
	0	0	0	At extra cost	



EXTERIOR LIGHTING

Standard lighting

- Automatic lighting control with tunnel detection Lights-on audible warning Manual headlight bea
- Hazard warning lights Rear fog lights Centre rear brake light (excluding Chassis/Crew/Platform Ca
- Side-repeater in exterior mirrors
- Front fog lights Standard on 4500 models.

Lighting Pack

- Static cornering lights Front fog lights Automatic lighting control
- Rain-sensitive windscreen wipers Door-to-door illumination
- Standard on 4500 models.

	Option code	Movano	Minibus	Trabus	Price (£) exc. VAT	Price (£ inc. VA
eam levelling • Twin reversing lights Cab models or derivatives)		•	•	•		
	T3U	0	•	•	105.00	126.00
	HME	0			255.00	306.00



0

0

MECHANICAL

Transmission

Six-speed manual gearbox:

FWD models: • Transverse engine/gearbox • L1/L2/L3 models RWD/RWD HD models: • Longitudinal engine/gearbox • L3/L4 models

Tecshift six-speed transmission:

Tecshift transmission adds electronic control for both the clutch and gear selection to the standard size

- Electronic clutch control Tecshift automatically operates the clutch, meaning that there is no clutch the vehicle can be driven by an 'automatic-only' driving licence holder.
- Electronic gear selection Tecshift also controls gear selection, leaving the driver with two gear-shift automatic or manual.
- Automatic mode The driver selects forward or reverse gear and Tecshift does everything else, just
- Manual mode The driver can change gear sequentially by pushing the lever forward (higher gear) or
- A 'kickdown' function Going through two or more gears is also possible in manual mode.

Steering

• Power-assisted rack and pinion system • Turns lock-to-lock: 3.7

Turning circles	Kerb-to-kerb	Wall-to-wall
FWD L1	12.0m (39.3ft.)	12.5m (41.0ft.)
FWD/RWD/RWD HD L2	13.6m (44.6ft.)	14.1m (46.2ft.)
FWD L3	15.7m (51.5ft.)	16.2m (53.1ft.)
RWD/RWD HD L3	13.6m (44.6ft.)	14.1m (46.2ft.)
RWD/RWD HD L4	15.7m (51.5ft.)	16.2m (53.1ft.)

Brakes

Front ventilated disc brakes:

• FWD/RWD/RWD HD: 302mm x 28mm

Rear disc brakes:

• FWD/RWD: 305mm x 12mm • RWD HD: 305mm x 18mm

• = Standard equipment. O = Optional at extra cost.

	Option code	Movano	Minibus	Trabus	Price (£) Price (£ exc. VAT inc. VA
		•	•	•	
six speed transmission. ch pedal and ifting options t like an automatic gearbox. or pulling it backwards (lower gear).		0			See price pages
		•	•	•	



MECHANICAL CONTINUED

Fuel tank

• 80 litres (17.6 gallons) capacity

• 105 litres (23.1 gallons) capacity – Not available on Core Conversions (excluding L3 Box).

AdBlue[®] tank

• 22 litres (4.8 gallons) capacity

Towing

- Tow bar with 13-pin electrics (does not suit trailers with LED lights) Trailer stability programme
- Unless specific exemptions apply, vehicles operated with a trailer, where the combined weight of the trailer and payload exceeds 3500kg, require a digital tachograph. For trailers with LED lights use gen Vauxhall Accessory tow bars which also include trailer stability programme. Not available on Aluminin Tipper L4 H1 RWD Crew Cab HD models.

Electrical

• 95Ah maintenance-free battery (105Ah on Tecshift models) • 185A alternator

• Second battery – Requires six- or 16-pin electrical connector/tow bar/digital tachograph. Not availab

CANbus interface

Allows the vehicle's electrical systems to integrate with additional equipment.

– Standard on RWD HD 4500 models.

Six-pin electrical connector for conversions

- Standard on Dropside/Tipper.

	Option code	Movano	Minibus	Trabus	Price (£) exc. VAT	Price (£ inc. VA
		•	•	•		
	NH7	0		0	110.00	132.00
		•	•	•		
e vehicle, enuine nium	VR2/VTO	0			385.00	462.00
		•	•	•		
ble with single passenger seat options.	OBC	0	0		485.00	582.00
	KC6	0			135.00	
	KPD	0			60.00	



MECHANICAL CONTINUED

Front suspension

• MacPherson type • Independent double wishbones • Coil springs • Telescopic dampers

Rear suspension

Tubular axle
Telescopic dampers
Variable rate leaf springs
FWD models:
Single leaf springs
Single rear wheels
RWD models:
Double leaf springs
Single rear wheels
RWD HD models:
Triple leaf springs
Twin rear wheels

Body Conversion Pack A (Chassis and Platform Cab)

• Extended wiring loom • Six-pin connector for conversions • 16-pin connector for cab-based conver

Body Conversion Pack B (Crew Cab)

• Extended wiring loom • Six-pin connector for conversions

	Option code	Movano	Minibus	Trabus	Price (£) exc. VAT	Price (£ inc. VA
		•	•	•		
		•	•	•		
ersions	XZCM	0			95.00	
	XZCN	0			60.00	





ADDITIONAL FEATURES

Tipper

Tipper assembly:

- Five-stage chrome-plated underfloor ram Sliding and internal self-lubricating components made o
- Anti-vibration Teflon plates on a secondary frame

Tipper deck:

- Steel platform, powder coated in dark grey Integrated cabin protection and ladder rack
- 400mm anodised aluminium removable side and rear alloy panels with recessed hinges
- Top and bottom hinged rear panel Recessed side and tailboard operating levers
- Removable rear posts Galvanised fixing bolts Automatically releasing rear panel during the rear ti
- Frame and cross-members in edged galvanised sheet

Electrics:

- Audible warning during operation Fused power supply with isolator switch Electro/hydraulic power
- Side lights where required Remote control on wander lead located behind driver's seat

Exterior:

- Additional half-height tool box on L3 Chassis Cab Tipper models (2100 x 650 x 750mm) Rear mudfl
- Side-protection under-run bars 4500 models only

Load restraint:

• Eight integrated load lashing points conforming to DIN 75410 standards

Dropside

Exterior:

- Plywood load floor with non-slip resin surface coating Integrated cabin protection and ladder rack
- 400mm anodised aluminium removable side and rear alloy panels with recessed hinges Removable
- Integrated load lashing rings conforming to DIN 75410 standards Rear mudguards Galvanised fixi
- Side lights where required Frame and cross-members in edged galvanised sheet Side-protection

Box Van

Interior/exterior:

- Polyester lightweight box with smooth external appearance Aluminium frame Long arm exterior
- 18mm plywood covered anti-slip floor Twin rear 270° opening aluminium doors Folding rear step

Rear roller shutter door

• = Standard equipment. O = Optional at extra cost.

	Option code	Movano	Minibus	Trabus	Price (£) exc. VAT	Price (£ inc. VA
of reinforced nylon and Teflon						
tipping phase		•				
wer pack						
flaps						
k ole rear posts xing bolts on under-run bars – 4500 models only		•				
r mirrors o fitted to offside		•				
	D5W	0			760.00	



NEW MOVANO EXTERIOR COLOURS



The colours reproduced may vary slightly from the actual paint colour. As a result they should be used as a guide only. Your Vauxhall Retailer has a comprehensive display of our paint samples. On Cab and Conversion variants the colours illustrated apply to the vehicle cab only.

• = Standard equipment. O = Optional at extra cost.

		Movano	Minibus	Trabus	Price (£) exc. VAT	Price (£) inc. VAT
<mark>eaBlue_24U</mark>	North Sea Blue (24U)					
L_SlateGrey_GGL	Slate Grey (GGL)	•	•	•		
r <mark>inOrange_99U</mark>	Mandarin Orange (99U)	0	0	0	320.00	384.00
ack_GUK	Pearl Black metallic (GUK)					
		0	0	0	600.00	720.00



NEW MOVANO WHEELS AND TYRES

FWD 2800/FWD 3300 models

- 6.5J x 16-inch steel wheels
- 215/65 R 16 tyres
- Full-size spare wheel
- Wheel centre covers

FWD 3500/3900 models

- 6.5J x 16-inch steel wheels
- 225/65 R 16 tyres
- Full-size spare wheel Excludes Minibus models.
- Wheel centre covers

RWD 3500 models

- 7J x 16-inch steel wheels
- 235/65 R 16 tyres
- Full-size spare wheel
- Wheel centre covers

RWD HD 3500/RWD HD 4500 models

- 5.5J x 16-inch steel wheels
- 195/75 R 16 tyres
- Twin rear wheels
- Full-size spare wheel

• = Standard equipment.

Option code	Movano	Minibus	Trabus	Price (£) exc. VAT	Price (£ inc. VA
	•				
	•	•	•		
	•				
	•				



NEW MOVANO WHEELS AND TYRES

All-season tyres – Continental Vanco Four Season 2

FWD models: 225/65 R 16 – Not available on FWD 2800 models. RWD models: 235/65 R 16 RWD HD models: 195/75 R 16 – Not available on RWD 4500 models.

Full-diameter wheel covers

– Not available on RWD HD models.

Tyre inflation kit in lieu of spare wheel

- Not available on RWD/RWD HD models.

	Fuel efficiency	Wet grip	External noise			
Tyre size	group	performance	Measured (dB)	Group		
195/75 R 16	В	В	72			
215/65 R 16	В	В	71			
225/65 R 16	B-E	B-C	70			
235/65 R 16	C-E	В	70	(G -1))		

Tyre rating according to EU Regulation 1222/2009

Option code	Movano	Minibus	Trabus	Price (£) exc. VAT	Price (£ inc. VA
NRK	0	0	0	360.00	432.00
QP9	0	0	0	60.00	72.00
WTC	N/C	•	N/C	No-cos	t option

(£) AT DO

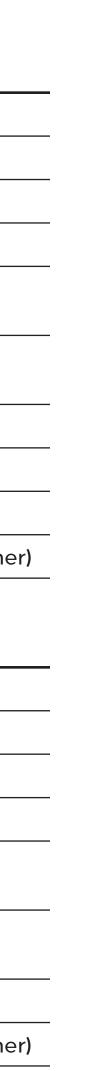
NEW MOVANO DIESEL ENGINES

Engine (Front-wheel drive models)	2.3 (135PS) Turbo D BlueInjection	2.3 (150PS) Turbo D BlueInjection with S/S	2.3 (180PS) Turbo D BlueInjection with S/S
Capacity	2298cc	2298cc	2298cc
Maximum power	135PS (99kW) @ 3500rpm	150PS (110kW) @ 3500rpm	180PS (132kW)
Maximum torque	360Nm (266 lb.ft.) @ 1600rpm	385Nm (284 lb.ft.) @ 1750rpm	400Nm (295 lb.ft.) @ 1500-2750rpm
Configuration	4 cylinders, 4 valves per cylinder, double overhead camshafts	4 cylinders, 4 valves per cylinder, double overhead camshafts	4 cylinders, 4 valves per cylinder, double overhead camshafts
Fuel/induction system	Twin variable geometry turbochargers with intercoolers. Common rail fuel injection	Twin variable geometry turbochargers with intercoolers. Common rail fuel injection	Twin variable geometry turbochargers with intercoolers. Common rail fuel injection
Emission compliance	Euro 6D TEMP	Euro 6D TEMP	Euro 6D TEMP
WLTP fuel economy range – mpg (l/100km)	26.9 (10.5) – 31.4 (9.0)	27.4 (10.3) – 32.2 (8.8)	26.9 (10.5) – 31.4 (9.0)
WLTP CO_2 emission range – g/km	276 – 236	270 – 230	277 – 235
Service interval	25,000 miles or two years (whichever occurs sooner)	25,000 miles or two years (whichever occurs sooner)	25,000 miles or two years (whichever occurs sooner)

Engine (Rear-wheel drive models*)	2.3CDTi (130PS) Turbo D BlueInjection	2.3 (145PS) Turbo D BlueInjection with S/S	2.3 (165PS) Turbo D BlueInjection with S/S
Capacity	2298cc	2298cc	2298cc
Maximum power	130PS (96kW) @ 3500rpm	145PS (107kW) @ 3500rpm	165PS (120kW)
Maximum torque	330Nm (243 lb.ft.) @ 1500rpm	360Nm (266 lb.ft.) @ 1500rpm	360Nm (266 lb.ft.) @ 2000rpm
Configuration 4 cylinders, 4 valves per cylinder, double overhead camshafts		4 cylinders, 4 valves per cylinder, double overhead camshafts	4 cylinders, 4 valves per cylinder, double overhead camshafts
Fuel/induction system	Twin variable geometry turbochargers with intercoolers. Common rail fuel injection	Twin variable geometry turbochargers with intercoolers. Common rail fuel injection	Twin variable geometry turbochargers with intercoolers. Common rail fuel injection
Emission compliance	EuroVId	EuroVId	EuroVId
Service interval	25,000 miles or two years (whichever occurs sooner)	25,000 miles or two years (whichever occurs sooner)	25,000 miles or two years (whichever occurs sooner)

S/S = Start/Stop. *RWD heavy-duty engines have no requirement to comply with WLTP legislation.

Vehicles with BlueInjection technology will need regular AdBlue[®] top-ups also between servicing requirements. An indicator integrated into the on-board computer will warn you when you need to top up. More information under www.vauxhall.co.uk/adblue. In accordance with regulations R (EC) No. 715/2007 and R (EC) No. 692/2008 (in the versions respectively applicable).



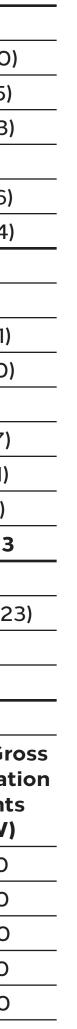
NEW MOVANO FWD PANEL VAN SPECIFICATIONS

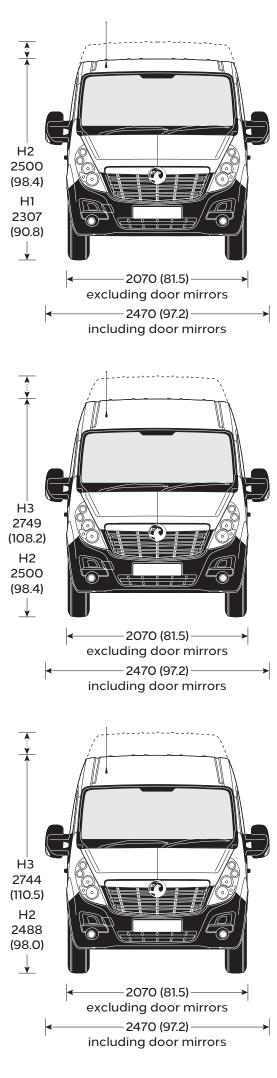
Loadspace Dimensions			L1	L	.2	L3
Maximum length			2583 (101.7)	3083	(121.4)	3733 (147.0)
Maximum width			1765 (69.5)	1765	(69.5)	1765 (69.5)
Width between wheel a	rches		1380 (54.3)	1380	(54.3)	1380 (54.3)
Maximum height – H1			1700 (66.9)		_	_
Maximum height – H2			1894 (74.6)	1894	(74.6)	1894 (74.6)
Maximum height – H3			_	2144	(84.4)	2144 (84.4)
Loadspace Access						
Side door aperture heig	jht – H1		1581 (62.2)		_	_
Side door aperture heig	ht – H2/H3		1780 (70.1)	1780	(70.1)	1780 (70.1)
Side door aperture widt	:h		1050 (41.3)	1270	1270 (50.0) 1270	
Rear door aperture heig	ght – H1		1627 (64.0)		_	_
Rear door aperture heig	ght – H2/H3		1820 (71.7)	1820	1820 (71.7) 182	
Rear door aperture wid	th		1577 (62.1)	1577	(62.1)	1577 (62.1)
Loading height (unlade	n)		563 (22.2)	562	(22.1)	557 (21.9)
	L1 H1	L1 H2	L2 H2	L2 H3	L3 H2	L3 H3
Loadspace Volumes cu.	m (cu.ft.)					
Panel Van – Maximum	7.8 (275)	8.6 (304)	10.8 (381)	12.3 (434)	13.0 (459)	14.8 (523
Panel Van – VDA	7.0 (247)	_	9.4 (322)	_	11.3 (399)	_

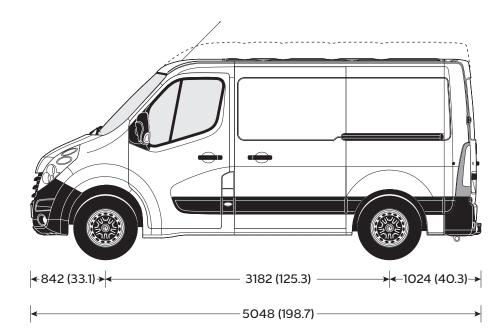
Plated Weights and Towing Data kg									
		Gross Vehicle	Plated weights		Towing weights		Plated Gro Combinat		
Model		Weights (GVW)	Front axle	Rear axle	Braked	Un- braked	Weights (GCW)		
L1 H1/H2 Panel Van	F2800	2800	1550	1650	2500	750	5300		
	F3300	3300	1650	1900	2500	750	5800		
	F3500	3500	1850	2100	2500	750	6000		
L2 H2/H3 Panel Van	F3300	3300	1700	1900	2500	750	5800		
	F3500	3500	1850	2100	2500	750	6000		
L3 H2/H3 Panel Van	F3500	3500	1850	2100	2500	750	6000		

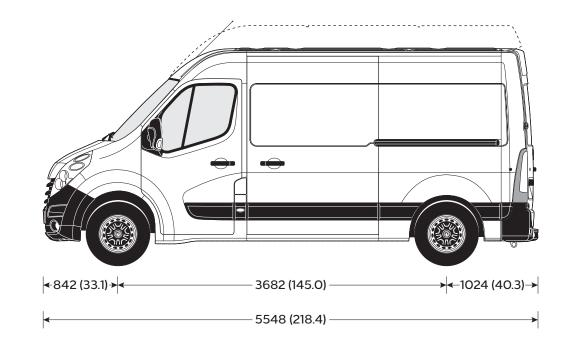
Gross plated weights (including axle weights) quoted on the vehicle plate are to UK plated weight specification and must never be exceeded. For further information please see Glossary of Terms.

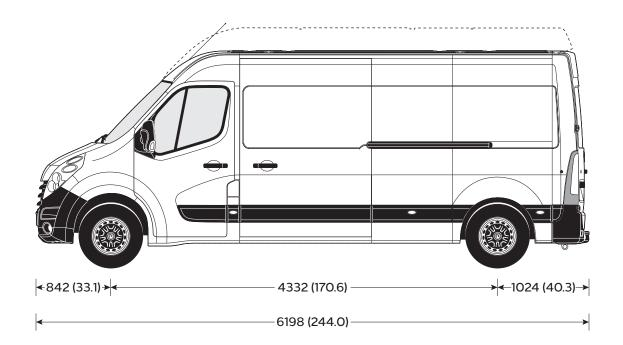
All measurements are in mm (inches) unless stated otherwise. Heights shown unladen.

















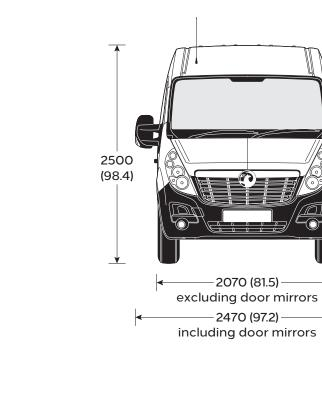
NEW MOVANO FWD DOUBLECAB SPECIFICATIONS

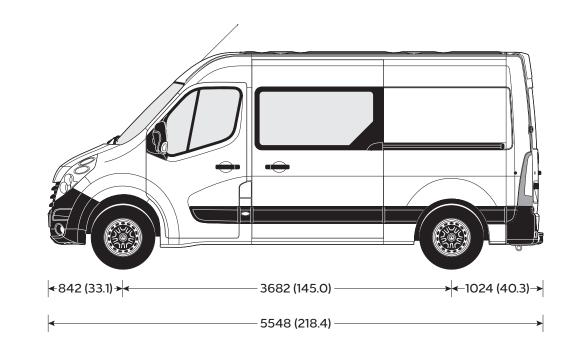
Loadspace Dimensions	L2	L3
Maximum length at load floor	2175 (85.6)	2825 (111.2)
Maximum length behind rear seats	1990 (78.3)	2640 (103.9)
Maximum width	1765 (69.5)	1765 (69.5)
Width between wheel arches	1380 (54.3)	1380 (54.3)
Maximum height	1894 (74.6)	1894 (74.6)
Loadspace Access		
Side door aperture height	1780 (70.1)	1780 (70.1)
Side door aperture width	1270 (50.0)	1270 (50.0)
Rear door aperture height	1820 (71.7)	1820 (71.7)
Rear door aperture width	1577 (62.1)	1577 (62.1)
Loading height (unladen)	562 (22.1)	557 (21.9)
Loadspace Volumes cu.m (cu.ft.)		
Doublecab	6.9 (244)	9.0 (318)

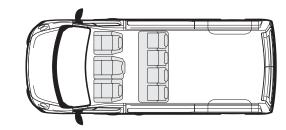
Plated Weights and Towing Data kg	g					
	Gross Vehicle	Plated weights Towing weights		weights	Plated Gross Combination	
Model	Weights (GVW)	Front axle	Rear axle	Braked	Un- braked	Weights (GCW)
L2 H2/L3 H2 Doublecab F3500	3500	1850	2100	2500	750	6000

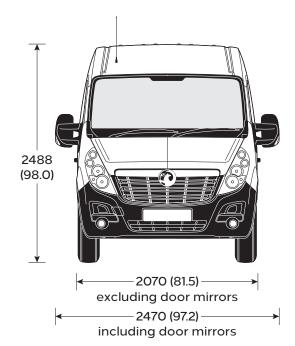
Gross plated weights (including axle weights) quoted on the vehicle plate are to UK plated weight specification and must never be exceeded. For further information please see Glossary of Terms.

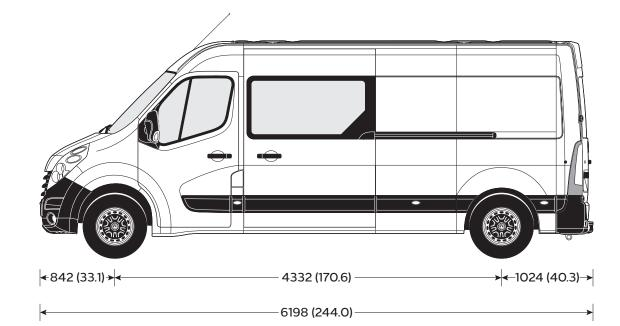
All measurements are in mm (inches) unless stated otherwise. Heights shown unladen.

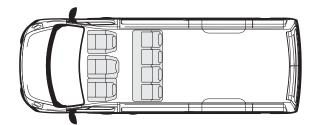
















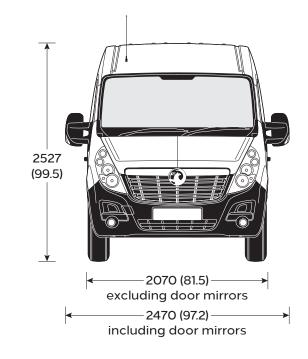
NEW MOVANO RWD DOUBLECAB SPECIFICATIONS

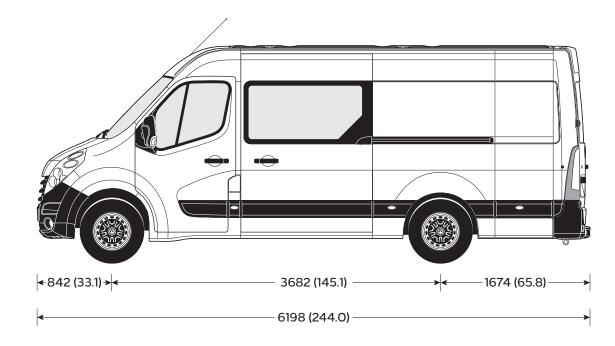
Loadspace Dimensions	L3
Maximum length at load floor	2825 (111.2)
Maximum length behind rear seats	2640 (103.9)
Maximum width	1765 (69.5)
Width between wheel arches	1380 (54.3)
Maximum height	1798 (70.8)
Loadspace Access	
Side door aperture height	1684 (66.3)
Side door aperture width	1270 (50.0)
Rear door aperture height	1724 (67.9)
Rear door aperture width	1577 (62.1)
Loading heights (unladen)	674 (26.5) – 696 (27.4)
Loadspace Volumes cu.m (cu.ft.)	
Doublecab	8.4 (297)

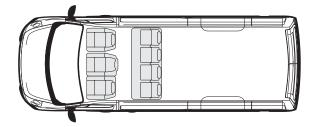
Plated Weights and Te	owing Data kg							
		Gross Vehicle	Plated weights		Towing weights		Plated Gro Combinati	
Model		Weights (GVW)	Front axle	Rear axle	Braked	Un- braked	Weights (GCW)	
L3 H2 Doublecab	R3500	3500	1850	2300	2500	750	6000	

Gross plated weights (including axle weights) quoted on the vehicle plate are to UK plated weight specification and must never be exceeded. For further information please see Glossary of Terms.

All measurements are in mm (inches) unless stated otherwise. Heights shown unladen.







ross tion ts ')



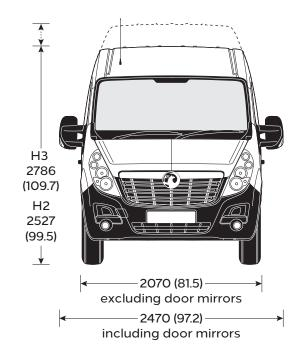
NEW MOVANO RWD PANEL VAN SPECIFICATIONS

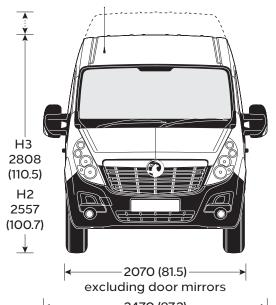
Loadspace Dimensions		L3		L4
Maximum length		3733 (147.0)	43	83 (172.6)
Maximum width		1765 (69.5) 1765 (69.5)		65 (69.5)
Width between wheel arches		1380 (54.3) 1380 (54.3		80 (54.3)
Maximum height – H2		1798 (70.8) 1798 (70.8		98 (70.8)
Maximum height – H3		2048 (80.6) 2048 (80.6		48 (80.6)
Loadspace Access				
Side door aperture height		1684 (66.3)		84 (66.3)
Side door aperture width		1270 (50.0)	12	70 (50.0)
Rear door aperture height		1724 (67.9)	17	24 (67.9)
Rear door aperture width		1577 (62.1)	15	77 (62.1)
Loading heights (unladen)	69	6 (27.4) – 724 (2	28.5) 7	17 (28.2)
	L3 H2	L3 H3	L4 H2	L4 H3
Loadspace Volumes cu.m (cu.ft.)				
Panel Van – Maximum	12.4 (438)	14.2 (501)	14.9 (526)	17.0 (600)
Panel Van – VDA	10.9 (385)	12.2 (431)	12.9 (456)	14.1 (498)

Plated Weights and Toy	wing Data kg						
		Gross Vehicle	Plated	weights	Towing	weights	Plated Gross Combination
Model		Weights (GVW)	Front axle	Rear axle	Braked	Un- braked	Weights (GCW)
L3 H2/H3 Panel Van	R3500	3500	1850	2300	2500	750	6000
L4 H2/H3 Panel Van	R3500	3500	1850	2300	2500	750	6000

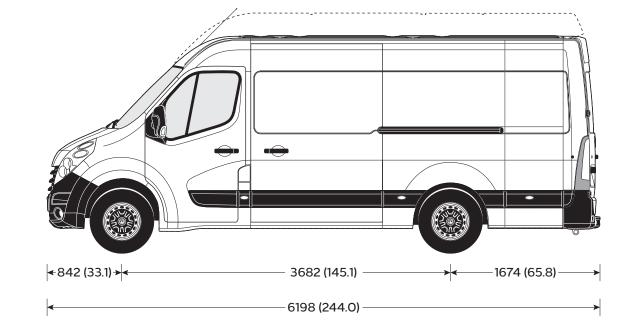
Gross plated weights (including axle weights) quoted on the vehicle plate are to UK plated weight specification and must never be exceeded. For further information please see Glossary of Terms.

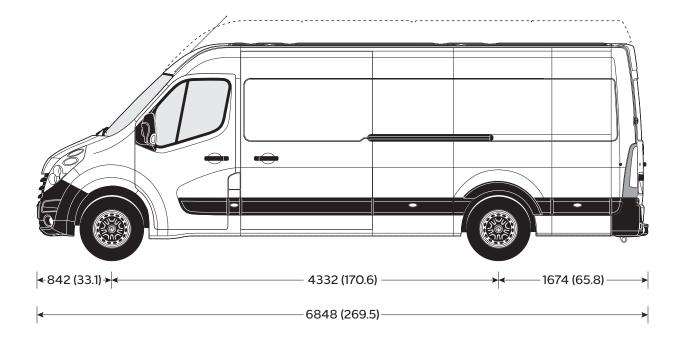
All measurements are in mm (inches) unless stated otherwise. Heights shown unladen.





2470 (97.2) including door mirrors





L3 H2/H3



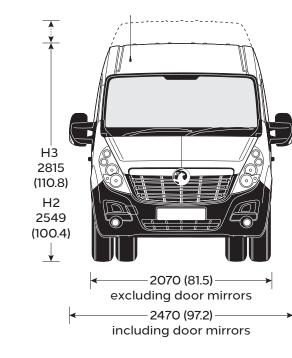
NEW MOVANO RWD HD PANEL VAN SPECIFICATIONS

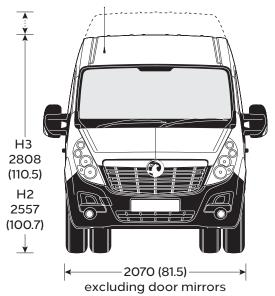
Loadspace Dimensions		L3		L4
Maximum length		3733 (147.0)	43	83 (172.6)
Maximum width	1765 (69.5) 1765 (69.5)		65 (69.5)	
Width between wheel arches		1080 (42.5) 1080 (42.5)		80 (42.5)
Maximum height – H2		1798 (70.8)	179	98 (70.8)
Maximum height – H3		2048 (80.6) 2048 (80.6)		48 (80.6)
Loadspace Access				
Side door aperture height		1684 (66.3) 1684 (66		84 (66.3)
Side door aperture width		1270 (50.0)	127	70 (50.0)
Rear door aperture height		1724 (67.9)	17	24 (67.9)
Rear door aperture width		1577 (62.1)	15	77 (62.1)
Loading heights	72	3 (28.4) – 724 (2	28.5) 7	17 (28.2)
	L3 H2	L3 H3	L4 H2	L4 H3
Loadspace Volumes cu.m (cu.ft.)				
Panel Van – Maximum	12.4 (438)	14.2 (501)	14.9 (526)	17.0 (600)
Panel Van – VDA	10.7 (378)	12.0 (424)	12.7 (448)	13.9 (491)

Plated Weights and Towing Data kg							
		Gross Vehicle	Plated	weights	Towing	weights	Plated Gross Combination
Model		Weights (GVW)	Weights Front Re	Rear axle	Braked	Un- braked	Weights (GCW)
L3 H2/H3 Panel Van	R3500HD	3500	1850	2800	3000	750	6500
L3 H2/H3 Panel Van	R4500HD	4500	1850	3200	3000	750	7500
L4 H2/H3 Panel Van	R3500HD	3500	1850	2800	3000	750	6500
L4 H2/H3 Panel Van	R4500HD	4500	1850	3200	3000	750	7500

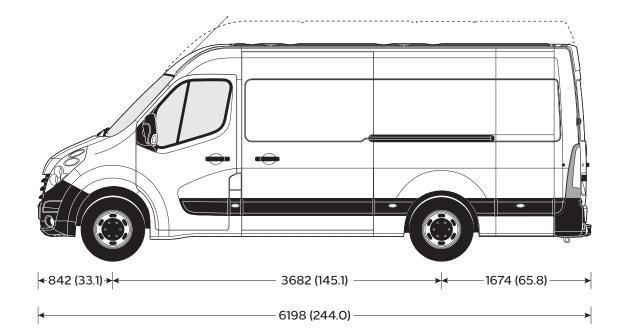
Gross plated weights (including axle weights) quoted on the vehicle plate are to UK plated weight specification and must never be exceeded. For further information please see Glossary of Terms.

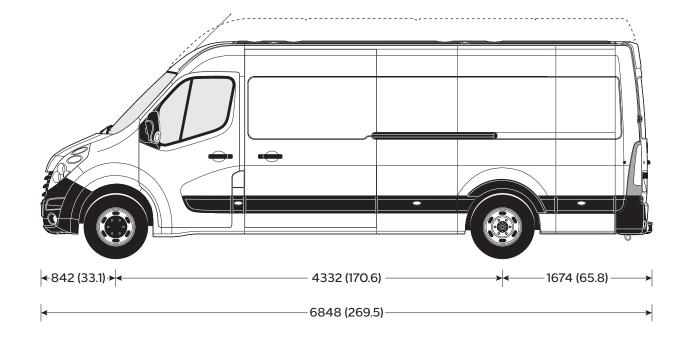
All measurements are in mm (inches) unless stated otherwise. Heights shown unladen.





excluding door mirrors 2470 (97.2) including door mirrors






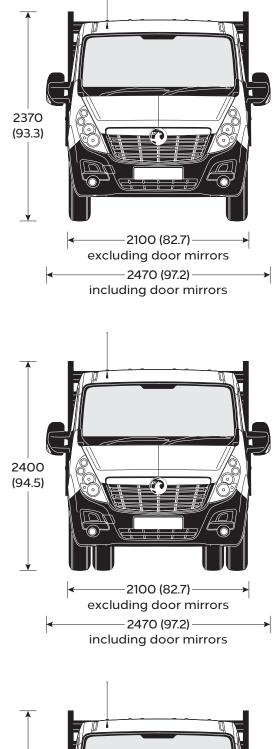
L3 H2/H3

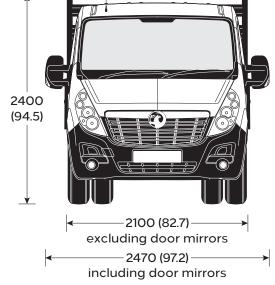


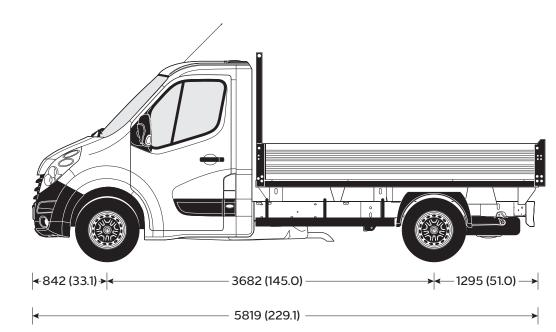
NEW MOVANO TIPPER SPECIFICATIONS

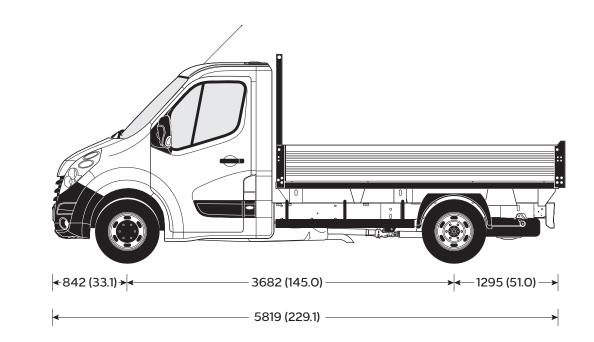
Loadspace Dimensions	L2 FWD	L2 RWD HD	L3 RWD HD
Maximum length	3205 (126.2)	3205 (126.2)	3105 (122.2)
Maximum width	2040 (80.3)	2040 (80.3)	2040 (80.3)
Body side height	400 (15.7)	400 (15.7)	400 (15.7)
Loading height (unladen)	1090 (42.9)	1090 (42.9)	1090 (42.9)
Load area sq.m (sq.ft.)	6.5 (69.4)	6.5 (69.4)	6.3 (68.2)

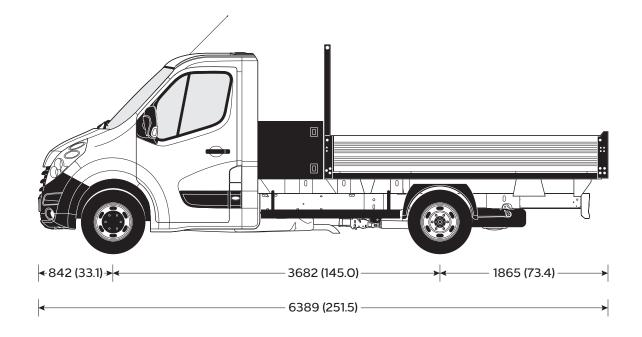















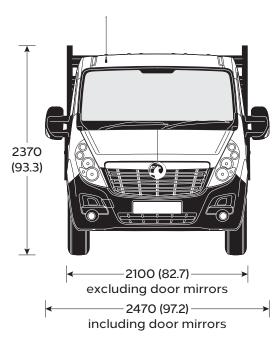


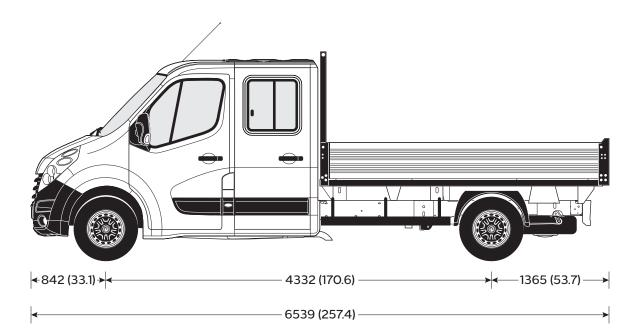


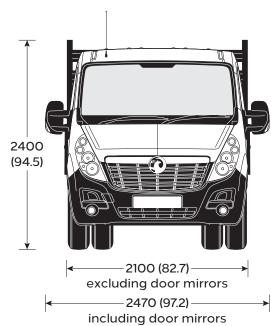
NEW MOVANO CREW CAB TIPPER SPECIFICATIONS

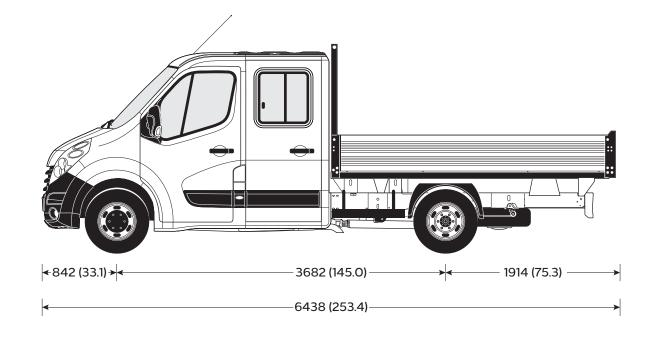
Loadspace Dimensions	L3 FWD	L3 RWD HD
Maximum length	3205 (126.2)	3105 (122.2)
Maximum width	2040 (80.3)	2040 (80.3)
Body side height	400 (15.7)	400 (15.7)
Loading height (unladen)	1090 (42.9)	1090 (42.9)
Load area sq.m (sq.ft.)	6.5 (69.4)	6.3 (68.2)












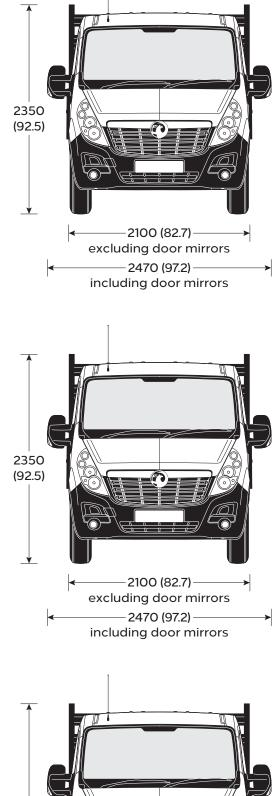


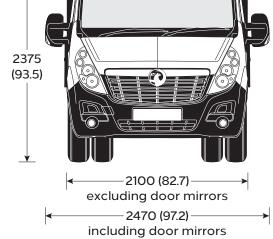


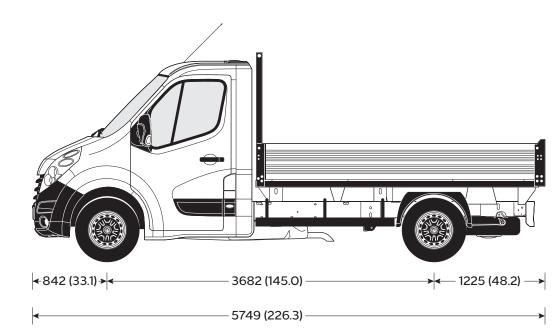
NEW MOVANO DROPSIDE SPECIFICATIONS

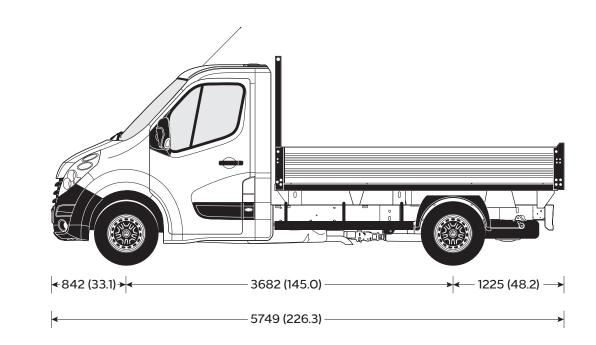
Loadspace Dimensions	L2 FWD	L2 RWD	L2 RWD HD
Maximum length	3170 (124.8)	3170 (124.8)	3170 (124.8)
Maximum width	2040 (80.3)	2040 (80.3)	2040 (80.3)
Body side height	400 (15.7)	400 (15.7)	400 (15.7)
Loading height (unladen)	1026 (40.4)	1026 (40.4)	1026 (40.4)
Load area sq.m (sq.ft.)	6.5 (70.0)	6.5 (70.0)	6.5 (70.0)

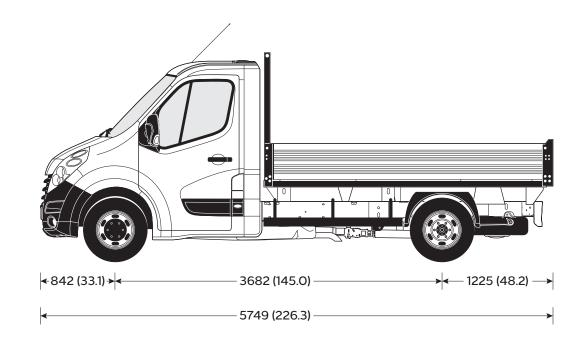















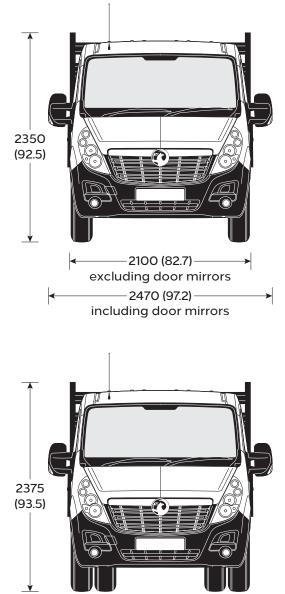




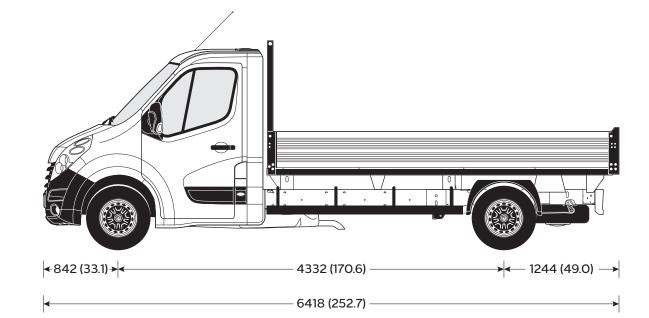
NEW MOVANO DROPSIDE SPECIFICATIONS

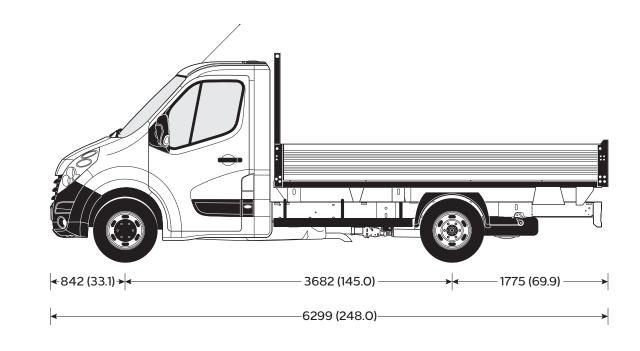
Loadspace Dimensions	L3 FWD	L3 RWD HD	L4 RWD HD
Maximum length	3900 (153.5)	3700 (145.7)	4470 (176.0)
Maximum width	2040 (80.3)	2040 (80.3)	2040 (80.3)
Body side height	400 (15.7)	400 (15.7)	400 (15.7)
Loading height (unladen)	1026 (40.4)	1026 (40.4)	1026 (40.4)
Load area sq.m (sq.ft.)	7.8 (83.9)	7.6 (81.8)	8.9 (95.8)

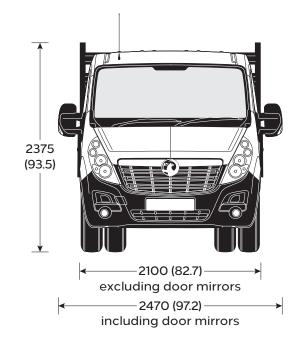


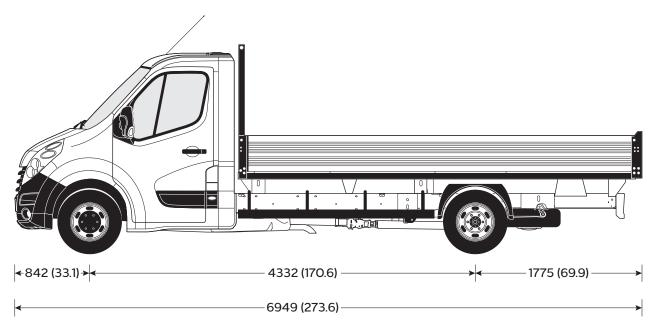


2100 (82.7)
 excluding door mirrors
 2470 (97.2)
 including door mirrors









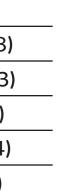


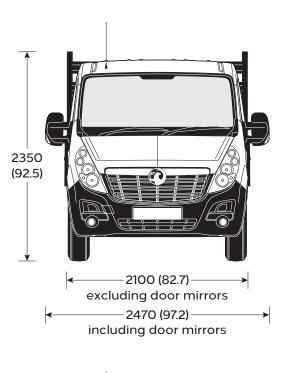


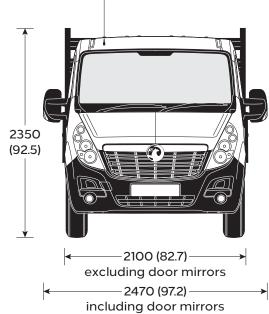


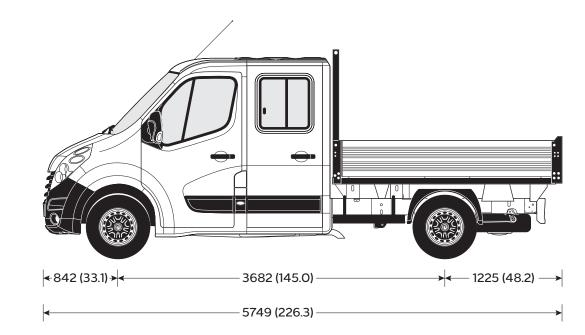
NEW MOVANO DROPSIDE CREW CAB SPECIFICATIONS

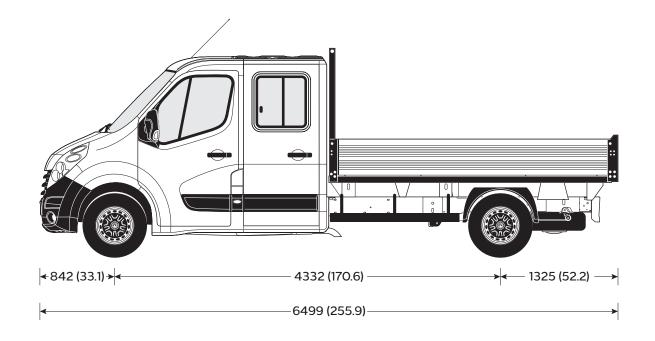
Loadspace Dimensions	L2 FWD	L3 FWD
Maximum length	2501 (98.5)	3170 (124.8)
Maximum width	2040 (80.3)	2040 (80.3)
Body side height	400 (15.7)	400 (15.7)
Loading height (unladen)	1026 (40.4)	1026 (40.4)
Load area sq.m (sq.ft.)	4.9 (52.7)	6.5 (70.0)














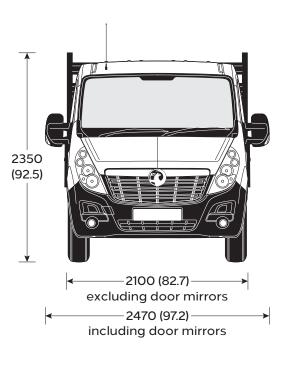


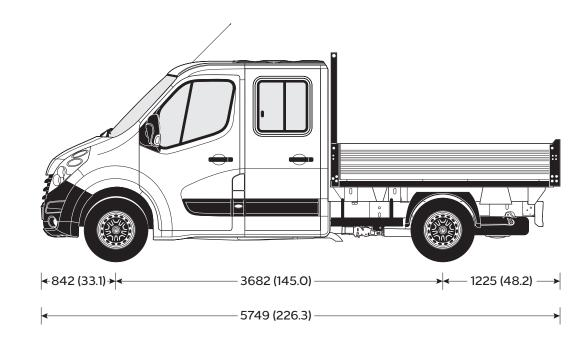


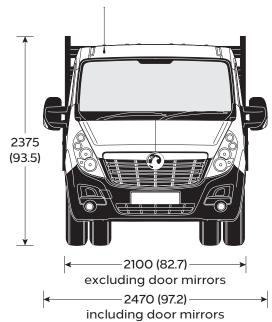
NEW MOVANO DROPSIDE CREW CAB SPECIFICATIONS

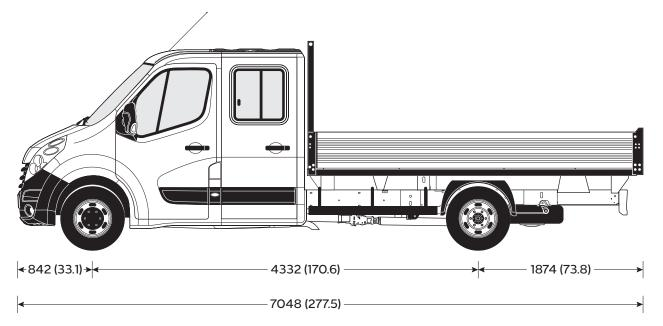
Loadspace Dimensions	L2 RWD	L4 RWD HD
Maximum length	2501 (98.5)	3702 (145.7)
Maximum width	2040 (80.3)	2040 (80.3)
Body side height	400 (15.7)	400 (15.7)
Loading height (unladen)	1026 (40.4)	1026 (40.4)
Load area sq.m (sq.ft.)	4.9 (52.7)	7.6 (81.8)











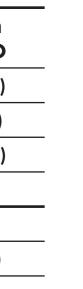


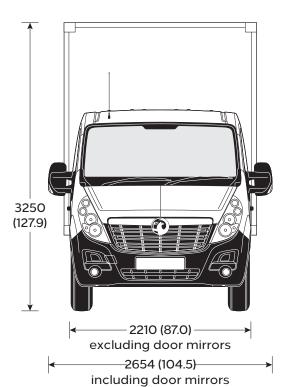


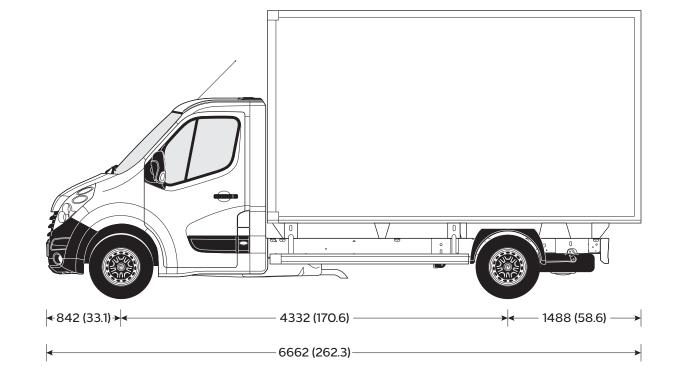


NEW MOVANO BOX VAN SPECIFICATIONS

Loadspace Dimensions	L3 20cu.m FWD/RWD
Maximum internal length	4100 (161.4)
Maximum internal width	2150 (84.6)
Maximum internal height	2200 (86.6)
Loading height (unladen)	1050 (41.3)
Loadspace Volumes cu.m (cu.ft.)	
VDA method	19.4 (685.1)







Ľ FWD (20cu.m)

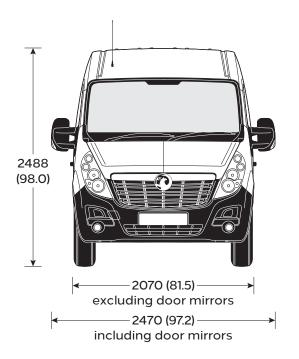
NEW MOVANO MINIBUS SPECIFICATIONS

Plated Weights and Towing Data kg								
		Gross Vehicle	Plated weights		Towing weights		Plated Gro Combinati	
Model		Weights (GVW)	Front axle	Rear axle	Braked	Un- braked	Weights (GCW)	
L3 H2 Minibus	F3960	3960	1850	2150	n/a	n/a	n/a	

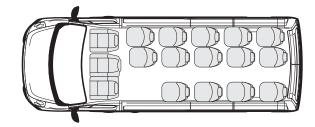
Gross plated weights (including axle weights) quoted on the vehicle plate are to UK plated weight specification and must never be exceeded. For further information please see Glossary of Terms.

All measurements are in mm (inches) unless stated otherwise. Heights shown unladen.









Ľ H2 17-SEAT

NEW MOVANO CHASSIS CAB SPECIFICATIONS

New Movano chassis cab models feature rugged box section chassis rails, featuring wide top sections with built-in mounting points. The bolted rear under-run bar provides additional in-built safety, as well as ample margins for additional bodywork while retaining outstanding payloads.

Plated Weights and	Plated Weights and Towing Data kg						
		Gross Vehicle	Plated weights		Towing weights		Plated Gro Combinat
Model		Weights (GVW)	Front axle	Rear axle	Braked	Un- braked	Weights (GCW)
L2 H1/L3 H1	F3500	3500	1850	2100	2500	750	6000
Chassis	R3500	3500	1850	2300	2500	750	6000
	R3500HD	3500	1850	2800	3500	750	7000
	R4500HD	4500	1850	3200	3000	750	7500

All conversions must follow 'Vauxhall Convertor Requirements' including recommended dimensional data, detailed within Part 1, available at: www.converters-and-groupe-psa.com. The weight of any fitted conversion body will have to be deducted from these figures to establish actual payload and is subject to correct weight distribution. Variations from the recommended dimensions or weights may affect the vehicle's overall centre of gravity and stability. From 29 April 2013 conversion of N1 vehicles was affected by changes to type approval – for further information refer to the VCA website (N2 vehicles were affected from 29 October 2014). For further information please contact conversions@vauxhall.co.uk

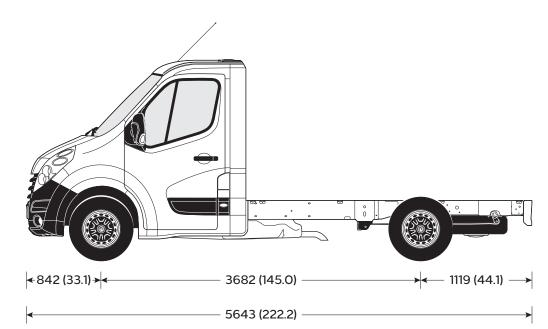
Gross plated weights (including axle weights) quoted on the vehicle plate are to UK plated weight specification and must never be exceeded. For further information please see Glossary of Terms.

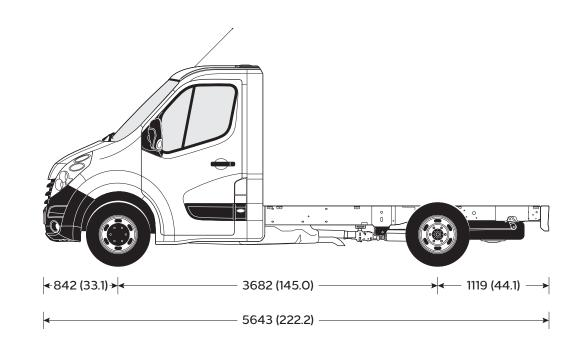
All measurements are in mm (inches) unless stated otherwise. Heights shown unladen.

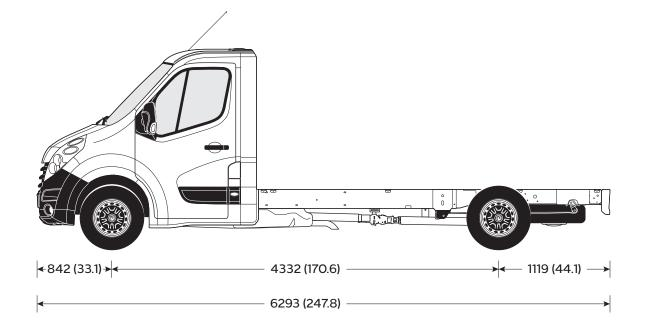
ross ation its /)

2258 (88.9) - 2070 (81.5) excluding door mirrors - 2470 (97.2) including door mirrors 2284 (89.9 - 2070 (81.5) excluding door mirrors - 2470 (97.2) including door mirrors 2276

2276 (89.6) Control Co









N RWD /L2 RWD HD



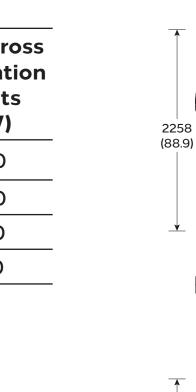
NEW MOVANO CHASSIS CAB SPECIFICATIONS


Plated Weights and	Plated Weights and Towing Data kg						
		Gross Vehicle Weights (GVW)	Plated weights		Towing weights		Plated Gro Combinati
Model			Front axle	Rear axle	Braked	Un- braked	Weights
L3 H1/L4 H1 Chassis	F3500	3500	1850	2100	2500	750	6000
	R3500	3500	1850	2300	2500	750	6000
	R3500HD	3500	1850	2800	3500	750	7000
	R4500HD	4500	1850	3200	3000	750	7500

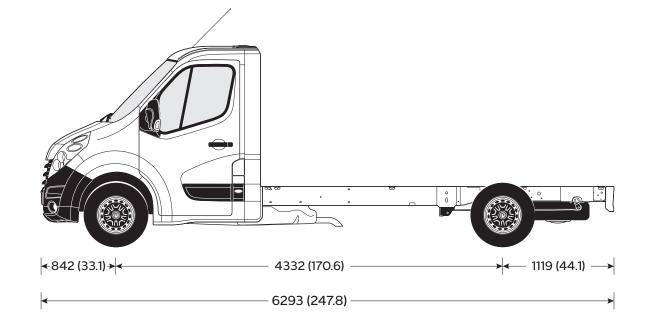
All conversions must follow 'Vauxhall Convertor Requirements' including recommended dimensional data, detailed within Part 1, available at: www.converters-and-groupe-psa.com. The weight of any fitted conversion body will have to be deducted from these figures to establish actual payload and is subject to correct weight distribution. Variations from the recommended dimensions or weights may affect the vehicle's overall centre of gravity and stability. From 29 April 2013 conversion of N1 vehicles was affected by changes to type approval – for further information refer to the VCA website (N2 vehicles were affected from 29 October 2014). For further information please contact conversions@vauxhall.co.uk

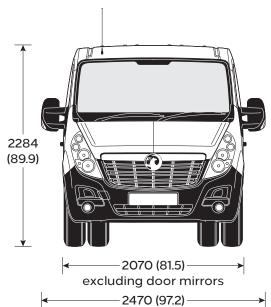
Gross plated weights (including axle weights) quoted on the vehicle plate are to UK plated weight specification and must never be exceeded. For further information please see Glossary of Terms.

All measurements are in mm (inches) unless stated otherwise. Heights shown unladen.

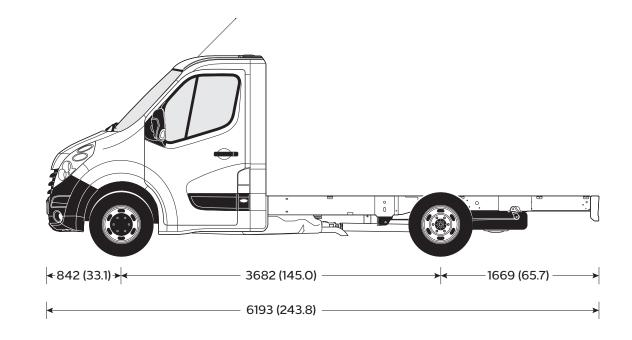


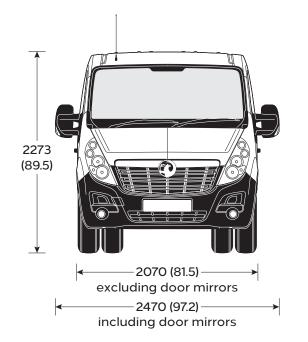


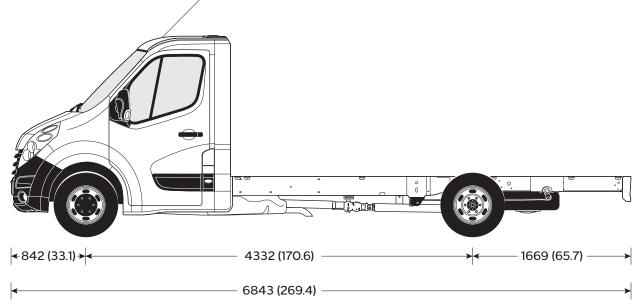




including door mirrors













NEW MOVANO CHASSIS CREW CAB SPECIFICATIONS

Crew cab models provide the same choice of body configurations and GVWs as our chassis cab variants but introduce an added dose of versatility by providing extra accommodation for four additional crew members.

Plated Weights and Te	Plated Weights and Towing Data kg							
		Gross Vehicle	Plated weights		Towing weights		Plated Gro Combinat	
Model		Weights (GVW)	Front axle	Rear axle	Braked	Un- braked	Weights (GCW)	
L2 H1/L3 H1	F3500	3500	1850	2100	2500	750	6000	
Chassis Crew Cab	R3500	3500	1850	2300	2500	750	6000	
	R3500HD	3500	1850	2800	3500	750	7000	
	R4500HD	4500	1850	3200	3000	750	7500	

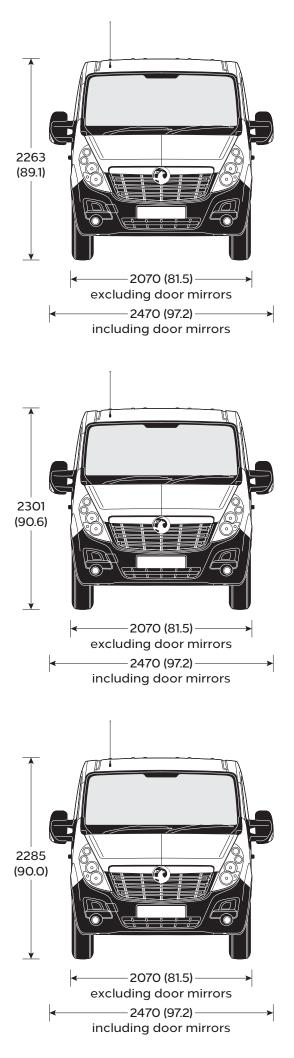
All conversions must follow 'Vauxhall Convertor Requirements' including recommended dimensional data, detailed within Part 1, available at: www.converters-and-groupe-psa.com. The weight of any fitted conversion body will have to be deducted from these figures to establish actual payload and is subject to correct weight distribution. Variations from the recommended dimensions or weights may affect the vehicle's overall centre of gravity and stability. From 29 April 2013 conversion of N1 vehicles was affected by changes to type approval for further information refer to the VCA website (N2 vehicles were affected from 29 October 2014). For further information please contact conversions@vauxhall.co.uk

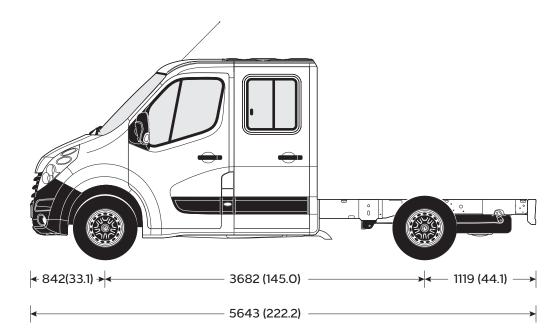
Gross plated weights (including axle weights) quoted on the vehicle plate are to UK plated weight specification and must never be exceeded. For further information please see Glossary of Terms.

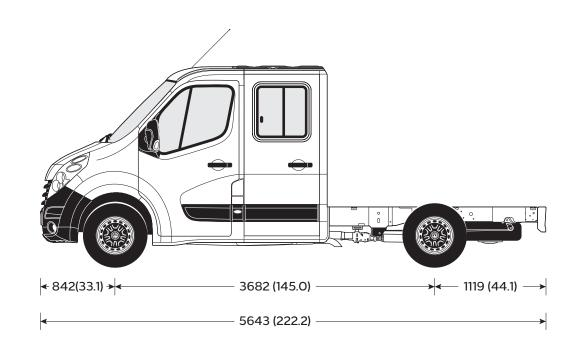
All measurements are in mm (inches) unless stated otherwise. Heights shown unladen.

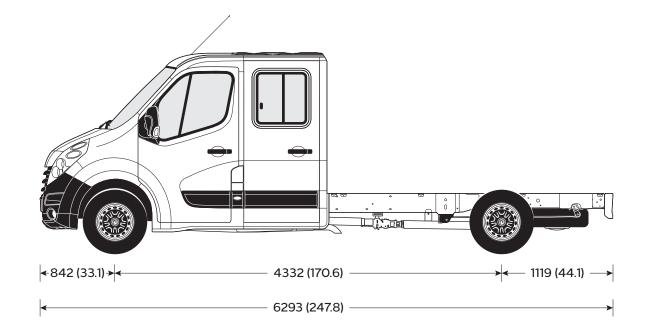


ation ts















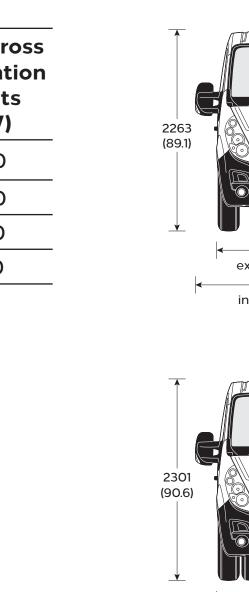
NEW MOVANO CHASSIS CREW CAB SPECIFICATIONS

Plated Weights and Te	Plated Weights and Towing Data kg							
		Gross Vehicle Weights (GVW)	Plated weights		Towing weights		Plated Gro Combinati	
Model			Front axle	Rear axle	Braked	Un- braked	Weights (GCW)	
L3 H1/L4 H1	F3500	3500	1850	2100	2500	750	6000	
Chassis Crew Cab	R3500	3500	1850	2300	2500	750	6000	
	R3500HD	3500	1850	2800	3500	750	7000	
	R4500HD	4500	1850	3200	3000	750	7500	

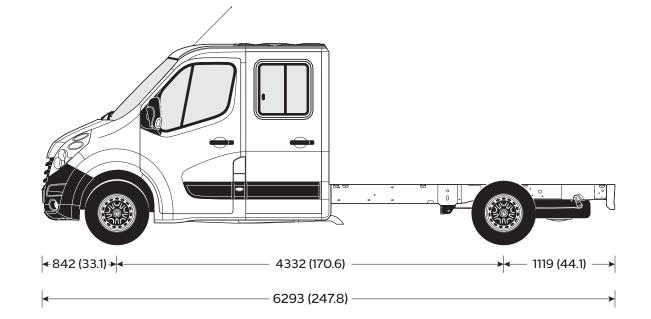
All conversions must follow 'Vauxhall Convertor Requirements' including recommended dimensional data, detailed within Part 1, available at: www.converters-and-groupe-psa.com. The weight of any fitted conversion body will have to be deducted from these figures to establish actual payload and is subject to correct weight distribution. Variations from the recommended dimensions or weights may affect the vehicle's overall centre of gravity and stability. From 29 April 2013 conversion of N1 vehicles was affected by changes to type approval – for further information refer to the VCA website (N2 vehicles were affected from 29 October 2014). For further information please contact conversions@vauxhall.co.uk

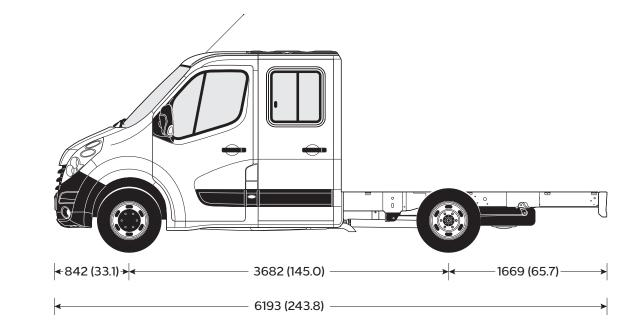
Gross plated weights (including axle weights) quoted on the vehicle plate are to UK plated weight specification and must never be exceeded. For further information please see Glossary of Terms.

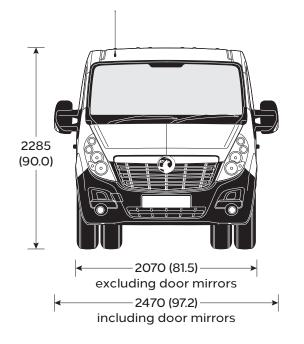
All measurements are in mm (inches) unless stated otherwise. Heights shown unladen.



63 2.1) 2070 (81.5) excluding door mirrors 2470 (97.2)including door mirrors



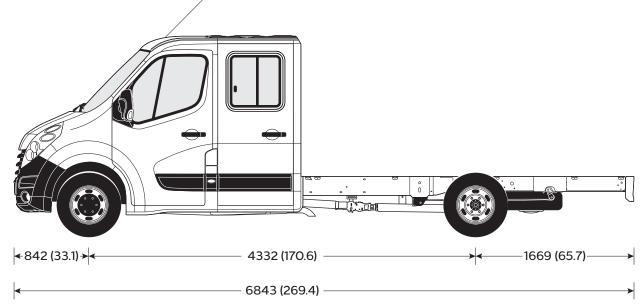




-2070 (81.5) -

excluding door mirrors

including door mirrors









NEW MOVANO PLATFORM CAB SPECIFICATIONS

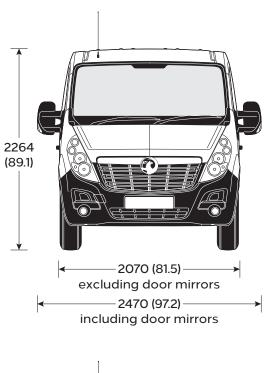
Plated Weights and Towing Data kg								
		Gross Vehicle Weights (GVW)	Plated weights		Towing weights		Plated Gro Combinati	
Model			Front axle	Rear axle	Braked	Un- braked	Weights (GCW)	
L3 H1/L3 H2 Platform Cab	F3500	3500	1850	2100	2500	750	6000	

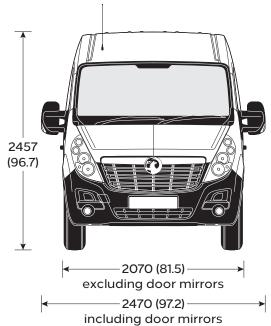
All conversions must follow 'Vauxhall Convertor Requirements' including recommended dimensional data, detailed within Part 1, available at: www.converters-and-groupe-psa.com. The weight of any fitted conversion body will have to be deducted from these figures to establish actual payload and is subject to correct weight distribution. Variations from the recommended dimensions or weights may affect the vehicle's overall centre of gravity and stability. From 29 April 2013 conversion of N1 vehicles was affected by changes to type approval – for further information refer to the VCA website (N2 vehicles were affected from 29 October 2014). For further information please contact conversions@vauxhall.co.uk

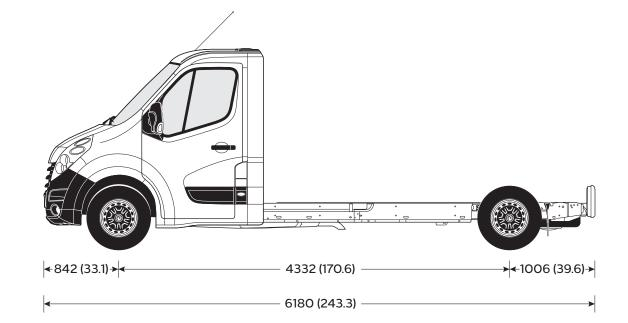
Gross plated weights (including axle weights) quoted on the vehicle plate are to UK plated weight specification and must never be exceeded. For further information please see Glossary of Terms.

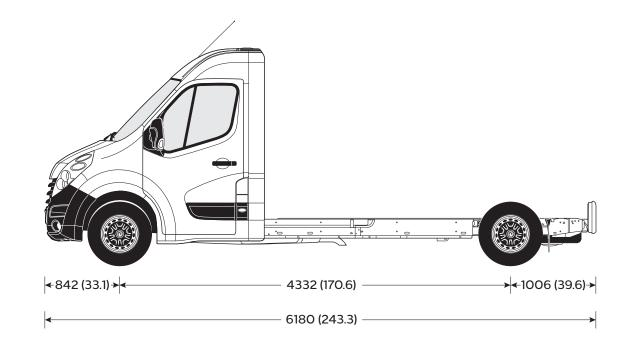
All measurements are in mm (inches) unless stated otherwise. Heights shown unladen.

ross ation ats /)













NEW MOVANO ACCESSORIES

SAFETY	Total (exc. VAT)
Safety pack – first aid kit, warning	
triangle, hi-visibility vest	£31
First aid kit	£13
Warning triangle (Large)	£17
Hi-visibility vest	£8
PRACTICAL	
Spare bulb kit	£17
Stretch tow rope – 3 tonne	£30
Smoker Pack	£63
SECURITY	
Steering wheel security bar	£82
Rear window grille – H1	£171
Side sliding door window grille – L1	£141
Side sliding door (right) window grille	è
– L2, L3, L4	£149
Side sliding door (left) window grille	
– L2, L3, L4	£144
PROTECTION	
Carpet front floor mat	£57
Mudflaps – set of four	
– L1/L2	from £109
Rear parking distance sensor (4 sens	sors) £271
Rear-view camera	£311

ROOF CARRIER SYSTEM

Base carrier (set of 2 bars)	_
– H1	£298
- H2	£300
Aluminium roof rack tray (including roller) L1H1	£961
Aluminium roof rack tray (including roller) L1H2	£961
Aluminium roof rack tray (including roller) L2H2	£1,079
Aluminium roof rack tray (including roller) L3H2	£1,070
Aluminium roof rack tray (including roller) L4H2	£1,065
Aluminium roof rack tray (including roller) - Black L4 H2	£985
Roof Rack tray Steel walkway L1	£289
Roof Rack tray Steel walkway L2	£334
Roof Rack tray Steel walkway L3	£331
Roof Rack tray Steel walkway L4	£328
Roof Rack tray Black Steel walkway L4	£272
Roof Carrier Ladder H1	£273
Roof Carrier Ladder H2	£292

Flange tow bar with 13-pin electrics from £644

298 300	
£961	
£961	
,079	
,070	
,065	
985 289 334 £331 328	
E272	

GLOSSARY OF TERMS

Plated weight

The maximum weight to which a vehicle or an axle may be loaded, determined either by the design of the components or by legislation. All commercial vehicles must carry a manufacturer's 'plate' showing the vehicle and axle gross 'plated weights'. It is an offence to drive a vehicle in a condition where any of these weights are exceeded.

Minimum Mass

Minimum Mass ('Mass in running order' on Certificate of Conformity and 'Mass in Service' on V5C form) is defined according to European Type Approval and include all fluids, tools and 90% fuel load. It is minimum mass for this variant and does not consider local specification/trim or deletable options (specific to Movano). Weights are also subject to manufacturing tolerances (EU Legislation allows 5% tolerance).

Gross Vehicle Weight (GVW)

The total permissible weight of a vehicle including payload and passengers, as shown on the manufacturer's plate.

Gross Combination Weight (GCW)

The maximum permissible weight of a vehicle, including payload and passengers, combined with the total weight of any trailer it is towing. The maximum GCW weight limit is quoted on the vehicle plate and must not be exceeded.

Payload

The total permissible weight that can be carried without exceeding the vehicle's plated weight. Payload do not include driver but do take into consideration specification/trim level:

Weights are also subject to manufacturing tolerances (EU Legislation allows 5% tolerance). Payload does not consider any additional options that a customer may order.

Roof loads

Combo roof load should not exceed 100kg including the weight of the roof rack/carrier.

- Vivaro roof load should not exceed 170kg including the weight of the roof rack/carrier
- Movano roof load should not exceed 200kg (150kg on H1 models) including the weight of the roof rack/carrier. H3 are not permitted to carry roof loads

Maximum towing weight

The maximum weight of any trailer and its load which may be towed within the limit of the vehicle's plated Gross Combination Weight (GCW). It is based on the ability of the vehicle – at full GCW – to restart on a 12% gradient, which is approximately 1 in 8.3, at sea level. At altitudes above 1500 metres. the engine output may drop with a corresponding reduction in towing capability. It is the operator's responsibility to ensure that the trailer noseweight does not cause the rear axle plated weight of the towing vehicle to be exceeded.

Always fit Vauxhall towing attachments and accessories available from your Vauxhall Commercial Vehicle Retailer. They are designed specifically for Vauxhall models and carry a 12–month warranty.

Light Duty and Heavy Duty cycles

For a Light Duty cycle (EC regulation 715/2007 with designation 'Euro 6') the emissions of the whole vehicle are evaluated whereas for Heavy Duty cycle (EC regulation 595/2009 with designation 'Euro VI') only the engine is bench tested. The requirement of which cycle is necessary is determined by the reference mass of the vehicle. In the case of Movano, reference mass calculations dictate that:

- N1 FWD and M1 FWD are approved as Light Duty
- N1 RWD, N2 RWD and M2 FWD are approved as Heavy Duty

Conversions

With Vivaro a new conversion portal is introduced. This significantly improves the transparency and response of all communication with body-builders, and converters:

www.converters-and-groupe-psa.com

This website contains complete technical guidelines necessary to convert Vauxhall commercial vehicles – New Combo (K9), New Vivaro (KO) and Movano (X62). All vital and fundamental information is now located in one place:

- Conversion Guidelines
- Technical Data
- 3D CAD (coming)
- WLTP guidance
- Body shell ordering

Additionally there is a new Q&A service for technical questions, and the new conversion approval process will also be managed through this portal.

Any converter of Vauxhall product should create an account on this portal including those using IVA as approval process. In fact WLTP will make this necessary.



GLOSSARY OF TERMS

Commercial Vehicle Categories Differences between M1/N1 and M2/ N2 (Vehicles with GVW above 3500kg)

Category M: Passenger carriers Category M1: Vehicles designed and constructed for the carriage of passengers and comprising no more than eight seats in addition to the driver's seat.

Category M2: Vehicles designed and constructed for the carriage of passengers, comprising more than eight seats in addition to the driver's seat, and having a maximum mass not exceeding 5 tonnes.

Category N: Goods vehicles

Category N1: Vehicles designed and constructed for the carriage of goods and having a maximum mass not exceeding 3.5 tonnes.

Category N2: Vehicles designed and constructed for the carriage of goods and having a maximum mass exceeding 3.5 tonnes but not exceeding 12 tonnes.

Specific differences, all M2/N2 require the following:

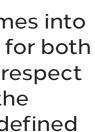
Speed limiter: All M2/N2 vehicles are legally required to be speed limited. M2 to 62mph and N2 to 56mph.

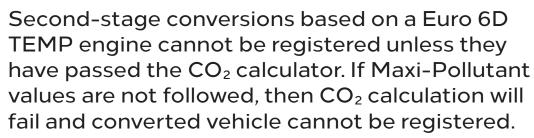
Driver licence: Commercial vehicles with GVV greater than 3.5 tonnes have different license requirements. For any new drivers C1 categor is necessary. Under some circumstances (social purposes for a non-commercial body) it is possible to drive a minibus without a D1 entitlement (Minibus) however eligibility for the exemption should be confirmed with DVSA.

Driver CPC: Driver Certificate of Professional Competence mandates 35 hours of periodic training every 5 years to maintain licence (from September 2014).

Tachograph: It is a legal requirement to administer the activities of drivers subject to EU or AETR drivers' hours rules, and also reco the vehicle's speed, distance and time. A Sma Card is required for digital tachograph and th are available from the DVLA. The tachograph new vehicle must be calibrated within two we of first registration.

V	Operator's Licence: This may also be required	Conversions – WLTP
Ð	to ensure that vehicles are kept safe and in	There is a mandatory CO ₂ target that comes in
ry his	good condition at all times. Specifically for M2, PSV (public service vehicle) operator's licence is required. Exemptions in some circumstances may be permitted but this should always be confirmed with DVSA.	effect in 2020. There are specific targets for b cars and light commercial vehicles. With respe to LCVs, Vauxhall will be responsible for the CO ₂ of complete converted vehicle, and define Maxi-Pollutant Values must be respected.
	MOT Testing: M2/N2 must be tested each year, and vehicle presented with a completed Certificate of Conformity (CoC). This is available from Vauxhall (regdata@gm.com) or from converter in case of second-stage conversion.	 These values are: Mass in Running Order (kg) Frontal Surface (m²) Rolling Resistance Coefficient of tyres (kg/t) Air Inlet Surface to cool the engine (dm²)
the		Conversion Guidelines; Maxi-Pollutant Values and links to CO2 calculator can all
ord		be found on the converter portal at
art		www.converters-and-groupe-psa.com
nese		Second-stage conversions based on a Euro 6
n of a		TEMP engine cannot be registered unless the
eeks		have passed the CO ₂ calculator. If Maxi-Pollut values are not followed, then CO ₂ calculation v





It would be necessary then to change the

conversion.

FURTHER INFORMATION

Vauxhall on-the-road recommended retail prices (RRP)

To eliminate uncertainty about hidden costs incurred when buying a new commercial vehicle, Vauxhall publishes on-the-road prices and these are shown in the pricing tables within this price guide. The prices shown are manufacturer's recommended retail prices (RRP) unless otherwise stated, exclusive of VAT (currently at a rate of 20% which may be payable). These prices include the recommended cost of number plates, delivery to a Vauxhall Retailer of £583.33 (£700.00 including VAT), 12 months' Government Vehicle Excise Duty* and the DVLA new vehicle first registration fee of £55.00*.

Please note: The RRP does not include fuel supplied by the Retailer, motor insurance or any other goods or services supplied by agreement between the Retailer and customer.

Price protection for all Vauxhalls

Order a new Vauxhall for build in the current model year (as confirmed by your Retailer) for delivery no more than three months in advance and the price you are quoted is the price you pay. This is irrespective of any subsequent price rises between placing your order and delivery of your new commercial vehicle, but you must take delivery as soon as the commercial vehicle is available. Vauxhall Motors Limited is not liable for price adjustments caused by Government changes in the rate of VAT (currently 20%), Vehicle Excise Duty, DVLA new vehicle first registration fee or by any other applicable legislation or regulations.

In the event of an accident...

Vauxhall Accident Management helps keep you mobile following an accident. Benefits include vehicle recovery, Vauxhall-approved repairs and contacting your insurer. For more details, visit www.vauxhall.co.uk/AccidentManagement

Vehicle Excise Duty

The amount of Vehicle Excise Duty (road funclicence) payable on new commercial vehicles varies depending on gross vehicle weight (GV and European standard emissions complianc as shown below^{*}.

Up to 3500kg GVW	£260
Over 3500kg GVW	£165

*Correct at time of publication.

Customer Care Commitment

For added peace of mind, Vauxhall has an innovative Customer Care Commitment** tha offers the following:

- Three-year vehicle warranty consisting of a cyear/unlimited mileage manufacturer's warrand a second and third year manufacturer's warranty with a 60,000 miles (Combo) and 100,000 miles (Vivaro and Movano) limitatio
- Vauxhall Assistance for 12 months from first registration
- Five years' body panel anti-perforation warra
- **Warranty is only on vehicles sourced from Vauxhall Motors Limited. Terms and conditions apply – please see your Vaux Retailer for details.

Vauxhall Assistance

Vauxhall Assistance is provided automatically with every new Vauxhall Commercial Vehicle for 12 months from first registration and covers everything from accidents, mechanica breakdown to flat tyres. With Vauxhall Assista help is literally just a free[†] phone call away, 24 hours a day, 365 days a year! [†]Mobile phone users will be charged at their standard tariff.

Mobile phone users will be charged at their standard i

Vauxhall Extended Warranty

For complete peace of mind Vauxhall offers an extended warranty that can be purchased on an annual basis following the expiry of the original new vehicle warranty. It covers most mechanical

nd s	and electrical components. Terms and conditions apply, for further details please contact your local Vauxhall Retailer.	• Fully • We u
GVW) nce,	Protecting the environment Our products are increasingly winning environmental awards, both through the use	equij • Full a techi
60.00	of more recycled materials and by becoming	We ar
65.00	cleaner and more efficient. For information on Vauxhall's efforts to achieve an environmentally	• Our i price
	sustainable future, including information on	We ar
	Design for Recycling, take-back of End-of-Life Vehicles (ELVs), and the recycling of ELVs, see	• We v repai
hat	www.vauxhall.co.uk/recycling	genu
	Van Business Centres	We ar
a one-	Keeping your van on the road. We know how	• Flexi • 'One
rranty s	important your van is to you, that's why we're geared up to minimise your downtime.	Vaux
	Our nationwide Van Business Centres provide	• While
ion st	fast, convenient value for money servicing, repairs and MOTs.	batte • Free
rranty	 All work is carried out by Vauxhall trained 	annu We ar
ors	technicians using only genuine partsNo appointments are required for diagnosis	• 25 pc
auxhall	and we offer a 'while you wait' service	• No o
	We have all the expertise required and will	essei • Free
lly	spare no effort to get you back in business	upgr
е	as soon as possible.	• Free
cal	Vauxhall Service Plan Vauxhall Retailers offer a great service for owners	• Free annu
stance	of all Vauxhall vehicles. Value for money, regular	^{††} A radiu
24	offers and free check-ups, combined with the	For m
f.	peace of mind that comes from using Vauxhall- trained technicians and genuine parts, help keep	For fu
	your vehicle in peak condition at all times. Every	locatio call 0 3
an	Vauxhall Retailer supports our customer promise:	found
n an		

We are Vauxhall experts

- Fully Vauxhall-trained technicians
- We use Vauxhall approved diagnostic equipment and specialist tools
- Full access to Vauxhall repair databases and technical centres

We are transparent

• Our invoicing will clearly set out the work at the price agreed with no hidden extras

We are never beaten on price

 We will match any written like for like service/ repair quote from a local^{††} competitor using genuine repair methods and parts

We are convenient

- Flexible booking times to suit you
- 'One-stop shop' for every type of Vauxhall service
- While you wait facility on stocked tyres, batteries and exhausts
- Free courtesy vehicle or local collection with annual services and warranty work

We are thorough

- 25 point safety check with any workshop visit
- No obligation advice on essential and nonessential work
- Free check for safety enhancements and upgrades to your vehicle and software
- Free 'Wash and Vac' with every annual service
- Free fitting of wipers and external bulbs with annual services

⁺⁺A radius of five miles/20 minutes from your Vauxhall Retailer.

For more product information

For further information on the Vauxhall range or location of your nearest Vauxhall Retailer please call **0345 600 1500**. Alternatively, details can be found on our website at **www.vauxhall.co.uk**

Take the next step:



Join us online:

Discover the full Vauxhall range at vauxhall.co.uk >

Privacy Policy: For full details please visit vauxhall.co.uk/privacy

The invoice price, including delivery to Retailer, factory-fitted options, accessories fitted by the Retailer and number plates, is subject to VAT. Some feature descriptions in this guide may refer to, and some illustrations may show, optional equipment not included in the standard delivery. The information contained in this guide was accurate at the time of publication. We reserve the right to make changes in design and equipment. Please note that Vauxhall Retailers are not the agents of Vauxhall Motors Limited and are not authorised to bind Vauxhall Motors Limited by any specific or implied undertaking or representation. It is advisable to ensure that your motor insurance policy provides adequate cover for additional fitted options and accessories. The colours in this guide are only approximate actual colours. Illustrated optional equipment is available at extra charge. Availability, technical features and equipment provided on our vehicles can vary by model. For precise information on the equipment provided on our vehicles, please contact your local Vauxhall Retailer.

Published 24 July 2019 ©2019 Vauxhall Motors Limited Vauxhall Motors Limited, Luton LU4 9TT



