# LCV RANGE

Price and Specification Guide | 4 October 2019 | Model Year 2020





# CONTENTS To find the information you want use the links below to navigate around the guide:

### NEW COMBO CARGO

Range Highlights >

Models >

Prices, Weights,

Fuel Economy and Emissions >

Features/Options >

**Exterior Colours** >

Wheels and Tyres >

Specifications >

Dimensions >

Accessories >

### **NEW VIVARO**

Range Highlights >

Models >

Prices, Weights,

Fuel Economy and Emissions >

Features/Options >

**Exterior Colours** >

Wheels and Tyres >

Specifications >

Dimensions >

### **NEW MOVANO**

Range Highlights >

Prices, Weights,

Fuel Economy and Emissions >

Features/Options >

**Exterior Colours** >

Wheels and Tyres >

Specifications >

Dimensions >

Accessories >

### GLOSSARY OF TERMS >

### FURTHER INFORMATION >

### NEW COMBO CARGO RANGE HIGHLIGHTS



### EDITION

OTR from £17,578.33\*

Standard features include:

#### Infotainment:

- AM/FM/DAB digital radio, Bluetooth® audio streaming, Bluetooth® mobile phone portal, USB audio connection with 3.5-inch display
- Vauxhall Connect

### Interior convenience/styling:

• Steering column adjustable for reach and rake

### **Exterior convenience/styling:**

- Electrically adjustable/heated door mirrors
- Electrically operated front windows
- Nearside sliding side-access door L1 models
- Nearside and offside sliding side-access doors
   L2 models
- Twin solid rear doors
- Emergency tyre inflation kit
- Side-protection mouldings

### Safety/security:

- Driver's airbag
- Anti-lock braking system
- Hill start assist
- Full-height steel bulkhead
- Daytime running lights
- Automatic lighting control
- Remote control central deadlocking
- Keyless entry and start standard on automatic models
- Engine deadlock immobiliser
- Electronically protected audio equipment



### SPORTIVE OTR from £18,928.33\*

#### Features over Edition:

### Interior convenience/styling:

- Steering wheel mounted audio controls
- Air conditioning
- Driver's top-lidded glovebox
- Height-adjustable driver's seat
- Four-way adjustable passenger's seat
- Driver's seat with manual lumbar adjustment
- Electronic cruise control

### **Exterior convenience/styling:**

- Rear parking distance sensors
- Body-colour front and rear bumpers
- Metallic paint
- 16-inch steel wheels with 185/65 R16 tyres with full-diameter wheel trims

### **Security:**

• Remote control security alarm system

### Crew Van (Edition and Sportive) models additionally feature:

- Two-position moveable ladder frame bulkhead
- Three-seat second-row bench
- Lap and diagonal inertia-reel seatbelts
- Nearside and offside sliding side-access doors



### **LENAV**

OTR from £20,953.33\*

### Features over Sportive:

### Infotainment:

- Navi IntelliLink
- 8-inch colour touchscreen
- Satellite navigation system

### **Exterior convenience/styling:**

- Body-colour side-protection mouldings
- Body-colour door handles
- Body-colour sliding side-access door rail cover
- Front fog lights
- Protective front skid plate
- 16-inch alloy wheels with 205/60 R16 tyres



L1 PANEL VAN ON-THE-ROAD PRICES			
EURO 6D (6.3)	OTR RRP exc. <b>VA</b> T	CO₂ (g/km)	Insurance Group
Petrol			
2000 1.2 (110PS) Turbo Start/Stop	£17,928.33	124	TBA
EURO 6D TEMP (6.2)			
Diesel			
2000 1.5 (75PS) Turbo D	£17,578.33	111	30A
2000 1.5 (100PS) Turbo D Start/Stop	£18,403.33	107	30A
2000 1.5 (130PS) Turbo D Start/Stop	£19,053.33	117	31 <b>A</b>
2000 1.5 (130PS) Turbo D Start/Stop automatic	£21,003.33	114	32A
2300 1.5 (75PS) Turbo D	£17,928.33	114	30A
2300 1.5 (100PS) Turbo D Start/Stop	£18,753.33	110	30A
2300 1.5 (130PS) Turbo D Start/Stop	£19,403.33	117	31A
2300 1.5 (130PS) Turbo D Start/Stop automatic	£21,353.33	114	32A
L2 PANEL VAN ON-THE-ROAD PRICES			
EURO 6D TEMP (6.2)			
Diesel			
2300 1.5 (100PS) Turbo D Start/Stop	£19,953.33	110	30A
2300 1.5 (130PS) Turbo D Start/Stop automatic	£22,553.33	114	30A

Please note: On-the-road recommended retail prices (RRP) include number plates and delivery to Retailer of £583.33, 12 months' Vehicle Excise Duty (£260.00) and new vehicle first registration fee of £55.00. Excludes fuel and insurance.







### **FEATURES**

### Infotainment:

- AM/FM/DAB digital radio
- Bluetooth® audio streaming
- Bluetooth® mobile phone portal
- USB audio connection
- Four speakers
- Vauxhall Connect

### **Interior convenience/styling:**

- Steering column adjustable for reach and rake
- Full-width overhead storage shelf
- Four-way adjustable driver's seat
- Front passenger's seat with underseat storage

### **Exterior convenience/styling:**

- Electrically adjustable/heated door mirrors
- Electrically operated front windows with one-touch facility
- Nearside sliding side-access door
- Twin solid rear doors
- Emergency tyre inflation kit
- Side-protection mouldings
- 15-inch steel wheels with 195/65 R15 tyres with centre caps (2000 models)
- 16-inch steel wheels with 205/60 R16 tyres with centre caps (2300 models)

- Driver's airbag
- Height-adjustable front lap and diagonal inertia-reel seatbelts
- Electronic stability programme with traction control
- Anti-lock braking system
- Full-height steel bulkhead
- Hill start assist
- Daytime running lights
- Remote control central deadlocking
- Keyless entry and start standard on automatic models
- Engine deadlock immobiliser
- Electronically protected audio equipment

### **SPORTIVE**



L1 PANEL VAN ON-THE-ROAD PRICES			
EURO 6D (6.3)	OTR RRP exc. <b>VA</b> T	CO <sub>2</sub> (g/km)	Insurance Group
Petrol			
2000 1.2 (110PS) Turbo Start/Stop	£19,278.33	124	TBA
EURO 6D TEMP (6.2)			
Diesel			
2000 1.5 (75PS) Turbo D	£18,928.33	111	TBA
2000 1.5 (100PS) Turbo D Start/Stop	£19,753.33	107	30E
2000 1.5 (130PS) Turbo D Start/Stop	£20,403.33	117	30E
2000 1.5 (130PS) Turbo D Start/Stop automatic	£22,303.33	114	30E
2300 1.5 (100PS) Turbo D Start/Stop	£20,103.33	110	28E
L2 PANEL VAN ON-THE-ROAD PRICES			
EURO 6D TEMP (6.2)			
Diesel			
2300 1.5 (100PS) Turbo D Start/Stop	£21,303.33	110	29A

Please note: On-the-road recommended retail prices (RRP) include number plates and delivery to Retailer of £583.33, 12 months' Vehicle Excise Duty (£260.00) and new vehicle first registration fee of £55.00. Excludes fuel and insurance.







### **FEATURES**

### Infotainment:

- AM/FM/DAB digital radio
- Bluetooth® audio streaming
- Bluetooth® mobile phone portal
- USB audio connection
- Four speakers
- Vauxhall Connect

### **Interior convenience/styling:**

- Air conditioning
- Driver's top-lidded glovebox
- Six-way adjustable driver's seat with manual lumbar adjustment and armrest
- Four-way adjustable front passenger's seat
- Full-width overhead storage shelf
- Electronic cruise control
- Steering wheel mounted audio controls
- Steering column adjustable for reach and rake

### **Exterior convenience/styling:**

- Electrically adjustable/heated door mirrors
- Electrically operated front windows with one-touch facility
- Nearside sliding side-access door
- Rear parking distance sensors
- Body-colour front and rear bumpers
- Twin solid rear doors Metallic paint
- 16-inch steel wheels with 185/65 R16 tyres with full-diameter wheel trims
- Emergency tyre inflation kit

- Driver's airbag
- Height-adjustable front lap and diagonal inertia-reel seatbelts
- Electronic stability programme with traction control
- Anti-lock braking system
- Full-height steel bulkhead Hill start assist
- Daytime running lights
- Remote control central deadlocking
- Remote control security alarm system
- Keyless entry and start standard on automatic models
- Engine deadlock immobiliser
- Electronically protected audio equipment

### LIMITED EDITION NAV




	1/4 1 0 1 TI I T	
L1 PANEL	VAN ON-IHE-	-ROAD PRICES

	OTR RRP	CO <sub>2</sub>	Insurance
EURO 6D TEMP (6.2)	exc. VAT	(g/km)	Group
Diesel			
2000 1.5 (100PS) Turbo D Start/Stop	£20,953.33	107	29A
2000 1.5 (130PS) Turbo D Start/Stop	£21,603.33	117	TBA
2300 1.5 (100PS) Turbo D Start/Stop	£21,303.33	110	30A
L2 PANEL VAN ON-THE-ROAD PRICES			
EURO 6D TEMP (6.2)			
Diesel			
2300 1.5 (100PS) Turbo D Start/Stop	£22,503.33	110	30A

Please note: On-the-road recommended retail prices (RRP) include number plates and delivery to Retailer of £583.33, 12 months' Vehicle Excise Duty (£260.00) and new vehicle first registration fee of £55.00. Excludes fuel and insurance.







### **FEATURES**

### Infotainment:

- Navi IntelliLink system
- Fully integrated European sat nav system
- 8-inch colour touchscreen
- Voice control
- AM/FM/DAB digital radio
- Bluetooth® audio streaming
- Bluetooth® mobile phone portal
- USB audio connection
- Second USB charging connection
- Four speakers
- Vauxhall Connect

### Interior convenience/styling:

- Air conditioning
- Driver's top-lidded glovebox
- Six-way adjustable driver's seat with manual lumbar adjustment and armrest
- Four-way adjustable front passenger's seat
- Full-width overhead storage shelf
- Electronic cruise control
- Steering wheel mounted audio controls
- Steering column adjustable for reach and rake

### **Exterior convenience/styling:**

- Electrically adjustable/heated door mirrors
- Electrically operated front windows with one-touch facility
- Nearside sliding side-access door
- Rear parking distance sensors
- Body-colour door mirrors
- Body-colour side-protection mouldings
- Body-colour door handles
- Body-colour sliding side-access door rail cover
- Body-colour front and rear bumpers
- Front fog lights
- Protective front skid plate
- Twin solid rear doors Metallic paint
- 16-inch alloy wheels with 205/60 R16 tyres

- Driver's airbag
- Height-adjustable front lap and diagonal inertia-reel seatbelts
- Electronic stability programme with traction control
- Anti-lock braking system
- Full-height steel bulkhead Hill start assist
- Daytime running lights
- Remote control central deadlocking
- Remote control security alarm system
- Engine deadlock immobiliser
- Electronically protected audio equipment

### CREW VAN



L2 CREW VAN EDITION ON-THE-R	OAD PRICES		
EURO 6D TEMP (6.2)	OTR RRP exc. VAT	CO <sub>2</sub> (g/km)	Insurance Group
Diesel			
2300 1.5 (100PS) Turbo D Start/Stop	£20,953.33	113	TBA
L2 CREW VAN SPORTIVE ON-THE	-ROAD PRICES		
EURO 6D TEMP (6.2)			
Diesel			
2300 1.5 (100PS) Turbo D Start/Stop	£22,303.33	113	TBA

Please note: On-the-road recommended retail prices (RRP) include number plates and delivery to Retailer of £583.33, 12 months' Vehicle Excise Duty (£260.00) and new vehicle first registration fee of £55.00. Excludes fuel and insurance.

The Combo Crew Van is classified as a Commercial Vehicle (Category N). It is not pre-approved for VAT reclaimable status and it is advisable that customers consult their local HMRC Office or visit www.hmrc.gov.uk for further details



### **FEATURES**

#### Infotainment:

- AM/FM/DAB digital radio
- Bluetooth® audio streaming
- Bluetooth® mobile phone portal
- USB audio connection
- Four speakers
- Vauxhall Connect

### Interior convenience/styling:

- Steering column adjustable for reach and rake
- Full-width overhead storage shelf
- Four-way adjustable driver's seat
- Four-way adjustable, folding front passenger's seat
- Three-seat second-row bench
- Vinyl load floor covering

### **Exterior convenience/styling:**

- Electrically adjustable/heated door mirrors
- Electrically operated front windows with one-touch facility
- Nearside and offside sliding side-access doors
- Twin solid rear doors Emergency tyre inflation kit
- Side-protection mouldings
- 16-inch steel wheels with 205/60 R16 tyres with centre caps

### Safety/security:

- Driver's airbag
- Height-adjustable front lap and diagonal inertia-reel seatbelts

- Rear lap and diagonal seatbelts
- Electronic stability programme with traction control
- Anti-lock braking system
- Two-position moveable ladder frame bulkhead
- Hill start assist Daytime running lights
- Remote control central deadlocking
- Engine deadlock immobiliser
- Electronically protected audio equipment

### SPORTIVE MODELS ADDITIONALLY FEATURE

#### Security:

Remote control security alarm system

### Interior convenience/styling:

- Steering wheel mounted audio controls
- Air conditioning
- Driver's top-lidded glovebox
- Height-adjustable driver's seat
- Manual lumbar adjustment
- Electronic cruise control

### **Exterior convenience/styling:**

- Rear parking distance sensors
- Body-colour front and rear bumpers
- Metallic paint
- 16-inch steel wheels with 205/60 R16 tyres with full-diameter wheel trims

### NEW COMBO CARGO PANEL VAN PRICES/WEIGHTS

					Plated we	eights (kg)				
	Pack Code	Minimum Mass (kg)*	Maximum indicative payload (kg)*	Gross Vehicle Weights (GVW) (kg)	Front axle	Rear axle	Towing weights (kg) Braked	Plated Gross Combination Weights (GCW) (kg)	Price (£) exc. VAT	On-the-road RRP (£) exc. VAT
L1 EDITION PANEL VAN EURO 6D (6.3)	"									
2000 1.2 (110PS) Start/Stop	DF05 EQ6B	1209	731	1940	1110	1075	1200	3140	17,030.00	17,928.33
L1 EDITION PANEL VAN EURO 6D TEMP (6.2)										
2000 1.5 (75PS) Turbo D	DF05 HF5B	1320	660	1980	1110	1075	1000	2980	16,680.00	17,578.33
2000 1.5 (100PS) Turbo D Start/Stop	DF05 HE5B	1320	665	1985	1200	1075	1350	3335	17,505.00	18,403.33
2000 1.5 (130PS) Turbo D Start/Stop	DF05 HG6B	1362	658	2020	1110	1075	1500	3520	18,155.00	19,053.33
2000 1.5 (130PS) Turbo D Start/Stop automatic	DF05 HD8B	1376	654	2030	1200	1075	1350	3380	20,105.00	21,003.33
2300 1.5 (75PS) Turbo D	DF05 HF5C	1355	985	2340	1200	1400	850	3190	17,030.00	17,928.33
2300 1.5 (100PS) Turbo D Start/Stop	DF05 HE5C	1347	998	2345	1200	1400	1000	3345	17,855.00	18,753.33
2300 1.5 (130PS) Turbo D Start/Stop	DF05 HG6C	1368	1002	2370	1200	1400	1200	3570	18,505.00	19,403.33
2300 1.5 (130PS) Turbo D Start/Stop automatic	DF05 HD8D	1380	1000	2380	1200	1400	1000	3380	20,455.00	21,353.33

Please note: On-the-road recommended retail prices (RRP) include number plates and delivery to Retailer of £583.33, 12 months' Vehicle Excise Duty (£260.00) and new vehicle first registration fee of £55.00. Excludes fuel and insurance.

All Combo Vans include BlueInjection. Vehicles with BlueInjection technology will need regular AdBlue® top-ups also between servicing requirements. An indicator integrated into the on-board computer will warn you when you need to top up. More information under www.vauxhall.co.uk/adblue. In accordance with regulations R (EC) No. 715/2007 and R (EC) No. 692/2008 (in the versions respectively applicable).

Gross plated weights (including axle weights) quoted on the vehicle plate are to UK plated weight specification and must never be exceeded. Unbraked towing weight 600kg - all models.

## NEW COMBO CARGO PANEL VAN PRICES/WEIGHTS

		-			Plated we	eights (kg)				
	Pack Code	Minimum Mass (kg)*	Maximum indicative payload (kg)*	Gross Vehicle Weights (GVW) (kg)	Front axle	Rear axle	Towing weights (kg) Braked	Plated Gross Combination Weights (GCW) (kg)	Price (£) exc. VAT	On-the-road RRP (£) exc. VAT
L1 SPORTIVE PANEL VAN EURO 6D (6.3)										
2000 1.2 (110PS) Start/Stop	DL05 EQ6S	1209	731	1940	1110	1075	1200	3140	18,380.00	19,278.33
L1 SPORTIVE PANEL VAN EURO 6D TEMP (6.2)										
2000 1.5 (75PS) Turbo D	DL05 HF5S	1320	660	1980	1110	1075	1200	3180	18,030.00	18,928.33
2000 1.5 (100PS) Turbo D Start/Stop	DL05 HE5S	1320	665	1985	1200	1075	1350	3335	18,855.00	19,753.33
2000 1.5 (130PS) Turbo D Start/Stop	DL05 HG6S	1362	658	2020	1110	1075	1500	3520	19,505.00	20,403.33
2000 1.5 (130PS) Turbo D Start/Stop automatic	DL05 HD8S	1376	654	2030	1200	1075	1350	3380	21,405.00	22,303.33
2300 1.5 (100PS) Turbo D Start/Stop	DL05 HE5T	1347	998	2345	1200	1400	1000	3345	19,205.00	20,103.33
L1 LIMITED EDITION NAV PANEL VAN EURO 6D	TEMP (6.2)									
2000 1.5 (100PS) Turbo D Start/Stop	DL05 HE5L	1320	665	1985	1200	1075	1350	3335	20,055.00	20,953.33
2000 1.5 (130PS) Turbo D Start/Stop	DL05 HG6L	1362	658	2020	1110	1075	1500	3520	20,705.00	21,603.33
2300 1.5 (100PS) Turbo D Start/Stop	DL05 HE5J	1347	998	2345	1200	1400	1000	3345	20,405.00	21,303.33

Please note: On-the-road recommended retail prices (RRP) include number plates and delivery to Retailer of £583.33, 12 months' Vehicle Excise Duty (£260.00) and new vehicle first registration fee of £55.00. Excludes fuel and insurance.

All Combo Vans include BlueInjection. Vehicles with BlueInjection technology will need regular AdBlue® top-ups also between servicing requirements. An indicator integrated into the on-board computer will warn you when you need to top up. More information under www.vauxhall.co.uk/adblue. In accordance with regulations R (EC) No. 715/2007 and R (EC) No. 692/2008 (in the versions respectively applicable).

Gross plated weights (including axle weights) quoted on the vehicle plate are to UK plated weight specification and must never be exceeded. Unbraked towing weight 600kg - all models.

### NEW COMBO CARGO PANEL VAN PRICES/WEIGHTS

					Plated w	eights (kg)				
	Pack Code	Minimum Mass (kg)*	Maximum indicative payload (kg)*	Gross Vehicle Weights (GVW) (kg)	Front axle	Rear axle	Towing weights (kg) Braked	Plated Gross Combination Weights (GCW) (kg)	Price (£) exc. VAT	On-the-road RRP (£) exc. VAT
L2 EDITION PANEL VAN EURO 6D TEMP (6.2)										
2300 1.5 (100PS) Turbo D Start/Stop	DF05 HE5D	1402	953	2355	1200	1400	1000	3355	19,055.00	19,953.33
2300 1.5 (130PS) Turbo D Start/Stop automatic	DF05 HD8F	1430	950	2380	1200	1400	1000	3380	21,655.00	22,553.33
L2 SPORTIVE PANEL VAN EURO 6D TEMP (6.2)										
2300 1.5 (100PS) Turbo D Start/Stop	DL05 HE5U	1402	953	2355	1200	1400	1000	3355	20,405.00	21,303.33
L2 LIMITED EDITION NAV PANEL VAN EURO 6	O TEMP (6.2)									
2300 1.5 (100PS) Turbo D Start/Stop	DL05 HE5K	1402	953	2355	1200	1400	1000	3355	21,605.00	22,503.33

Please note: On-the-road recommended retail prices (RRP) include number plates and delivery to Retailer of £583.33, 12 months' Vehicle Excise Duty (£260.00) and new vehicle first registration fee of £55.00. Excludes fuel and insurance.

All Combo Vans include BlueInjection. Vehicles with BlueInjection technology will need regular AdBlue® top-ups also between servicing requirements. An indicator integrated into the on-board computer will warn you when you need to top up. More information under www.vauxhall.co.uk/adblue. In accordance with regulations R (EC) No. 715/2007 and R (EC) No. 692/2008 (in the versions respectively applicable).

Gross plated weights (including axle weights) quoted on the vehicle plate are to UK plated weight specification and must never be exceeded. Unbraked towing weight 600kg - all models.

### NEW COMBO CARGO CREW VAN PRICES/WEIGHTS

		Plated weights (kg)												
	Pack Code	Minimum Mass (kg)*	Maximum indicative payload (kg)*	Gross Vehicle Weights (GVW) (kg)	Front axle	Rear axle	Towing weights (kg) Braked	Plated Gross Combination Weights (GCW) (kg)	Price (£) exc. VAT	On-the-road RRP (£) exc. VAT				
L2 EDITION CREW VAN EURO 6D TEMP (6.2	2)		,											
2300 1.5 (100PS) Turbo D Start/Stop	DMC5 HE5D	1475	900	2375	1200	1400	1050	3425	20,055.00	20,953.33				
L2 SPORTIVE CREW VAN EURO 6D TEMP (6	5.2)													
2300 1.5 (100PS) Turbo D Start/Stop	DMC5 HE5S	1475	900	2375	1200	1400	1050	3425	21,405.00	22,303.33				

Please note: On-the-road recommended retail prices (RRP) include number plates and delivery to Retailer of £583.33, 12 months' Vehicle Excise Duty (£260.00) and new vehicle first registration fee of £55.00. Excludes fuel and insurance.

The Combo Crew Van is classified as a Commercial Vehicle (Category N). It is not pre-approved for VAT reclaimable status and it is advisable that customers consult their local HMRC Office or visit www.hmrc.gov.uk for further details.

All Combo Vans include BlueInjection. Vehicles with BlueInjection technology will need regular AdBlue® top-ups also between servicing requirements. An indicator integrated into the on-board computer will warn you when you need to top up. More information under www.vauxhall.co.uk/adblue. In accordance with regulations R (EC) No. 715/2007 and R (EC) No. 692/2008 (in the versions respectively applicable).

Gross plated weights (including axle weights) quoted on the vehicle plate are to UK plated weight specification and must never be exceeded. Unbraked towing weight 600kg - all models.

### NEW COMBO CARGO FUEL ECONOMY/EMISSIONS

	NEDC F	uel economy mpg (litres	s/100km)#		WLTP Fuel economy	ŧ		
					Combined	Combined	CO <sub>2</sub> (	(g/km)##
	Urban	Extra-urban	Combined	CO <sub>2</sub> (g/km)#		High	High	Low
1 EDITION PANEL VAN EURO 6D (6.3)				·				
2000 1.2 (110PS) Turbo Start/Stop	44.8 (6.3)	57.6 (4.9)	52.3 (5.4)	123	44.0 (6.4)	51.0 (5.5)	160	145
1 EDITION PANEL VAN EURO 6D TEMP (6.2)								-
2000 1.5 (75PS) Turbo D	60.1 (4.7)	72.4 (3.9)	67.2 (4.2)	111	45.5 (6.2)	51.3 (5.5)	163	144
2000 1.5 (100PS) Turbo D Start/Stop	65.6 (4.3)	72.4 (3.9)	68.8 (4.1)	107	46.3 (6.1)	54.3 (5.2)	160	137
2000 1.5 (130PS) Turbo D Start/Stop	55.3 (5.1)	70.6 (4.0)	64.2 (4.4)	117	44.1 (6.4)	50.4 (5.6)	168	146
2000 1.5 (130PS) Turbo D Start/Stop automatic	61.4 (4.6)	68.6 (4.1)	65.6 (4.3)	114	42.8 (6.6)	48.7 (5.8)	173	152
300 1.5 (75PS) Turbo D	57.6 (4.9)	70.6 (4.0)	65.6 (4.3)	113	45.5 (6.2)	51.3 (5.5)	163	144
300 1.5 (100PS) Turbo D Start/Stop	64.2 (4.4)	72.4 (3.9)	68.8 (4.1)	108	46.3 (6.1)	54.3 (5.2)	160	137
300 1.5 (130PS) Turbo D Start/Stop	55.3 (5.1)	70.6 (4.0)	64.2 (4.4)	117	44.1 (6.4)	50.4 (5.6)	168	146
300 1.5 (130PS) Turbo D Start/Stop automatic	61.4 (4.6)	68.8 (4.1)	65.6 (4.3)	114	42.8 (6.6)	48.7 (5.8)	173	152
1 SPORTIVE PANEL VAN EURO 6D (6.3)				•				
2000 1.2 (110PS) Turbo Start/Stop	45.5 (6.2)	58.5 (4.8)	53.3 (5.3)	121	44.0 (6.4)	51.0 (5.5)	160	145
1 SPORTIVE PANEL VAN EURO 6D TEMP (6.2)								
2000 1.5 (75PS) Turbo D	60.1 (4.7)	72.4 (3.9)	67.2 (4.2)	111	45.5 (6.2)	51.3 (5.5)	163	144
000 1.5 (100PS) Turbo D Start/Stop	65.6 (4.3)	74.3 (3.8)	70.6 (4.0)	106	46.3 (6.1)	54.3 (5.2)	160	137
000 1.5 (130PS) Turbo D Start/Stop	55.3 (5.1)	70.6 (4.0)	64.2 (4.4)	117	44.1 (6.4)	50.4 (5.6)	168	146
000 1.5 (130PS) Turbo D Start/Stop automatic	61.4 (4.6)	68.6 (4.1)	65.6 (4.3)	114	42.8 (6.6)	48.7 (5.8)	173	152
300 1.5 (100PS) Turbo D Start/Stop	64.2 (4.4)	72.4 (3.9)	68.8 (4.1)	108	46.3 (6.1)	54.3 (5.2)	160	137

For fuel economy and CO2 two sets of data are provided. All engines are validated to emissions standard Euro 6D Temp (6.2) which uses the newer WLTP cycle. This cycle is intended to be a closer representation to economy achieved in the real world and is included for this transparency.

NEDC figures are not from the older cycle but in fact are a derived back-correlation calculation from the WLTP test data. Some systems and protocols such as the 2020 CO2 target will use this figure, and hence it is included for this, and also to enable comparison to outgoing models.

#Fuel consumption and CO<sub>2</sub> emission data are determined using the Worldwide harmonised Light vehicles Test Procedure (WLTP), and the relevant values are translated back to allow the comparability into NEDC, according to regulations R (EC) No. 715/2007, R (EU) No. 2017/1153 and R (EU) No. 2017/1151. The values do not take into account in particular use and driving conditions, equipment or options and may vary depending on the format of tyres. For more information on official fuel consumption and CO<sub>2</sub> emission values, please read the guidelines at http://vanfueldata.dft.gov.uk/

<sup>##</sup>Fuel consumption and CO<sub>2</sub> emission data are determined according to the WLTP test cycle. Full data relating to WLTP test cycles can be found at: www.vauxhall.co.uk/wltp

### NEW COMBO CARGO FUEL ECONOMY/EMISSIONS

	NEDCF	uel economy mpg (litres	s/100km)#		WLTP Fuel economy	#		
					Combined	Combined	CO <sub>2</sub> (	(g/km)##
	Urban	Extra-urban	Combined	CO₂ (g/km)#		High	High	Low
L1 LIMITED EDITION NAV PANEL VAN EURO 6D TEMP (6	5.2)			·				
2000 1.5 (100PS) Turbo D Start/Stop	65.5 (4.3)	74.3 (3.8)	70.6 (4.0)	106	46.3 (6.1)	54.3 (5.2)	160	137
2000 1.5 (130PS) Turbo D Start/Stop	55.3 (5.1)	70.6 (4.0)	64.2 (4.4)	117	44.1 (6.4)	50.4 (5.6)	168	146
2300 1.5 (100PS) Turbo D Start/Stop	64.2 (4.4)	72.4 (3.9)	68.8 (4.1)	108	46.3 (6.1)	54.3 (5.2)	160	137
L2 EDITION PANEL VAN EURO 6D TEMP (6.2)				·				
2300 1.5 (100PS) Turbo D Start/Stop	64.2 (4.4)	72.4 (3.9)	68.8 (4.1)	108	46.3 (6.1)	54.3 (5.2)	160	137
2300 1.5 (130PS) Turbo D Start/Stop automatic	61.4 (4.6)	68.6 (4.1)	65.6 (4.3)	114	42.8 (6.6)	48.7 (5.8)	173	152
L2 SPORTIVE PANEL VAN EURO 6D TEMP (6.2)				·				
2300 1.5 (100PS) Turbo D Start/Stop	64.2 (4.4)	72.4 (3.9)	68.8 (4.1)	108	46.3 (6.1)	54.3 (5.2)	160	137
L2 LIMITED EDITION NAV PANEL VAN EURO 6D TEMP (	6.2)			*				
2300 1.5 (100PS) Turbo D Start/Stop	64.2 (4.4)	72.4 (3.9)	68.8 (4.1)	108	46.3 (6.1)	54.3 (5.2)	160	137
L2 EDITION CREW VAN EURO 6D TEMP (6.2)				·				
2300 1.5 (100PS) Turbo D Start/Stop	62.7 (4.5)	70.6 (4.0)	67.2 (4.2)	111	46.3 (6.1)	54.3 (5.2)	160	137
L2 SPORTIVE CREW VAN EURO 6D TEMP (6.2)								
2300 1.5 (100PS) Turbo D Start/Stop	62.7 (4.5)	70.6 (4.0)	67.2 (4.2)	111	46.3 (6.1)	54.3 (5.2)	160	137

For fuel economy and CO<sub>2</sub> two sets of data are provided. All engines are validated to emissions standard Euro 6D Temp (6.2) which uses the newer WLTP cycle. This cycle is intended to be a closer representation to economy achieved in the real world and is included for this transparency. NEDC figures are not from the older cycle but in fact are a derived back-correlation calculation from the WLTP test data. Some systems and protocols such as the 2020 CO<sub>2</sub> target will use this figure, and hence it is included for this, and also to enable comparison to outgoing models.

#Fuel consumption and CO<sub>2</sub> emission data are determined using the Worldwide harmonised Light vehicles Test Procedure (WLTP), and the relevant values are translated back to allow the comparability into NEDC, according to regulations R (EC) No. 715/2007, R (EU) No. 2017/1153 and R (EU) No. 2017/1151. The values do not take into account in particular use and driving conditions, equipment or options and may vary depending on the format of tyres. For more information on official fuel consumption and CO<sub>2</sub> emission values, please read the guidelines at http://vanfueldata.dft.gov.uk/

<sup>##</sup>Fuel consumption and CO<sub>2</sub> emission data are determined according to the WLTP test cycle. Full data relating to WLTP test cycles can be found at: www.vauxhall.co.uk/wltp

DRIVER ASSISTANCE	Option code	Edition	Sportive	LENav	Price (£) exc. <b>VA</b> T	Price (£) inc. VAT
Mechanical parking brake • Floor-mounted handbrake lever		•	•	•		
Electronic cruise control with speed limiter	K33	0	•	•	150.00	180.00
Adaptive Cruise Control with speed limiter and intelligent speed adaptation – Diesel manual models. Only available in conjunction with Winter and Safety Pack.	K38	0	0	0	250.00	300.00
Parking sensors • Rear parking distance sensors • Audible warning	UD7	0	•	•	200.00	240.00
Parking Pack						
Intelligent ultrasonic sensors form part of the solution for today's crowded roads and car parks. Delivering exceptional assistance both when parking and protecting you on the open road.  – Only available in conjunction with solid rear doors and Multimedia/Multimedia Navi Pro. Not available on Crew Van.	OL4	0	0	0	666.67	800.00
<ul> <li>Front and rear parking distance sensors</li> <li>Surround rear vision</li> <li>Flank guard – Ultrasonic side sensors.</li> <li>Electrically adjustable/heated/power-folding door mirrors</li> <li>Front fog lights (standard on LE Nav)</li> </ul>	OL4				000.07	800.00
Sight and Light Pack						
<ul> <li>High beam assist • Rain-sensitive windscreen wipers • 3.5-inch colour information display – Includes driver drowsiness indicator.</li> <li>• Automatic anti-dazzle rear-view mirror – Only available when glazed rear door option is specified.</li> <li>Standard on automatic models.</li> </ul>	CWX	0	0	0	145.83	175.00

DRIVER ASSISTANCE CONTINUED	Option code	Edition	Sportive	LE Nav	Price (£) exc. VAT	Price (£) inc. VAT
Head-up display						
<ul> <li>Navigation directions</li> <li>Speedometer</li> <li>Rev counter</li> <li>Set speed of cruise control and speed limiter</li> <li>Forward collision alert</li> <li>Only available in conjunction with optional audio units. Projects key information onto the windscreen so that the driver's eyes remain on the road at all times. The display is adjustable for height and brightness.</li> </ul>	UV6		0	0	300.00	360.00
Construction Pack with IntelliGrip						
Improved protection and grip with engine sump guard/shield and Michelin Latitude Tour Mud and Snow tyres. IntelliGrip traction control is designed to increase grip in difficult conditions without the additional weight of a conventional four-wheel drive system. It's an innovative grip control system that provides improved traction on certain terrain and conditions through a combination of optimised torque distribution and limited wheel spin, managed through the electronic stability programme.	HMG (includes PS4)	0			775.00	930.00
<ul> <li>Underride protection • 215/65 R16 tyres • Increased chassis height (+30mm)</li> <li>IntelliGrip: A choice of five selectable modes to suit the driving conditions: ESP on, ESP off, snow, mud, sand</li> </ul>						
– Only available in conjunction with IntelliGrip Pack.						

SAFETY	Option code	Edition	Sportive	LENav	Price (£) exc. VAT	Price (£) inc. VAT
Driver/passenger airbags • Driver's airbag		•	•	•		
<ul> <li>Driver and front passenger's airbag</li> <li>Standard on automatic models and when keyless entry and start is specified on LE Nav models.</li> </ul>	AK5	0	0	0	120.00	144.00
• Driver and front passenger's side-impact airbags	AJ7	0	0	0	390.00	468.00
• Driver and front passenger's side-impact and curtain airbags	AKB	0	0	0	490.00	588.00
<ul> <li>Seatbelts</li> <li>Height-adjustable lap and diagonal inertia-reel front seatbelts • Three lap and diagonal inertia-reel rear seatbelts (Crew Van)</li> <li>Front body-lock diagonal seatbelt pretensioner system – Tightens the seatbelt during the early stages of a frontal impact.</li> <li>Drivers and front passenger's lap belt pretensioner system</li> <li>Front seatbelt force limiters – Reduces potential upper body injuries during a frontal impact.</li> <li>Anti-submarining ramps in front seats – Help prevent occupants sliding underneath the lap belt during a collision.</li> </ul>		•	•	•		
Child safety  • Deactivation switch for front passenger's front and side-impact airbags (when specified)  – Permits the safe use of a child seat in the front passenger seat.		•	•	•		
Driver/passenger safety • Energy-absorbing steering column • Side-impact protection beams • Reinforced passenger safety cell • Deformation zones front and rear		•	•	•		
<ul> <li>Braking and stability</li> <li>Electronic stability programme • Anti-lock braking system • Corner stability control • Traction control • Hill start assist</li> <li>Engine drag torque control – Improves directional stability by preventing the driven wheels from locking on slippery surfaces under the influence of engine braking.</li> <li>Emergency brake assist • Electronic brakeforce distribution</li> </ul>		•	•	•		
Tyre pressure • Deflation detection system	NNO	0	0	0	185.00	222.00
Overload indicator Prevents risk of overloading. Avoids risk of a fine for exceeding the load limit.	J89	0	0	0	260.00	312.00

SAFETY CONTINUED	Option code	Edition	Sportive	LENav	Price (£) exc. VAT	Price (£) inc. VAT
Bulkhead • Full-height steel bulkhead		•	•	•		
• Full-height steel bulkhead with window – Panel <b>V</b> an.	AX9	0	0	0	175.00	210.00
• Two-position moveable ladder frame bulkhead – Crew Van.		•	•			
Safety Pack  - Standard on automatic models. Requires electronic cruise control or adaptive cruise control with speed limiter and intelligent speed adaptation.						
Front camera system A range of class-leading driver assistance and safety features are controlled by the front camera system.						
Lane keep assist with lane departure warning  If the driver has not actively steered or signalled, the lane departure warning system provides gentle steering correction and warns when the vehicle moves outside of lane markings at speeds above 40mph.						
• Warning light in instrument cluster • Audible warning • Facia on/off switch						
Speed sign recognition						
Detects and then displays speed limits, reducing uncertainty and the risk of speeding.	B26	0	0	0	570.00	684.00
Driver drowsiness system						
The system monitors driving time and driving behaviour to help prevent accidents caused by tiredness.						
Forward collision alert						
The system operates automatically from 3mph and gives an audible warning as well as a visual warning when approaching another vehicle too quickly.						
Automatic emergency braking with pedestrian detection						
The system works automatically in conjunction with forward collision alert, at speeds between 3mph and 70mph, and detects both vehicles and pedestrians. If no avoiding action is taken by the driver, at speeds below 19mph the system automatically slows the vehicle to a full stop with emergency braking of 0.9g. At speeds from 19mph to 70mph it brakes automatically to reduce speed by a maximum of 30mph – to reduce speed even further the driver must brake him/herself. The operational speed range of the system depends on the detected obstacle (mobile target: from 3 to 53mph; fixed target: from 3 to 70mph; pedestrian: from 3 to 37mph). Vauxhall driver assistance systems are intended to support the driver within the system-imminent limitations. The driver remains responsible for the driving task.						

SECURITY	Option code	Edition	Sportive	LENav	Price (£) exc. VAT	Price (£) inc. VAT
Standard security features						
<ul> <li>Electronically protected audio equipment • Engine deadlock immobiliser</li> <li>Visible Vehicle Identification Number (VIN) • Locking wheel bolts for alloy wheels (where fitted)</li> </ul>		•	•	•		
Remote control central locking						
<ul> <li>Operates on all doors and fuel filler flap • Deadlocking</li> <li>Driver's internal central locking activation switch</li> <li>Two folding keys, each with integral remote control function</li> </ul>		•	•	•		
Remote control security alarm system						
<ul> <li>Remote control - Operates in conjunction with central locking.</li> <li>Bonnet protection - Prevents access to the engine bay.</li> <li>Visible security LED on facia</li> <li>Load area protection - Monitors the load compartment preventing access.</li> <li>Door protection - Monitors the position of all doors.</li> <li>Ultrasonic intrusion sensor • Power alarm sounder</li> <li>Vehicle theft attempt and diagnostic indication - Shows in the display any attempt to enter or steal the vehicle during driver absence.</li> </ul>	PS6	0	•		150.00	180.00
Keyless entry and start	ATH			0	200.00	240.00
Standard on automatic models. Only available on LE Nav models when one of the FlexCargo options is specified.						

DRIVER INFORMATION	Option code	Edition	Sportive	LENav	Price (£) Price (£) exc. VAT inc. VAT
Instrumentation  • Speedometer • Rev counter  • Fuel gauge with low fuel level warning light  • Water temperature gauge with warning light  • Shift-up indication light (manual models only) – Indicates when to change gear for optimum fuel economy.		•	•	•	
Driver information display Centrally located in instrument cluster.  • Displays trip computer data • Total mileage • Service-due indicator		•	•	•	
Multi-function trip computer Displayed on driver information display.  • Trip mileage • Vehicle range based on remaining fuel  • Average speed • Average fuel economy  • Instantaneous fuel economy		•	•	•	
Central facia display  Format dependent on infotainment unit.  • Audio information • Digital clock with automatic RDS time adjustment  • Outside air temperature with ice warning function  • Additional features dependent on infotainment unit – See infotainment for details.		•	•	•	

Adjustable steering column  Reach and rake-adjustable steering column  Driver's seat	Edition	Sportive	LENav	Price (£) exc. VAT	Price (£) inc. VAT
Driver's seat 4-way adjustable. • Reach • Backrest recline  Driver's seat 6-way adjustable. • Height • Reach • Manual lumbar adjustment • Armrest  Front passenger's seat 4-way adjustable. • Reach • Backrest recline • Manual lumbar adjustment  Front passenger's seat • Fixed • Underseat storage  Front passenger's seat - Crew Van models. 4-way adjustable and foldable. • Reach • Backrest recline  Second-row - Crew Van models. • Three-person layout • 60/40 split-folding rear seat • Fold and tumble facility • Height-adjustable and removable head restraints					
4-way adjustable. •Reach • Backrest recline  Driver's seat 6-way adjustable. •Height • Reach • Manual lumbar adjustment • Armrest  Front passenger's seat 4-way adjustable. •Reach • Backrest recline • Manual lumbar adjustment  Front passenger's seat •Fixed • Underseat storage  Front passenger's seat - Crew Van models. 4-way adjustable and foldable. •Reach • Backrest recline					
Reach · Backrest recline  Driver's seat 6-way adjustable. · Height · Reach · Manual lumbar adjustment · Armrest  Front passenger's seat 4-way adjustable. · Reach · Backrest recline · Manual lumbar adjustment  Front passenger's seat · Fixed · Underseat storage  Front passenger's seat - Crew Van models.  - way adjustable and foldable. · Reach · Backrest recline  Second-row - Crew Van models. · Three-person layout · 60/40 split-folding rear seat · Fold and tumble facility · Height-adjustable and removable head restraints					
Driver's seat 6-way adjustable.  Height • Reach • Manual lumbar adjustment • Armrest  Front passenger's seat 4-way adjustable.  • Reach • Backrest recline • Manual lumbar adjustment  Front passenger's seat  • Fixed • Underseat storage  Front passenger's seat - Crew Van models.  4-way adjustable and foldable.  • Reach • Backrest recline  Second-row - Crew Van models.  • Three-person layout • 60/40 split-folding rear seat • Fold and tumble facility  • Height-adjustable and removable head restraints					
6-way adjustable.  Height • Reach • Manual lumbar adjustment • Armrest  Front passenger's seat  • Reach • Backrest recline • Height-adjustable and removable head restraints					
• Height • Reach • Manual lumbar adjustment • Armrest  Front passenger's seat  4-way adjustable. • Reach • Backrest recline • Manual lumbar adjustment  Front passenger's seat • Fixed • Underseat storage  Front passenger's seat – Crew Van models.  4-way adjustable and foldable. • Reach • Backrest recline  Second-row – Crew Van models. • Three-person layout • 60/40 split-folding rear seat • Fold and tumble facility • Height-adjustable and removable head restraints					
Front passenger's seat 4-way adjustable. • Reach • Backrest recline • Manual lumbar adjustment  Front passenger's seat • Fixed • Underseat storage  Front passenger's seat – Crew Van models. 4-way adjustable and foldable. • Reach • Backrest recline  Second-row – Crew Van models. • Three-person layout • 60/40 split-folding rear seat • Fold and tumble facility • Height-adjustable and removable head restraints					
Front passenger's seat 4-way adjustable. • Reach • Backrest recline • Manual lumbar adjustment  Front passenger's seat • Fixed • Underseat storage  Front passenger's seat - Crew Van models. 4-way adjustable and foldable. • Reach • Backrest recline  Second-row - Crew Van models. • Three-person layout • 60/40 split-folding rear seat • Fold and tumble facility • Height-adjustable and removable head restraints				250.00	200.00
• Reach • Backrest recline • Manual lumbar adjustment  Front passenger's seat • Fixed • Underseat storage  Front passenger's seat – Crew Van models.  4-way adjustable and foldable. • Reach • Backrest recline  Second-row – Crew Van models. • Three-person layout • 60/40 split-folding rear seat • Fold and tumble facility • Height-adjustable and removable head restraints				250.00	300.00
Front passenger's seat Fixed • Underseat storage  Front passenger's seat – Crew Van models.  4-way adjustable and foldable. • Reach • Backrest recline  Second-row – Crew Van models. • Three-person layout • 60/40 split-folding rear seat • Fold and tumble facility • Height-adjustable and removable head restraints					
• Fixed • Underseat storage  Front passenger's seat - Crew Van models.  4-way adjustable and foldable.  • Reach • Backrest recline  Second-row - Crew Van models.  • Three-person layout • 60/40 split-folding rear seat • Fold and tumble facility • Height-adjustable and removable head restraints					
Front passenger's seat - Crew Van models.  4-way adjustable and foldable.  • Reach • Backrest recline  Second-row - Crew Van models.  • Three-person layout • 60/40 split-folding rear seat • Fold and tumble facility  • Height-adjustable and removable head restraints					
4-way adjustable and foldable.  • Reach • Backrest recline  Second-row - Crew Van models.  • Three-person layout • 60/40 split-folding rear seat • Fold and tumble facility  • Height-adjustable and removable head restraints					
• Reach • Backrest recline  Second-row - Crew Van models.  • Three-person layout • 60/40 split-folding rear seat • Fold and tumble facility  • Height-adjustable and removable head restraints					
Second-row - Crew Van models.  • Three-person layout • 60/40 split-folding rear seat • Fold and tumble facility  • Height-adjustable and removable head restraints					
• Three-person layout • 60/40 split-folding rear seat • Fold and tumble facility • Height-adjustable and removable head restraints					
Height-adjustable and removable head restraints					
Seat trim	•	•			
• Mistral Grey with Curitiba fabric seat trim inserts					

SEATING AND COMFORT CONTINUED	Option code	Edition	Sportiv	LENav	Price (£) exc. VAT	Price (£) inc. VAT
FlexCargo Pack						
Panel Van.  • Dual front passengers' fixed bench seat • Fold-flat centre seat backrest with table  • Two-way foldable outer seat • Load-through bulkhead • Electric parking brake  • 'Seatbelt unfastened' audible warning and warning light  – Manual models only. Includes 6-way adjustable driver's seat on Edition models.	AYW	0	0	0	510.00	612.00
FlexCargo Glazed Pack						
Panel Van.  • Dual front passengers' fixed bench seat • Fold-flat centre seat backrest with table  • Two-way foldable outer seat • Load-through glazed bulkhead • Electric parking brake  • 'Seatbelt unfastened' audible warning and warning light  - Manual models only. Available only when glazed rear door option is specified.  Includes 6-way adjustable driver's seat on Edition models.	AYV	0	0	0	575.00	690.00

HEATING AND VENTILATION	Option code	Edition	Sportive	LENav	Price (£) exc. VAT	Price (£) inc. VAT
Cab heating • Six-speed fan • Illuminated controls • Four adjustable facia vents • Windscreen demist vents • Side window demist vents		•	•	•		
Air conditioning • Air recirculation facility • Cabin particulate filter – Removes dust, airborne particles and pollen.	C60	0	•	•	600.00	720.00
Electronic climate control including air conditioning  • Dual-zone control - allowing different temperature settings for driver and front passenger.  • Advanced predictive logic control system using sun sensors  • Partial air recirculation - faster warm up/cool down.  • Cabin particulate filter - removes dust, airborne particles and pollen.  • Automatic air direction and fan speed with manual override • LCD temperature display  • Illuminated controls  - Only available when the Sight and Light Pack is specified.	CJ2		0	0	200.00	240.00
<ul> <li>Winter Pack</li> <li>Heated outer front seats • Heated leather-covered steering wheel</li> <li>Only available when cruise control and Safety Pack are specified. Not available on automatic or Crew Van models.</li> </ul>	XIBV		0	0	208.33	250.00

INTERIOR CONVENIENCE AND STORAGE	Option code	Edition	Sportiv	LENav	Price (£) exc. VAT	Price (£) inc. VAT
Mirrors						
<ul> <li>Dipping rear-view mirror – When glazed bulkhead and rear doors are specified.</li> <li>Driver's and front passenger's sunvisors</li> <li>Vanity mirror on rear of driver's sunvisor</li> </ul>						
Front compartments						
• Two facia-mounted drinks holders						
• Two drinks holders in centre console						
<ul> <li>Large open storage pocket behind infotainment screen</li> </ul>						
<ul> <li>Small open storage compartment behind gear lever</li> </ul>						
• Two large and two small open door pockets						
Open storage compartment below glovebox						
<ul> <li>Full-width overhead storage shelf with ambient lighting</li> </ul>						

LOAD AREA	Option code	Edition	Sportive	LE Nav	Price (£) exc. VAT	Price (£) inc. VAT
Load floor covering - Panel Van only.  • Plywood load floor covering	CRJ	0	0	0	180.00	216.00
• Vinyl load floor covering – Standard on Crew Van models.	CRK	0	0	0	60.00	72.00
Illuminated load area		•	•	•		
Fixed floor-mounted load restraint lashing eyes - Six.		•	•	•		
LED illuminated load area – Panel Van only.	8G8	0	0	0	200.00	240.00
Side access - Unglazed. • Nearside sliding side-access door - L1 models.		•	•	•		
• Nearside and offside sliding side-access doors – Standard on L2 and Crew Van models.	CVM	0	0	0	220.00	264.00
Side access – Glazed. Panel Van only. • Fixed window in nearside sliding side-access door • Fixed window in opposite panel – L1 models.	BSB	0	0	0	320.00	384.00
Side access - Glazed. Panel Van only.  • Offside sliding side-access door • Fixed window in nearside sliding side-access door • Fixed window in offside sliding side-access door - L1 models.	BSA	0	0	0	540.00	648.00
Side access - Glazed. Panel Van only. • Fixed window in nearside sliding side-access door • Fixed window in offside sliding side-access door - L2 models.	BSB	0	0	0	320.00	384.00
Rear access - Unglazed. • Twin solid rear doors		•	•	•		
Rear access - Glazed. • Twin glazed rear doors - Only available with glazed bulkhead options.	J1X	0	0	0	160.00	192.00

INFOTAINMENT	Option code	Edition	Sportiv	LENav	Price (£) exc. VAT	Price (£) inc. VAT
Radio						
Onboard features: • AM/FM stereo radio • DAB Digital radio • RDS with Traffic Programme • 20 watts per channel output • Four speakers						
Media connections: • USB connection with iPod control • Bluetooth® A2DP audio streaming (Advanced Audio Distribution Profile)		•	•			
Mobile phone portal: • Bluetooth® connectivity • Handsfree calls via steering wheel controls • Vehicle microphone						
Multimedia						
Onboard features: • 8-inch colour touchscreen • AM/FM stereo radio with 25 station presets • DAB Digital radio • RDS with Traffic Programme • 20 watts per channel output • Four speakers						
Media connections: • USB connection with iPod control • Bluetooth® A2DP audio streaming (Advanced Audio Distribution Profile)						
<ul> <li>Mobile phone portal:</li> <li>Bluetooth® connectivity • Handsfree calls via steering wheel controls • Vehicle microphone</li> <li>Phone book access – Contacts/last calls/missed calls etc. are mirrored on the display and are easily navigated using the touchscreen (features dependent on mobile phone).</li> </ul>	iO5	0	0		300.00	360.00
Smartphone interface:  • Apple CarPlay™  • Android Auto™ – Smartphone projection that allows operations via voice command, touchscreen and buttons to control apps and music playback.						

INFOTAINMENT CONTINUED	Option code	Edition	Sportive	LE Nav	Price (£) exc. VAT	Price (£) inc. VAT
Multimedia Navi Pro - Requires electronic cruise control or adaptive cruise control with speed limiter and intelligent speed adaptation.  Onboard features:  •8-inch colour touchscreen •AM/FM stereo radio with 25 station presets •DAB Digital radio •RDS with Traffic Programme  •20 watts per channel output •Four speakers  Navigation features:  •Satellite navigation system •3D street level mapping •European coverage •Structured or one-box destination entry  •Points-of-interest search •Eco routing •Map updates via USB						
Media connections: • USB connection with iPod control • Bluetooth® A2DP audio streaming (Advanced Audio Distribution Profile)	106	0	0	•	700.00	840.00
<ul> <li>Mobile phone portal:</li> <li>Bluetooth® connectivity • Handsfree calls via steering wheel controls • Vehicle microphone</li> <li>Phone book access – Contacts/last calls/missed calls etc. are mirrored on the display and are easily navigated using the touchscreen (features dependent on mobile phone).</li> </ul>						
Smartphone interface: • Apple CarPlay™ • Android Auto™ – Smartphone projection that allows operations via voice command, touchscreen and buttons to control apps and music playback.						
Steering wheel mounted audio controls  – Standard on automatic Edition models.			•	•		
<ul> <li>12-volt electrical accessory socket – Centre console.</li> <li>12-volt electrical accessory socket – Passenger side.</li> <li>USB charging point in glovebox</li> <li>USB charging/infotainment points – Infotainment unit and rear of centre console.</li> </ul>		•	•	•		
230-volt electrical accessory socket – In lieu of passenger side 12-volt electrical accessory socket.	KI5	0	0	0	100.00	120.00
Wireless charger for mobile devices - Inductive wireless charging facility in lower facia.	K4C	0	0	0	80.00	96.00
Vauxhall Connect		•	•	•		

EXTERIOR STYLING AND CONVENIENCE	Option code	Edition	Sportive	LENav	Price (£) exc. VAT	Price (£) inc. VAT
Body styling				•		
• Nearside sliding side-access door • Twin solid rear doors • Side-protection mouldings						
Body-colour front and rear bumper			•			
<ul> <li>Body-colour door mirrors</li> <li>Body-colour side-protection mouldings</li> <li>Body-colour door handles</li> <li>Protective front skid plate</li> <li>Body-colour sliding side-access door rail cover</li> </ul>				•		
Windscreen/windows						
<ul> <li>Solar heat-absorbing windscreen</li> <li>Two-speed windscreen wipers with variable intermittent wipe</li> <li>Electrically operated front windows with safety autoreverse and one-touch facility</li> <li>Tinted windows</li> </ul>		•	•			
Door mirrors						
• Twin electrically adjustable/heated door mirrors • Manually folding door mirrors						
Front fog lights				•		
Tow bar pre-installation kit	JNK	0	0	0	410.00	492.00
Tow bar – Requires Tow bar pre-installation kit.	VTO	0	0	0	210.00	252.00
Roof rails	E2R	0	0	0	125.00	150.00

### NEW COMBO CARGO EXTERIOR COLOURS



# NEW COMBO CARGO WHEELS AND TYRES

		Option code	Edition	Sportive	LENav	Price (£) exc. VAT	Price (£) inc. VAT
	15-inch steel spare wheel • 185/65 R15 tyres • In lieu of emergency tyre inflation kit (2000 models)		N/C			No-cost	option
	16-inch steel spare wheel • 205/60 R16 tyres • In lieu of emergency tyre inflation kit (2300/Sportive/LE Nav models)		N/C	N/C	N/C	No-cost	option
VX_COM_28907	15-inch steel wheels with centre caps (2000 models)  • 185/65 R15 tyres  • Emergency tyre inflation kit (in lieu of spare wheel)  16-inch steel wheels with centre caps (2300 models)  • 205/60 R16 tyres  • Emergency tyre inflation kit (in lieu of spare wheel)		•				
VX_COM_28612_RRY	16-inch steel wheels with full-diameter wheel trims (2300 models)  • 205/60 R16 tyres  • Emergency tyre inflation kit (in lieu of spare wheel)			•			
VX_COM_28555_RRZ	16-inch alloy wheels • 205/60 R 16 tyres • Emergency tyre inflation kit (in lieu of spare wheel)	RRZ		0	•	400.00	480.00

### NEW COMBO CARGO SPECIFICATIONS

#### **Transmission**

- Front-wheel drive
- Five-speed manual gearbox 1.5 (75/100PS)
   Turbo D models
- Six-speed manual gearbox 1.5 (130PS) Turbo D/1.2 (110PS) Turbo models
- Eight-speed automatic transmission available on 1.5 (130PS) Turbo D/1.2 (130PS) Turbo\* models

Replacing the traditional lever, the automatic transmission selection-mode dial/drive wheel is an innovative solution that is both elegant and intuitive. By simply twisting the dial, the following modes can be selected:

- Park, for when the vehicle is stationary and the wheels are locked
- Drive, for automatic forward motion
- Neutral, for when the vehicle is stationary, wheels are free
- Reverse, for automatic backward motion

For an extra experience of dynamism, the shift paddles for automatic transmissions are located behind the steering wheel, offering drivers an extra level of control that is highly ergonomic and intuitive. The shift paddles function in the following way:

- To go up a gear, the driver must pull the right lever towards themselves
- To go down a gear, the driver must pull the left lever towards themselves\*\*

### **Steering**

- Speed-sensitive electric power-assisted system
- Turning circle (kerb-to-kerb) 11.0m (36 ft) L1 models, 11.8m (38.7 ft) L2 models

#### Suspension

Front: Independent. MacPherson struts with gas-pressure dampers and linear-rate coil springs. Anti-roll bar

Rear: Torsion beam with gas-pressure dampers and constant-rate coil springs (variable-rate on 2300 models)

#### **Roof Loads**

 New Combo roof load should not exceed 100kg including the weight of the roof rack/carrier

### **Fuel Tank Capacity**

- 61 litres (13.0 gallons) Petrol models\*
- 50 litres (10.9 gallons) Diesel models

### **AdBlue Tank Capacity**

• 17 Litres (3.7 gallons)

# NEW COMBO CARGO PETROL ENGINE

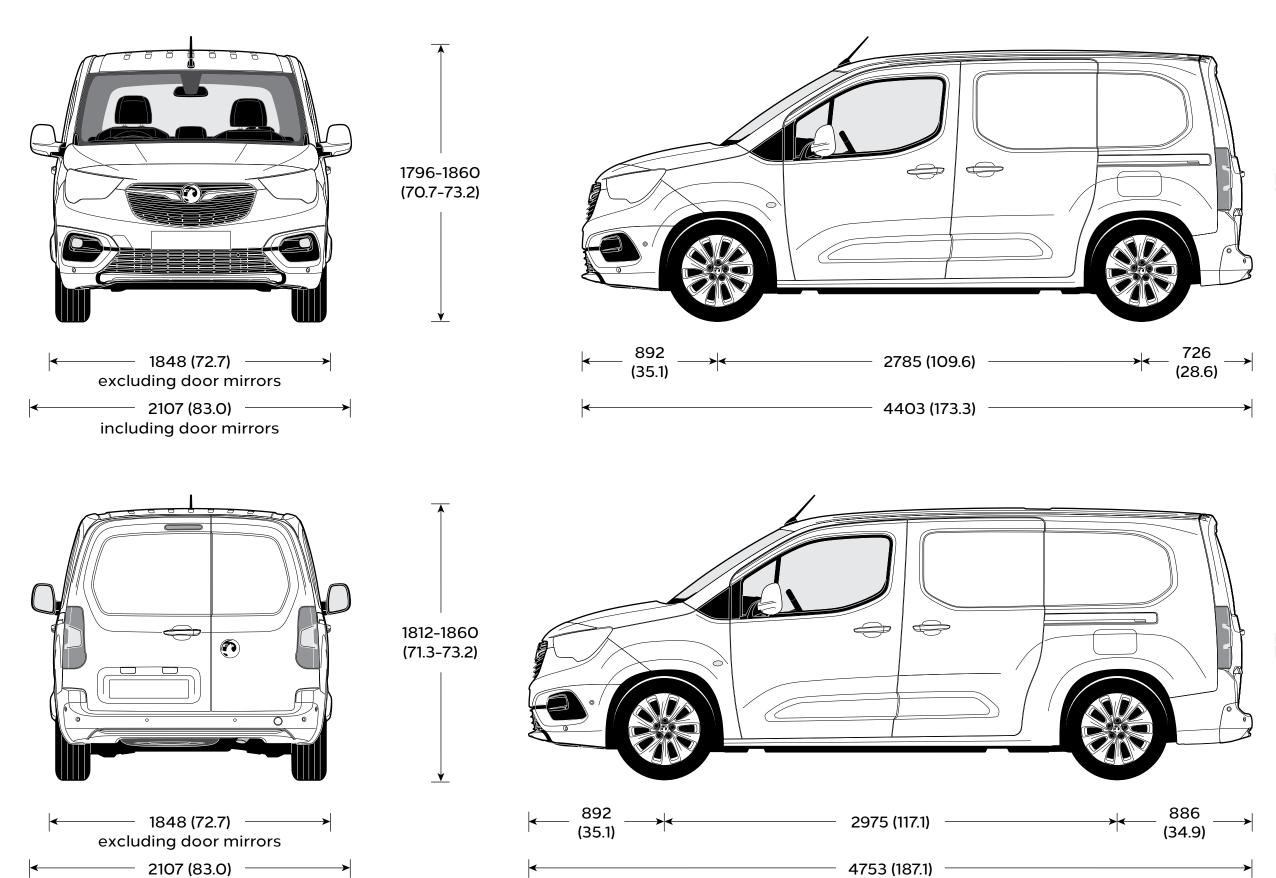
Engine	1.2 (110PS) Turbo Start/Stop	
Capacity	1199cc	
Maximum power	110PS (81kW) @ 5500rpm	
Maximum torque	205Nm (151 lb.ft.) @ 1750rpm	
Configuration	3 cylinders, 4 valves per cylinder, double overhead camshafts	
Fuel/induction system	Turbocharger. Variable Valve Timing. Direct fuel injection	
Emission compliance	Euro 6D (6.3)	
Service interval	12,500 miles or 1 year (whichever occurs sooner)	

# NEW COMBO CARGO DIESEL ENGINES

Engine	1.5 (75PS) Turbo D BlueInjection	1.5 (100PS) Turbo D Start/Stop BlueInjection	1.5 (130PS) Turbo D Start/Stop BlueInjection
Capacity	1499cc	1499cc	1499cc
Maximum power	75PS (55kW) @ 3500rpm	100PS (75kW) @ 3500rpm	130PS (96kW) @ 3750rpm
Maximum torque	230Nm (170 lb.ft.) @ 1750rpm	250Nm (184 lb.ft.) @ 1750rpm	300Nm (221 lb.ft.) @ 1750rpm
Configuration	4 cylinders, 4 valves per cylinder, double overhead camshafts	4 cylinders, 4 valves per cylinder, double overhead camshafts	4 cylinders, 4 valves per cylinder, double overhead camshafts
Fuel/induction system	Turbocharger with intercooler. Common rail fuel injection	Variable-nozzle turbocharger with electric switching. Common rail direct injection	Variable-nozzle turbocharger with electric switching. Common rail direct injection
Emission compliance	Euro 6d-TEMP (6.2) with Diesel Particulate Filter	Euro 6d-TEMP (6.2) with Diesel Particulate Filter	Euro 6d-TEMP (6.2)
Service interval	25,000 miles or 2 years (whichever occurs sooner)	25,000 miles or 2 years (whichever occurs sooner)	25,000 miles or 2 years (whichever occurs sooner)

# NEW COMBO CARGO DIMENSIONS

	Panel Van		Crew Van
Loadspace Dimensions	L1	L2	L2
Load length	1527 (60.1) – 1817 (71.5)	1877 (73.9) – 2167 (85.3)	1051 (41.4) – 2110 (83.1)
Load length – With 'load through'	3090 (121.7)	3440 (135.4)	3050 (120.1)
Maximum load height	1236 (48.7)	1243 (48.9)	1243 (48.9)
Load width – With nearside side-access door	1630 (64.2)	_	-
Load width – With nearside and offside side-access doors	1527 (60.1)	1527 (60.1)	1527 (60.1)
Maximum width between wheel arches	1229 (48.4)	1229 (48.4)	1229 (48.4)
Loading height	548 (21.6) – 610 (24.0)	548 (21.6) – 610 (24.0)	620 (24.4)
Maximum rear door aperture width	1241 (48.9)	1241 (48.9)	1241 (48.9)
Maximum rear door aperture height	1196 (47.1)	1196 (47.1)	1196 (47.1)
Maximum side-access aperture width	675 (26.6)	675 (26.6)	759 (29.9)
Maximum side-access aperture height	1072 (42.2)	1072 (42.2)	1072 (42.2)
Loadspace Volumes cu.m (cu.ft.)			
Panel Van	3.3 (116.5)	3.9 (137.7)	-
Panel Van – With 'load through'	3.8 (134.2)	4.4 (155.4)	-
Crew Van – With seats folded	_	_	4.0 (141.2)
Crew Van – With seats up (to top of seats)	_	_	1.8 (63.6)
Crew Van – With seats up (to roof)	_	_	3.5 (123.6)



including door mirrors

### NEW COMBO CARGO ACCESSORIES

SAFETY	Total (exc. VAT
Safety kit	£3′
First aid kit	£13
Warning triangle (small)	£1C
Hi-vis vest	£8
PRACTICAL	
Spare bulb kit	£23
Stretch tow rope – 3 tonne	£30
Smokers pack	£28
PROTECTION	
Carpet mats (set of 2 – front)	£2°
Rubber mats (set of 2 – front)	£33
Front parking sensors	£348
Rear parking sensors	£304

TRANSPORT SYSTEMS Total exc	~ \/AT\
Roof base carrier¹ (set of 2 bars)	£159
Additional roof base carrier (1 bar)	£80
Aluminium roof rack	
– L1	£594
– L2	£639
Steel roof rack	
– L1	£481
– L2	£549
Thule Ladder Tilt 311	£425
Thule Ladder holder 330	£101
Thule Ladder Roller 335	£66
Thule front load stop system (Side profiles)	£140
Thule front load stop system 321 (Front)	£66
Thule Ratchet Tie Down Strap	£22
Thule Fold Down Load Stop 315	£44
Thule Square Bar Adapter	£31
Roof carriers (requires base carrier)	
Bike roof carrier – Thule Freeride 532	£65
Surf board roof carrier – Thule 833	£68
	£143
Kayak roof carrier – Thule 837	£143
Ski roof carrier (up to 4 pairs)	C12.4
Thule 7324	£134
Ski roof carrier (up to 6 pairs)	C150
Thule 7326	£158

TRANSPORT SYSTEMS	Total (exc. VAT)			
Hard shell roof boxes (requires base carrier)				
Thule Ocean 80				
(320 litre/1330 x 860 x 370mm)	£128			
Thule Ocean 200				
(450 litre/1750 x 820 x 450mm)	£269			
Thule Motion 800				
(460 litre/2050 x 840 x 450mm)	from £386			
Thule Touring 200				
(400 litre/1720 x 820 x 450mm)	£282			
Thule Touring 700				
(430 litre/1960 x 780 x 430mm)	£320			
Thule Touring 700				

Please note: Prices shown are fully fitted and painted, where applicable and include VAT. Please check with your local Vauxhall Retailer for details. It is advisable to ensure your insurance policy is adequate to cover additional fitted accessories. Prices correct at time of publication.

### NEW VIVARO RANGE HIGHLIGHTS



### EDITION OTR from £23,573.33\*

#### **Standard features include:**

- Electronic stability programme
- Traction control
- ABS with electronic brakeforce distribution
- Hill start assist
- Driver and front passengers' airbag
- Remote control central deadlocking
- Selective door locking
- Full-height steel bulkhead (Panel Van only)
- Six-way adjustable driver's seat with lumbar adjustment and armrest
- Dual front passengers' bench seat with underseat storage
- Multi-function trip computer
- Cruise control with speed limiter
- Vauxhall Connect box
- Digital radio/AM/FM stereo radio
- Bluetooth® connectivity
- Steering wheel mounted audio and phone controls
- Facia-mounted drinks holders
- Nearside and offside sliding side-access doors
- Twin solid rear doors
- Electrically operated front windows with one-touch facility
- Electrically adjustable/heated door mirrors
- 16-inch steel wheels
- Steel spare wheel



### DYNAMIC OTR from £24,663.33\*

#### **Features over Edition:**

- Remote control security alarm system
- Driver drowsiness alert (based on driving time)
- Cab soundproofing
- Multimedia infotainment unit
- 7-inch colour touchscreen
- Air conditioning
- Laminated acoustic windscreen
- Front fog lights
- Rear parking distance sensors
- Rain-sensitive windscreen wipers
- Automatic lighting control
- Front cornering lights
- 16-inch steel wheels with full-diameter wheel trims



### SPORTIVE OTR from £25,823.33\*

#### **Features over Edition:**

- FlexCargo load-through bulkhead (Panel Van only)
- Remote control security alarm system
- Driver drowsiness alert (based on driving time)
- Fold-flat centre seat backrest providing flat work surface
- Cab soundproofing
- Multimedia infotainment unit
- 7-inch colour touchscreen
- Air conditioning
- Laminated acoustic windscreen
- Body-colour front bumpers
- Body-colour rear bumpers (L1)
- Chrome-effect front grille
- Front fog lights
- Rear parking distance sensors
- Rain-sensitive windscreen wipers
- Automatic lighting control
- LED daytime running lights
- Front cornering lights
- 16-inch steel wheels with full-diameter wheel trims
- Two-coat metallic paint



### ELITE OTR from £27,923.33\*

### **Features over Sportive:**

- Multimedia Navi Pro satellite navigation system
- Lane departure warning
- Speed sign recognition with intelligent speed adaptation
- Side blind spot alert
- Electrically folding door mirrors
- Front and rear parking distance sensors
- 17-inch silver alloy wheels\*\*

\*\*Model illustrated with optional 17-inch diamond-cut alloy wheels.

### **EDITION**



L1 PANEL VAN ON-THE-ROAD PRICES		
	OTR RRP exc. VAT	Insurance Group
2700 1.5 (100PS) Turbo D S/S	£23,573.33	35 <b>A</b>
2700 1.5 (120PS) Turbo D S/S	£24,273.33	36A
2900 1.5 (100PS) Turbo D S/S	£24,073.33	36 <b>A</b>
3100 2.0 (120PS) Turbo D S/S	£24,773.33	40A
L2 PANEL VAN ON-THE-ROAD PRICES		
2900 1.5 (100PS) Turbo D S/S	£24,473.33	37A
3100 2.0 (120PS) Turbo D S/S	£25,673.33	40A
L1 DOUBLECAB ON-THE-ROAD PRICES		
3100 2.0 (120PS) Turbo D S/S	£27,303.33	40A
L2 DOUBLECAB ON-THE-ROAD PRICES		,
3100 2.0 (120PS) Turbo D S/S	£28,203.33	39A

Please note: On-the-road recommended retail prices (RRP) include number plates and delivery to Retailer of £583.33, 12 months' Vehicle Excise Duty (£260.00) and new vehicle first registration fee of £55.00. Excludes fuel and insurance. S/S = Start/Stop.

### **FEATURES**

#### Infotainment:

- AM/FM/DAB digital radio
- Bluetooth® audio streaming
- Bluetooth® mobile phone portal
- USB audio connection

### Interior convenience/styling:

- Multi-function trip computer
- Cruise control with speed limiter
- Vauxhall Connect box
- Steering column mounted audio and phone controls
- Six-way adjustable driver's seat with lumbar adjustment and armrest
- Dual front passengers' bench seat with underseat storage
- Three-individually contoured rear seats
- Doublecab models

**Please note**: Doublecab rear seating is not equipped with ISOFIX child seat mountings.

### **Exterior convenience/styling:**

- Electrically adjustable/heated door mirrors
- Electrically operated front windows
- Nearside and offside sliding side-access doors
- Twin solid rear doors
- Side-protection mouldings

- Driver and front passengers' airbags
- Driver and front passengers' curtain and side-impact airbags – Doublecab models
- Height-adjustable front lap and diagonal inertia-reel seatbelts
- Electronic stability programme with traction control
- Anti-lock braking system
- Full-height steel bulkhead Panel Van
- Folding bulkhead with integrated steel-framed mesh
- Doublecab models
- Hill start assist
- Daytime running lights
- Remote control central deadlocking
- Selective door locking
- Electronic engine deadlock immobiliser

## DYNAMIC



### L1 PANEL VAN ON-THE-ROAD PRICES

	OTR RRP exc. <b>VA</b> T	Insurance Group
2700 1.5 (100PS) Turbo D S/S	24,663.33	tbc
2700 1.5 (120PS) Turbo D S/S	25,363.33	tbc
2900 1.5 (100PS) Turbo D S/S	25,163.33	tbc
3100 2.0 (120PS) Turbo D S/S	25,863.33	tbc
L2 PANEL VAN ON-THE-ROAD PRICES		
2900 1.5 (100PS) Turbo D S/S	25,563.33	tbc
3100 2.0 (120PS) Turbo D S/S	26,763.33	tbc

Please note: On-the-road recommended retail prices (RRP) include number plates and delivery to Retailer of £583.33, 12 months' Vehicle Excise Duty (£260.00) and new vehicle first registration fee of £55.00. Excludes fuel and insurance. S/S = Start/Stop.

### **FEATURES**

#### Infotainment:

- Multimedia audio system
- 7-inch colour touchscreen
- AM/FM/DAB digital radio
- Bluetooth® audio streaming
- Bluetooth® mobile phone portal
- Apple CarPlay™/Android Auto™
- USB audio connection

#### Interior convenience/styling:

- Air conditioning
- Multi-function trip computer
- Cruise control with speed limiter
- Vauxhall Connect box
- Steering column mounted audio and phone controls
- Six-way adjustable driver's seat with lumbar adjustment and armrest
- Dual front passengers' bench seat with underseat storage

### **Exterior convenience/styling:**

- Rear parking distance sensors
- Laminated acoustic windscreen
- Front fog lights
- Front cornering light
- High beam assist
- Daytime running lights
- Rain-sensitive windscreen wipers
- Electrically adjustable/heated door mirrors
- Electrically operated front windows
- Nearside and offside sliding side-access doors
- Twin solid rear doors
- Side-protection mouldings
- 16-inch steel wheels with full-diameter wheel trims

### Safety/security:

- Driver and front passengers' airbags
- Height-adjustable front lap and diagonal inertia-reel seatbelts
- Electronic stability programme with traction control
- Anti-lock braking system
- Full-height steel bulkhead
- Hill start assist
- Remote control central deadlocking
- Selective door locking
- Electronic engine deadlock immobiliser
- Remote control security alarm system

## **SPORTIVE**



### L1 PANEL VAN ON-THE-ROAD PRICES

EITAILE VAILOR THE ROAD I RICES		
	OTR RRP exc. <b>VA</b> T	Insurance Group
2700 1.5 (100PS) Turbo D S/S	£25,823.33	35E
2700 1.5 (120PS) Turbo D S/S	£26,523.33	36E
2900 1.5 (100PS) Turbo D S/S	£26,323.33	36E
3100 2.0 (120PS) Turbo D S/S automatic	Available Q1 2020	39E
3100 2.0 (120PS) Turbo D S/S	£27,023.33	39E
3100 2.0 (150PS) Turbo D S/S	£28,123.33	41E
L2 PANEL VAN ON-THE-ROAD PRICES		
2900 1.5 (100PS) Turbo D S/S	£26,723.33	36E
3100 2.0 (120PS) Turbo D S/S	£27,923.33	39E
3100 2.0 (150PS) Turbo D S/S	£29,023.33	40E
L1 DOUBLECAB ON-THE-ROAD PRICES		
3100 2.0 (120PS) Turbo D S/S	£29,023.33	39E
3100 2.0 (120PS) Turbo D S/S automatic	Available Q1 2020	39E
3100 2.0 (150PS) Turbo D S/S	£30,123.33	40E
L2 DOUBLECAB ON-THE-ROAD PRICES		
3100 2.0 (120PS) Turbo D S/S	£29,923.33	38E

Please note: On-the-road recommended retail prices (RRP) include number plates and delivery to Retailer of £583.33, 12 months' Vehicle Excise Duty (£260.00) and new vehicle first registration fee of £55.00. Excludes fuel and insurance. S/S = Start/Stop.

### **FEATURES**

#### Infotainment:

- Multimedia audio system
- 7-inch colour touchscreen
- AM/FM/DAB digital radio
- Bluetooth® audio streaming
- Bluetooth® mobile phone portal
- Apple CarPlay™/Android Auto™
- Bluetooth® mobile phone portal
- USB audio connection

#### Interior convenience/styling:

- Air conditioning
- FlexCargo load-through bulkhead
- Multi-function trip computer
- Cruise control with speed limiter
- Vauxhall Connect box
- Steering column mounted audio and phone controls
- Six-way adjustable driver's seat with lumbar adjustment and armrest
- Dual front passengers' bench seat with underseat storage
- Three-individually contoured rear seats
- Doublecab models

**Please note**: Doublecab rear seating is not equipped with ISOFIX child seat mountings.

### **Exterior convenience/styling:**

- Rear parking distance sensors
- Laminated acoustic windscreen
- Body-colour front bumpers
- Body-colour rear bumpers (L1)
- Body-colour side-protection mouldings
- Body-colour door handles and mirror housings
- Chrome-effect front grille
- Front fog lights
- Front cornering light
- High beam assist
- LED daytime running lights
- Rain-sensitive windscreen wipers
- Electrically adjustable/heated door mirrors
- Electrically operated front windows
- Nearside and offside sliding side-access doors
- Twin solid rear doors
- Side-protection mouldings
- 16-inch steel wheels with full-diameter wheel trims

### Safety/security:

- Driver and front passengers' airbags
- Driver and front passengers' curtain and side-impact airbags – Doublecab models
- Height-adjustable front lap and diagonal inertia-reel seatbelts
- Electronic stability programme with traction control
- Anti-lock braking system
- Full-height steel bulkhead Panel Van
- Full-height ABS plastic bulkhead with window
- Doublecab only
- Hill start assist
- Remote control central deadlocking
- Selective door locking
- Electronic engine deadlock immobiliser
- Remote control security alarm system

## ELITE



L1 PANEL VAN ON-THE-ROAD PRICES		
	OTR RRP exc. VAT	Insurance Group
2700 1.5 (120PS) Turbo D S/S	£27,923.33	36E
3100 2.0 (120PS) Turbo D S/S	£28,423.33	40E
3100 2.0 (150PS) Turbo D S/S	£29,523.33	41E
3100 2.0 (180PS) Turbo D S/S automatic	£31,923.33	42E
L2 PANEL VAN ON-THE-ROAD PRICES		
3100 2.0 (120PS) Turbo D S/S	£29,323.33	40E
L1 DOUBLECAB ON-THE-ROAD PRICES		
3100 2.0 (120PS) Turbo D S/S	£30,423.33	39E
3100 2.0 (150PS) Turbo D S/S	£31,523.33	40E
3000 2.0 (180PS) Turbo D S/S automatic	£33,923.33	41E
L2 DOUBLECAB ON-THE-ROAD PRICES		
3100 2.0 (120PS) Turbo D S/S	£31.323.33	39E

Please note: On-the-road recommended retail prices (RRP) include number plates and delivery to Retailer of £583.33, 12 months' Vehicle Excise Duty (£260.00) and new vehicle first registration fee of £55.00. Excludes fuel and insurance. S/S = Start/Stop.

Model illustrated with optional 17-inch diamond-cut alloy wheels.

### **FEATURES**

#### Infotainment:

- Multimedia Navi Pro
- Fully integrated European sat nav system
- 7-inch colour touchscreen
- Voice control
- AM/FM/DAB digital radio
- Bluetooth® audio streaming
- Bluetooth® mobile phone portal
- USB audio connection
- Second USB charging connection
- Four speakers

### **Interior convenience/styling:**

- Air conditioning
- FlexCargo load-through bulkhead
- Multi-function trip computer
- Cruise control with speed limiter
- Vauxhall Connect box
- Steering column mounted audio and phone controls
- Six-way adjustable driver's seat with lumbar adjustment and armrest
- Dual front passengers' bench seat with underseat storage
- Three-individually contoured rear seats
- Doublecab models

Please note: Doublecab rear seating is not equipped with ISOFIX child seat mountings.

### **Exterior convenience/styling:**

- Front and rear parking distance sensors
- Heat-reflective/acoustic windscreen
- Body-colour front bumpers
- Body-colour rear bumpers (L1)
- Chrome-effect front grille
- Front fog lights
- Front cornering light
- High beam assist
- LED daytime running lights
- Rain-sensitive windscreen wipers
- Electrically adjustable/heated door mirrors
- Electrically folding door mirrors
- Electrically operated front windows with one-touch facility
- Nearside and offside sliding side-access doors
- Twin solid rear doors
- Side-protection mouldings
- 17-inch silver alloy wheels

### Safety/security:

- Lane departure warning
- Speed sign recognition with intelligent speed adaptation
- Side blind spot alert
- Driver drowsiness system
- Driver and front passengers' airbags
- Driver and front passengers' curtain and side-impact airbags – Doublecab model
- Height-adjustable front lap and diagonal inertia-reel seatbelts
- Electronic stability programme with traction control
- Anti-lock braking system
- Full-height steel bulkhead
- Full-height ABS plastic bulkhead with window
- Doublecab models
- Hill start assist
- Daytime running lights
- Remote control central deadlocking
- Selective door locking
- Electronic engine deadlock immobiliser
- Remote control security alarm system

## NEW VIVARO PANEL VAN PRICES/WEIGHTS

					Plated w	eights (kg)				
	Pack Code	Minimum Mass (kg)*	Maximum indicative payload (kg)*	Gross Vehicle Weights (GVW) (kg)	Front axle	Rear axle	Towing weights (kg) Braked	Plated Gross Combination Weights (GCW) (kg)	Price (£) exc. VAT	On-the-road RRP (£) exc. VAT
L1 EDITION PANEL VAN EURO 6D TEMP (6.2)	)									
2700 1.5 (100PS) Turbo D S/S	8C05 i1LA	1660	975	2635	1500	1500	1400	4035	22,675.00	23,573.33
2700 1.5 (120PS) Turbo D S/S	8C05 iNLB	1581	1079	2660	1500	1500	1800	4460	23,375.00	24,273.33
2900 1.5 (100PS) Turbo D S/S	8C05 i1LC	1660	1170	2830	1500	1800	1400	4230	23,175.00	24,073.33
3100 2.0 (120PS) Turbo D S/S	8C05 MKPG	1642	1458	3100	1500	1800	2500	5000	23,875.00	24,773.33
L1 DYNAMIC PANEL VAN EURO 6D TEMP (6.	2)									
2700 1.5 (100PS) Turbo D S/S	8D05 i1LM	1660	975	2635	1500	1500	1400	4035	23,765.00	24,663.33
2700 1.5 (120PS) Turbo D S/S	8D05 iNLM	1581	1079	2660	1500	1500	1800	4460	24,465.00	25,363.33
2900 1.5 (100PS) Turbo D S/S	8D05 i1LN	1660	1170	2830	1500	1800	1400	4230	24,265.00	25,163.33
3100 2.0 (120PS) Turbo D S/S	8D05 MKPM	1642	1458	3100	1500	1800	2500	5000	24,965.00	25,863.33
L1 SPORTIVE PANEL VAN EURO 6D TEMP (6	.2)									
2700 1.5 (100PS) Turbo D S/S	8D05 i1LA	1660	975	2635	1500	1500	1400	4035	24,925.00	25,823.33
2700 1.5 (120PS) Turbo D S/S	8D05 iNLA	1581	1079	2660	1500	1500	1800	4460	25,625.00	26,523.33
2900 1.5 (100PS) Turbo D S/S	8D05 i1LC	1660	1170	2830	1500	1800	1400	4230	25,425.00	26,323.33
3100 2.0 (120PS) Turbo D S/S automatic	8D05 MH8C	1770	1330	3100	1500	1800	1800	4900	Available Q1 2020	Available Q1 2020
3100 2.0 (120PS) Turbo D S/S	8D05 MKPG	1642	1458	3100	1500	1800	2500	5000	26,125.00	27,023.33
3100 2.0 (150PS) Turbo D S/S	8D05 MLPG	1642	1458	3100	1500	1800	2500	5000	27,225.00	28,123.33

S/S = Start/Stop.

Please note: On-the-road recommended retail prices (RRP) include number plates and delivery to Retailer of £583.33 exc. VAT (£700.00 inc. VAT), 12 months' Vehicle Excise Duty (£260.00) and new vehicle first registration fee of £55.00 (correct at time of publication). Excludes fuel and insurance.

All Vivaro models include BlueInjection. Vehicles with BlueInjection technology will need regular AdBlue® top-ups also between servicing requirements. An indicator integrated into the on-board computer will warn you when you need to top up. More information under www.vauxhall.co.uk/blueinjection. In accordance with regulations R (EC) No. 715/2007 and R (EC) No. 692/2008 (in the versions respectively applicable).

Gross plated weights (including axle weights) quoted on the vehicle plate are to UK plated weight specification and must never be exceeded. Unbraked towing weight 750kg - all models.

\*Minimum Mass for standard vehicles include coolant, oil and 90% full fuel tank. They will vary according to the vehicle specification (including trim, options and accessories) with a corresponding variation in payload...

## NEW VIVARO PANEL VAN PRICES/WEIGHTS

					Plated we	eights (kg)		<b>.</b>		
	Pack Code	Minimum Mass (kg)*	Maximum indicative payload (kg)*	Gross Vehicle Weights (GVW) (kg)	Front axle	Rear axle	Towing weights (kg) Braked	Plated Gross Combination Weights (GCW) (kg)	Price (£) exc. VAT	On-the-road RRP (£) exc. VAT
L1 ELITE PANEL VAN EURO 6D TEMP (6.2)										
2700 1.5 (120PS) Turbo D S/S	8E05 iNLA	1581	1079	2660	1500	1500	1800	4460	27,025.00	27,923.33
3100 2.0 (120PS) Turbo D S/S	8E05 MKPG	1642	1458	3100	1500	1800	2500	5000	27,525.00	28,423.33
3100 2.0 (150PS) Turbo D S/S	8E05 MLPG	1642	1458	3100	1500	1800	2500	5000	28,625.00	29,523.33
3100 2.0 (180PS) Turbo D S/S automatic	8E05 MG8E	1682	1418	3100	1500	1800	2500	4900	31,025.00	31,923.33
L2 EDITION PANEL VAN EURO 6D TEMP (6.2	)									
2900 1.5 (100PS) Turbo D S/S	8C05 i1LD	1770	1060	2830	1500	1800	1400	4230	23,575.00	24,473.33
3100 2.0 (120PS) Turbo D S/S	8C05 MKPF	1685	1415	3100	1500	1800	2500	5000	24,775.00	25,673.33
L2 DYNAMIC PANEL VAN EURO 6D TEMP (6.	.2)									
2900 1.5 (100PS) Turbo D S/S	8D05 i1L0	1770	1060	2830	1500	1800	1400	4230	24,665.00	25,563.33
3100 2.0 (120PS) Turbo D S/S	8D05 MKPN	1685	1415	3100	1500	1800	2500	5000	25,865.00	26,763.33
L2 SPORTIVE PANEL VAN EURO 6D TEMP (6	5.2)									
2900 1.5 (100PS) Turbo D S/S	8D05 i1LF	1770	1060	2830	1500	1800	1400	4230	25,825.00	26,723.33
3100 2.0 (120PS) Turbo D S/S	8D05 MKPF	1685	1415	3100	1500	1800	2500	5000	27,025.00	27,923.33
3100 2.0 (150PS) Turbo D S/S	8D05 MLPF	1685	1415	3100	1500	1800	2500	5000	28,125.00	29,023.33
L2 ELITE PANEL VAN EURO 6D TEMP (6.2)										
3100 2.0 (120PS) Turbo D S/S	8E05 MKPF	1685	1415	3100	1500	1800	2500	5000	28,425.00	29,323.33

S/S = Start/Stop.

Please note: On-the-road recommended retail prices (RRP) include number plates and delivery to Retailer of £583.33 exc. VAT (£700.00 inc. VAT), 12 months' Vehicle Excise Duty (£260.00) and new vehicle first registration fee of £55.00 (correct at time of publication). Excludes fuel and insurance.

All Vivaro models include BlueInjection. Vehicles with BlueInjection technology will need regular AdBlue® top-ups also between servicing requirements. An indicator integrated into the on-board computer will warn you when you need to top up. More information under www.vauxhall.co.uk/blueinjection. In accordance with regulations R (EC) No. 715/2007 and R (EC) No. 692/2008 (in the versions respectively applicable).

Gross plated weights (including axle weights) quoted on the vehicle plate are to UK plated weight specification and must never be exceeded. Unbraked towing weight 750kg - all models.

\*Minimum Mass for standard vehicles include coolant, oil and 90% full fuel tank. They will vary according to the vehicle specification (including trim, options and accessories) with a corresponding variation in payload...

## NEW VIVARO DOUBLECAB PRICES/WEIGHTS

					Plated we	eights (kg)				
	Pack Code	Minimum Mass (kg)*	Maximum indicative payload (kg)*	Gross Vehicle Weights (GVW) (kg)	Front axle	Rear axle	Towing weights (kg) Braked	Plated Gross Combination Weights (GCW) (kg)	Price (£) exc. VAT	On-the-road RRP (£) exc. VAT
L1 EDITION DOUBLECAB EURO 6D TEMP (6.2	2)									
3100 2.0 (120PS) Turbo D S/S	8CF5 MKPG	1752	1308	3060	1500	1800	2500	5000	26,405.00	27,303.33
L1 SPORTIVE DOUBLECAB EURO 6D TEMP (	6.2)									
3100 2.0 (120PS) Turbo D S/S	8DC5 MKPG	1752	1308	3060	1500	1800	2500	5000	28,125.00	29,023.33
3100 2.0 (120PS) Turbo D S/S automatic	8DC5 MH8C	1770	1330	3100	1500	1800	1800	4900	Available Q1 2020	Available Q1 2020
3100 2.0 (150PS) Turbo D S/S	8DC5 MLPG	1752	1308	3060	1500	1800	2500	5000	29,225.00	30,123.33
L1 ELITE DOUBLECAB EURO 6D TEMP (6.2)										
3100 2.0 (120PS) Turbo D S/S	8EC5 MKPG	1752	1308	3060	1500	1800	2500	5000	29,525.00	30,423.33
3100 2.0 (150PS) Turbo D S/S	8EC5 MLPG	1752	1308	3060	1500	1800	2500	5000	30,625.00	31,523.33
3000 2.0 (180PS) Turbo D S/S automatic	8EC5 MG8E	1765	1235	3000	1500	1800	2000	4900	33,025.00	33,923.33
L2 EDITION DOUBLECAB EURO 6D TEMP (6.2	2)									
3100 2.0 (120PS) Turbo D S/S	8CF5 MKPF	1770	1170	2940	1500	1800	2500	5000	27,305.00	28,203.33
L2 SPORTIVE DOUBLECAB EURO 6D TEMP (	6.2)		-							
3100 2.0 (120PS) Turbo D S/S	8DC5 MKPF	1770	1170	2940	1500	1800	2500	5000	29,025.00	29,923.33
L2 ELITE DOUBLECAB EURO 6D TEMP (6.2)										
3100 2.0 (120PS) Turbo D S/S	8EC5 MKPF	1770	1170	2940	1500	1800	2500	5000	30,425.00	31,323.33

S/S = Start/Stop.

Please note: On-the-road recommended retail prices (RRP) include number plates and delivery to Retailer of £583.33 exc. VAT (£700.00 inc. VAT), 12 months' Vehicle Excise Duty (£260.00) and new vehicle first registration fee of £55.00 (correct at time of publication). Excludes fuel and insurance.

All Vivaro models include BlueInjection. Vehicles with BlueInjection technology will need regular AdBlue® top-ups also between servicing requirements. An indicator integrated into the on-board computer will warn you when you need to top up. More information under www.vauxhall.co.uk/blueinjection. In accordance with regulations R (EC) No. 715/2007 and R (EC) No. 692/2008 (in the versions respectively applicable).

Gross plated weights (including axle weights) quoted on the vehicle plate are to UK plated weight specification and must never be exceeded. Unbraked towing weight 750kg - all models.

\*Minimum Mass for standard vehicles include coolant, oil and 90% full fuel tank. They will vary according to the vehicle specification (including trim, options and accessories) with a corresponding variation in payload...

## NEW VIVARO PLATFORM CAB PRICES/WEIGHTS

		Provis	ional*		Plated w	eights (kg)				
	Pack Code	Minimum Mass (kg)**	Maximum indicative payload (kg)*	Gross Vehicle Weights (GVW) (kg)	Front axle	Rear axle	Towing weights (kg) Braked	Plated Gross Combination Weights (GCW) (kg)	Price (£) exc. VAT	On-the-road RRP (£) exc. VAT
L1 EDITION PLATFORM CAB EURO 6D TEMP (6.	.2)									
3100 2.0 (120PS) Turbo D S/S	8C03 MKPG	1483	1617	3100	1500	1800	N/A	3100	22,980.00	23,878.33

#### \*All Minimum Mass and Payload measurements are provisional and subject to change.

S/S = Start/Stop.

Please note: On-the-road recommended retail prices (RRP) include number plates and delivery to Retailer of £583.33 exc. VAT (£700.00 inc. VAT), 12 months' Vehicle Excise Duty (£260.00) and new vehicle first registration fee of £55.00 (correct at time of publication). Excludes fuel and insurance.

All Vivaro models include BlueInjection. Vehicles with BlueInjection technology will need regular AdBlue® top-ups also between servicing requirements. An indicator integrated into the on-board computer will warn you when you need to top up. More information under www.vauxhall.co.uk/blueinjection. In accordance with regulations R (EC) No. 715/2007 and R (EC) No. 692/2008 (in the versions respectively applicable).

Gross plated weights (including axle weights) quoted on the vehicle plate are to UK plated weight specification and must never be exceeded.

<sup>\*\*</sup>Minimum Mass for standard vehicles include coolant, oil and 90% full fuel tank. They will vary according to the vehicle specification (including trim, options and accessories) with a corresponding variation in payload.

	NEDC F	,	WLTP Fuel economy mpg (litres/100km)#						
					Combined Combined				
	Urban	Extra-urban	Combined	CO₂ (g/km)#	Low	High	High	Low	
L1 EDITION PANEL VAN EURO 6D TEMP (6.2)	·								
2700 1.5 (100PS) Turbo D S/S	52.3 (5.4)	60.1 (4.7)	57.6 (4.9)	130	38.1 (7.4)	44.8 (6.3)	194	165	
2700 1.5 (120PS) Turbo D S/S	56.5 (5.0)	61.4 (4.6)	60.1 (4.7)	125	40.9 (6.9)	47.0 (6.0)	181	159	
2900 1.5 (100PS) Turbo D S/S	52.3 (5.4)	60.1 (4.7)	56.5 (5.0)	131	38.2 (7.4)	44.8 (6.3)	194	165	
3100 2.0 (120PS) Turbo D S/S	46.3 (6.1)	57.6 (4.9)	52.3 (5.4)	144	35.3 (8.0)	40.3 (7.0)	211	183	
L1 DYNAMIC PANEL VAN EURO 6D TEMP (6.2)									
2700 1.5 (100PS) Turbo D S/S	52.3 (5.4)	60.1 (4.7)	57.6 (4.9)	130	38.1 (7.4)	44.8 (6.3)	194	165	
2700 1.5 (120PS) Turbo D S/S	56.5 (5.0)	61.4 (4.6)	60.1 (4.7)	125	40.9 (6.9)	47.0 (6.0)	181	159	
2900 1.5 (100PS) Turbo D S/S	52.3 (5.4)	60.1 (4.7)	56.5 (5.0)	131	38.2 (7.4)	44.8 (6.3)	194	165	
3100 2.0 (120PS) Turbo D S/S	46.3 (6.1)	57.6 (4.9)	52.3 (5.4)	142	35.3 (8.0)	40.3 (7.0)	211	183	
L1 SPORTIVE PANEL VAN EURO 6D TEMP (6.2)									
2700 1.5 (100PS) Turbo D S/S	52.3 (5.4)	60.1 (4.7)	57.6 (4.9)	130	38.1 (7.4)	44.8 (6.3)	194	165	
2700 1.5 (120PS) Turbo D S/S	56.5 (5.0)	61.4 (4.6)	60.1 (4.7)	125	40.9 (6.9)	47.0 (6.0)	181	159	
2900 1.5 (100PS) Turbo D S/S	52.3 (5.4)	60.1 (4.7)	56.4 (5.0)	131	38.1 (7.4)	44.8 (6.3)	194	165	
3100 2.0 (120PS) Turbo D S/S automatic	46.3 (6.1)	55.3 (5.1)	52.3 (5.4)	144	34.4 (8.2)	39.8 (7.1)	215	187	
3100 2.0 (120PS) Turbo D S/S	46.3 (6.1)	57.6 (4.9)	52.3 (5.4)	142	35.3 (8.0)	40.3 (7.0)	211	183	
3100 2.0 (150PS) Turbo D S/S	48.7 (5.8)	57.6 (4.9)	54.3 (5.2)	138	36.2 (7.8)	41.5 (6.8)	206	180	

#### S/S = Start/Stop.

For fuel economy and CO<sub>2</sub> two sets of data are provided. All engines are validated to emissions standard Euro 6D Temp (6.2) which uses the newer WLTP cycle. This cycle is intended to be a closer representation to economy achieved in the real world and is included for this transparency. NEDC figures are not from the older cycle but in fact are a derived back-correlation calculation from the WLTP test data. Some systems and protocols such as the 2020 CO<sub>2</sub> target will use this figure, and hence it is included for this, and also to enable comparison to outgoing models.

#Fuel consumption and CO<sub>2</sub> emission data are determined using the Worldwide harmonised Light vehicles Test Procedure (WLTP), and the relevant values are translated back to allow the comparability into NEDC, according to regulations R (EC) No. 715/2007, R (EU) No. 2017/1153 and R (EU) No. 2017/1151. The values do not take into account in particular use and driving conditions, equipment or options and may vary depending on the format of tyres. For more information on official fuel consumption and CO<sub>2</sub> emission values, please read the guidelines at http://vanfueldata.dft.gov.uk/

<sup>##</sup>Fuel consumption and CO2 emission data are determined according to the WLTP test cycle. Full data relating to WLTP test cycles can be found at: www.vauxhall.co.uk/wltp

	NEDC F	uel economy mpg (litres	/100km)#		WLTP Fuel economy	#		
					Combined	Combined	CO <sub>2</sub> (	(g/km)##
	Urban	Extra-urban	Combined	CO₂ (g/km)#	Low	High	High	Low
L1 ELITE PANEL VAN EURO 6D TEMP (6.2)	·							
2700 1.5 (120PS) Turbo D S/S	55.4 (5.1)	60.1 (4.7)	57.6 (4.9)	125	40.9 (6.9)	47.0 (6.0)	181	159
3100 2.0 (120PS) Turbo D S/S	46.3 (6.1)	57.6 (4.9)	52.3 (5.4)	142	35.3 (8.0)	40.3 (7.0)	211	183
3100 2.0 (150PS) Turbo D S/S	47.9 (5.9)	56.4 (5.0)	52.3 (5.4)	138	36.2 (7.8)	41.5 (6.8)	206	180
3100 2.0 (180PS) Turbo D S/S automatic	45.5 (6.2)	55.3 (5.1)	51.3 (5.5)	145	35.3 (8.0)	40.9 (6.9)	209	183
L2 EDITION PANEL VAN EURO 6D TEMP (6.2)	·			·				
2900 1.5 (100PS) Turbo D S/S	50.4 (5.6)	57.6 (4.9)	55.3 (5.1)	135	38.1 (7.4)	44.8 (6.3)	194	16
3100 2.0 (120PS) Turbo D S/S	44.1 (6.4)	54.3 (5.2)	50.4 (5.6)	148	35.3 (8.0)	40.3 (7.0)	211	183
L2 DYNAMIC PANEL VAN EURO 6D TEMP (6.2)	·			`				
2900 1.5 (100PS) Turbo D S/S	50.4 (5.6)	57.6 (4.9)	55.3 (5.1)	135	38.1 (7.4)	44.8 (6.3)	194	16
3100 2.0 (120PS) Turbo D S/S	44.1 (6.4)	54.3 (5.2)	50.4 (5.6)	148	35.3 (8.0)	40.3 (7.0)	211	183
L2 SPORTIVE PANEL VAN EURO 6D TEMP (6.2)								
2900 1.5 (100PS) Turbo D S/S	50.4 (5.6)	57.6 (4.9)	55.3 (5.1)	135	38.1 (7.4)	44.8 (6.3)	194	165
3100 2.0 (120PS) Turbo D S/S	44.1 (6.4)	54.3 (5.2)	50.4 (5.6)	148	35.3 (8.0)	40.3 (7.0)	211	183
3100 2.0 (150PS) Turbo D S/S	48.7 (5.8)	55.3 (5.1)	52.3 (5.4)	143	36.2 (7.8)	41.5 (6.8)	206	180
L2 ELITE PANEL VAN EURO 6D TEMP (6.2)	·							
3100 2.0 (120PS) Turbo D S/S	44.1 (6.4)	54.3 (5.2)	50.4 (5.6)	148	35.3 (8.0)	40.3 (7.0)	211	183

#### S/S = Start/Stop.

For fuel economy and CO<sub>2</sub> two sets of data are provided. All engines are validated to emissions standard Euro 6D Temp (6.2) which uses the newer WLTP cycle. This cycle is intended to be a closer representation to economy achieved in the real world and is included for this transparency. NEDC figures are not from the older cycle but in fact are a derived back-correlation calculation from the WLTP test data. Some systems and protocols such as the 2020 CO<sub>2</sub> target will use this figure, and hence it is included for this, and also to enable comparison to outgoing models.

#Fuel consumption and CO<sub>2</sub> emission data are determined using the Worldwide harmonised Light vehicles Test Procedure (WLTP), and the relevant values are translated back to allow the comparability into NEDC, according to regulations R (EC) No. 715/2007, R (EU) No. 2017/1153 and R (EU) No. 2017/1151. The values do not take into account in particular use and driving conditions, equipment or options and may vary depending on the format of tyres. For more information on official fuel consumption and CO<sub>2</sub> emission values, please read the guidelines at http://vanfueldata.dft.gov.uk/

<sup>##</sup>Fuel consumption and CO<sub>2</sub> emission data are determined according to the WLTP test cycle. Full data relating to WLTP test cycles can be found at: www.vauxhall.co.uk/wltp

	NEDC F	uel economy mpg (litres	s/100km)#		WLTP Fuel economy	y mpg (litres/100km)#	<b>‡</b>	
					Combined	Combined	CO <sub>2</sub> (	g/km)##
	Urban	Extra-urban	Combined	CO₂ (g/km)#	Low	High	High	Low
L1 EDITION DOUBLECAB EURO 6D TEMP (6.2)				·				
3100 2.0 (120PS) Turbo D S/S	44.1 (6.4)	55.3 (5.1)	50.4 (5.6)	148	35.3 (8.0)	40.3 (7.0)	211	183
L1 SPORTIVE DOUBLECAB EURO 6D TEMP (6.2)				*				
3100 2.0 (120PS) Turbo D S/S	44.1 (6.4)	55.3 (5.1)	50.4 (5.6)	148	35.3 (8.0)	40.3 (7.0)	211	183
3100 2.0 (120PS) Turbo D S/S automatic	46.3 (6.1)	55.3 (5.1)	52.3 (5.4)	144	34.4 (8.2)	39.8 (7.1)	215	187
3100 2.0 (150PS) Turbo D S/S	48.7 (5.8)	55.3 (5.1)	52.3 (5.4)	142	36.2 (7.8)	41.5 (6.8)	206	180
L1 ELITE DOUBLECAB EURO 6D TEMP (6.2)				·				
3100 2.0 (120PS) Turbo D S/S	44.1 (6.4)	55.3 (5.1)	50.4 (5.6)	148	35.3 (8.0)	40.3 (7.0)	211	183
3100 2.0 (150PS) Turbo D S/S	45.6 (6.2)	54.3 (5.2)	51.3 (5.5)	142	36.2 (7.8)	41.5 (6.8)	206	180
3000 2.0 (180PS) Turbo D S/S automatic	45.6 (6.2)	55.3 (5.1)	51.3 (5.5)	145	35.3 (8.0)	40.9 (6.9)	209	183
L2 EDITION DOUBLECAB EURO 6D TEMP (6.2)								
3100 2.0 (120PS) Turbo D S/S	44.1 (6.4)	54.3 (5.2)	50.4 (5.6)	148	35.3 (8.0)	40.3 (7.0)	211	183
L2 SPORTIVE DOUBLECAB EURO 6D TEMP (6.2)				·				
3100 2.0 (120PS) Turbo D S/S	44.1 (6.4)	54.3 (5.2)	50.4 (5.6)	148	35.3 (8.0)	40.3 (7.0)	211	183
L2 ELITE DOUBLECAB EURO 6D TEMP (6.2)								
3100 2.0 (120PS) Turbo D S/S	44.1 (6.4)	54.3 (5.2)	50.4 (5.6)	148	35.3 (8.0)	40.3 (7.0)	211	183

#### S/S = Start/Stop.

For fuel economy and CO<sub>2</sub> two sets of data are provided. All engines are validated to emissions standard Euro 6D Temp (6.2) which uses the newer WLTP cycle. This cycle is intended to be a closer representation to economy achieved in the real world and is included for this transparency. NEDC figures are not from the older cycle but in fact are a derived back-correlation calculation from the WLTP test data. Some systems and protocols such as the 2020 CO<sub>2</sub> target will use this figure, and hence it is included for this, and also to enable comparison to outgoing models.

#Fuel consumption and CO<sub>2</sub> emission data are determined using the Worldwide harmonised Light vehicles Test Procedure (WLTP), and the relevant values are translated back to allow the comparability into NEDC, according to regulations R (EC) No. 715/2007, R (EU) No. 2017/1153 and R (EU) No. 2017/1151. The values do not take into account in particular use and driving conditions, equipment or options and may vary depending on the format of tyres. For more information on official fuel consumption and CO<sub>2</sub> emission values, please read the guidelines at http://vanfueldata.dft.gov.uk/

<sup>##</sup>Fuel consumption and CO2 emission data are determined according to the WLTP test cycle. Full data relating to WLTP test cycles can be found at: www.vauxhall.co.uk/wltp

	NEDC F	uel economy mpg (litres	WLTP Fuel econom	‡				
	Urban	Extra-urban	Combined	CO₂ (g/km)#	Combined Combined Low High		CO₂ (g/km)## High Low	
L1 EDITION PLATFORM CAB EURO 6D TEMP (6.2)				,				
3100 2.0 (120PS) Turbo D S/S	tbc	tbc	tbc	142-152	35.3 (8.0)	40.3 (7.0)	211	183

#### S/S = Start/Stop.

For fuel economy and CO2 two sets of data are provided. All engines are validated to emissions standard Euro 6D Temp (6.2) which uses the newer WLTP cycle. This cycle is intended to be a closer representation to economy achieved in the real world and is included for this transparency. NEDC figures are not from the older cycle but in fact are a derived back-correlation calculation from the WLTP test data. Some systems and protocols such as the 2020 CO2 target will use this figure, and hence it is included for this, and also to enable comparison to outgoing models.

#Fuel consumption and CO<sub>2</sub> emission data are determined using the Worldwide harmonised Light vehicles Test Procedure (WLTP), and the relevant values are translated back to allow the comparability into NEDC, according to regulations R (EC) No. 715/2007, R (EU) No. 2017/1153 and R (EU) No. 2017/1151. The values do not take into account in particular use and driving conditions, equipment or options and may vary depending on the format of tyres. For more information on official fuel consumption and CO<sub>2</sub> emission values, please read the guidelines at http://vanfueldata.dft.gov.uk/

##Fuel consumption and CO2 emission data are determined according to the WLTP test cycle. Full data relating to WLTP test cycles can be found at: www.vauxhall.co.uk/wltp

<sup>\*</sup>Provisional data.

SAFETY	Option code	Edition	Dynami	Sportive	Elite	Price (£) exc. VAT	Price (£) inc. VAT
Driver Safety Pack							
<ul> <li>Semi-adaptive cruise control</li> <li>Forward collision alert with automatic emergency braking and pedestrian detection</li> <li>3.5-inch colour information display</li> <li>Head-up display (Elite models only)</li> <li>On Sportive, if ordered in combination with Multimedia Navi Pro, will also include head-up display</li> </ul>	B26		0	0	0	990.00	1,188.00
Airbag							
Driver and front passengers' airbag: • Front passengers' airbag with deactivation switch		•	•	•	•		
<ul> <li>Driver and front passengers' curtain and side-impact airbags, front passenger's airbag with deactivation switch</li> <li>Standard on Doublecab models. Not available on Platform Cab models.</li> </ul>	AYO	0	0	0	0	150.00	180.00
Stability  Electronic Stability Programme-plus (ESP-plus) with traction control – Works in conjunction with the vehicle's electronic braking and engine systems to keep the vehicle stable in many different situations. ESP monitors a variety of inputs to determine when the vehicle starts to lose traction, it can then immediately respond by varying the brake pressure between up to three wheels and adjust the engine output to help correct the loss of traction and improve stability.		•	•	•	•		
Tyre pressure	UJO					50.00	60.00
• Tyre pressure monitoring system – Not available when the Worksite Pack option is specified.	030		0		0	50.00	60.00
Braking							
Four-channel Anti-lock Braking System (ABS) – Prevents the vehicle's wheels from locking up under heavy braking by momentarily reducing brake pressure at the appropriate wheel, ensuring that you can maintain control of the steering.  Emergency brake assist – When emergency braking is detected the vehicle automatically applies the maximum possible braking assistance.  Electronic brakeforce distribution – Automatically apportions the optimum braking force to each wheel.  Hill start assist – Briefly maintains rear brake pressure to stop the vehicle rolling back on an incline.		•	•	•	•		

SAFETY CONTINUED	Option code	Edition	Dynamic	Sportive	Elite	Price (£) exc. VAT	Price (£) inc. VAT
Bulkhead  • Full-height steel bulkhead without window – Standard on Panel Van.		•	•				
• Full-height ABS plastic bulkhead with window – Doublecab only.				•	•		
Folding bulkhead with integrated steel-framed mesh – Doublecab only.		•					
• Full-height steel bulkhead with window – Panel Van.	AX9	0	0	0	0	150.00	180.00
FlexCargo load-through bulkhead - Panel Van only  • Dual front passengers' seat • Load-through bulkhead	ATM	0		•	•	425.00	510.00
SECURITY				•		•	
Features • Electronic engine deadlock immobiliser • Steering column lock • Lockable fuel filler cap • Anti-theft spare wheel cradle		•	•	•	•		
Remote control door locking (features depending on body type)  • Remote control door locking • Two keys with integral remote • Door deadlocks • Selective door locking		•	•	•	•		
Keyless open and start  • Keyless open and start	ATH		0	0	0	200.00	240.00
Security alarm system • System monitors doors, tailgate, bonnet and the passenger compartment	PS6	0	•	•	•	170.00	204.00

DRIVER ASSISTANCE	Option code	Edition	Dynamic	Sportive	Elite	Price (£) exc. VAT	Price (£) inc. VAT
Visibility Pack	Y74					200.00	240.00
• Laminated acoustic windscreen • Rain-sensitive windscreen wipers • Automatic lighting control						200.00	
Driver Assistance Pack							
<ul> <li>Lane keep assist with lane departure warning</li> <li>Speed sign recognition with intelligent speed adaptation</li> <li>High beam assist</li> <li>Driver drowsiness system</li> <li>White text Instrument panel</li> </ul>	E9A						
Multi-function trip computer • Trip odometer • Vehicle range based on remaining fuel • Average speed • Average fuel economy • Instantaneous fuel economy • Driving time		•	•	•	•		
Parking assistance • Rear parking distance sensors	UD7	0	•	•		200.00	240.00
• Front and rear parking distance sensors • Side blind spot alert • Front fog lights • Electrically folding door mirrors	UD5	0	0	0	•	400.00	480.00
• Rear-view camera – requires UD7 on Edition models.	UVC	0				530.00	636.00
• Panoramic rear-view camera – requires UD5 on Dynamic/Sportive models.	UL3		0	0	0	700.00	840.00
Cruise control, speed limiter	K34	•	•	•	•		
Instrumentation • Speedometer • Rev counter • Fuel gauge with low fuel warning light • Fuel economy gauge • Coolant temperature warning light		•	•	•	•		

DRIVER ASSISTANCE CONTINUED	Option code	Edition	Dynamie	Sportive	Elite	Price (£) exc. VAT	Price (£) inc. VAT
IntelliGrip Pack							
For those drivers who regularly take their vehicle off road, this pack helps the driver cope with whatever conditions they encounter. IntelliGrip traction control is designed to increase grip in difficult conditions without the additional weight of a conventional four-wheel drive system. It's an innovative grip control system that provides improved traction on certain terrain and conditions through a combination of optimised torque distribution and limited wheel spin, managed through the electronic stability programme.	H4H	0	0	0	0	660.00	792.00
<ul> <li>IntelliGrip: A choice of five selectable modes to suit the driving conditions: ESP on, ESP off, snow, mud, sand</li> <li>Only available when 17-inch wheels are specified for Edition/Dynamic/Sportive models.</li> </ul>							
Worksite Pack							
• Underride protection • Increased ground clearance (+25mm) – Not available on 2700 models or 1.5 (120PS) Turbo D models.	HMG	0	0	0		375.00	450.00
COMFORT							
Comfort • Reach and rake-adjustable steering wheel • Facia-mounted gear lever • Floor-mounted handbrake lever • Inertia-reel lap and diagonal seatbelts • Height-adjustable outer front seatbelts • Cab headliner – Excludes Doublecab Edition models.		•	•	•	•		

SEATING	Option code	Edition	Dynamic	Sportive	Elite	Price (£) exc. VAT	Price (£) inc. VAT
Driver's seat  • Height • Reach • Backrest recline • Lumbar adjustment • Driver's seat armrest • Padded head restraint		•	•	•	•		
Dual front passengers' seat with underseat storage  • Fixed position bench seat and backrest • Height-adjustable front padded head restraints		•	•	•	•		
Single front passenger's seat  • Reach • Backrest recline • Padded head restraint  – Includes 4-way adjustable driver's seat in lieu of 6-way adjustable.	AE1	N/C				No-cos	t option
• Reach • Backrest recline • Padded head restraint • Folding backrest • Passenger's seat armrest	AQR		N/C	N/C	N/C	No-cos	t option
Seat trim  • Curitiba Tritone Grey cloth inert with Carla black vinyl side bolsters – Panel Van.		•	•	•	•		
• Carla black vinyl – Doublecab.		•					
• Curitiba Tritone Grey cloth – Doublecab.				•	•		
REAR SEATING - DOUBLECAB		-					
Doublecab second-row seating							,
<ul> <li>Three-individually contoured rear seats – Not equipped with ISOFIX child seat mountings.</li> <li>Inertia-reel lap and diagonal seatbelts</li> <li>Folding seat/upper mesh bulkhead</li> <li>Padded head restraints</li> </ul>		•					
<ul> <li>Three-individually contoured rear seats – Not equipped with ISOFIX child seat mountings.</li> <li>Inertia-reel lap and diagonal seatbelts</li> <li>Underseat storage</li> <li>12-volt accessory socket</li> <li>Padded head restraints</li> </ul>				•	•		

CABIN STORAGE	Option code	Edition	Dynamic	Sportive	Elite	Price (£) exc. VAT	Price (£) inc. VAT
Facia storage  • Upper glovebox • Open lower glovebox with 12v socket and aux-in facility • Lower shelf • A4 storage compartment on top of facia  • Open storage compartments in facia • Two drinks holders on top of facia • Storage pocket in front of gear lever		•	•	•	•		
Front door pockets  • Three separate compartments in each door		•	•	•	•		
INFOTAINMENT							
<ul> <li>Radio BT</li> <li>Onboard features: <ul> <li>AM/FM stereo radio • DAB Digital radio • RDS with Traffic Programme • 20 watts per channel output • Four speakers (eight on Doublecab models)</li> </ul> </li> <li>Media connections: <ul> <li>USB connection with iPod control • Bluetooth® A2DP audio streaming (Advanced Audio Distribution Profile)</li> </ul> </li> <li>Mobile phone portal: <ul> <li>Bluetooth® connectivity • Handsfree calls via steering wheel controls • Vehicle microphone</li> </ul> </li> </ul>		•					
Multimedia Onboard features:  -7-inch colour touchscreen • AM/FM stereo radio with 25 Station presets • DAB Digital radio • RDS with Traffic Programme  • 20 watts per channel output • Four speakers (eight on Doublecab models)  Media connections:  • USB connection with iPod control • Bluetooth® A2DP audio streaming (Advanced Audio Distribution Profile)  Mobile phone portal:  • Bluetooth® connectivity • Handsfree calls via steering wheel controls • Vehicle microphone  • Phone book access - Contacts/last calls/missed calls etc. are mirrored on the display and are easily navigated using the touchscreen (features dependent on mobile phone).  • Bluetooth® connectivity • Handsfree calls via steering wheel controls • Vehicle microphone  Smartphone interface:  • Apple CarPlay™  • Android Auto™ - Smartphone projection that allows operations via voice command, touchscreen and buttons to control apps and music playback.	iO5	0	•	•		400.00	480.00

INFOTAINMENT CONTINUED	Option code	Edition	Dynamic	Sportive	Elite	Price (£) exc. VAT	Price (£) inc. VAT
Multimedia Navi Pro Onboard features:  • 7-inch colour touchscreen • AM/FM stereo radio with 15 Station presets • DAB Digital radio • RDS with Traffic Programme  • 20 watts per channel output • Four speakers (eight on Doublecab models)  Navigation features:  • Satellite navigation system • 3D street level mapping • European coverage • Structured or one-box destination entry  • Points-of-interest search • Eco routing • Map updates via USB  Wi-fi enabled connected navigation features:  • Three years subscription to TomTom Live* • On-line navigation services provided by TomTom® include: • TomTom® live traffic updates	iO6						
<ul> <li>Local weather information • Nearby fuel station display • Local address search and contact info for points of interest</li> <li>Media connections:         <ul> <li>USB connection with iPod control • Bluetooth® A2DP audio streaming (Advanced Audio Distribution Profile)</li> </ul> </li> <li>Mobile phone portal:         <ul> <li>Bluetooth® connectivity • Handsfree calls via steering wheel controls • Vehicle microphone</li> <li>Phone book access - Contacts/last calls/missed calls etc. are mirrored on the display and are easily navigated using the touchscreen (features dependent on mobile phone).</li> </ul> </li> <li>Smartphone interface:         <ul> <li>Apple CarPlay™</li> <li>Android Auto™ - Smartphone projection that allows operations via voice command, touchscreen and buttons to control apps and music playback.</li> </ul> </li> </ul>	i06		0	0		200.00	240.00
Additional features		•	•	•	•		
• Steering column mounted audio controls • Flexible roof-mounted aerial							
Vauxhall Connect							

<sup>\*</sup>Additional terms and conditions apply to connected services, including customer acceptance of location sharing prior to activation.

HEATING AND VENTILATION	Option code	Edition	Dynamic	Sportive	Elite	Price (£) exc. VAT	Price (£) inc. VAT
Air conditioning  • Air recirculation facility • Pollen filter • Illuminated controls • Chilled glovebox facility	C60	0	•	•	•	800.00	960.00
Electronic climate control  LCD temperature display • Automatic air direction and fan speed with manual override  Illuminated controls • Pollen filter • Chilled glovebox facility	CJ2		0	0	0	500.00	600.00
LOAD ACCESS							
Side access - Panel Van only Nearside and offside side-access door: • Nearside sliding side-access door • Offside sliding side-access door • Unglazed		•	•	•	•		
Nearside and offside access  Nearside and offside side-access door with fixed windows - Standard on Doublecab:  • Fixed window to nearside side-access door • Fixed window to offside side-access door	8P9	0	0	0	0	100.00	120.00
Nearside and offside side-access door with sliding windows – Doublecab only: • Sliding window to nearside side-access door • Sliding window to offside side-access door	5B0	0				650.00	780.00
Handsfree electrically operated sliding side-access doors – Panel Van only.  • Keyless open and start • Auto anti-dazzle rear-view mirror	DFO		0	0	0	1,125.00	1,350.00
Rear access Rear solid doors: • Twin rear doors • 90°/180° opening		•	•	•	•		
Rear glazed doors: • Glazed rear doors • 90°/180° opening • Heated rear windows with wash/wipe facility	J1X	0	0	0	0	200.00	240.00
Tailgate: • Glazed tailgate • Heated rear windows with wash/wipe facility	J1U	0	0	0	0	200.00	240.00

LOAD RESTRAINT	Option code	Edition	Dynamic	Sportive	Elite	Price (£) exc. VAT	Price (£) inc. VAT
Load anchorage • Fixed floor-mounted load restraint lashing eyes – Six on L1 and 8 on L2 models.		•	•	•	•		
Load lining • 9mm untreated wooden load floor – Panel Van only. Not available when tailgate option(s) are specified.	CRJ	0	0	0	0	180.00	216.00
• 9mm coated anti-slip wooden load floor with aluminium rails – Not available on Edition Doublecab models or when tailgate option(s) are specified.	CR1	0	0	0	0	225.00	270.00
EXTERIOR LIGHTING							
Standard lighting  • Lights-on audible warning • Reversing lights • Hazard warning lights • Rear fog lights • High-level brake light  • Side-repeat indicators • Daytime running lights – LED on Sportive/Elite models.		•	•	•	•		
Front fog lights			•	•	•		
EXTERIOR CONVENIENCE/STYLING		•					
Appearance Pack							
<ul> <li>Body-colour front bumper • Body-colour rear bumper (L1 models only) • Body-colour mirror housings and door handles</li> <li>Body-colour side-protection mouldings • Chrome-effect front grille • LED daytime running lights</li> </ul>							
Windows							
• Electrically operated front windows with one-touch up/down facility							
Door mirrors							
• Foldable electrically adjustable/heated door mirrors							

Transmission  Six-speed manual gearbox: Front-wheel drive • Transverse engine/gearbox  Eight-speed automatic transmission Front-wheel drive • Transverse engine/gearbox  Replacing the traditional lever, the automatic transmission selection-mode dial/drive wheel is an innovation solution that is both elegant and intuitive. By simply twisting the dial, the following modes can be selected: • Park, for when the vehicle is stationary and the wheels are locked • Drive, for automatic forward motion • Neutral, for when the vehicle is stationary, wheels are free • Reverse, for automatic backward motion  For an extra experience of dynamism, the shift paddles for automatic transmissions are located behind the steering wheel, offering drivers an extra level of control that is highly ergonomic and intuitive. The shift paddles function in the following way: • To go up a gear, the driver must pull the right lever towards themselves • To go down a gear, the driver must pull the left lever towards themselves • Please note: only consecutive gear changes are possible.  Steering • Hydraulic power-assisted rack and pinion system • Energy absorbing steering column  Turning circles  Kerb-to-kerb  Li/L2  12.4m (40.7ft.)	Edit	:	Editio	Dynam	Sportin	Elite	Price (£) exc. VAT	Price (£) inc. VAT
Front-wheel drive • Transverse engine/gearbox  Eight-speed automatic transmission • Front-wheel drive • Transverse engine/gearbox  Replacing the traditional lever, the automatic transmission selection-mode dial/drive wheel is an innovation solution that is both elegant and intuitive.  By simply twisting the dial, the following modes can be selected: • Park, for when the vehicle is stationary and the wheels are locked • Drive, for automatic forward motion • Neutral, for when the vehicle is stationary, wheels are free • Reverse, for automatic backward motion For an extra experience of dynamism, the shift paddles for automatic transmissions are located behind the steering wheel, offering drivers an extra level of control that is highly ergonomic and intuitive. The shift paddles function in the following way: • To go up a gear, the driver must pull the right lever towards themselves • To go down a gear, the driver must pull the left lever towards themselves • Please note: only consecutive gear changes are possible.  Steering • Hydraulic power-assisted rack and pinion system • Energy absorbing steering column  Turning circles  Kerb-to-kerb  LI/L2  12.4m (40.7ft.)								
• Front-wheel drive • Transverse engine/gearbox Replacing the traditional lever, the automatic transmission selection-mode dial/drive wheel is an innovation solution that is both elegant and intuitive.  By simply twisting the dial, the following modes can be selected: • Park, for when the vehicle is stationary and the wheels are locked • Drive, for automatic forward motion • Neutral, for when the vehicle is stationary, wheels are free • Reverse, for automatic backward motion  For an extra experience of dynamism, the shift paddles for automatic transmissions are located behind the steering wheel, offering drivers an extra level of control that is highly ergonomic and intuitive. The shift paddles function in the following way: • To go up a gear, the driver must pull the right lever towards themselves • To go down a gear, the driver must pull the left lever towards themselves • Please note: only consecutive gear changes are possible.  Steering • Hydraulic power-assisted rack and pinion system • Energy absorbing steering column  Turning circles  Kerb-to-kerb  L1/L2  12.4m (40.7ft.)		'						
Replacing the traditional lever, the automatic transmission selection-mode dial/drive wheel is an innovation solution that is both elegant and intuitive.  By simply twisting the dial, the following modes can be selected:  Park, for when the vehicle is stationary and the wheels are locked  Drive, for automatic forward motion  Neutral, for when the vehicle is stationary, wheels are free  Reverse, for automatic backward motion  For an extra experience of dynamism, the shift paddles for automatic transmissions are located behind the steering wheel, offering drivers an extra level of control that is highly ergonomic and intuitive. The shift paddles function in the following way:  To go up a gear, the driver must pull the right lever towards themselves  To go down a gear, the driver must pull the left lever towards themselves  Please note: only consecutive gear changes are possible.  Steering  Hydraulic power-assisted rack and pinion system • Energy absorbing steering column  Turning circles  Kerb-to-kerb  L1/L2  12.4m (40.7ft.)								
By simply twisting the dial, the following modes can be selected:  Park, for when the vehicle is stationary and the wheels are locked  Drive, for automatic forward motion  Neutral, for when the vehicle is stationary, wheels are free  Reverse, for automatic backward motion  For an extra experience of dynamism, the shift paddles for automatic transmissions are located behind the steering wheel, offering drivers an extra level of control that is highly ergonomic and intuitive. The shift paddles function in the following way:  To go up a gear, the driver must pull the right lever towards themselves  To go down a gear, the driver must pull the left lever towards themselves  Please note: only consecutive gear changes are possible.  Steering  Hydraulic power-assisted rack and pinion system • Energy absorbing steering column  Turning circles  Kerb-to-kerb  L1/L2  12.4m (40.7ft.)								
• Park, for when the vehicle is stationary and the wheels are locked • Drive, for automatic forward motion • Neutral, for when the vehicle is stationary, wheels are free • Reverse, for automatic backward motion • For an extra experience of dynamism, the shift paddles for automatic transmissions are located behind the steering wheel, offering drivers an extra level of control that is highly ergonomic and intuitive. The shift paddles function in the following way: • To go up a gear, the driver must pull the right lever towards themselves • To go down a gear, the driver must pull the left lever towards themselves • Please note: only consecutive gear changes are possible.  Steering • Hydraulic power-assisted rack and pinion system • Energy absorbing steering column  Turning circles  Kerb-to-kerb  L1/L2  12.4m (40.7ft.)								
level of control that is highly ergonomic and intuitive. The shift paddles function in the following way:  • To go up a gear, the driver must pull the right lever towards themselves  • To go down a gear, the driver must pull the left lever towards themselves  • Please note: only consecutive gear changes are possible.  Steering  • Hydraulic power-assisted rack and pinion system • Energy absorbing steering column  Turning circles  Kerb-to-kerb  L1/L2  12.4m (40.7ft.)	•	4	<b>A</b>		•	•		
• Hydraulic power-assisted rack and pinion system • Energy absorbing steering column  Turning circles Kerb-to-kerb  L1/L2 12.4m (40.7ft.)								
Turning circles         Kerb-to-kerb           L1/L2         12.4m (40.7ft.)								
L1/L2 12.4m (40.7ft.)								
	•							
Brakes								
Front ventilated disc brakes: • 304mm x 28mm	•		•	•	•	•		
Rear disc brakes: • 290mm x 12mm								
Fuel tank • 70 litres (15.4 gallons) capacity	•		•	•	•	•		


MECHANICAL CONTINUED	Option code	Edition	Dynam	Sportiv	Elite	Price (£) exc. VAT	Price (£) inc. VAT
AdBlue® tank • 22.5 litres (4.95 gallons) capacity		•	•	•	•		
CANbus interface	WRF	0	0	0	0	90.00	108.00
• Heavy duty removable towing hook with tool (ball and hook) • Provison for tow bar • Towing connector  VX_VIV_29615	8PI	0	0	0	0	400.00	480.00
Tow bar  Removable monoblock towing ball with tool (ball)  Provison for tow bar • Towing connector  VX_VIV_29614	V76	0	0	0	0	300.00	360.00
Tow bar  Removable monoblock towing ball without tool  Provison for tow bar • Towing connector  VX_VIV_29614	VQ9	0	0	0	0	400.00	480.00

## NEW VIVARO EXTERIOR COLOURS

	Edition	Dynamic	Sportive	Elite	Price (£) exc. VAT	Price (£) inc. VAT
Jade White (G2o)  VX_COL_White_Jade_G2o	•	•	•	•		
Flaming Red (GEO)  VX_COL_FlameRed_79U  Flaming Red (GEO)	0	0			200.00	240.00
Moonstone Grey metallic (G4o)  VX_COL_MoonstoneGrey_G4o  VX_COL_QuartzGrey_G4i  VX_COL_QuartzGrey_G4i						
Cool Grey metallic (GAC)  VX_COL_CoolGrey_GAC  VX_COL_AmberRed_GoX  VX_COL_AmberRed_GoX	0	0	N/C	N/C	460.00	552.00
Rich Oak Brown metallic (GoJ)  VX_COL_RichOakBrown_GoJ  VX_COL_DiamondBlack_G70						

The colours reproduced may vary slightly from the actual paint colour. As a result they should be used as a guide only. Your Vauxhall Retailer has a comprehensive display of our paint samples.

## NEW VIVARO SPECIAL COLOURS



Additional lead-time for special paint will be confirmed at order placement (event 25). Consult Retailer for details.

The colours reproduced may vary slightly from the actual paint colour. As a result they should be used as a guide only. Your Vauxhall Retailer has a comprehensive display of our paint samples.

O = Optional at extra cost.

# NEW VIVARO WHEELS AND TYRES

	Option code	Edition	Dynamic	Sportive	Elite	Price (£) exc. VAT	Price (£) inc. VAT
Full-size spare wheel		•	•	•	•		
All-season tyres • 215/65 R 17 – Only available when 17-inch wheels are specified.	Q40	0	0	0	0	200.00	240.00
Tyre inflation kit in lieu of spare wheel	KTi	N/C	N/C	N/C	N/C	No-cos	t option
16-inch steel wheels with centre cap  • 215/65 R 16 tyres  16-inch steel wheels with full-diameter wheel trims  • 215/65 R 16 tyres  VX_VIV_29646_RBK							
17-inch silver alloy wheels  • 215/60 R 17 tyres  • Locking wheel bolts	RVF		0	0		400.00	480.00

# NEW VIVARO WHEELS AND TYRES

	Option code	Edition	Dynamic	Sportive	Elite	Price (£) exc. VAT	Price (£) inc. VAT
17-inch diamond-cut alloy wheels  • 215/60 R 17 tyres  • Locking wheel bolts	WQX				0	100.00	120.00
17-inch steel wheels with centre cap • 215/60 R 17 tyres  VX_VIV_29656	RS9	0				120.00	144.00
17-inch steel wheels with full-diameter wheel trims • 215/60 R 17 tyres  VX_VIV_29657	RVE		0	0		200.00	240.00

# NEW VIVARO DIESEL ENGINES

Engine	1.5 (100PS) Turbo D Start/Stop BlueInjection	1.5 (120PS) Turbo D Start/Stop BlueInjection	2.0 (120PS) Turbo D Start/Stop BlueInjection
Capacity	1499cc	1499cc	1997cc
Maximum power	100PS (75kW) @ 3500rpm	120PS (88kW) @ 3500rpm	120PS (88kW) @ 3500rpm
Maximum torque	270Nm (184 lb.ft.) @ 1600rpm	300Nm (221 lb.ft.) @ 1750rpm	340Nm (251 lb.ft.) @ 2000rpm
Configuration	4 cylinders, 4 valves per cylinder, double overhead camshafts	4 cylinders, 4 valves per cylinder, double overhead camshafts	4 cylinders, 4 valves per cylinder, double overhead camshafts
Emission compliance	Euro 6D TEMP (6.2)	Euro 6D TEMP (6.2)	Euro 6D TEMP (6.2)
Service interval	25,000 miles or 2 years (whichever occurs sooner)	25,000 miles or 2 years (whichever occurs sooner)	30,000 miles or 2 years (whichever occurs soone

Engine	2.0 (150PS) Turbo D Start/Stop BlueInjection	2.0 (180PS) Turbo D Start/Stop BlueInjection	
Capacity	1997cc	1997cc	
Maximum power	150PS (110kW) @ 3500rpm	180PS (130kW) @ 3500rpm	
Maximum torque	370Nm (273 lb.ft.) @ 2000rpm	400Nm (295 lb.ft.) @ 2000rpm	
Configuration	4 cylinders, 4 valves per cylinder, double overhead camshafts	4 cylinders, 4 valves per cylinder, double overhead camshafts	
Emission compliance	Euro 6D TEMP (6.2)	Euro 6D TEMP (6.2)	
Service interval	30,000 miles or 2 years (whichever occurs sooner)	30,000 miles or 2 years (whichever occurs sooner)	

# NEW VIVARO DIMENSIONS

Loadspace Dimensions	L1	L2
Maximum length at load floor – Panel Van	2512 (98.9)	2862 (112.7)
Mid-height load length – Panel Van	2185 (86.0)	2535 (99.8)
Maximum length with load-through facility maximum length to front footwell – Panel Van	3674 (144.6)	4024 (158.4)
Maximum length at load floor – Doublecab	2017 (79.4)	2365 (93.1)
Mid-height load length behind rear seats – Doublecab	1352 (53.3)	1700 (66.9)
Maximum length at load floor – Doublecab with folding bulkhead (bench seat down)	2018 (79.5)	2367 (93.2)
Maximum length at load floor – Doublecab with folding bulkhead (bench seat folded up)	2029 (79.9)	2376 (93.5)
Maximum width	1636 (64.4)	1636 (64.4)
Width between wheel arches	1258 (49.5)	1258 (49.5)
Maximum height	1397 (55.0)	1397 (55.0)
Loadspace Access millimetres (inches)		
Side door aperture height	1241 (48.8)	1241 (48.8)
Side door aperture width	935 (36.8)	935 (36.8)
Rear door aperture height	1220 (48.0)	1220 (48.0)
Rear door aperture width	1282 (50.5)	1282 (50.5)
Loading height – Maximum	613 (24.1)	633 (24.9)
Loading height – Minimum	544 (21.4)	600 (23.6)

Loadspace Volumes cu.m (cu.ft.)	L1	L2
Panel Van	5.3 (187.2)	6.1 (215.4)
Panel Van with load-through facility	5.8 (204.8)	6.6 (233.1)
Doublecab	3.2 (113.0)	4.0 (141.3)
Doublecab with folding bulkhead	4.7 (166.0)	5.5 (194.2)
Exterior dimensions		
Overall length	4959 (129.0)	5309 (209.0)
Width – including door mirrors	2204 (86.8)	2204 (86.8)
Width – excluding door mirrors	1920 (75.6)	1920 (75.6)
Height – standard payload	1905 (75.0)	_
Height – increased payload	1940 (76.4)	1935 (76.2)
Height – Platform Cab	1930 (76.0)	_
Wheelbase	3275 (129.0)	3275 (129.0)
Front overhang	881 (34.7)	881 (34.7)
Rear overhang	803 (31.6)	1153 (45.4)
Ground clearance	150 (5.9)	150 (5.9)

## NEW MOVANO RANGE HIGHLIGHTS





### EDITION PANEL VAN

#### Standard features include:

#### Infotainment:

- AM/FM/DAB digital radio CD/MP3 Player
- Bluetooth® connectivity
- USB audio connection with iPod control
- Two 15-watt speakers
- RDS with Traffic Programme

### Safety/security:

- Driver's airbag
- Height-adjustable outer front seatbelts
- Nearside blind spot/junction mirror (in front passenger sunvisor)
- Wide-angle mirror on driver's side
- Electronic stability programme with traction control
- Side wind assist
- Anti-lock braking system
- Full-height steel bulkhead
- Electronic engine deadlock immobiliser
- Remote control central door deadlocking with selective door locking
- Automatic lighting control with tunnel detection
- Internal lockable cargo doors
- Under-floor spare wheel storage Wind down only when rear doors opened

### Interior convenience/styling:

- Height-adjustable steering wheel
- Three-way adjustable driver's seat with armest
- Dual front passengers' bench seat
- 12-volt accessory socket
- Overhead storage shelf and 11L lidded glovebox
- Floor-mounted, load-securing eyes

### **Exterior convenience/styling:**

- Electrically operated front windows
- Foldable electrically adjustable/ heated mirrors
- Easy access nearside sliding side-access door
- Unglazed rear doors

#### Mechanical:

- 80-litre fuel tank
- 26-litre AdBlue tank
- 95Ah maintenance-free battery (105Ah on Tecshift models)
- 185A alternator

### **Doublecab models additionally feature:**

- Fixed windows to standard nearside sliding side-access door and opposite body panel
- Dual front passengers' multi-function office bench seat, featuring flat-folding backrest with twin drinks holders, flat work surface, swivelling tray and underseat storage
- Four-individually contoured rear seats
- Inertia-reel lap and diagonal seatbelts
- Padded head restraints
- Full-length tray under rear seat cushion
- Full-height ABS plastic bulkhead with window



### **MINIBUS**

### **Features over Panel Van:**

- All seats and mountings tested to M1 standards
- 14-individual rear passenger seats
- Individual saloon lighting for all rear seats
- Illuminated rear passenger walkway
- Overhead storage and coat racks in rear passenger area
- Retracting side step
- Fixed window to standard nearside side-access door
- Fixed window to opposite body panel
- Rear glazed doors
- Rear glazed side panels



## CHASSIS/CREW/ PLATFORM CAB MODELS

Chassis Cab, Crew Cab and Platform Cab models provide the perfect base for one of three factory-built conversions: Tipper, Dropside or Box Van. They also provide an excellent base for a wide variety of specialist body conversions.

#### **Chassis/Crew Cab:**

- Box section chassis rails
- Wide top sections with built-in mounting points
- Rear under-run bar (4500 models only)
- Crew Cab models additionally feature a four passenger rear bench seat with underseat storage

#### **Platform Cab:**

Ideal for those conversions requiring a low floor and walk-through access from the cab.

			Fuel e	conomy mpg (litres/10	Okm)#			
	Minimum Mass (kg)*	Maximum Payload (kg)*	Urban driving	Extra-urban driving	Combined figure	CO <sub>2</sub> (g/km)#	Price (£) exc. VAT	On-the-road RRP (£) exc. VAT
L1 H1 FWD EDITION PANEL VAN EURO 6D TEMP								
2800 2.3 (135PS) Turbo D	1880	920	42.0 - 42.2 (6.7 - 6.7)	38.7 - 42.2 (7.3 - 6.7)	39.9 – 42.2 (7.1 – 6.7)	187 – 177	27,745.00	28,643.33
3300 2.3 (135PS) Turbo D	1880	1420	42.0 - 42.2 (6.7 - 6.7)	38.7 - 42.2 (7.3 - 6.7)	39.9 – 42.2 (7.1 – 6.7)	187 – 177	28,995.00	29,893.33
3500 2.3 (135PS) Turbo D	1880	1620	42.0 - 42.2 (6.7 - 6.7)	38.7 - 42.2 (7.3 - 6.7)	39.9 – 42.2 (7.1 – 6.7)	187 – 177	29,645.00	30,543.33
3500 2.3 (150PS) Turbo D Start/Stop	1880	1620	51.6 – 53.2 (5.5 – 5.3)	43.7 – 46.3 (6.5 – 6.1)	46.3 – 48.4 (6.1 – 5.8)	161 – 154	30,755.00	31,653.33
L1 H2 FWD EDITION PANEL VAN EURO 6D TEMP								
2800 2.3 (135PS) Turbo D	1902	898	42.0 - 42.2 (6.7 - 6.7)	38.7 - 42.2 (7.3 - 6.7)	39.9 – 42.2 (7.1 – 6.7)	187 – 177	28,345.00	29,243.33
3300 2.3 (135PS) Turbo D	1902	1398	42.0 - 42.2 (6.7 - 6.7)	38.7 - 42.2 (7.3 - 6.7)	39.9 – 42.2 (7.1 – 6.7)	187 – 177	29,595.00	30,493.33
3500 2.3 (135PS) Turbo D	1902	1598	42.0 - 42.2 (6.7 - 6.7)	38.7 - 42.2 (7.3 - 6.7)	39.9 – 42.2 (7.1 – 6.7)	187 – 177	30,245.00	31,143.33
3500 2.3 (150PS) Turbo D Start/Stop	1902	1598	51.6 - 53.2 (5.5 - 5.3)	43.7 - 46.0 (6.5 - 6.1)	46.3 - 48.5 (6.1 - 5.8)	161 – 154	31,355.00	32,253.33
L2 H2 FWD EDITION PANEL VAN EURO 6D TEMP								
3300 2.3 (135PS) Turbo D	1971	1329	42.0 - 42.2 (6.7 - 6.7)	38.7 - 42.2 (7.3 - 6.7)	39.9 – 42.1 (7.1 – 6.7)	187 – 177	30,950.00	31,848.33
3500 2.3 (135PS) Turbo D	1971	1529	42.0 - 42.2 (6.7 - 6.7)	38.7 - 42.2 (7.3 - 6.7)	39.9 – 42.1 (7.1 – 6.7)	187 – 177	31,600.00	32,498.33
3500 2.3 (150PS) Turbo D Start/Stop	1971	1529	51.6 - 53.2 (5.5 - 5.3)	43.7 - 46.0 (6.5 - 6.1)	46.3 - 48.4 (6.1 - 5.8)	161 – 154	32,710.00	33,608.33
3500 2.3 (180PS) Turbo D Start/Stop Tecshift	tbc	tbc	tbc	tbc	tbc	tbc	34,835.00	35,733.33

Please note: On-the-road recommended retail prices (RRP) include number plates and delivery to Retailer of £583.33, 12 months' Vehicle Excise Duty (£260.00) and new vehicle first registration fee of £55.00. Excludes fuel and insurance.

All Movanos include BlueInjection. Vehicles with BlueInjection technology will need regular AdBlue® top-ups also between servicing requirements. An indicator integrated into the on-board computer will warn you when you need to top up. More information under www.vauxhall.co.uk/adblue. In accordance with regulations R (EC) No. 715/2007 and R (EC) No. 692/2008 (in the versions respectively applicable).

#Fuel consumption data and CO₂ emission data are determined using the Worldwide harmonized Light vehicles Test Procedure (WLTP), and the relevant values are translated back to allow the comparability into NEDC, according to regulations R (EC) No. 715/2007, R (EU) No. 2017/1153 and R (EU) No. 2017/1151. The values do not take into account in particular use and driving conditions, equipment or options and may vary depending on the format of tyres. For more information on official fuel consumption and CO₂ emission values, please read the guidelines at http://vanfueldata.dft.gov.uk/

			Fuel e	conomy mpg (litres/10	Okm)#			
	Minimum Mass (kg)*	Maximum Payload (kg)*	Urban driving	Extra-urban driving	Combined figure	CO₂ (g/km)#	Price (£) exc. VAT	On-the-road RRP (£) exc. VAT
L2 H3 FWD EDITION PANEL VAN EURO 6D TEMP								
3500 2.3 (135PS) Turbo D	2000	1500	42.0 - 42.2 (6.7 - 6.7)	38.7 - 42.2 (7.3 - 6.7)	39.9 – 42.2 (7.1 – 6.7)	187 – 177	32,300.00	33,198.33
3500 2.3 (150PS) Turbo D Start/Stop	2000	1500	51.6 – 53.2 (5.5 – 5.3)	43.7 - 46.0 (6.5 - 6.1)	46.3 - 48.5 (6.1 - 5.8)	161 – 154	33,410.00	34,308.33
3500 2.3 (180PS) Turbo D Start/Stop Tecshift	tbc	tbc	tbc	tbc	tbc	tbc	35,535.00	36,433.33
L3 H2 FWD EDITION PANEL VAN EURO 6D TEMP								
3500 2.3 (135PS) Turbo D	2069	1431	42.0 - 42.2 (6.7 - 6.7)	38.7 - 42.2 (7.3 - 6.7)	39.9 – 42.2 (7.1 – 6.7)	187 – 177	32,300.00	33,198.33
3500 2.3 (150PS) Turbo D Start/Stop	2069	1431	51.6 - 53.2 (5.5 - 5.3)	43.7 - 46.0 (6.5 - 6.1)	46.3 - 48.4 (6.1 - 5.8)	161 – 154	33,410.00	34,308.33
3500 2.3 (180PS) Turbo D Start/Stop	2069	1431	41.7 – 46.3 (6.8 – 6.1)	38.7 - 40.2 (7.3 - 7.0)	40.8 - 41.2 (6.9 - 6.9)	183 – 175	34,660.00	35,558.33
3500 2.3 (180PS) Turbo D Start/Stop Tecshift	tbc	tbc	tbc	tbc	tbc	tbc	35,535.00	36,433.33
L3 H3 FWD EDITION PANEL VAN EURO 6D TEMP								
3500 2.3 (135PS) Turbo D	2076	1424	42.0 - 42.2 (6.7 - 6.7)	38.7 - 42.2 (7.3 - 6.7)	39.9 – 42.2 (7.1 – 6.7)	187 – 177	33,000.00	33,898.33
3500 2.3 (150PS) Turbo D Start/Stop	2076	1424	51.6 - 53.2 (5.5 - 5.3)	43.7 - 46.0 (6.5 - 6.1)	46.3 - 48.4 (6.1 - 5.8)	161 – 154	34,110.00	35,008.33

Please note: On-the-road recommended retail prices (RRP) include number plates and delivery to Retailer of £583.33, 12 months' Vehicle Excise Duty (£260.00) and new vehicle first registration fee of £55.00. Excludes fuel and insurance.

All Movanos include BlueInjection. Vehicles with BlueInjection technology will need regular AdBlue® top-ups also between servicing requirements. An indicator integrated into the on-board computer will warn you when you need to top up. More information under www.vauxhall.co.uk/adblue. In accordance with regulations R (EC) No. 715/2007 and R (EC) No. 692/2008 (in the versions respectively applicable).

#Fuel consumption data and CO<sub>2</sub> emission data are determined using the Worldwide harmonized Light vehicles Test Procedure (WLTP), and the relevant values are translated back to allow the comparability into NEDC, according to regulations R (EC) No. 715/2007, R (EU) No. 2017/1153 and R (EU) No. 2017/1151. The values do not take into account in particular use and driving conditions, equipment or options and may vary depending on the format of tyres. For more information on official fuel consumption and CO<sub>2</sub> emission values, please read the guidelines at http://vanfueldata.dft.gov.uk/

			Fuel e	conomy mpg (litres/10	Okm)#			
	Minimum Mass (kg)*	Maximum Payload (kg)*	Urban driving	Extra-urban driving	Combined figure	CO₂ (g/km)#	Price (£) exc. VAT	On-the-road RRP (£) exc. VAT
L3 H2 RWD EDITION PANEL VAN EURO VId								
3500 2.3 (130PS) Turbo D	2297	1203	30.0 (9.4)	34.8 (8.1)	32.8 (8.6)	224	33,600.00	34,498.33
3500 2.3 (145PS) Turbo D Start/Stop	2297	1203	34.0 (8.3)	35.3 (8.0)	34.8 (8.1)	211	34,710.00	35,608.33
3500 DRW 2.3 (130PS) Turbo D	2352	1148	29.1 (9.7)	33.2 (8.5)	31.4 (9.0)	233	34,200.00	35,098.33
3500 DRW 2.3 (145PS) Turbo D Start/Stop	2352	1148	31.7 (8.9)	33.6 (8.4)	32.8 (8.6)	225	35,310.00	36,208.33
4500 DRW 2.3 (130PS) Turbo D Tacho	2352	2148	N/A (N2)	N/A (N2)	N/A (N2)	N/A (N2)	35,855.00	36,658.33
4500 DRW 2.3 (165PS) Turbo D Start/Stop Tacho	2352	2148	N/A (N2)	N/A (N2)	N/A (N2)	N/A (N2)	38,215.00	39,018.33
L3 H3 RWD EDITION PANEL VAN EURO VId								
3500 2.3 (130PS) Turbo D	2315	1185	30.0 (9.4)	34.8 (8.1)	32.8 (8.6)	224	34,300.00	35,198.33
3500 2.3 (145PS) Turbo D Start/Stop	2315	1185	34.0 (8.3)	35.3 (8.0)	34.8 (8.1)	211	35,410.00	36,308.33
3500 DRW 2.3 (130PS) Turbo D	2375	1125	29.1 (9.7)	33.2 (8.5)	31.4 (9.0)	233	34,900.00	35,798.33
3500 DRW 2.3 (145PS) Turbo D Start/Stop	2375	1125	31.7 (8.9)	33.6 (8.4)	32.8 (8.6)	225	36,010.00	36,908.33
4500 DRW 2.3 (130PS) Turbo D Tacho	2375	2125	N/A (N2)	N/A (N2)	N/A (N2)	N/A (N2)	36,555.00	37,358.33
4500 DRW 2.3 (165PS) Turbo D Start/Stop Tacho	2375	2125	N/A (N2)	N/A (N2)	N/A (N2)	N/A (N2)	38,915.00	39,718.33

DRW = Dual Rear Wheels.

Please note: On-the-road recommended retail prices (RRP) include number plates and delivery to Retailer of £583.33, 12 months' Vehicle Excise Duty at £260.00 (£165.00 on 4500kg models) and new vehicle first registration fee of £55.00. Excludes fuel and insurance. All Movanos include BlueInjection. Vehicles with BlueInjection technology will need regular AdBlue® top-ups also between servicing requirements. An indicator integrated into the on-board computer will warn you when you need to top up.

More information under www.vauxhall.co.uk/adblue. In accordance with regulations R (EC) No. 715/2007 and R (EC) No. 692/2008 (in the versions respectively applicable).

#Fuel consumption and CO<sub>2</sub> data is official government environmental data, tested in accordance with the relevant EU directive. Official EU-regulated test data is provided for comparison purposes. The values do not take into account in particular use and driving conditions, equipment or options and may vary depending on the format of tyres. For more information on official fuel consumption and CO<sub>2</sub> emission values, please read the guidelines at http://vanfueldata.dft.gov.uk/

			Fuel e	conomy mpg (litres/10	Okm)#			
	Minimum Mass (kg)*	Maximum Payload (kg)*	Urban driving	Extra-urban driving	Combined figure	CO₂ (g/km)#	Price (£) exc. VAT	On-the-road RRP (£) exc. VAT
L4 H2 RWD EDITION PANEL VAN EURO VId								
3500 2.3 (130PS) Turbo D	2296	1204	30.0 (9.4)	34.8 (8.1)	32.8 (8.6)	224	34,500.00	35,398.33
3500 2.3 (145PS) Turbo D Start/Stop	2296	1204	34.0 (8.3)	35.3 (8.0)	34.8 (8.1)	211	35,610.00	36,508.33
3500 2.3 (165PS) Turbo D Start/Stop	2296	1204	34.0 (8.3)	35.3 (8.0)	34.8 (8.1)	211	36,860.00	37,758.33
3500 DRW 2.3 (130PS) Turbo D	2392	1108	29.1 (9.7)	33.2 (8.5)	31.4 (9.0)	233	35,100.00	35,998.33
3500 DRW 2.3 (145PS) Turbo D Start/Stop	2392	1108	31.7 (8.9)	33.6 (8.4)	32.8 (8.6)	225	36,210.00	37,108.33
4500 DRW 2.3 (130PS) Turbo D Tacho	2392	2108	N/A (N2)	N/A (N2)	N/A (N2)	N/A (N2)	36,755.00	37,558.33
4500 DRW 2.3 (165PS) Turbo D Start/Stop Tacho	2392	2108	N/A (N2)	N/A (N2)	N/A (N2)	N/A (N2)	39,115.00	39,918.33
L4 H3 RWD EDITION PANEL VAN EURO VId								
3500 2.3 (130PS) Turbo D	2343	1157	30.0 (9.4)	34.8 (8.1)	32.8 (8.6)	224	35,200.00	36,098.33
3500 2.3 (145PS) Turbo D Start/Stop	2343	1157	34.0 (8.3)	35.3 (8.0)	34.8 (8.1)	211	36,310.00	37,208.33
3500 2.3 (165PS) Turbo D Start/Stop	2343	1157	34.0 (8.3)	35.3 (8.0)	34.8 (8.1)	211	37,560.00	38,458.33
3500 DRW 2.3 (130PS) Turbo D	2463	1037	29.1 (9.7)	33.2 (8.5)	31.4 (9.0)	233	35,800.00	36,698.33
3500 DRW 2.3 (145PS) Turbo D Start/Stop	2463	1037	31.7 (8.9)	33.6 (8.4)	32.8 (8.6)	225	36,910.00	37,808.33
4500 DRW 2.3 (130PS) Turbo D Tacho	2463	2037	N/A (N2)	N/A (N2)	N/A (N2)	N/A (N2)	37,455.00	38,258.33
4500 DRW 2.3 (165PS) Turbo D Start/Stop Tacho	2463	2037	N/A (N2)	N/A (N2)	N/A (N2)	N/A (N2)	39,815.00	40,618.33

DRW = Dual Rear Wheels.

Please note: On-the-road recommended retail prices (RRP) include number plates and delivery to Retailer of £583.33, 12 months' Vehicle Excise Duty at £260.00 (£165.00 on 4500kg models) and new vehicle first registration fee of £55.00. Excludes fuel and insurance.

All Movanos include BlueInjection. Vehicles with BlueInjection technology will need regular AdBlue® top-ups also between servicing requirements. An indicator integrated into the on-board computer will warn you when you need to top up.

All Movanos include BlueInjection. Vehicles with BlueInjection technology will need regular AdBlue® top-ups also between servicing requirements. An indicator integrated into the on-board computer will warn you when you need to top u More information under www.vauxhall.co.uk/adblue. In accordance with regulations R (EC) No. 715/2007 and R (EC) No. 692/2008 (in the versions respectively applicable).

#Fuel consumption and CO2 data is official government environmental data, tested in accordance with the relevant EU directive. Official EU-regulated for comparison purposes. The values do not take into account in particular use and driving conditions, equipment or options and may vary depending on the format of tyres. For more information on official fuel consumption and CO2 emission values, please read the guidelines at http://vanfueldata.dft.gov.uk/

## NEW MOVANO DOUBLECAB PRICES

	Fuel economy mpg (litres/100km)#								
	Minimum Mass (kg)*	Maximum Payload (kg)*	Urban driving	Extra-urban driving	Combined figure	CO₂ (g/km)#	Price (£) exc. VAT	On-the-road RRP (£) exc. <b>VA</b> T	
L2 H2 FWD EDITION DOUBLECAB EURO 6D TEMP									
3500 2.3 (135PS) Turbo D	2167	1333	42.0 - 42.2 (6.7 - 6.7)	38.7 - 42.2 (7.3 - 6.7)	39.9 – 42.2 (7.1 – 6.7)	187 – 177	33,250.00	34,148.33	
3500 2.3 (150PS) Turbo D Start/Stop	2167	1333	53.2 – 51.6 (5.3 – 5.5)	43.7 – 46.0 (6.5 – 6.1)	46.3 – 48.5 (6.1 – 5.8)	161 – 154	34,360.00	35,258.33	
L3 H2 FWD EDITION DOUBLECAB EURO 6D TEMP									
3500 2.3 (135PS) Turbo D	2262	1238	42.0 - 42.2 (6.7 - 6.7)	38.7 - 42.2 (7.3 - 6.7)	39.9 – 42.2 (7.1 – 6.7)	187 – 177	33,950.00	34,848.33	
3500 2.3 (150PS) Turbo D Start/Stop	2262	1238	53.2 – 51.6 (5.3 – 5.5)	43.7 - 46.0 (6.5 - 6.1)	46.3 - 48.5 (6.1 - 5.8)	161 – 154	35,060.00	35,958.33	
L3 H2 RWD EDITION DOUBLECAB EURO VId									
3500 2.3 (130PS) Turbo D	2490	1010	30.0 (9.4)	34.8 (8.1)	32.8 (8.6)	224	35,250.00	36,148.33	
3500 2.3 (145PS) Turbo D Start/Stop	2490	1010	34.0 (8.3)	35.3 (8.0)	34.8 (8.1)	211	36,360.00	37,258.33	

Please note: On-the-road recommended retail prices (RRP) include number plates and delivery to Retailer of £583.33, 12 months' Vehicle Excise Duty (£260.00) and new vehicle first registration fee of £55.00. Excludes fuel and insurance.

All Movanos include BlueInjection. Vehicles with BlueInjection technology will need regular AdBlue® top-ups also between servicing requirements. An indicator integrated into the on-board computer will warn you when you need to top up. More information under www.vauxhall.co.uk/adblue. In accordance with regulations R (EC) No. 715/2007 and R (EC) No. 692/2008 (in the versions respectively applicable).

#FWD fuel consumption and CO<sub>2</sub> data are determined using the Worldwide harmonized Light vehicles Test Procedure (WLTP), and the relevant values are translated back to allow the comparability into NEDC, according to regulations R (EC) No. 715/2007, R (EU) No. 2017/1153 and R (EU) No. 2017/1151. RWD fuel consumption and CO<sub>2</sub> data is official government environmental data, tested in accordance with the relevant EU directive. Official EU-regulated test data is provided for comparison purposes. The values do not take into account in particular use and driving conditions, equipment or options and may vary depending on the format of tyres. For more information on official fuel consumption and CO<sub>2</sub> emission values, please read the guidelines at http://vanfueldata.dft.gov.uk/

## NEW MOVANO CHASSIS CAB PRICES

			Fuel e	conomy mpg (litres/10	0km)#			
	Minimum Mass (kg)*	Maximum Payload (kg)*	Urban driving	Extra-urban driving	Combined figure	CO <sub>2</sub> (g/km)#	Price (£) exc. VAT	On-the-road RRP (£) exc. VAT
L2 H1 FWD CHASSIS CAB EURO 6D TEMP				'				
3500 2.3 (135PS) Turbo D	1765	1735	42.1 (6.7)	37.4 (7.5)	39.0 (7.2)	191	29,900.00	30,798.33
L3 H1 FWD CHASSIS CAB EURO 6D TEMP				'				
3500 2.3 (135PS) Turbo D	1786	1714	42.1 (6.7)	37.4 (7.5)	39.0 (7.2)	191	30,400.00	31,298.33
3500 2.3 (150PS) Turbo D Start/Stop	1786	1714	48.6 (5.8)	39.7 (7.1)	42.6 (6.6)	175	31,510.00	32,408.33
L2 H1 RWD CHASSIS CAB EURO 6D TEMP				'				
3500 2.3 (130PS) Turbo D	1878	1622	30.0 (9.4)	34.8 (8.1)	32.8 (8.6)	224	31,200.00	32,098.33
3500 DRW 2.3 (130PS) Turbo D	2058	1442	34.0 (8.3)	35.3 (8.0)	34.8 (8.1)	211	31,815.00	32,713.33
4500 DRW 2.3 (165PS) Turbo D Start/Stop Tacho	2058	2442	N/A (N2)	N/A (N2)	N/A (N2)	N/A (N2)	35,830.00	36,633.33
L3 H1 RWD CHASSIS CAB EURO VId								
3500 2.3 (130PS) Turbo D	1928	1572	30.0 (9.4)	34.8 (8.1)	32.8 (8.6)	224	31,700.00	32,598.33
3500 2.3 (145PS) Turbo D Start/Stop	1928	1572	29.1 ( 9.7)	33.2 (8.5)	31.4 (9.0)	233	32,810.00	33,708.33
3500 DRW 2.3 (130PS) Turbo D	2069	1431	34.0 (8.3)	35.3 (8.0)	34.8 (8.1)	211	32,300.00	33,198.33
3500 DRW 2.3 (145PS) Turbo D Start/Stop	2069	1431	31.7 (8.9)	33.6 (8.4)	32.8 (8.6)	225	33,410.00	34,308.33
4500 DRW 2.3 (165PS) Turbo D Start/Stop Tacho	2069	2431	N/A (N2)	N/A (N2)	N/A (N2)	N/A (N2)	36,315.00	37,118.33

DRW = Dual Rear Wheels

Please note: On-the-road recommended retail prices (RRP) include number plates and delivery to Retailer of £583.33 (exc. VAT), 12 months' Vehicle Excise Duty at £260.00 (£165.00 on 4500kg models) and new vehicle first registration fee of £55.00. Excludes fuel and insurance.

All Movanos include BlueInjection. Vehicles with BlueInjection technology will need regular AdBlue® top-ups also between servicing requirements. An indicator integrated into the on-board computer will warn you when you need to top up. More information under www.vauxhall.co.uk/adblue. In accordance with regulations R (EC) No. 715/2007 and R (EC) No. 692/2008 (in the versions respectively applicable).

All conversions must follow 'Vauxhall Convertor Requirements' including recommended dimensional data, detailed within Part 1, available at: www.converters-and-groupe-psa.com. The weight of any fitted conversion body will have to be deducted from these figures to establish actual payload and is subject to correct weight distribution. Variations from the recommended dimensions or weights may affect the vehicle's overall centre of gravity and stability. From 29 April 2013 conversion of N1 vehicles was affected by changes to type approval – for further information refer to the VCA website (N2 vehicles were affected from 29 October 2014). For further information please contact conversions@vauxhall.co.uk

\*FWD fuel consumption and CO<sub>2</sub> data are determined using the Worldwide harmonized Light vehicles Test Procedure (WLTP), and the relevant values are translated back to allow the comparability into NEDC, according to regulations R (EC) No. 715/2007, R (EU) No. 2017/1153 and R (EU) No. 2017/1151. RWD fuel consumption and CO<sub>2</sub> data is official government environmental data, tested in accordance with the relevant EU directive. Official EU-regulated test data is provided for comparison purposes. The values do not take into account in particular use and driving conditions, equipment or options and may vary depending on the format of tyres. For more information on official fuel consumption and CO<sub>2</sub> emission values, please read the guidelines at http://vanfueldata.dft.gov.uk/

## NEW MOVANO CHASSIS CAB PRICES

	Fuel economy mpg (litres/100km)#								
	Minimum Mass (kg)*	Maximum Payload (kg)*	Urban driving	Extra-urban driving	Combined figure	CO <sub>2</sub> (g/km)#	Price (£) exc. VAT	On-the-road RRP (£) exc. VAT	
L4 H1 RWD CHASSIS CAB EURO VId									
3500 DRW 2.3 (130PS) Turbo D	2074	1426	34.0 (8.3)	35.3 (8.0)	34.8 (8.1)	211	33,000.00	33,898.33	
3500 DRW 2.3 (145PS) Turbo D Start/Stop	2074	1426	31.7 (8.9)	33.6 (8.4)	32.8 (8.6)	225	34,110.00	35,008.33	
4500 DRW 2.3 (165PS) Turbo D Start/Stop Tacho	2074	2426	N/A (N2)	N/A (N2)	N/A (N2)	N/A (N2)	37,015.00	37,818.33	

DRW = Dual Rear Wheels

Please note: On-the-road recommended retail prices (RRP) include number plates and delivery to Retailer of £583.33 (exc. VAT), 12 months' Vehicle Excise Duty at £260.00 (£165.00 on 4500kg models) and new vehicle first registration fee of £55.00. Excludes fuel and insurance

All Movanos include BlueInjection. Vehicles with BlueInjection technology will need regular AdBlue® top-ups also between servicing requirements. An indicator integrated into the on-board computer will warn you when you need to top up. More information under www.vauxhall.co.uk/adblue. In accordance with regulations R (EC) No. 715/2007 and R (EC) No. 692/2008 (in the versions respectively applicable).

All conversions must follow 'Vauxhall Convertor Requirements' including recommended dimensional data, detailed within Part 1, available at: www.converters-and-groupe-psa.com. The weight of any fitted conversion body will have to be deducted from these figures to establish actual payload and is subject to correct weight distribution. Variations from the recommended dimensions or weights may affect the vehicle's overall centre of gravity and stability. From 29 April 2013 conversion of N1 vehicles was affected by changes to type approval – for further information refer to the VCA website (N2 vehicles were affected from 29 October 2014). For further information please contact conversions@vauxhall.co.uk

#Fuel consumption and CO2 data is official government environmental data, tested in accordance with the relevant EU directive. Official EU-regulated for comparison purposes. The values do not take into account in particular use and driving conditions, equipment or options and may vary depending on the format of tyres. For more information on official fuel consumption and CO2 emission values, please read the guidelines at http://vanfueldata.dft.gov.uk/

#### NEW MOVANO CREW CAB PRICES

			Fuel e	conomy mpg (litres/10	Okm)#			
	Minimum Mass (kg)*	Maximum Payload (kg)*	Urban driving	Extra-urban driving	Combined figure	CO <sub>2</sub> (g/km)#	Price (£) exc. VAT	On-the-road RRP (£) exc. VAT
L2 H1 FWD CREW CAB EURO 6D TEMP								
3500 2.3 (135PS) Turbo D	1949	1551	42.1 (6.7)	37.4 (7.5)	39.0 (7.2)	191	30,800.00	31,698.33
L3 H1 FWD CREW CAB EURO 6D TEMP								
3500 2.3 (135PS) Turbo D	1958	1542	42.1 (6.7)	37.4 (7.5)	39.0 (7.2)	191	31,300.00	32,198.33
L2 H1 RWD CREW CAB EURO VId								
3500 2.3 (130PS) Turbo D	2086	1414	30.0 (9.4)	34.8 (8.1)	32.8 (8.6)	224	32,100.00	32,998.33
L3 H1 RWD CREW CAB EURO VId								
3500 2.3 (130PS) Turbo D	2099	1401	30.0 (9.4)	34.8 (8.1)	32.8 (8.6)	224	32,600.00	33,498.33
3500 DRW 2.3 (130PS) Turbo D	2224	1276	34.0 (8.3)	35.3 (8.0)	34.8 (8.1)	211	33,200.00	34,098.33
4500 DRW 2.3 (135PS) Turbo D Tacho	2224	2276	N/A (N2)	N/A (N2)	N/A (N2)	N/A (N2)	34,855.00	35,658.33
4500 DRW 2.3 (165PS) Turbo D Start/Stop Tacho	2224	2276	N/A (N2)	N/A (N2)	N/A (N2)	N/A (N2)	37,215.00	38,018.33
L4 H1 RWD CREW CAB EURO VId								
3500 2.3 (130PS) Turbo D	2273	1227	34.0 (8.3)	35.3 (8.0)	34.8 (8.1)	211	33,900.00	34,798.33
4500 DRW 2.3 (165PS) Turbo D Start/Stop Tacho	2273	2227	N/A (N2)	N/A (N2)	N/A (N2)	N/A (N2)	37,915.00	38,718.33

DRW = Dual Rear Wheels

Please note: On-the-road recommended retail prices (RRP) include number plates and delivery to Retailer of £583.33 (exc. VAT), 12 months' Vehicle Excise Duty at £260.00 (£165.00 on 4500kg models) and new vehicle first registration fee of £55.00. Excludes fuel and insurance.

All Movanos include BlueInjection. Vehicles with BlueInjection technology will need regular AdBlue® top-ups also between servicing requirements. An indicator integrated into the on-board computer will warn you when you need to top up. More information under www.vauxhall.co.uk/adblue. In accordance with regulations R (EC) No. 715/2007 and R (EC) No. 692/2008 (in the versions respectively applicable).

All conversions must follow 'Vauxhall Convertor Requirements' including recommended dimensional data, detailed within Part 1, available at: www.converters-and-groupe-psa.com. The weight of any fitted conversion body will have to be deducted from these figures to establish actual payload and is subject to correct weight distribution. Variations from the recommended dimensions or weights may affect the vehicle's overall centre of gravity and stability. From 29 April 2013 conversion of N1 vehicles was affected by changes to type approval – for further information refer to the VCA website (N2 vehicles were affected from 29 October 2014). For further information please contact conversions@vauxhall.co.uk

#FWD fuel consumption and CO<sub>2</sub> data are determined using the Worldwide harmonized Light vehicles Test Procedure (WLTP), and the relevant values are translated back to allow the comparability into NEDC, according to regulations R (EC) No. 715/2007, R (EU) No. 2017/1153 and R (EU) No. 2017/1151. RWD fuel consumption and CO<sub>2</sub> data is official government environmental data, tested in accordance with the relevant EU directive. Official EU-regulated test data is provided for comparison purposes. The values do not take into account in particular use and driving conditions, equipment or options and may vary depending on the format of tyres. For more information on official fuel consumption and CO<sub>2</sub> emission values, please read the guidelines at http://vanfueldata.dft.gov.uk/

#### NEW MOVANO PLATFORM CAB PRICES

			Fuel e	conomy mpg (litres/10	Okm)#			
	Minimum Mass (kg)*	Maximum Payload (kg)*	Urban driving	Extra-urban driving	Combined figure	CO₂ (g/km)#	Price (£) exc. VAT	On-the-road RRP (£) exc. VAT
L3 H1 FWD PLATFORM CAB EURO 6D TEMP								
3500 2.3 (135PS) Turbo D	1679	1821	42.1 (6.7)	37.4 (7.5)	39.0 (7.2)	191	30,400.00	31,298.33
3500 2.3 (150PS) Turbo D Start/Stop	1679	1821	48.6 (5.8)	39.7 (7.1)	42.6 (6.6)	175	31,510.00	32,408.33
L3 H2 FWD PLATFORM CAB EURO 6D TEMP								
3500 2.3 (135PS) Turbo D	1698	1802	42.1 (6.7)	37.4 (7.5)	39.0 (7.2)	191	31,000.00	31,898.33
3500 2.3 (150PS) Turbo D Start/Stop	1698	1802	48.6 (5.8)	39.7 (7.1)	42.6 (6.6)	175	32,110.00	33,008.33

Please note: On-the-road recommended retail prices (RRP) include number plates and delivery to Retailer of £583.33 (exc. VAT), 12 months' Vehicle Excise Duty at £260.00 and new vehicle first registration fee of £55.00. Excludes fuel and insurance.

All Movanos include BlueInjection. Vehicles with BlueInjection technology will need regular AdBlue® top-ups also between servicing requirements. An indicator integrated into the on-board computer will warn you when you need to top up. More information under www.vauxhall.co.uk/adblue. In accordance with regulations R (EC) No. 715/2007 and R (EC) No. 692/2008 (in the versions respectively applicable).

All conversions must follow 'Vauxhall Convertor Requirements' including recommended dimensional data, detailed within Part 1, available at: www.converters-and-groupe-psa.com. The weight of any fitted conversion body will have to be deducted from these figures to establish actual payload and is subject to correct weight distribution. Variations from the recommended dimensions or weights may affect the vehicle's overall centre of gravity and stability. From 29 April 2013 conversion of N1 vehicles was affected by changes to type approval – for further information refer to the VCA website (N2 vehicles were affected from 29 October 2014). For further information please contact conversions@vauxhall.co.uk

#Fuel consumption data and CO<sub>2</sub> emission data are determined using the Worldwide harmonized Light vehicles Test Procedure (WLTP), and the relevant values are translated back to allow the comparability into NEDC, according to regulations R (EC) No. 715/2007, R (EU) No. 2017/1153 and R (EU) No. 2017/1151. The values do not take into account in particular use and driving conditions, equipment or options and may vary depending on the format of tyres. For more information on official fuel consumption and CO<sub>2</sub> emission values, please read the guidelines at http://vanfueldata.dft.gov.uk/

#### NEW MOVANO TIPPER PRICES

			Fuel e	conomy mpg (litres/10	Okm)#			
	Minimum Mass (kg)*	Maximum Payload (kg)*	Urban driving	Extra-urban driving	Combined figure	CO₂ (g/km)#	Price (£) exc. VAT	On-the-road RRP (£) exc. VAT
L2 H1 FWD CHASSIS CAB TIPPER EURO 6D TEMP								
3500 2.3 (135PS) Turbo D	2262	1238	42.1 (6.7)	37.4 (7.5)	39.0 (7.2)	191	36,800.00	37,698.33
3500 2.3 (150PS) Turbo D Start/Stop	2262	1238	48.6 (5.8)	39.7 (7.1)	42.6 (6.6)	175	37,910.00	38,808.33
3500 2.3 (180PS) Turbo D Start/Stop	2262	1238	46.3 (6.1)	38.7 (7.3)	41.2 (6.9)	181	39,160.00	40,058.33
L2 H1 RWD CHASSIS CAB TIPPER EURO VId								
3500 DRW 2.3 (130PS) Turbo D	2544	956	29.1 (9.7)	33.2 (8.5)	31.4 (9.0)	233	38,715.00	39,613.33
3500 DRW 2.3 (145PS) Turbo D Start/Stop	2544	956	31.7 (8.9)	33.6 (8.4)	32.8 (8.6)	225	39,825.00	40,723.33
3500 DRW 2.3 (165PS) Turbo D Start/Stop	2544	956	31.7 (8.9)	33.6 (8.4)	32.8 (8.6)	225	40,775.00	41,673.33
4500 DRW 2.3 (165PS) Turbo D S/S Tacho	2544	1956	N/A (N2)	N/A (N2)	N/A (N2)	N/A (N2)	42,730.00	43,533.33
L3 H1 RWD CHASSIS CAB TIPPER EURO VId								
3500 DRW 2.3 (130PS) Turbo D	2658	842	29.1 (9.7)	33.2 (8.5)	31.4 (9.0)	233	39,200.00	40,098.33
3500 DRW 2.3 (145PS) Turbo D Start/Stop	2658	842	31.7 (8.9)	33.6 (8.4)	32.8 (8.6)	225	40,310.00	41,208.33
4500 DRW 2.3 (165PS) Turbo D S/S Tacho	2658	1842	N/A (N2)	N/A (N2)	N/A (N2)	N/A (N2)	43,215.00	44,018.33

DRW = Dual Rear Wheels.

Please note: On-the-road recommended retail prices (RRP) include number plates and delivery to Retailer of £583.33 (exc. VAT), 12 months' Vehicle Excise Duty at £260.00 (£165.00 on 4500kg models) and new vehicle first registration fee of £55.00. Excludes fuel and insurance.

All Movanos include BlueInjection. Vehicles with BlueInjection technology will need regular AdBlue® top-ups also between servicing requirements. An indicator integrated into the on-board computer will warn you when you need to top up. More information under www.vauxhall.co.uk/adblue. In accordance with regulations R (EC) No. 715/2007 and R (EC) No. 692/2008 (in the versions respectively applicable).

#FWD fuel consumption and CO<sub>2</sub> data are determined using the Worldwide harmonized Light vehicles Test Procedure (WLTP), and the relevant values are translated back to allow the comparability into NEDC, according to regulations R (EC) No. 715/2007, R (EU) No. 2017/1153 and R (EU) No. 2017/1151. RWD fuel consumption and CO<sub>2</sub> data is official government environmental data, tested in accordance with the relevant EU directive. Official EU-regulated test data is provided for comparison purposes. The values do not take into account in particular use and driving conditions, equipment or options and may vary depending on the format of tyres. For more information on official fuel consumption and CO<sub>2</sub> emission values, please read the guidelines at http://vanfueldata.dft.gov.uk/

#### NEW MOVANO TIPPER PRICES

			Fuel e	conomy mpg (litres/10	0km)#			
	Minimum Mass (kg)*	Maximum Payload (kg)*	Urban driving	Extra-urban driving	Combined figure	CO₂ (g/km)#	Price (£) exc. VAT	On-the-road RRP (£) exc. VAT
L3 H1 FWD CREW CAB TIPPER EURO 6D TEMP								
3500 2.3 (145PS) Turbo D Start/Stop	2446	1054	39.8 (7.1)	38.1 (7.4)	38.7 (7.3)	191	39,310.00	40,208.33
L3 H1 RWD CREW CAB TIPPER EURO VId								
4500 DRW 2.3 (165PS) Turbo D Start/Stop Tacho	2727	1773	N/A (N2)	N/A (N2)	N/A (N2)	N/A (N2)	44,115.00	44,918.33

DRW = Dual Rear Wheels.

Please note: On-the-road recommended retail prices (RRP) include number plates and delivery to Retailer of £583.33 (exc. VAT), 12 months' Vehicle Excise Duty at £260.00 (£165.00 on 4500kg models) and new vehicle first registration fee of £55.00. Excludes fuel and insurance.

All Movanos include Bluelniestion. Vehicles with Bluelniestion technology will need require ments. An indicator integrated into the on-hoard computer will warn you when you need to top up.

All Movanos include BlueInjection. Vehicles with BlueInjection technology will need regular AdBlue® top-ups also between servicing requirements. An indicator integrated into the on-board computer will warn you when you need to top up. More information under www.vauxhall.co.uk/adblue. In accordance with regulations R (EC) No. 715/2007 and R (EC) No. 692/2008 (in the versions respectively applicable).

#FWD fuel consumption and CO<sub>2</sub> data are determined using the Worldwide harmonized Light vehicles Test Procedure (WLTP), and the relevant values are translated back to allow the comparability into NEDC, according to regulations R (EC) No. 715/2007, R (EU) No. 2017/1153 and R (EU) No. 2017/1151. RWD fuel consumption and CO<sub>2</sub> data is official government environmental data, tested in accordance with the relevant EU directive. Official EU-regulated test data is provided for comparison purposes. The values do not take into account in particular use and driving conditions, equipment or options and may vary depending on the format of tyres. For more information on official fuel consumption and CO<sub>2</sub> emission values, please read the guidelines at http://vanfueldata.dft.gov.uk/

#### NEW MOVANO DROPSIDE PRICES

			Fuel e	conomy mpg (litres/10	Okm)#			
	Minimum Mass (kg)*	Maximum Payload (kg)*	Urban driving	Extra-urban driving	Combined figure	CO₂ (g/km)#	Price (£) exc. VAT	On-the-road RRP (£) exc. VAT
L2 H1 FWD CHASSIS CAB DROPSIDE EURO 6D TEMP								
3500 2.3 (135PS) Turbo D	2077	1423	42.1 (6.7)	37.4 (7.5)	39.0 (7.2)	191	31,850.00	32,748.33
3500 2.3 (150PS) Turbo D Start/Stop	2077	1423	48.6 (5.8)	39.7 (7.1)	42.6 (6.6)	175	32,960.00	33,858.33
L3 H1 FWD CHASSIS CAB DROPSIDE EURO 6D TEMP								
3500 2.3 (135PS) Turbo D	2151	1349	42.1 (6.7)	37.4 (7.5)	39.0 (7.2)	191	32,850.00	33,748.33
3500 2.3 (150PS) Turbo D Start/Stop	2151	1349	48.6 (5.8)	39.7 (7.1)	42.6 (6.6)	175	33,960.00	34,858.33
L2 H1 RWD CHASSIS CAB DROPSIDE EURO VId								
3500 2.3 (130PS) Turbo D	2288	1212	30.0 (9.4)	34.8 (8.1)	32.8 (8.6)	224	33,150.00	34,048.33
3500 2.3 (145PS) Turbo D Start/Stop	2288	1212	34.0 (8.3)	35.3 (8.0)	34.8 (8.1)	211	34,260.00	35,158.33
3500 DRW 2.3 (130PS) Turbo D	2391	1109	29.1 (9.7)	33.2 (8.5)	31.4 (9.0)	233	33,765.00	34,663.33
3500 DRW 2.3 (145PS) Turbo D Start/Stop	2391	1109	31.7 (8.9)	33.6 (8.4)	32.8 (8.6)	225	34,875.00	35,773.33
L3 H1 RWD CHASSIS CAB DROPSIDE EURO VId								
3500 DRW 2.3 (145PS) Turbo D Start/Stop	2442	1058	31.7 (8.9)	33.6 (8.4)	32.8 (8.6)	225	35,860.00	36,758.33
4500 DRW 2.3 (130PS) Turbo D Tacho	2442	2058	N/A (N2)	N/A (N2)	N/A (N2)	N/A (N2)	36,405.00	37,208.33
L4 H1 RWD CHASSIS CAB DROPSIDE EURO VId								
3500 DRW 2.3 (145PS) Turbo D Start/Stop	2483	1017	31.7 (8.9)	33.6 (8.4)	32.8 (8.6)	225	36,560.00	37,458.33
4500 DRW 2.3 (130PS) Turbo D Tacho	2483	2017	N/A (N2)	N/A (N2)	N/A (N2)	N/A (N2)	37,105.00	37,908.33
4500 DRW 2.3 (165PS) Turbo D Start/Stop Tacho	2483	2017	N/A (N2)	N/A (N2)	N/A (N2)	N/A (N2)	39,465.00	40,268.33

DRW = Dual Rear Wheels.

Please note: On-the-road recommended retail prices (RRP) include number plates and delivery to Retailer of £583.33 (exc. VAT), 12 months' Vehicle Excise Duty at £260.00 (£165.00 on 4500kg models) and new vehicle first registration fee of £55.00. Excludes fuel and insurance.

All Movanos include BlueInjection. Vehicles with BlueInjection technology will need regular AdBlue® top-ups also between servicing requirements. An indicator integrated into the on-board computer will warn you when you need to top up. More information under www.vauxhall.co.uk/adblue. In accordance with regulations R (EC) No. 715/2007 and R (EC) No. 692/2008 (in the versions respectively applicable).

#FWD fuel consumption and CO<sub>2</sub> data are determined using the Worldwide harmonized Light vehicles Test Procedure (WLTP), and the relevant values are translated back to allow the comparability into NEDC, according to regulations R (EC) No. 715/2007, R (EU) No. 2017/1153 and R (EU) No. 2017/1151. RWD fuel consumption and CO<sub>2</sub> data is official government environmental data, tested in accordance with the relevant EU directive. Official EU-regulated test data is provided for comparison purposes. The values do not take into account in particular use and driving conditions, equipment or options and may vary depending on the format of tyres. For more information and CO<sub>2</sub> emission values, please read the guidelines at http://vanfueldata.dft.gov.uk/

#### NEW MOVANO DROPSIDE PRICES

			Fuel e	economy mpg (litres/10	Okm)#			
	Minimum Mass (kg)*	Maximum Payload (kg)*	Urban driving	Extra-urban driving	Combined figure	CO <sub>2</sub> (g/km)#	Price (£) exc. VAT	On-the-road RRP (£) exc. <b>VA</b> T
L2 H1 FWD CREW CAB DROPSIDE EURO 6D TEMP								
3500 2.3 (135PS) Turbo D	2215	1285	42.1 (6.7)	37.4 (7.5)	39.0 (7.2)	191	32,750.00	33,648.33
L3 H1 FWD CREW CAB DROPSIDE EURO 6D TEMP								
3500 2.3 (135PS) Turbo D	2271	1229	42.1 (6.7)	37.4 (7.5)	39.0 (7.2)	191	33,250.00	34,148.33
3500 2.3 (150PS) Turbo D Start/Stop	2271	1229	48.6 (5.8)	39.7 (7.1)	42.6 (6.6)	175	34,360.00	35,258.33
L2 H1 RWD CREW CAB DROPSIDE EURO VId								
3500 2.3 (130PS) Turbo D	2352	1148	30.0 (9.4)	34.8 (8.1)	32.8 (8.6)	224	34,050.00	34,948.33
L4 H1 RWD CREW CAB DROPSIDE EURO VId								
4500 DRW 2.3 (165PS) Turbo D Start/Stop Tacho	2627	1873	N/A (N2)	N/A (N2)	N/A (N2)	N/A (N2)	40,365.00	41,168.33

DRW = Dual Rear Wheels.

Please note: On-the-road recommended retail prices (RRP) include number plates and delivery to Retailer of £583.33 (exc. VAT), 12 months' Vehicle Excise Duty at £260.00 (£165.00 on 4500kg models) and new vehicle first registration fee of £55.00. Excludes fuel and insurance.

All Movanos include BlueInjection. Vehicles with BlueInjection technology will need regular AdBlue® top-ups also between servicing requirements. An indicator integrated into the on-board computer will warn you when you need to top up. More information under www.vauxhall.co.uk/adblue. In accordance with regulations R (EC) No. 715/2007 and R (EC) No. 692/2008 (in the versions respectively applicable).

#FWD fuel consumption and CO<sub>2</sub> data are determined using the Worldwide harmonized Light vehicles Test Procedure (WLTP), and the relevant values are translated back to allow the comparability into NEDC, according to regulations R (EC) No. 715/2007, R (EU) No. 2017/1153 and R (EU) No. 2017/1151. RWD fuel consumption and CO<sub>2</sub> data is official government environmental data, tested in accordance with the relevant EU directive. Official EU-regulated test data is provided for comparison purposes. The values do not take into account in particular use and driving conditions, equipment or options and may vary depending on the format of tyres. For more information and CO<sub>2</sub> emission values, please read the guidelines at http://vanfueldata.dft.gov.uk/

### NEW MOVANO BOX VAN PRICES

			Fuel e	economy mpg (litres/10	Okm)#			
	Minimum Mass (kg)*	Maximum Payload (kg)*	Urban driving	Extra-urban driving	Combined figure	CO₂ (g/km)#	Price (£) exc. VAT	On-the-road RRP (£) exc. VAT
L3 H1 FWD CHASSIS CAB BOX VAN 20 cu.m EURO VId								
3500 2.3 (145PS) Turbo D	2367	1133	39.8 (7.1)	38.1 (7.4)	38.7 (7.3)	191	37,190.00	38,088.33

Please note: On-the-road recommended retail prices (RRP) include number plates and delivery to Retailer of £583.33 (exc. VAT), 12 months' Vehicle Excise Duty £165.00 and new vehicle first registration fee of £55.00. Excludes fuel and insurance.

All Movanos include BlueInjection. Vehicles with BlueInjection technology will need regular AdBlue® top-ups also between servicing requirements. An indicator integrated into the on-board computer will warn you when you need to top up. More information under www.vauxhall.co.uk/adblue. In accordance with regulations R (EC) No. 715/2007 and R (EC) No. 692/2008 (in the versions respectively applicable).

#Fuel consumption data and CO<sub>2</sub> emission data are determined using the Worldwide harmonized Light vehicles Test Procedure (WLTP), and the relevant values are translated back to allow the comparability into NEDC, according to regulations R (EC) No. 715/2007, R (EU) No. 2017/1153 and R (EU) No. 2017/1151. The values do not take into account in particular use and driving conditions, equipment or options and may vary depending on the format of tyres. For more information on official fuel consumption and CO<sub>2</sub> emission values, please read the guidelines at http://vanfueldata.dft.gov.uk/

#### **NEW MOVANO MINIBUS PRICES**<sup>†</sup>

			Fuel e	economy mpg (litres/10	Okm)#			
	Minimum Mass (kg)*	Maximum Payload (kg)*	Urban driving	Extra-urban driving	Combined figure	CO₂ (g/km)#	Price (£) exc. VAT	On-the-road RRP (£) inc. VAT
L3 H2 FWD 17-SEAT MINIBUS EURO VId								
3900 2.3 (145PS) Turbo D Start/Stop	2511	1399	N/A (M2)	N/A (M2)	N/A (M2)	N/A (M2)	37,879.17	46,375.00

†Production for Movano 17-Seat Minibus is anticipated to begin March 2020 and could be liable to any economic price increases announced before this date.

Please note: On-the-road recommended retail prices (RRP) include number plates and delivery to Retailer of £700.00 (inc. £116.67 VAT), 12 months' Vehicle Excise Duty at £165.00 and new vehicle first registration fee of £55.00. Excludes fuel and insurance.

All Movanos include BlueInjection. Vehicles with BlueInjection technology will need regular AdBlue® top-ups also between servicing requirements. An indicator integrated into the on-board computer will warn you when you need to top up. More information under www.vauxhall.co.uk/adblue. In accordance with regulations R (EC) No. 715/2007 and R (EC) No. 692/2008 (in the versions respectively applicable).

#Fuel consumption data and CO₂ emission data are determined using the Worldwide harmonized Light vehicles Test Procedure (WLTP), and the relevant values are translated back to allow the comparability into NEDC, according to regulations R (EC) No. 715/2007, R (EU) No. 2017/1153 and R (EU) No. 2017/1151. The values do not take into account in particular use and driving conditions, equipment or options and may vary depending on the format of tyres. For more information on official fuel consumption and CO₂ emission values, please read the guidelines at http://vanfueldata.dft.gov.uk/

## NEW MOVANO TRABUS PRICES/FEATURES<sup>†</sup>

			Fuel e	conomy mpg (litres/10	Okm)#			
	Minimum Mass (kg)*	Maximum Payload (kg)*	Urban driving	Extra-urban driving	Combined figure	CO₂ (g/km)#	Price (£) exc. VAT	On-the-road RRP (£) exc. VAT
L3 H2 FWD TRABUS EURO VId								
3900 2.3 (145PS) Turbo D Start/Stop	2065	1825	N/A (M2)	N/A (M2)	N/A (M2)	N/A (M2)	34,540.00	35,343.33

The Vauxhall Trabus is a fully glazed panel van without bulkhead suitable for conversion into a passenger vehicle by a third-party Convertor. The Trabus includes basic Type Approval for registration as a Category M\*\* Passenger Vehicle and 2nd stage Type Approval must be completed by the Convertor to enable registration. The Trabus is fitted with the highly efficient and economical 2.3 Turbo D Euro VI engine with Start/Stop. There are no interior seats or internal trim within the load compartment.

Trabus highlights (The Trabus is an incomplete vehicle that can only be • Multi-function trip computer ordered through 'Special Build Request' process):

- Type-approved for Euro VI Category M emissions
- Driver's airbag
- Electronic stability programme
- Six-way adjustable driver's seat with armrest
- Dual front passengers' bench seat with dump latch facility
- Pulse cloth trim for front seats
- Digital Tachograph
- 62mph hardcoded Speed Limiter
- Front fog lights
- High beam assist
- Lane departure warning

- Bulkhead not fitted
- Digital radio/CD/MP3 CD player/stereo radio/aux-in socket/Bluetooth® connectivity for compatible mobile phones/USB connectivity/ integrated display/four 15-watt speakers (CD 16 DAB BT USB)
- No second or third-row seating
- Fixed windows nearside and offside rear panels
- Selective door locking with three-button key
- Uprated battery (110Ah)
- Glazed rear doors (90/180° opening)
- Underfloor-mounted full-size spare wheel
- Centre wheel covers (full-diameter wheel covers optional)
- Nearside sliding side-access door and opposite panel with fixed windows

#### †Production for Movano Trabus is anticipated to begin March 2020 and could be liable to any economic price increases announced before this date.

Please note: On-the-road recommended retail prices (RRP) include number plates and delivery to Retailer of £583.33 (exc. VAT), 12 months' Vehicle Excise Duty at £165.00 and new vehicle first registration fee of £55.00. Excludes fuel and insurance.

All Movanos include BlueInjection. Vehicles with BlueInjection technology will need regular AdBlue® top-ups also between servicing requirements. An indicator integrated into the on-board computer will warn you when you need to top up. More information under www.vauxhall.co.uk/adblue. In accordance with regulations R (EC) No. 715/2007 and R (EC) No. 692/2008 (in the versions respectively applicable).

All conversions must follow 'Vauxhall Convertor Requirements' including recommended dimensional data, detailed within Part 1, available at: www.converters-and-groupe-psa.com. The weight of any fitted conversion body will have to be deducted from these figures to establish actual payload and is subject to correct weight distribution. Variations from the recommended dimensions or weights may affect the vehicle's overall centre of gravity and stability. From 29 April 2013 conversion of N1 vehicles was affected by changes to type approval - for further information refer to the VCA website (N2 vehicles were affected from 29 October 2014). For further information please contact conversions@vauxhall.co.uk

#Fuel consumption data and CO<sub>2</sub> emission data are determined using the Worldwide harmonized Light vehicles Test Procedure (WLTP), and the relevant values are translated back to allow the comparability into NEDC, according to regulations R (EC) No. 715/2007, R (EU) No. 2017/1153 and R (EU) No. 2017/1151. The values do not take into account in particular use and driving conditions, equipment or options and may vary depending on the format of tyres. For more information on official fuel consumption and CO<sub>2</sub> emission values, please read the guidelines at http://vanfueldata.dft.gov.uk/

\*For definitions please refer to Glossary of Terms. \*\*M1 or M2 dependent on passenger configuration.

SAFETY	Option code	Movano	Minibus	Trabus	Price (£) exc. VAT	Price (£) inc. VAT
Driver/passenger airbags  • Driver's airbag		•	•	•		
• Front passengers' airbag with deactivation switch – Not available with Convenience Pack option.	AK5	0	0	0	260.00	312.00
• Electronic Stability Programme-plus (ESP-plus) with traction control and side wind assist - Works in conjunction with the vehicle's electronic braking and engine systems to keep the vehicle stable in many different situations. ESP monitors a variety of inputs to determine when the vehicle starts to lose traction, it can then immediately respond by varying the brake pressure between up to three wheels and adjust the engine output to help correct the loss of traction and improve stability.  Braking  • Four-channel Anti-lock Braking System (ABS) – Prevents the vehicle's wheels from locking up under heavy braking by momentarily reducing brake pressure at the appropriate wheel, ensuring that you can maintain control of the steering.  • Emergency brake assist – When emergency braking is detected the vehicle automatically applies the maximum possible braking assistance.  • Electronic brakeforce distribution – Automatically apportions the optimum braking force to each wheel.  • Hill start assist – Briefly maintains rear brake pressure to stop the vehicle rolling back on an incline.		•	•	•		
Advanced emergency brake assist – Standard on RWD DRW 4500 models.		•	•	•		
Advanced Safety Assist Pack	XiFJ	0	•	•	550.00	660.00
• High beam headlight assist • Lane departure warning • Side blind spot alert						

SAFETY CONTINUED	Option code	Movano	Minibus	Trabus	Price (£) exc. VAT	Price (£) inc. VAT
Bulkhead • Full-height steel bulkhead without window – Standard on Panel Van/optional on Platform Cab models.	AX6	0			135.00	162.00
• Full-height ABS plastic bulkhead with window – Doublecab only.		•				
• Full-height steel bulkhead with window – Standard on Chassis/Crew Cab models. Optional on Panel Van/Platform Cab models.	AX9	0			50.00	60.00
• M1 Type Approval for all rear seatbelt anchorages – European test procedures are calculated on the basis that seatbelt loading in an accident is likely to be higher in smaller vehicles because the deceleration rate is greater. The anchorage requirements therefore vary according to the category of vehicle. An M1 category vehicle is one which is used for the carriage of passengers and has no more than eight seats in addition to the driver's seat; an M2 category vehicle has more than eight seats in addition to the driver's seat and a maximum weight not exceeding five tonnes. Although Movano minibuses fall into this latter category, to ensure optimum safety, Vauxhall has insisted that these minibuses are tested to ECE regulation 14.05 at M1 loading, which requires the seatbelt and their anchorages to perform satisfactorily under deceleration loading of 20G – twice that required by the M2 test.  SECURITY						
Standard security features						
• Electronic engine deadlock immobiliser • Steering column lock • Secure fuel filler flap		•	•	•		
<ul> <li>Internal lockable rear and sliding side-access doors</li> <li>Under-floor spare wheel storage</li> <li>Wind down only when rear doors opened. Standard on Panel Van/Doublecab.</li> </ul>		•	•	•		
Remote control door locking (features depending on body type)  • Selective door locking • Two keys with integral remote • Door deadlocks		•	•	•		
• Third key with integral remote	K69	0	0	0	60.00	72.00
Security alarm system  • Engine compartment protection • Ultrasonic detectors in load area • Siren • Thatcham Category 1 approved (TCL1–101/1103)  – Not available on Platform Cab models.	UA6	0			370.00	444.00

HEATING AND VENTILATION	Option code	Movano	Minibus	Trabus	Price (£) exc. VAT	Price (£) inc. VAT
Cab heating • Four-speed fan • Illuminated controls • Four adjustable facia vents • Windscreen demist vents • Side window demist vents		•	•	•		
Air conditioning  • Air recirculation facility • Pollen filter • Illuminated controls • Chilled glovebox facility	C60	0		0	700.00	840.00
Air conditioning front and rear	CJ5		0	0	2,210.00	2,652.00
CABIN STORAGE  Accessory sockets  • 12-volt accessory socket beside gear lever		•	•	•		
Facia storage  • Driver's coin, ticket and card holder • Driver's oddments storage • Lidded glovebox (11-litre capacity)  • Central drinks holder • Front passenger semi-covered document tray		•	•	•		
Front door pockets  • Large door pocket with capacity for a 2-litre drink bottle • Oddments pocket		•	•	•		
Additional storage  • Overhead storage shelf		•	•	•		

Please note: The air conditioning in vehicles with N1, N2 or M2 type approval relies upon fluorinated greenhouse gases (R134a) for its functioning. The front system contains a quantity of overall 580g of R 134a, which corresponds to a CO<sub>2</sub> equivalent of 0.83 tons. The front and rear system in versions with up to 9-seats contains a quantity of overall 1,700g of R 134a, which corresponds to a CO<sub>2</sub> equivalent of 2.43 tons. The global warming potential amounts to 1430. Information acc. to R (EU) No. 517/2014.

COMFORT AND SEATING	Option code	Movano	Minibus	Trabus	Price (£) exc. VAT	Price (£) inc. VAT
Comfort						
<ul> <li>Height-adjustable steering wheel • Facia-mounted gear lever</li> <li>Floor-mounted handbrake lever • Pulse cloth seat trim</li> <li>Vinyl floor covering • Inertia-reel lap and diagonal seatbelts</li> <li>Height-adjustable outer front seatbelts</li> <li>Slip-resistant floor covering - Minibus models.</li> </ul>		•	•	•		
Vinyl seat trim						
• Grey vinyl seat trim – Not available on Doublecab models or with Convenience Pack/air-suspended driver's seat options/dual front passengers' multi-function office bench seat.	TAVX	0			50.00	60.00
Driver's seat						
• Height • Reach • Backrest recline • Height-adjustable padded head restraint • Driver's seat armrest						
'Comfort' driver's seat						
<ul> <li>Lumbar adjustment • Height • Reach • Backrest recline</li> <li>Height-adjustable padded head restraint • Centre fold-away armrest</li> <li>Not available on L4 R3500 DRW Dropside models.</li> </ul>	B21	0	0	0	135.00	162.00
Dual front passengers' bench seat						
<ul> <li>Fixed position bench seat and backrest</li> <li>Height-adjustable outer front padded head restraint</li> <li>Fixed centre seat padded head restraint</li> <li>Not available on Doublecab models.</li> </ul>		•	•	•		
Dual front passengers' multi-function office bench seat						
<ul> <li>Dual front passengers' bench seat</li> <li>Centre seat features flat-folding backrest with twin drinks holders, flat work surface and swivelling tray</li> <li>Underseat storage</li> <li>Standard on Doublecab models.</li> </ul>		•				

COMFORT AND SEATING CONTINUED	Option code	Movano	Minibus	Trabus	Price (£) exc. VAT	Price (£) inc. VAT
Single front passenger's seat		_		_		
<ul> <li>Reach • Backrest recline • Height-adjustable padded head restraint</li> <li>Not available with Convenience Pack option.</li> </ul>	AE1	0		0	60.00	72.00
Convenience Pack (Panel Van)						
<ul> <li>'Comfort' driver's seat with armrest and lumbar support</li> <li>Multi-function office bench seat with folding seat back on centre passenger seat including swivelling work tray and tilt forward seat cushions with underseat storage</li> <li>Retractable A4 facia document clip • 'One-touch down' facility for driver's electrically operated window</li> <li>Bulkhead soundproofing</li> <li>Not available when single front passenger's seat, front passengers' airbag or vinyl seat trim are specified.</li> </ul>	XHIA	0			450.00	540.00
Full-length soft-trimmed headlining			•			
Full-height interior side mouldings			•			
Doublecab rear seating						
<ul> <li>Four-individually contoured rear seats • Inertia-reel lap and diagonal seatbelts • Padded head restraints</li> <li>Integrated storage nets and cup holders • Full-length tray under rear seat cushion</li> </ul>		•				
Minibus rear seating						
• 14-individual rear passenger seats in staggered layout • Raised seating with illuminated gangway						

DRIVER ASSISTANCE	Option code	Movano	Minibus	Trabus	Price (£) exc. VAT	Price (£) inc. VAT
Windscreen wipers • Rain-sensitive windscreen wipers • Electric screenwash		•	•	•		
Parking assistance • Surround rear vision – Panel Van/Doublecab models.	5J6	0			850.00	1,020.00
• Front and rear parking distance sensors	UD5	0			300.00	360.00
• Rear-view camera • Front and rear parking distance sensors	UE5	0			450.00	540.00
• Rear parking distance sensors – Not available on Chassis/Crew/Platform Cab models or derivatives.	UD7	0	0	0	275.00	330.00
• Nearside blind spot/junction mirror located in front passenger sunvisor		•	•	•		
Cruise control, speed limiter and multi-function trip computer  • Cruise control • Trip odometer • Vehicle range based on remaining fuel • Average speed  • Average fuel economy • Instantaneous fuel economy • Driving time	K34	0	0	0	260.00	312.00
Speed limiter – These are factory-fitted speed limiters that cannot be adjusted by driver.  • Choice of three speeds: 56mph/62mph/68mph – 56mph speed limiter standard on RWD DRW 4500 models. 62mph speed limiter standard on Minibus/Trabus.	KYJ (56mph) KYK (62mph) KYL (68mph)		•	•	85.00	102.00

DRIVER INFORMATION	Option code	Movano	Minibus	Trabus	Price (£) exc. VAT	Price (£) inc. VAT
Instrumentation						
<ul> <li>Speedometer • Rev counter • Digital fuel gauge with low fuel warning light</li> <li>Coolant temperature gauge with warning light</li> </ul>				•		
ECO features						
• Shift-up indicator (manual models) – Indicates when to change gear for optimum fuel economy.						
Driver information display						
<ul> <li>Monochrome display located in instrument cluster</li> <li>Odometer</li> <li>Service-due indicator</li> <li>Displays trip computer data (when fitted)</li> </ul>				•		
Central facia display						
<ul> <li>Audio information</li> <li>Digital clock with automatic RDS time adjustment</li> <li>Outside air temperature with ice warning function</li> <li>Additional features and location dependent on infotainment unit (see Infotainment for details)</li> </ul>		•	•	•		
Warning indicators						
• Low oil level, low brake fluid, brake pad wear, battery, fuel filter, low AdBlue® level, seatbelt warning and doors open						
Smart digital tachograph						
• CANbus interface • Odometer display is changed from miles to kilometres						
- Standard on RWD DRW 4500/Minibus/Trabus models.						
<ul> <li>Important: The digital tachograph must be specified at time of ordering as it cannot be fitted retrospectively.</li> <li>Option price does not include calibration which must be carried out at an approved tachograph centre within</li> </ul>	TGF	0			535.00	642.00
14 days of the vehicle's registration. Please note: The legislation regarding the use of tachographs is complex						0 1—10 0
and operators should seek independent advice or speak to the Commercial Vehicle specialist at your Vauxhall						
Retailer to ensure compliance. Alternatively your local DVLA office will also be able to provide clarification of the relevant legislation.						

INFOTAINMENT	Option code	Movand	Minibus	Trabus	Price (£) exc. VAT	Price (£) inc. VAT
CD 16 BT USB						
Onboard features:  • DAB digital radio • AM/FM stereo radio with 18-station presets • CD/MP3 CD player • High-level display • RDS with Traffic Programme • Two 15-watt speakers  Media connections:  • USB connection with iPod control • Aux-in socket • Bluetooth® audio streaming (A2DP Profile)  Mobile phone portal:		•	•	•		
• Bluetooth® connectivity • Vehicle microphone • Phone book access – Contacts/last calls/missed calls etc. (features dependent on mobile phone).						
Multimedia Navi Pro						
Onboard features: • 7-inch colour touchscreen • AM/FM stereo radio with 15 Station presets • DAB Digital radio • RDS with Traffic Programme • 20 watts per channel output • Four speakers (eight on Doublecab models)						
Navigation features: • Satellite navigation system • 3D street level mapping • European coverage • Structured or one-box destination entry • Points-of-interest search • Eco routing • Map updates via USB						
<ul> <li>Wi-fi enabled connected navigation features:</li> <li>Three years subscription to TomTom Live* • On-line navigation services provided by TomTom® include: • TomTom® live traffic updates</li> <li>Local weather information • Nearby fuel station display • Local address search and contact info for points of interest</li> </ul>	10R	0		0	760.00	912.00
Media connections:  • USB connection with iPod control • Bluetooth® A2DP audio streaming (Advanced Audio Distribution Profile)						
<ul> <li>Mobile phone portal:</li> <li>Bluetooth® connectivity • Handsfree calls via steering wheel controls • Vehicle microphone</li> <li>Phone book access – Contacts/last calls/missed calls etc. are mirrored on the display and are easily navigated using the touchscreen (features dependent on mobile phone).</li> </ul>						
Smartphone interface:  • Apple CarPlay™  • Android Auto™ – Smartphone projection that allows operations via voice command, touchscreen and buttons to control apps and music playback.						
Additional features						
• Steering column mounted audio controls • Flexible roof-mounted aerial						

\*Additional terms and conditions apply to connected services, including customer acceptance of location sharing prior to activation.

● = Standard equipment. ○ = Optional at extra cost.

LOAD ACCESS	Option code	Movano	Minibus	Trabus	Price (£) exc. VAT	Price (£) inc. VAT
Nearside access Nearside side-access door:						
• Nearside sliding side-access door • Unglazed - Standard on Panel Van.						
Nearside side-access door with fixed windows:  • Fixed window to standard nearside sliding side-access door (£200)  • Fixed window to opposite offside body panel (£165)  – Standard on Doublecab.		•	•	•	365.00	438.00
Nearside side–access door with sliding windows:  • Sliding window to standard nearside sliding side-access door (£335)  • Sliding window to opposite offside body panel (£335)		•		•	670.00	804.00
Nearside sidestep: • Electrically operated sidestep			•			
Offside access						
Offside side-access door: • Offside sliding side-access door • Unglazed – Panel Van only.		•			310.00	372.00
Offside side-access door with fixed windows:  • Fixed window to standard nearside sliding side-access door (£200)  • Offside side-access door (£310)  • Fixed window to offside side-access door (£165)		•			675.00	810.00
Offside side-access door with sliding windows:  • Sliding window to standard nearside sliding side-access door (£335)  • Offside side-access door (£310)  • Sliding window to offside side-access door (£335)					980.00	1,176.00

LOAD ACCESS CONTINUED	Option code	Movano	Minibus	Trabus	Price (£) exc. VAT	Price (£) inc. VAT
Rear access Rear solid doors: • Twin rear doors • 90°/180° opening		•				
• Twin rear doors • 270° opening – Not available on L1 models.	7U4	0			285.00	342.00
Rear glazed doors: • Glazed rear doors • 90°/180° opening	J1X	0	•	•	110.00	132.00
• Heated rear windows – Only available with glazed rear doors.	C49	0	0	0	110.00	132.00
Glazed Pack						
<ul> <li>Fixed window to standard nearside side-access door • Fixed window to opposite offside body panel</li> <li>Rear glazed doors • Rear glazed side panels</li> </ul>	A10	0			430.00	516.00

LOAD RESTRAINT	Option code	Movano	Minibus	Price exc. V	
Load anchorage					
<ul> <li>Fixed floor-mounted load restraint lashing eyes (L1 models x 6, L2/L3 models x 8, L4 models x 10)</li> <li>Nearside/offside rear door column load restraint lashing eyes</li> </ul>					
Load lining		L1 H1 O		590.0	0 708.00
• Full-height plywood load lining • Plywood wheel arch protection – Not available with glazed side-access door(s). Only available with resin-coated plywood load floor covering.		L1 H2 O		600.0	0 720.00
	N20	L2 O		615.0	0 738.00
		L3 O		630.0	0 756.00
		L4 O		780.0	0 936.00
Desire es stad abuves ad la ad flacer es verinar. Deval Van embr	B68	L1/L2 ()		330.0	0 396.00
• Resin-coated plywood load floor covering – Panel <b>V</b> an only.	808	L3/L4 ()		370.0	0 444.00
Illuminated load area		•			
Individual saloon lighting			•		

EXTERIOR CONVENIENCE/STYLING	Option code	Movano	Minibus	Trabus	Price (£) Price (£) exc. VAT inc. VAT
Exterior features • Integral steps in front bumper • Laminated windscreen • Body side-protection mouldings		•	•	•	
• Front and rear mudflaps	Q8H	0	0	0	80.00 96.00
• Rear bumper with integral step – Standard on RWD/RWD DRW Panel Van/Doublecab models. Optional on FWD Panel Van/Doublecab models.	VF6	0			260.00 312.00
Windows • Electrically operated front windows		•	•	•	
Door mirrors  • Foldable electrically adjustable/heated door mirrors  • Wide-angle mirror on driver's side • Integrated side-repeat indicators		•	•	•	
Extendable door mirrors (Chassis, Crew and Platform Cab)  • Long arm exterior mirrors – Long arm exterior mirrors should be applied to any vehicle with an overall width of 2.17 to 2.35 metres.	DBE	0			85.00 <b>102.00</b>
Paint finish • Special paint – Restrictions apply, please consult your Retailer for details.		0	0	0	At extra cost
EXTERIOR LIGHTING		<b>'</b>	1		
Standard lighting  • Automatic lighting control with tunnel detection • Lights-on audible warning • Manual headlight beam levelling • Twin reversing lights  • Hazard warning lights • Rear fog lights • Centre rear brake light (excluding Chassis/Crew/Platform Cab models or derivatives)  • Side-repeater in exterior mirrors		•	•	•	
• Front fog lights – Standard on 4500 models.	T3U	0	•	•	105.00 126.00


MECHANICA	L			Option code	Movano	Minibus	Trabus	Price (£) exc. VAT	Price (£) inc. VAT
Transmission									
Six-speed manual gearbox: FWD models: • Transverse engi RWD/RWD DRW models: • Lon	•				•	•	•		
Tecshift six-speed transmission Tecshift transmission adds elec		he clutch and gear	selection to the standard six speed transmission.						
<ul> <li>the vehicle can be driven by an</li> <li>Electronic gear selection – Technology</li> <li>automatic or manual.</li> <li>Automatic mode – The driver selection</li> </ul>	n 'automatic-only' driving shift also controls gear selects forward or revers change gear sequential	g licence holder. selection, leaving t e gear and Tecshif ly by pushing the l	aning that there is no clutch pedal and ne driver with two gear-shifting options does everything else, just like an automatic gearbox. ver forward (higher gear) or pulling it backwards (lower gear). e in manual mode.		0			See pr	ice pages
Steering • Power-assisted rack and pinion	n system • Turns lock-to	-lock: 3.7							
Turning circles	Kerb-to-kerb	Wall-to-wall							
FWD L1	12.0m (39.3ft.)	12.5m (41.0ft.)							
FWD/RWD/RWD DRW L2	13.6m (44.6ft.)	14.1m (46.2ft.)							
FWD L3	15.7m (51.5ft.)	16.2m (53.1ft.)							
RWD/RWD DRW L3	13.6m (44.6ft.)	14.1m (46.2ft.)							
RWD/RWD DRW L4	15.7m (51.5ft.)	16.2m (53.1ft.)							
Brakes									
Front ventilated disc brakes: • FWD/RWD/RWD DRW: 302m	m x 28mm				•	•	•		
Rear disc brakes: • FWD/RWD: 305mm x 12mm •	RWD DRW: 305mm x 18	3mm							

MECHANICAL CONTINUED	Option code	Movano	Minibus	Trabus	Price (£) exc. VAT	Price (£) inc. VAT
Fuel tank • 80 litres (17.6 gallons) capacity		•	•	•		
• 105 litres (23.1 gallons) capacity – Not available on Core Conversions (excluding L3 Box).	NH7	0		0	110.00	132.00
AdBlue® tank • 26 litres (5.7 gallons) capacity		•	•	•		
<ul> <li>Towing</li> <li>Tow bar with 13-pin electrics (does not suit trailers with LED lights)</li> <li>Trailer stability programme</li> <li>Unless specific exemptions apply, vehicles operated with a trailer, where the combined weight of the vehicle, trailer and payload exceeds 3500kg, require a digital tachograph. For trailers with LED lights use genuine</li> <li>Vauxhall Accessory tow bars which also include trailer stability programme. Not available on Aluminium</li> <li>Tipper L4 H1 RWD Crew Cab DRW models.</li> </ul>	VR2/VTO	0			385.00	462.00
Electrical • 95Ah maintenance-free battery (105Ah on Tecshift models) • 185A alternator		•	•	•		
• Second battery – Requires six-pin electrical connector. Not available with single passenger seat options, spare wheel or Convenience Pack on FWD models.	овс	0	0		485.00	582.00
CANbus interface Allows the vehicle's electrical systems to integrate with additional equipment.  – Standard on RWD DRW 4500 models.	KC6	0			135.00	162.00
Six-pin electrical connector for conversions  – Standard on Dropside/Tipper.	KPD	0			60.00	72.00

MECHANICAL CONTINUED	Option code	Movano	Minibus	Trabus	Price (£) exc. VAT	Price (£) inc. VAT
Front suspension  • MacPherson type • Independent double wishbones • Coil springs • Telescopic dampers		•	•	•		
Rear suspension  • Tubular axle • Telescopic dampers • Variable rate leaf springs  FWD models: • Single leaf springs • Single rear wheels  RWD models: • Double leaf springs • Single rear wheels  RWD DRW models: • Triple leaf springs • Twin rear wheels		•	•	•		
Body Conversion Pack A (Chassis and Platform Cab)  • Extended wiring loom • Six-pin connector for conversions • 16-pin connector for cab-based conversions	XZCM	0			95.00	114.00
Body Conversion Pack B (Crew Cab)  • Extended wiring loom • Six-pin connector for conversions	XZCN	0			60.00	72.00

ADDITIONAL FEATURES	Option code	Movano	Minibus	Trabus	Price (£) exc. VAT	Price (£) inc. VAT
Tipper assembly: Five-stage chrome-plated underfloor ram • Sliding and internal self-lubricating components made of reinforced nylon and Teflon Anti-vibration Teflon plates on a secondary frame Tipper deck: Steel platform, powder coated in dark grey • Integrated cabin protection and ladder rack 400mm anodised aluminium removable side and rear alloy panels with recessed hinges Top and bottom hinged rear panel • Recessed side and tailboard operating levers Removable rear posts • Galvanised fixing bolts • Automatically releasing rear panel during the rear tipping phase Frame and cross-members in edged galvanised sheet		•				
<ul> <li>Electrics:</li> <li>Audible warning during operation • Fused power supply with isolator switch • Electro/hydraulic power pack</li> <li>Side lights where required • Remote control on wander lead located behind driver's seat</li> <li>Exterior:</li> <li>Additional half-height tool box on L3 Chassis Cab Tipper models (2100 x 650 x 750mm) • Rear mudflaps</li> <li>Side-protection under-run bars – 4500 models only</li> </ul>						
Load restraint: • Eight integrated load lashing points conforming to DIN 75410 standards						
Dropside  Exterior:  • Plywood load floor with non-slip resin surface coating • Integrated cabin protection and ladder rack  • 400mm anodised aluminium removable side and rear alloy panels with recessed hinges • Removable rear posts  • Integrated load lashing rings conforming to DIN 75410 standards • Rear mudguards • Galvanised fixing bolts  • Side lights where required • Frame and cross-members in edged galvanised sheet • Side-protection under-run bars – 4500 models only						
Box Van Interior/exterior: • Polyester lightweight box with smooth external appearance • Aluminium frame • Long arm exterior mirrors • 18mm plywood covered anti-slip floor • Twin rear 270° opening aluminium doors • Folding rear step fitted to offside		•				
Rear roller shutter door	D5W	0			760.00	912.00

## NEW MOVANO EXTERIOR COLOURS



The colours reproduced may vary slightly from the actual paint colour. As a result they should be used as a guide only. Your Vauxhall Retailer has a comprehensive display of our paint samples. On Cab and Conversion variants the colours illustrated apply to the vehicle cab only.

 $\blacksquare$  = Standard equipment.  $\bigcirc$  = Optional at extra cost.

## NEW MOVANO WHEELS AND TYRES

	Option code	Movano	Minibus	Trabus	Price (£) exc. VAT	Price (£) inc. VAT
FWD 2800/FWD 3300 models						
<ul> <li>6.5J x 16-inch steel wheels</li> <li>215/65 R 16 tyres</li> <li>Full-size spare wheel</li> <li>Wheel centre covers</li> </ul>		•				
FWD 3500/3900 models						
<ul> <li>6.5J x 16-inch steel wheels</li> <li>225/65 R 16 tyres</li> <li>Full-size spare wheel – Excludes Minibus models.</li> <li>Wheel centre covers</li> </ul>		•	•	•		
RWD 3500 models						
<ul> <li>7J x 16-inch steel wheels</li> <li>235/65 R 16 tyres</li> <li>Full-size spare wheel</li> <li>Wheel centre covers</li> </ul>		•				
RWD DRW 3500/RWD DRW 4500 models						
<ul> <li>5.5J x 16-inch steel wheels</li> <li>195/75 R 16 tyres</li> <li>Twin rear wheels</li> <li>Full-size spare wheel</li> </ul>		•				

## NEW MOVANO WHEELS AND TYRES

	Option code	Movano	Minibus	Trabus	Price (£) exc. VAT	Price (£) inc. VAT
All-season tyres - Continental Vanco Four Season 2						
FWD models: 225/65 R 16 – Not available on FWD 2800 models. RWD models: 235/65 R 16 RWD DRW models: 195/75 R 16 – Not available on RWD 4500 models.	NRK	0	0	0	360.00	432.00
Full-diameter wheel covers	QP9	0	0	0	60.00	72.00
– Not available on RWD DRW models.	QF3		)		00.00	72.00
Tyre inflation kit in lieu of spare wheel – Not available on RWD/RWD DRW models.	WTC	N/C	•	N/C	No-cos	t option

#### **Tyre Rating**

Fuel efficiency Wet grip		Wet arin	External	noise
Tyre size	group	performance	Measured (dB)	Group
195/75 R 16	В	В	72	<b>(C+)</b> )
215/65 R 16	В	В	71	
225/65 R 16	B-E	B-C	70	(C-1)
235/65 R 16	C-E	В	70	

Tyre rating according to EU Regulation 1222/2009

## NEW MOVANO DIESEL ENGINES

Engine (Front-wheel drive models)	2.3 (135PS) Turbo D BlueInjection 2.3 (150PS) Turbo D BlueInjection with S/S		2.3 (180PS) Turbo D BlueInjection with S/S
Capacity	2298cc	2298cc	2298cc
Maximum power	135PS (99kW) @ 3500rpm	150PS (110kW) @ 3500rpm	180PS (132kW) @ 3500rpm
Maximum torque	360Nm (266 lb.ft.) @ 1600rpm	385Nm (284 lb.ft.) @ 1750rpm	400Nm (295 lb.ft.) @ 1500-2750rpm
Configuration	4 cylinders, 4 valves per cylinder, double overhead camshafts	4 cylinders, 4 valves per cylinder, double overhead camshafts	4 cylinders, 4 valves per cylinder, double overhead camshafts
Fuel/induction system	Twin variable geometry turbochargers with intercoolers. Common rail fuel injection	Twin variable geometry turbochargers with intercoolers. Common rail fuel injection	Twin variable geometry turbochargers with intercoolers. Common rail fuel injection
Emission compliance	Euro 6D TEMP	Euro 6D TEMP	Euro 6D TEMP
WLTP fuel economy range – mpg (I/100km)	26.9 (10.5) – 31.4 (9.0)	27.4 (10.3) – 32.2 (8.8)	26.9 (10.5) – 31.4 (9.0)
WLTP CO <sub>2</sub> emission range – g/km	276 – 236	270 – 230	277 – 235
Service interval	25,000 miles or two years (whichever occurs sooner)	25,000 miles or two years (whichever occurs sooner)	25,000 miles or two years (whichever occurs sooner

Engine (Rear-wheel drive models*)	2.3 (130PS) Turbo D BlueInjection	2.3 (145PS) Turbo D BlueInjection with S/S	2.3 (165PS) Turbo D BlueInjection with S/S
Capacity	2298cc	2298cc	2298cc
Maximum power	130PS (96kW) @ 3500rpm	145PS (107kW) @ 3500rpm	165PS (120kW) @ 3500rpm
Maximum torque	330Nm (243 lb.ft.) @ 1500rpm	360Nm (266 lb.ft.) @ 1500rpm	380Nm (266 lb.ft.) @ 2000rpm
Configuration	4 cylinders, 4 valves per cylinder, double overhead camshafts	4 cylinders, 4 valves per cylinder, double overhead camshafts	4 cylinders, 4 valves per cylinder, double overhead camshafts
Fuel/induction system	Twin variable geometry turbochargers with intercoolers. Common rail fuel injection	Twin variable geometry turbochargers with intercoolers. Common rail fuel injection	Twin variable geometry turbochargers with intercoolers. Common rail fuel injection
Emission compliance	EuroVId	EuroVId	EuroVId
Service interval	25,000 miles or two years (whichever occurs sooner)	25,000 miles or two years (whichever occurs sooner)	25,000 miles or two years (whichever occurs soon

S/S = Start/Stop. \*RWD heavy-duty engines have no requirement to comply with WLTP legislation.

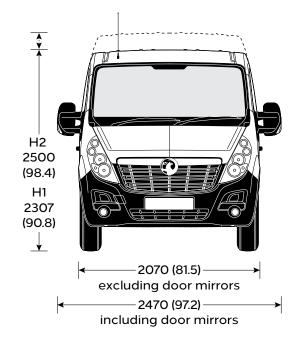
Vehicles with BlueInjection technology will need regular AdBlue® top-ups also between servicing requirements. An indicator integrated into the on-board computer will warn you when you need to top up. More information under www.vauxhall.co.uk/adblue In accordance with regulations R (EC) No. 715/2007 and R (EC) No. 692/2008 (in the versions respectively applicable).

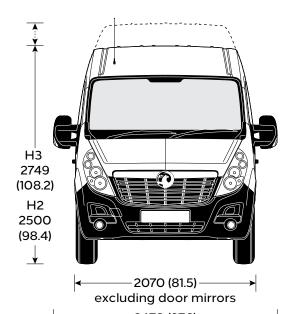
## NEW MOVANO FWD PANEL VAN SPECIFICATIONS

<b>Loadspace Dimensions</b>			L1	L	2	L3
Maximum length			2583 (101.7)	3083	(121.4)	3733 (147.0)
Maximum width			1765 (69.5)	1765 (	69.5)	1765 (69.5)
Width between wheel a	rches		1380 (54.3)	1380 (	(54.3)	1380 (54.3)
Maximum height – H1			1700 (66.9)	_	-	-
Maximum height – H2			1894 (74.6)	1894	(74.6)	1894 (74.6)
Maximum height – H3			_	2144 (	84.4)	2144 (84.4)
Loadspace Access						
Side door aperture heig	jht – H1		1581 (62.2)	_	-	-
Side door aperture heig	ht - H2/H3		1780 (70.1)	1780	(70.1)	1780 (70.1)
Side door aperture widt	:h		1050 (41.3)	1270 (	50.0)	1270 (50.0)
Rear door aperture heig	ght – H1		1627 (64.0)	_	-	-
Rear door aperture heig	ght – H2/H3		1820 (71.7)	1820	(71.7)	1820 (71.7)
Rear door aperture widt	th		1577 (62.1)	1577	(62.1)	1577 (62.1)
Loading height (unlade	n)		563 (22.2)	562 (	22.1)	557 (21.9)
	L1 H1	L1 H2	L2 H2	L2 H3	L3 H2	L3 H3
Loadspace Volumes cu.	m (cu.ft.)					
Panel Van – Maximum	7.8 (275)	8.6 (304)	10.8 (381)	12.3 (434)	13.0 (459)	14.8 (523
Panel Van - VDA	7.0 (247)	_	9.4 (322)	_	11.3 (399)	_

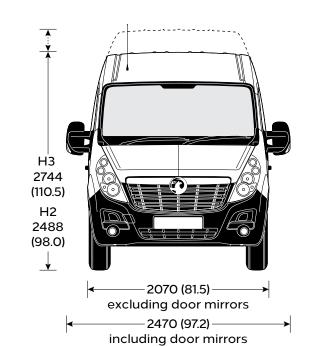
#### **Plated Weights and Towing Data** kg

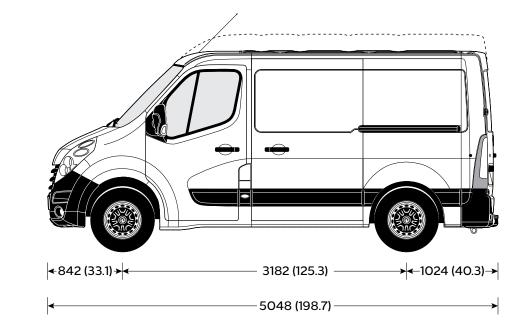
	V		Plated	weights	Towing	weights	Plated Gross Combination
Model		Weights (GVW)	Front axle	Rear axle	Braked	Un- braked	Weights (GCW)
L1 H1/H2 Panel Van	F2800	2800	1550	1650	2500	750	5300
	F3300	3300	1650	1900	2500	750	5800
	F3500	3500	1850	2100	2500	750	6000
L2 H2/H3 Panel Van	F3300	3300	1700	1900	2500	750	5800
	F3500	3500	1850	2100	2500	750	6000
L3 H2/H3 Panel Van	F3500	3500	1850	2100	2500	750	6000
	'	'					

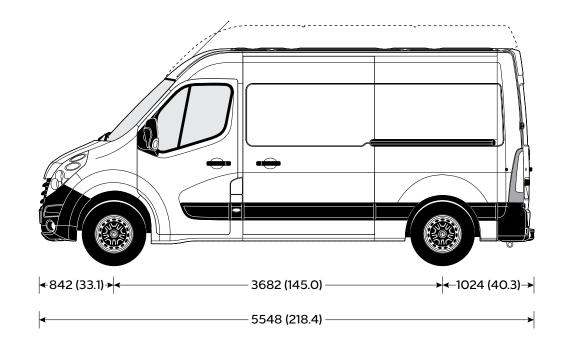


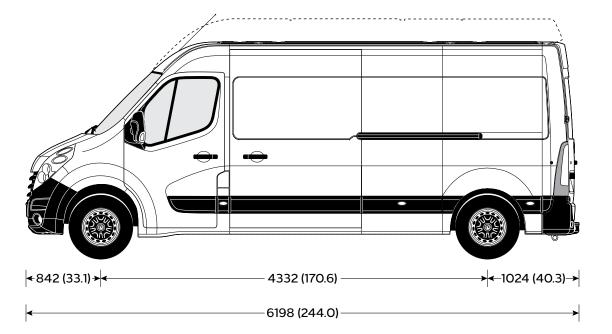


including door mirrors









Gross plated weights (including axle weights) quoted on the vehicle plate are to UK plated weight specification and must never be exceeded. For further information please see Glossary of Terms.

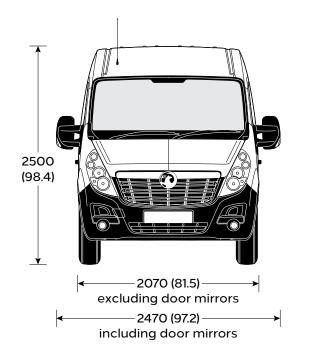
All measurements are in mm (inches) unless stated otherwise. Heights shown unladen.

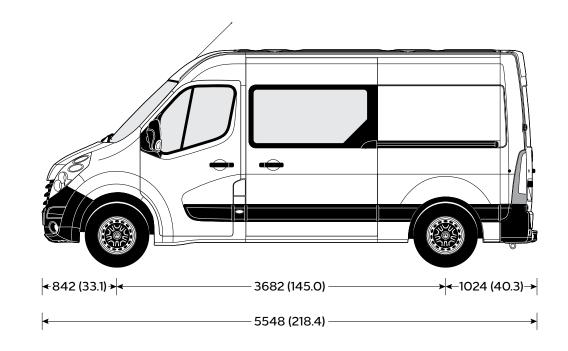
## NEW MOVANO FWD DOUBLECAB SPECIFICATIONS

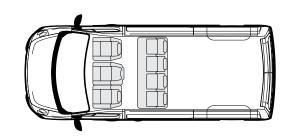
Loadspace Dimensions	L2	L3
Maximum length at load floor	2175 (85.6)	2825 (111.2)
Maximum length behind rear seats	1990 (78.3)	2640 (103.9)
Maximum width	1765 (69.5)	1765 (69.5)
Width between wheel arches	1380 (54.3)	1380 (54.3)
Maximum height	1894 (74.6)	1894 (74.6)
Loadspace Access		
Side door aperture height	1780 (70.1)	1780 (70.1)
Side door aperture width	1270 (50.0)	1270 (50.0)
Rear door aperture height	1820 (71.7)	1820 (71.7)
Rear door aperture width	1577 (62.1)	1577 (62.1)
Loading height (unladen)	562 (22.1)	557 (21.9)
Loadspace Volumes cu.m (cu.ft.)		
Doublecab	6.9 (244)	9.0 (318)

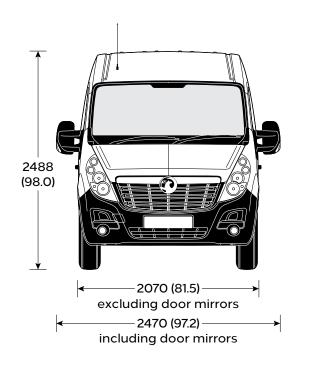
<b>Plated</b>	Weights	and 1	Towing	Data	ka
I Idted	TT CIGITES	alla	. •		N

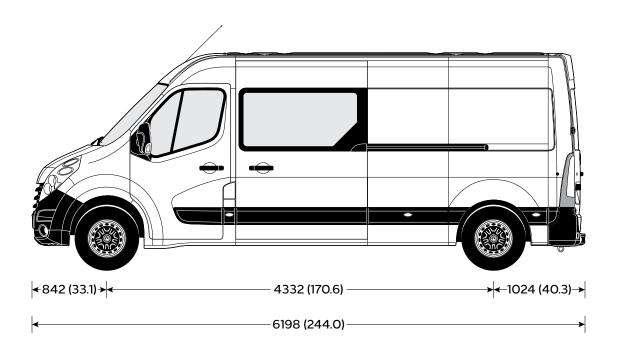
		Gross Vehicle	Plated	weights	Towing	weights	Plated Gross Combination	
Model		Weights (GVW)	Front axle	Rear axle	Braked	Un- braked	Weights (GCW)	
L2 H2/L3 H2 Doublecab	F3500	3500	1850	2100	2500	750	6000	

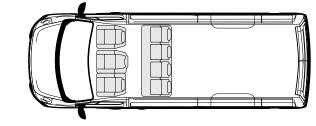












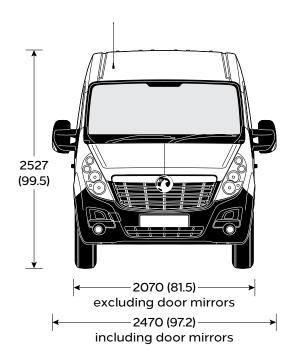
Gross plated weights (including axle weights) quoted on the vehicle plate are to UK plated weight specification and must never be exceeded. For further information please see Glossary of Terms.

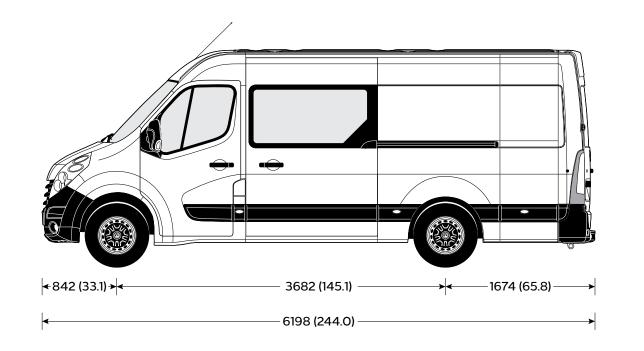
## NEW MOVANO RWD DOUBLECAB SPECIFICATIONS

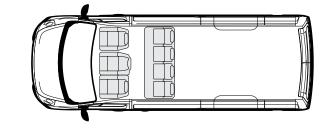
Loadspace Dimensions	L3
Maximum length at load floor	2825 (111.2)
Maximum length behind rear seats	2640 (103.9)
Maximum width	1765 (69.5)
Width between wheel arches	1380 (54.3)
Maximum height	1798 (70.8)
Loadspace Access	
Side door aperture height	1684 (66.3)
Side door aperture width	1270 (50.0)
Rear door aperture height	1724 (67.9)
Rear door aperture width	1577 (62.1)
Loading heights (unladen)	674 (26.5) – 696 (27.4)
Loadspace Volumes cu.m (cu.ft.)	
Doublecab	8.4 (297)

<b>Plated</b>	Weights	and	<b>Towing</b>	<b>Data</b> kg

		Gross Vehicle	Plated	weights	Towing	weights	Plated Gross Combination
Model		Weights (GVW)	Front axle	Rear axle	Braked	Un- braked	Weights (GCW)
L3 H2 Doublecab	R3500	3500	1850	2300	2500	750	6000



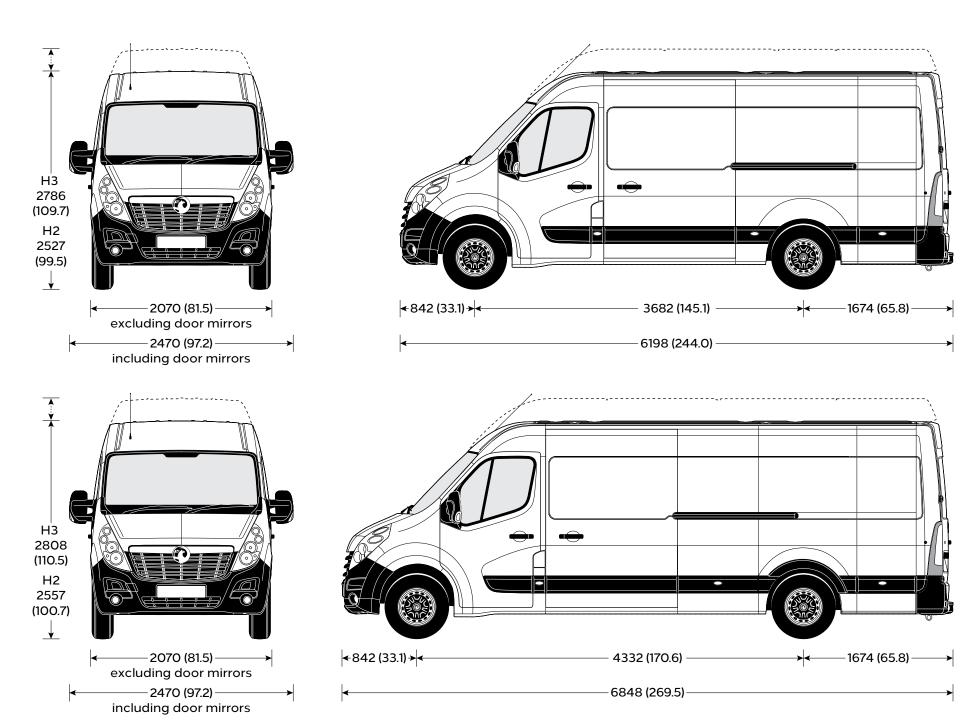




## NEW MOVANO RWD PANEL VAN SPECIFICATIONS

Loadspace Dimensions		L3		L4
Maximum length		3733 (147.0)	438	33 (172.6)
Maximum width		1765 (69.5) 1765 (69.		65 (69.5)
Width between wheel arches		1380 (54.3) 1380 (54.		30 (54.3)
Maximum height – H2		1798 (70.8) 1798 (70		98 (70.8)
Maximum height – H3		2048 (80.6)	20-	48 (80.6)
Loadspace Access			,	
Side door aperture height		1684 (66.3) 1684 (		34 (66.3)
Side door aperture width		1270 (50.0) 1270 (50		70 (50.0)
Rear door aperture height		1724 (67.9) 1724 (6		24 (67.9)
Rear door aperture width		1577 (62.1) 1577 (62		77 (62.1)
Loading heights (unladen)	69	6 (27.4) – 724 (2	28.5) 71	7 (28.2)
	L3 H2	L3 H3	L4 H2	L4 H3
Loadspace Volumes cu.m (cu.ft.)				
Panel Van – Maximum	12.4 (438)	14.2 (501)	14.9 (526)	17.0 (600)
Panel Van – VDA	10.9 (385)	12.2 (431)	12.9 (456)	14.1 (498)

Plated Weights and 10	wing Data kg	Gross Vehicle	Plated	weights	Towing	weights	Plated Gross Combination
Model		Weights (GVW)	Front axle	Rear axle	Braked	Un- braked	Weights (GCW)
L3 H2/H3 Panel Van	R3500	3500	1850	2300	2500	750	6000
L4 H2/H3 Panel Van	R3500	3500	1850	2300	2500	750	6000

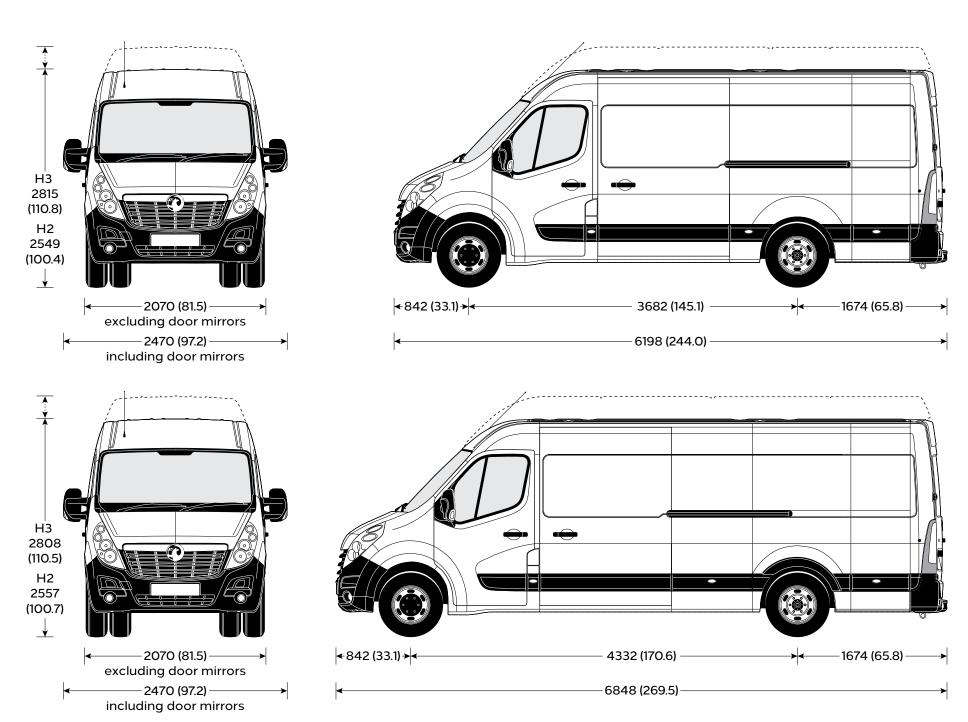


## NEW MOVANO RWD DRW PANEL VAN SPECIFICATIONS

Loadspace Dimensions		L3		L4
Maximum length		3733 (147.0)	438	33 (172.6)
Maximum width		1765 (69.5) 1765 (69		65 (69.5)
Width between wheel arches		1080 (42.5) 1080 (42		30 (42.5)
Maximum height – H2		1798 (70.8) 1798 (70.		98 (70.8)
Maximum height – H3		2048 (80.6)	204	48 (80.6)
Loadspace Access			'	
Side door aperture height		1684 (66.3) 1684 (6		34 (66.3)
Side door aperture width		1270 (50.0) 1270 (50		70 (50.0)
Rear door aperture height		1724 (67.9) 1724 (67.9)		24 (67.9)
Rear door aperture width		1577 (62.1) 1577 (6		77 (62.1)
Loading heights	723	3 (28.4) – 724 (2	28.5) 71	7 (28.2)
	L3 H2	L3 H3	L4 H2	L4 H3
Loadspace Volumes cu.m (cu.ft.)				
Panel Van – Maximum	12.4 (438)	14.2 (501)	14.9 (526)	17.0 (600)
Panel Van – VDA	10.7 (378)	12.0 (424)	12.7 (448)	13.9 (491)

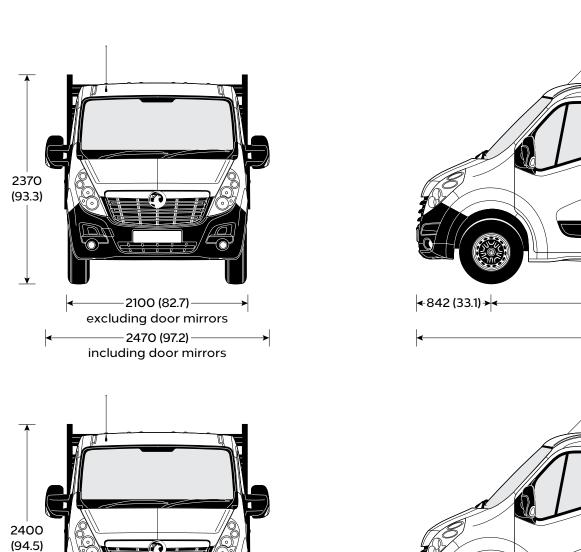
Plated Weights and Towing Data
--------------------------------

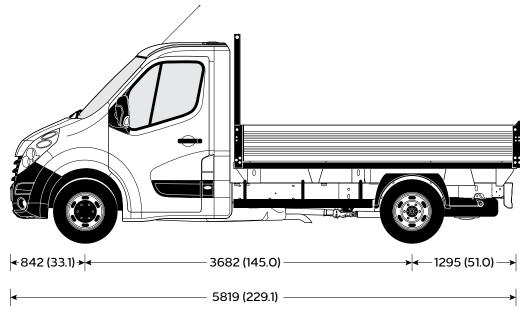
		Gross Vehicle	Plated	weights	Towing	weights	Plated Gross Combination
Model		Weights (GVW)	Front axle	Rear axle	Braked	Un- braked	Weights (GCW)
L3 H2/H3 Panel Van	R3500 DRW	3500	1850	2800	3000	750	6500
L3 H2/H3 Panel Van	R4500 DRW	4500	1850	3200	3000	750	7500
L4 H2/H3 Panel Van	R3500 DRW	3500	1850	2800	3000	750	6500
L4 H2/H3 Panel Van	R4500 DRW	4500	1850	3200	3000	750	7500



## NEW MOVANO TIPPER SPECIFICATIONS

Loadspace Dimensions	L2 FWD	L2 RWD DRW	L3 RWD DRW
Maximum length	3205 (126.2)	3205 (126.2)	3105 (122.2)
Maximum width	2040 (80.3)	2040 (80.3)	2040 (80.3)
Body side height	400 (15.7)	400 (15.7)	400 (15.7)
Loading height (unladen)	1090 (42.9)	1090 (42.9)	1090 (42.9)
Load area sq.m (sq.ft.)	6.5 (69.4)	6.5 (69.4)	6.3 (68.2)

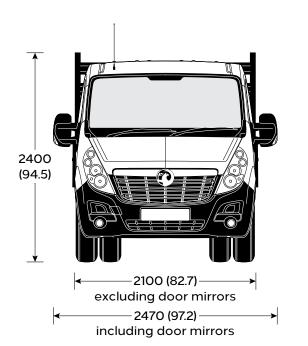




3682 (145.0)

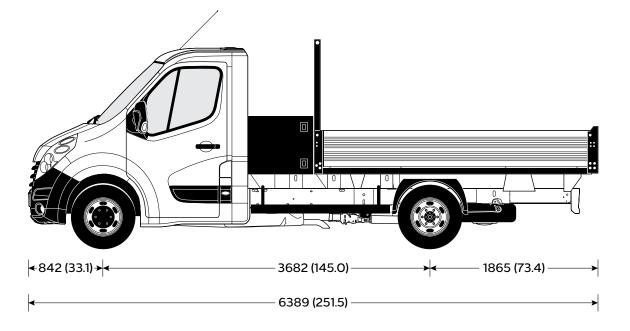
5819 (229.1)

**→**← 1295 (51.0) →



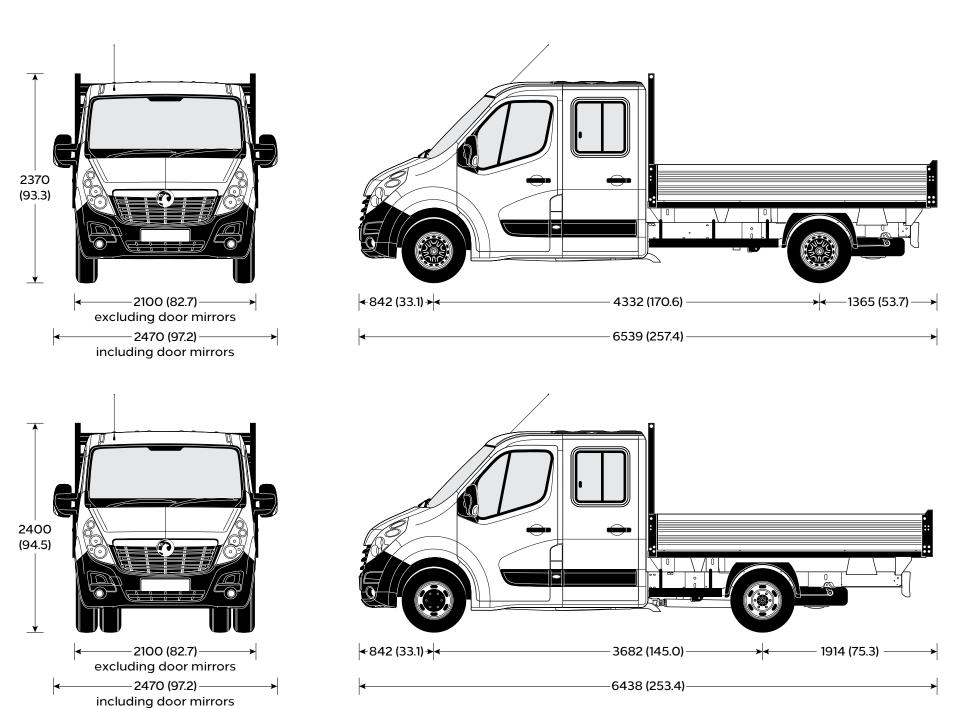
excluding door mirrors

including door mirrors



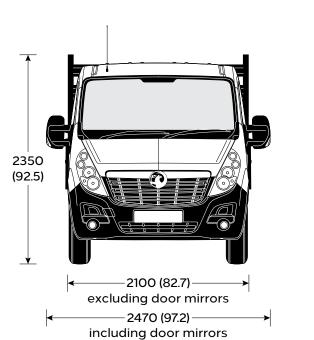
## NEW MOVANO CREW CAB TIPPER SPECIFICATIONS

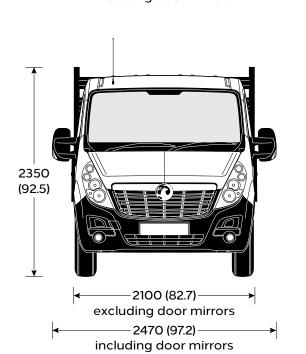
Loadspace Dimensions	L3 FWD	L3 RWD DRW
Maximum length	3205 (126.2)	3105 (122.2)
Maximum width	2040 (80.3)	2040 (80.3)
Body side height	400 (15.7)	400 (15.7)
Loading height (unladen)	1090 (42.9)	1090 (42.9)
Load area sq.m (sq.ft.)	6.5 (69.4)	6.3 (68.2)

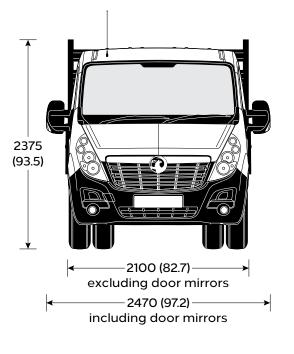


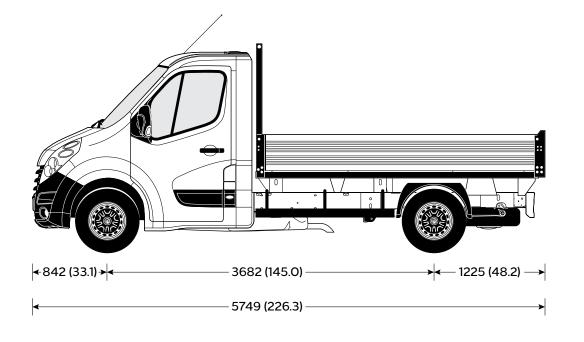
# NEW MOVANO DROPSIDE SPECIFICATIONS

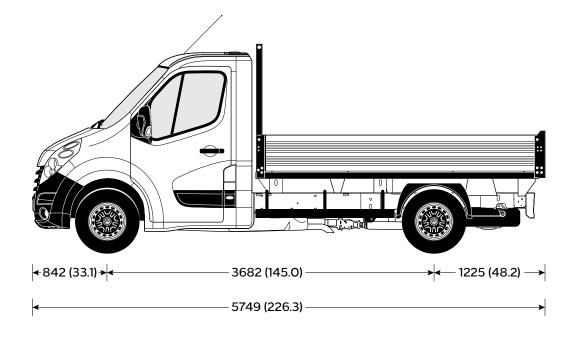
Loadspace Dimensions	L2 FWD	L2 RWD	L2 RWD DRW
Maximum length	3170 (124.8)	3170 (124.8)	3170 (124.8)
Maximum width	2040 (80.3)	2040 (80.3)	2040 (80.3)
Body side height	400 (15.7)	400 (15.7)	400 (15.7)
Loading height (unladen)	1026 (40.4)	1026 (40.4)	1026 (40.4)
Load area sq.m (sq.ft.)	6.5 (70.0)	6.5 (70.0)	6.5 (70.0)

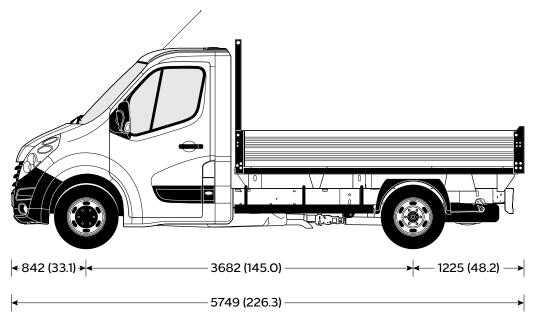






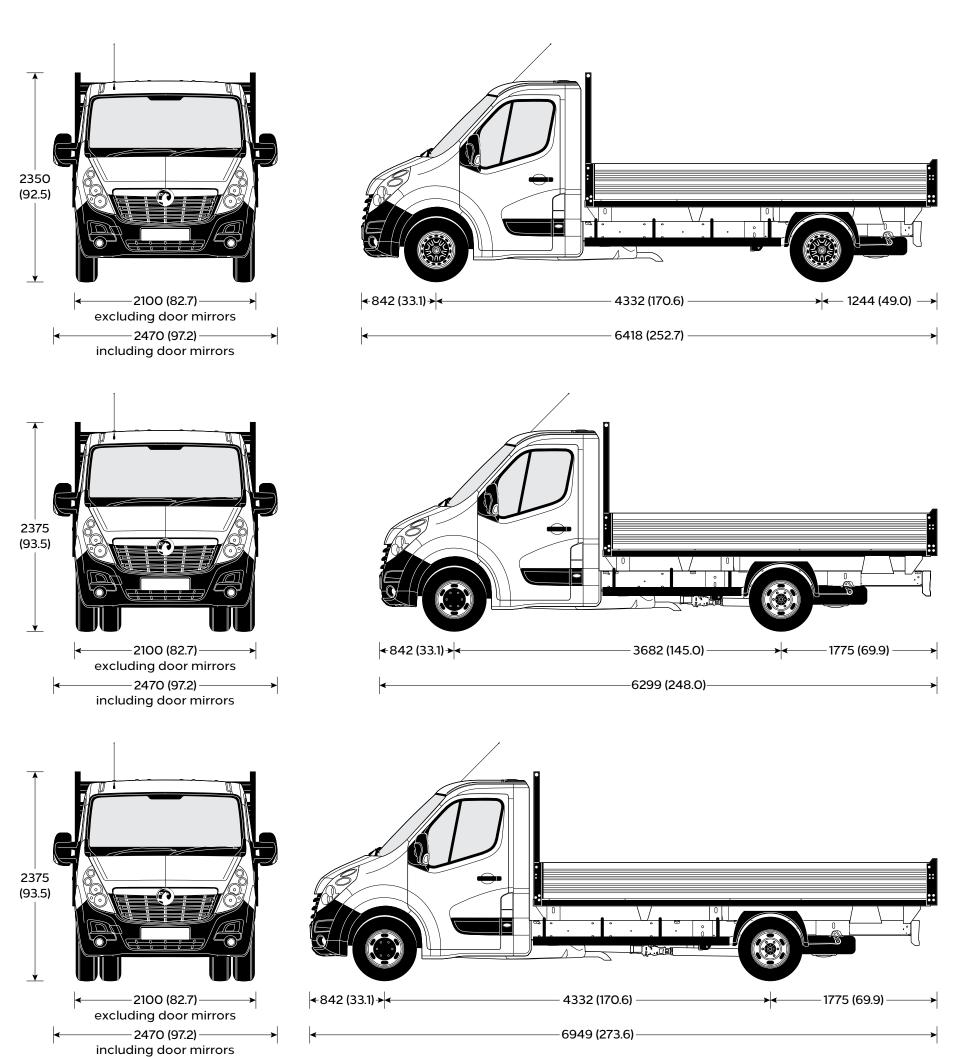






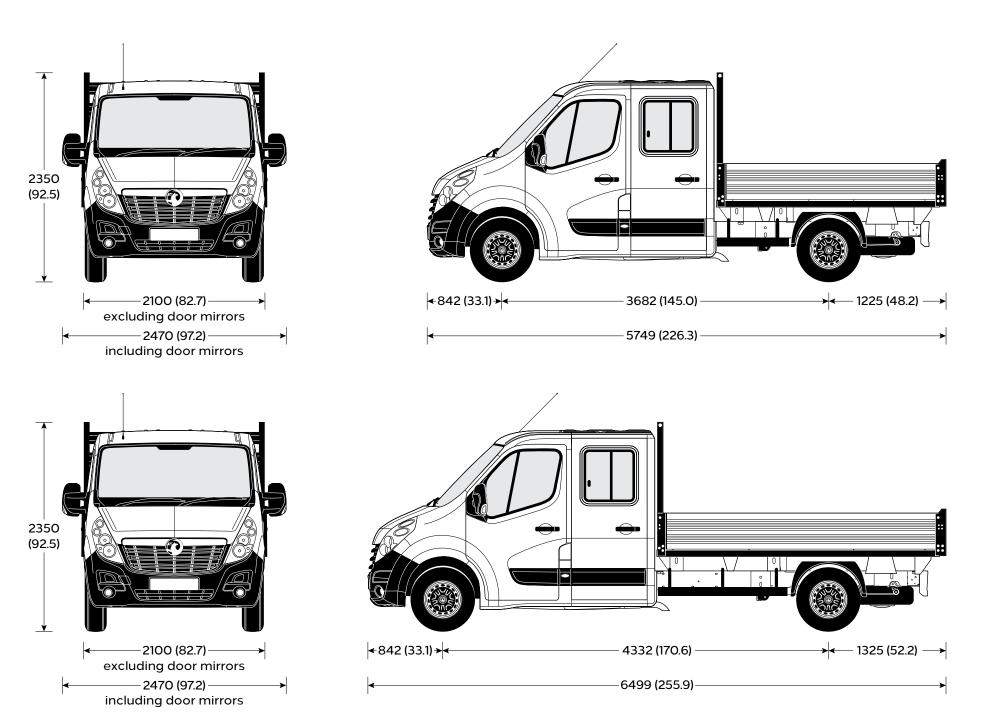
## NEW MOVANO DROPSIDE SPECIFICATIONS

Loadspace Dimensions	L3 FWD	L3 RWD DRW	L4 RWD DRW
Maximum length	3900 (153.5)	3700 (145.7)	4470 (176.0)
Maximum width	2040 (80.3)	2040 (80.3)	2040 (80.3)
Body side height	400 (15.7)	400 (15.7)	400 (15.7)
Loading height (unladen)	1026 (40.4)	1026 (40.4)	1026 (40.4)
Load area sq.m (sq.ft.)	7.8 (83.9)	7.6 (81.8)	8.9 (95.8)



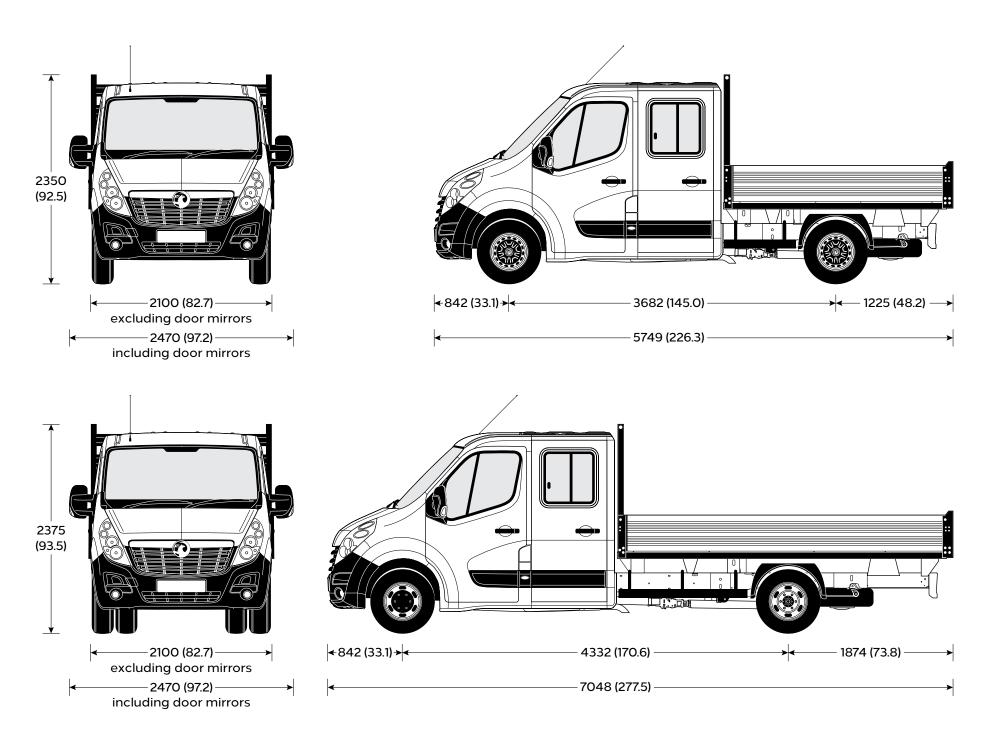
## NEW MOVANO DROPSIDE CREW CAB SPECIFICATIONS

Loadspace Dimensions	L2 FWD	L3 FWD
Maximum length	2501 (98.5)	3170 (124.8)
Maximum width	2040 (80.3)	2040 (80.3)
Body side height	400 (15.7)	400 (15.7)
Loading height (unladen)	1026 (40.4)	1026 (40.4)
Load area sq.m (sq.ft.)	4.9 (52.7)	6.5 (70.0)



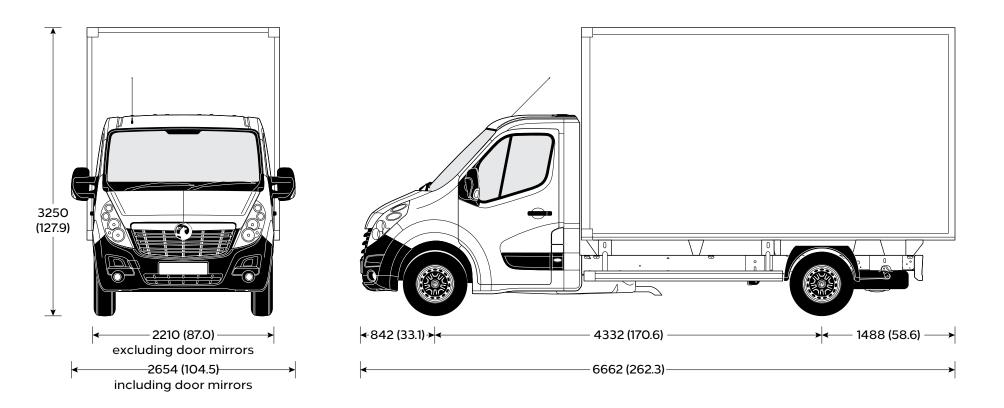
## NEW MOVANO DROPSIDE CREW CAB SPECIFICATIONS

Loadspace Dimensions	L2 RWD	L4 RWD DRW
Maximum length	2501 (98.5)	3702 (145.7)
Maximum width	2040 (80.3)	2040 (80.3)
Body side height	400 (15.7)	400 (15.7)
Loading height (unladen)	1026 (40.4)	1026 (40.4)
Load area sq.m (sq.ft.)	4.9 (52.7)	7.6 (81.8)



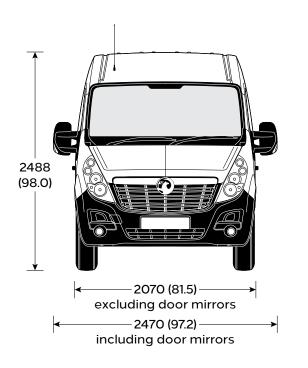
# NEW MOVANO BOX VAN SPECIFICATIONS

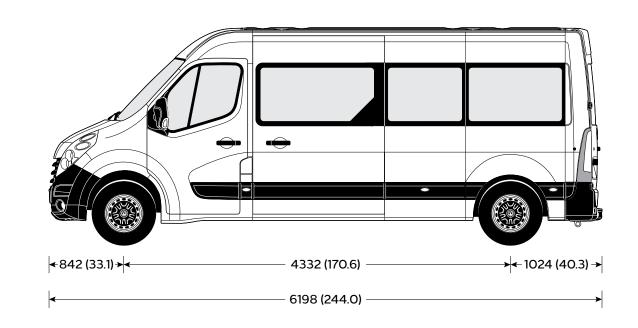
Loadspace Dimensions	L3 20cu.m FWD
Maximum internal length	4100 (161.4)
Maximum internal width	2150 (84.6)
Maximum internal height	2200 (86.6)
Loading height (unladen)	1050 (41.3)
Loadspace Volumes cu.m (cu.ft.)	
VDA method	19.4 (685.1)

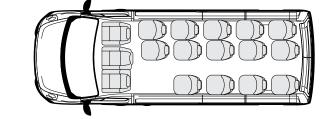


# NEW MOVANO MINIBUS SPECIFICATIONS

Plated Weights and	Towing Data kg						
		Gross Vehicle	Plated	weights	Towing	weights	Plated Gross Combination
Model		Weights (GVW)	Front axle	Rear axle	Braked	Un- braked	Weights (GCW)
L3 H2 Minibus	F3960	3960	1850	2150	n/a	n/a	n/a







**→**1119 (44.1)

**>≺** 1119 (44.1) •

→**←** 1119 (44.1) →

## NEW MOVANO CHASSIS CAB SPECIFICATIONS

New Movano chassis cab models feature rugged box section chassis rails, featuring wide top sections with built-in mounting points. The bolted rear under-run bar on 4.5T variants provides additional in-built safety, as well as ample margins for additional bodywork while retaining outstanding payloads.

Plated Weights and Towing Data kg							
		Gross Vehicle	Plated	weights	Towing	weights	Plated Gross Combination
Model		Weights (GVW)	Front axle	Rear axle	Braked	Un- braked	Weights (GCW)
L2 H1/L3 H1 Chassis	F3500	3500	1850	2100	2500	750	6000
	R3500	3500	1850	2300	2500	750	6000
	R3500 DRW	3500	1850	2800	3500	750	7000
	R4500 DRW	4500	1850	3200	3000	750	7500

**←**842 (33.1) **→** 3682 (145.0) excluding door mirrors 5643 (222.2) - 2470 (97.2) including door mirrors **←**842 (33.1) → 3682 (145.0) excluding door mirrors 5643 (222.2) including door mirrors

**←842 (33.1)** 

4332 (170.6)

6293 (247.8)

—2070 (81.5) —

excluding door mirrors

- 2470 (97.2) -

including door mirrors

All conversions must follow 'Vauxhall Convertor Requirements' including recommended dimensional data, detailed within Part 1, available at: www.converters-and-groupe-psa.com. The weight of any fitted conversion body will have to be deducted from these figures to establish actual payload and is subject to correct weight distribution. Variations from the recommended dimensions or weights may affect the vehicle's overall centre of gravity and stability. From 29 April 2013 conversion of N1 vehicles was affected by changes to type approval – for further information refer to the VCA website (N2 vehicles were affected from 29 October 2014). For further information please contact conversions@vauxhall.co.uk

**Gross plated weights** (including axle weights) quoted on the vehicle plate are to UK plated weight specification and must never be exceeded. For further information please see Glossary of Terms.

## NEW MOVANO CHASSIS CAB SPECIFICATIONS

Plated Weights and Towing Data kg							
		Gross Vehicle	Plated	weights	Towing	weights	Plated Gross Combination
Model		Weights (GVW)	Front axle	Rear axle	Braked	Un- braked	Weights (GCW)
L3 H1/L4 H1	F3500	3500	1850	2100	2500	750	6000
Chassis	R3500	3500	1850	2300	2500	750	6000
	R3500 DRW	3500	1850	2800	3500	750	7000
	R4500 DRW	4500	1850	3200	3000	750	7500

**←**842 (33.1) → **←** 4332 (170.6) -2070 (81.5) <del>-</del> <del>></del>← 1119 (44.1) → excluding door mirrors - 2470 (97.2) -6293 (247.8) including door mirrors 2284 **←**842 (33.1) → **←** 3682 (145.0) excluding door mirrors 6193 (243.8) including door mirrors **←**842 (33.1) → **←** 4332 (170.6) — 2070 (81.5) — – 1669 (65.7) excluding door mirrors 6843 (269.4) - 2470 (97.2) -

including door mirrors

All conversions must follow 'Vauxhall Convertor Requirements' including recommended dimensional data, detailed within Part 1, available at: www.converters-and-groupe-psa.com. The weight of any fitted conversion body will have to be deducted from these figures to establish actual payload and is subject to correct weight distribution. Variations from the recommended dimensions or weights may affect the vehicle's overall centre of gravity and stability. From 29 April 2013 conversion of N1 vehicles was affected by changes to type approval – for further information refer to the VCA website (N2 vehicles were affected from 29 October 2014). For further information please contact conversions@vauxhall.co.uk

Gross plated weights (including axle weights) quoted on the vehicle plate are to UK plated weight specification and must never be exceeded. For further information please see Glossary of Terms.

Crew cab models provide the same choice of body configurations and GVWs as our chassis cab variants but introduce an added dose of versatility by providing extra accommodation for four additional crew members.

Plated Weights and Towing Data kg							
		Gross Vehicle	Plated	weights	Towing	weights	Plated Gross Combination
V		Weights (GVW)	Front axle	Rear axle	Braked	Un- braked	Weights (GCW)
L2 H1/L3 H1	F3500	3500	1850	2100	2500	750	6000
Chassis Crew Cab	R3500	3500	1850	2300	2500	750	6000
	R3500 DRW	3500	1850	2800	3500	750	7000
	R4500 DRW	4500	1850	3200	3000	750	7500

3682 (145.0) **→**← 1119 (44.1) → excluding door mirrors 5643 (222.2) - 2470 (97.2) including door mirrors 3682 (145.0) **>≺** 1119 (44.1) • excluding door mirrors 5643 (222.2) including door mirrors —2070 (81.5) — **←842 (33.1)** 4332 (170.6) →**←** 1119 (44.1) →

6293 (247.8)

excluding door mirrors

- 2470 (97.2) -

including door mirrors

All conversions must follow 'Vauxhall Convertor Requirements' including recommended dimensional data, detailed within Part 1, available at: www.converters-and-groupe-psa.com. The weight of any fitted conversion body will have to be deducted from these figures to establish actual payload and is subject to correct weight distribution. Variations from the recommended dimensions or weights may affect the vehicle's overall centre of gravity and stability. From 29 April 2013 conversion of N1 vehicles was affected by changes to type approval – for further information refer to the VCA website (N2 vehicles were affected from 29 October 2014). For further information please contact conversions@vauxhall.co.uk

Gross plated weights (including axle weights) quoted on the vehicle plate are to UK plated weight specification and must never be exceeded. For further information please see Glossary of Terms.

All measurements are in mm (inches) unless stated otherwise. Heights shown unladen.

L2 RWD

**←**842 (33.1) → **←** 4332 (170.6) - 2070 (81.5) -**→** 1119 (44.1) excluding door mirrors - 2470 (97.2) -6293 (247.8) including door mirrors -2070 (81.5) **-←**842 (33.1) → **←** 3682 (145.0) -1669 (65.7)excluding door mirrors 6193 (243.8) including door mirrors – 2070 (81.5) – **←**842 (33.1) **→←** 4332 (170.6) -1669 (65.7)excluding door mirrors - 2470 (97.2) -6843 (269.4)

including door mirrors

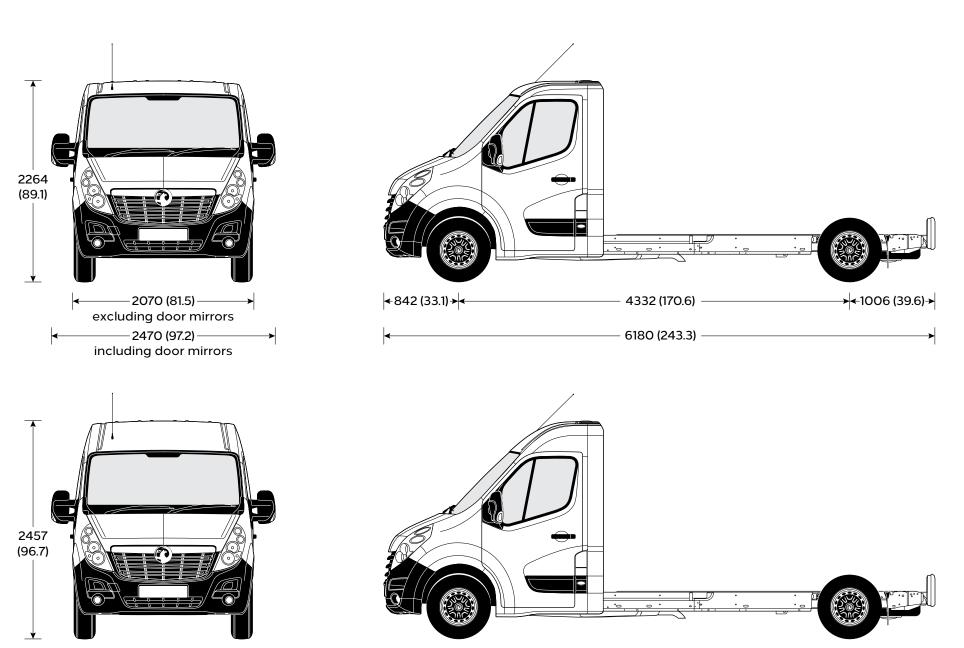
All conversions must follow 'Vauxhall Convertor Requirements' including recommended dimensional data, detailed within Part 1, available at: www.converters-and-groupe-psa.com. The weight of any fitted conversion body will have to be deducted from these figures to establish actual payload and is subject to correct weight distribution. Variations from the recommended dimensions or weights may affect the vehicle's overall centre of gravity and stability. From 29 April 2013 conversion of N1 vehicles was affected by changes to type approval – for further information refer to the VCA website (N2 vehicles were affected from 29 October 2014). For further information please contact conversions@vauxhall.co.uk

Gross plated weights (including axle weights) quoted on the vehicle plate are to UK plated weight specification and must never be exceeded. For further information please see Glossary of Terms.

<del>></del> **←**1006 (39.6) <del>></del>

## NEW MOVANO PLATFORM CAB SPECIFICATIONS

Plated Weights and Towing Data kg							
		Gross Vehicle	Plated	weights	Towing	weights	Plated Gross Combination
Model		Weights (GVW)	Front axle	Rear axle	Braked	Un- braked	Weights (GCW)
L3 H1/L3 H2 Platform Cab	F3500	3500	1850	2100	2500	750	6000



**←**842 (33.1) → **←** 

2070 (81.5) excluding door mirrors

-----2470 (97.2) -----including door mirrors 4332 (170.6)

6180 (243.3)

All conversions must follow 'Vauxhall Convertor Requirements' including recommended dimensional data, detailed within Part 1, available at: www.converters-and-groupe-psa.com. The weight of any fitted conversion body will have to be deducted from these figures to establish actual payload and is subject to correct weight distribution. Variations from the recommended dimensions or weights may affect the vehicle's overall centre of gravity and stability. From 29 April 2013 conversion of N1 vehicles was affected by changes to type approval – for further information refer to the VCA website (N2 vehicles were affected from 29 October 2014). For further information please contact conversions@vauxhall.co.uk

Gross plated weights (including axle weights) quoted on the vehicle plate are to UK plated weight specification and must never be exceeded. For further information please see Glossary of Terms.

# NEW MOVANO ACCESSORIES

SAFETY	Total (exc. VAT)
Safety pack – first aid kit, warning	
triangle, hi-visibility vest	£31
First aid kit	£13
Warning triangle (Large)	£17
Hi-visibility vest	£8
PRACTICAL	
Spare bulb kit	£17
Stretch tow rope – 3 tonne	£30
Smoker Pack	£63
SECURITY	
Steering wheel security bar	£82
Rear window grille – H1	£171
Side sliding door window grille – L1	£141
Side sliding door (right) window gril	le
– L2, L3, L4	£149
Side sliding door (left) window grille	•
– L2, L3, L4	£144
PROTECTION	
Carpet front floor mat	£57
Mudflaps – set of four	
– L1/L2	from £109
Rear parking distance sensor (4 sen	sors) £271
Rear-view camera	£311

ROOF CARRIER SYSTEM	Total (ex	c. VAT)
Base carrier (set of 2 bars)		
– H1		£298
– H2		£300
Aluminium roof rack tray (including	g roller)	
L1H1		£961
Aluminium roof rack tray (including	g roller)	
L1H2		£961
Aluminium roof rack tray (including	g roller)	
L2H2		£1,079
Aluminium roof rack tray (including	g roller)	
L3H2	9	£1,070
Aluminium roof rack tray (including	g roller)	
L4H2	9	£1,065
Aluminium roof rack tray (including	g roller)	
– Black L4 H2		£985
Roof Rack tray Steel walkway L1		£289
Roof Rack tray Steel walkway L2		£334
Roof Rack tray Steel walkway L3		£331
Roof Rack tray Steel walkway L4		£328
Roof Rack tray Black Steel walkwa	y L4	£272
Roof Carrier Ladder H1		£273
Roof Carrier Ladder H2		£292
TOWING		
Flange tow bar with 13-pin electric	s from	£644

## **GLOSSARY OF TERMS**

### **Plated weight**

The maximum weight to which a vehicle or an axle may be loaded, determined either by the design of the components or by legislation. All commercial vehicles must carry a manufacturer's 'plate' showing the vehicle and axle gross 'plated weights'. It is an offence to drive a vehicle in a condition where any of these weights are exceeded.

#### Minimum Mass

Minimum Mass ('Mass in running order' on Certificate of Conformity and 'Mass in Service' on V5C form) is defined according to European Type Approval and include all fluids, tools and 90% fuel load. It is minimum mass for this variant and does not consider local specification/trim or deletable options (specific to Movano). Weights are also subject to manufacturing tolerances (EU Legislation allows 5% tolerance).

## **Gross Vehicle Weight (GVW)**

The total permissible weight of a vehicle including payload and passengers, as shown on the manufacturer's plate.

### **Gross Combination Weight (GCW)**

The maximum permissible weight of a vehicle, including payload and passengers, combined with the total weight of any trailer it is towing. The maximum GCW weight limit is quoted on the vehicle plate and must not be exceeded.

### **Payload**

The total permissible weight that can be carried without exceeding the vehicle's plated weight. Payload do not include driver but do take into consideration specification/trim level:

Weights are also subject to manufacturing tolerances (EU Legislation allows 5% tolerance). Payload does not consider any additional options that a customer may order.

#### Roof loads

Combo roof load should not exceed 100kg including the weight of the roof rack/carrier.

- Vivaro roof load should not exceed 170kg including the weight of the roof rack/carrier
- Movano roof load should not exceed 200kg (150kg on H1 models) including the weight of the roof rack/carrier. H3 are not permitted to carry roof loads

### Maximum towing weight

The maximum weight of any trailer and its load which may be towed within the limit of the vehicle's plated Gross Combination Weight (GCW). It is based on the ability of the vehicle – at full GCW – to restart on a 12% gradient, which is approximately 1 in 8.3, at sea level. At altitudes above 1500 metres, the engine output may drop with a corresponding reduction in towing capability. It is the operator's responsibility to ensure that the trailer noseweight does not cause the rear axle plated weight of the towing vehicle to be exceeded.

Always fit Vauxhall towing attachments and accessories available from your Vauxhall Commercial Vehicle Retailer. They are designed specifically for Vauxhall models and carry a 12-month warranty.

## **Light Duty and Heavy Duty cycles**

For a Light Duty cycle (EC regulation 715/2007 with designation 'Euro 6') the emissions of the whole vehicle are evaluated whereas for Heavy Duty cycle (EC regulation 595/2009 with designation 'Euro VI') only the engine is bench tested. The requirement of which cycle is necessary is determined by the reference mass of the vehicle. In the case of Movano, reference mass calculations dictate that:

- N1 FWD and M1 FWD are approved as Light Duty
- N1 RWD, N2 RWD and M2 FWD are approved as Heavy Duty

#### **Conversions**

With Vivaro a new conversion portal is introduced. This significantly improves the transparency and response of all communication with body-builders, and converters:

### www.converters-and-groupe-psa.com

This website contains complete technical guidelines necessary to convert Vauxhall commercial vehicles – New Combo (K9), New Vivaro (K0) and Movano (X62). All vital and fundamental information is now located in one place:

- Conversion Guidelines
- Technical Data
- 3D CAD (coming)
- WLTP guidance
- Body shell ordering

Additionally there is a new Q&A service for technical questions, and the new conversion approval process will also be managed through this portal.

Any converter of Vauxhall product should create an account on this portal including those using IVA as approval process. In fact WLTP will make this necessary.

## **GLOSSARY OF TERMS**

Commercial Vehicle Categories
Differences between M1/N1 and M2/
N2 (Vehicles with GVW above 3500kg)

Category M: Passenger carriers
Category M1: Vehicles designed and constructed
for the carriage of passengers and comprising
no more than eight seats in addition to the
driver's seat.

Category M2: Vehicles designed and constructed for the carriage of passengers, comprising more than eight seats in addition to the driver's seat, and having a maximum mass not exceeding 5 tonnes.

**Category N: Goods vehicles** 

Category N1: Vehicles designed and constructed for the carriage of goods and having a maximum mass not exceeding 3.5 tonnes.

Category N2: Vehicles designed and constructed for the carriage of goods and having a maximum mass exceeding 3.5 tonnes but not exceeding 12 tonnes.

Specific differences, all M2/N2 require the following:

**Speed limiter:** All M2/N2 vehicles are legally required to be speed limited. M2 to 62mph and N2 to 56mph.

Driver licence: Commercial vehicles with GVW greater than 3.5 tonnes have different license requirements. For any new drivers C1 category is necessary. Under some circumstances (social purposes for a non-commercial body) it is possible to drive a minibus without a D1 entitlement (Minibus) however eligibility for this exemption should be confirmed with DVSA.

**Driver CPC:** Driver Certificate of Professional Competence mandates 35 hours of periodic training every 5 years to maintain licence (from September 2014).

Tachograph: It is a legal requirement to administer the activities of drivers subject to the EU or AETR drivers' hours rules, and also record the vehicle's speed, distance and time. A Smart Card is required for digital tachograph and these are available from the DVLA. The tachograph of a new vehicle must be calibrated within two weeks of first registration.

Operator's Licence: This may also be required to ensure that vehicles are kept safe and in good condition at all times. Specifically for M2, PSV (public service vehicle) operator's licence is required. Exemptions in some circumstances may be permitted but this should always be confirmed with DVSA.

MOT Testing: M2/N2 must be tested each year, and vehicle presented with a completed Certificate of Conformity (CoC). This is available from Vauxhall (regdata@gm.com) or from converter in case of second-stage conversion.

#### **Conversions - WLTP**

There is a mandatory CO<sub>2</sub> target that comes into effect in 2020. There are specific targets for both cars and light commercial vehicles. With respect to LCVs, Vauxhall will be responsible for the CO<sub>2</sub> of complete converted vehicle, and defined Maxi-Pollutant Values must be respected. These values are:

- Mass in Running Order (kg)
- Frontal Surface (m²)
- Rolling Resistance Coefficient of tyres (kg/t)
- Air Inlet Surface to cool the engine (dm²)

Conversion Guidelines; Maxi-Pollutant Values and links to CO<sub>2</sub> calculator can all be found on the converter portal at

## www.converters-and-groupe-psa.com

Second-stage conversions based on a Euro 6D TEMP engine cannot be registered unless they have passed the CO<sub>2</sub> calculator. If Maxi-Pollutant values are not followed, then CO<sub>2</sub> calculation will fail and converted vehicle cannot be registered. It would be necessary then to change the conversion.

## FURTHER INFORMATION

## Vauxhall on-the-road recommended retail prices (RRP)

To eliminate uncertainty about hidden costs incurred when buying a new commercial vehicle, Vauxhall publishes on-the-road prices and these are shown in the pricing tables within this price guide. The prices shown are manufacturer's recommended retail prices (RRP) unless otherwise stated, exclusive of VAT (currently at a rate of 20% which may be payable). These prices include the recommended cost of number plates, delivery to a Vauxhall Retailer of £583.33 (£700.00 including VAT), 12 months' Government Vehicle Excise Duty\* and the DVLA new vehicle first registration fee of £55.00\*.

Please note: The RRP does not include fuel supplied by the Retailer, motor insurance or any other goods or services supplied by agreement between the Retailer and customer.

### **Price protection for all Vauxhalls**

Order a new Vauxhall for build in the current model year (as confirmed by your Retailer) for delivery no more than three months in advance and the price you are quoted is the price you pay. This is irrespective of any subsequent price rises between placing your order and delivery of your new commercial vehicle, but you must take delivery as soon as the commercial vehicle is available. Vauxhall Motors Limited is not liable for price adjustments caused by Government changes in the rate of VAT (currently 20%), Vehicle Excise Duty, DVLA new vehicle first registration fee or by any other applicable legislation or regulations.

#### In the event of an accident...

Vauxhall Accident Management helps keep you mobile following an accident. Benefits include vehicle recovery, Vauxhall-approved repairs and contacting your insurer. For more details, visit www.vauxhall.co.uk/AccidentManagement

#### **Vehicle Excise Duty**

The amount of Vehicle Excise Duty (road fund licence) payable on new commercial vehicles varies depending on gross vehicle weight (GVW) and European standard emissions compliance, as shown below\*.

Up to 3500kg GVW	£260.00
Over 3500kg GVW	£165.00

<sup>\*</sup>Correct at time of publication.

### **Customer Care Commitment**

For added peace of mind, Vauxhall has an innovative Customer Care Commitment\*\* that offers the following:

- Three-year vehicle warranty consisting of a oneyear/unlimited mileage manufacturer's warranty and a second and third year manufacturer's warranty with a 60,000 miles (Combo) and 100,000 miles (Vivaro and Movano) limitation
- Vauxhall Assistance for 12 months from first registration
- Five years' body panel anti-perforation warranty
- \*\*Warranty is only on vehicles sourced from Vauxhall Motors Limited. Terms and conditions apply – please see your Vauxhall Retailer for details.

#### **Vauxhall Assistance**

Vauxhall Assistance is provided automatically with every new Vauxhall Commercial Vehicle for 12 months from first registration and covers everything from accidents, mechanical breakdown to flat tyres. With Vauxhall Assistance help is literally just a free<sup>†</sup> phone call away, 24 hours a day, 365 days a year!

<sup>†</sup>Mobile phone users will be charged at their standard tariff.

### **Vauxhall Extended Warranty**

For complete peace of mind Vauxhall offers an extended warranty that can be purchased on an annual basis following the expiry of the original new vehicle warranty. It covers most mechanical

and electrical components. Terms and conditions apply, for further details please contact your local Vauxhall Retailer.

## **Protecting the environment**

Our products are increasingly winning environmental awards, both through the use of more recycled materials and by becoming cleaner and more efficient. For information on Vauxhall's efforts to achieve an environmentally sustainable future, including information on Design for Recycling, take-back of End-of-Life Vehicles (ELVs), and the recycling of ELVs, see www.vauxhall.co.uk/recycling

### **Van Business Centres**

Keeping your van on the road. We know how important your van is to you, that's why we're geared up to minimise your downtime.

Our nationwide Van Business Centres provide fast, convenient value for money servicing, repairs and MOTs.

- All work is carried out by Vauxhall trained technicians using only genuine parts
- No appointments are required for diagnosis and we offer a 'while you wait' service

We have all the expertise required and will spare no effort to get you back in business as soon as possible.

#### **Vauxhall Service Plan**

Vauxhall Retailers offer a great service for owners of all Vauxhall vehicles. Value for money, regular offers and free check-ups, combined with the peace of mind that comes from using Vauxhall-trained technicians and genuine parts, help keep your vehicle in peak condition at all times. Every Vauxhall Retailer supports our customer promise:

#### We are Vauxhall experts

- Fully Vauxhall-trained technicians
- We use Vauxhall approved diagnostic equipment and specialist tools
- Full access to Vauxhall repair databases and technical centres

#### We are transparent

 Our invoicing will clearly set out the work at the price agreed with no hidden extras

### We are never beaten on price

 We will match any written like for like service/ repair quote from a local<sup>††</sup> competitor using genuine repair methods and parts

#### We are convenient

- Flexible booking times to suit you
- 'One-stop shop' for every type of Vauxhall service
- While you wait facility on stocked tyres, batteries and exhausts
- Free courtesy vehicle or local collection with annual services and warranty work

#### We are thorough

- 25 point safety check with any workshop visit
- No obligation advice on essential and nonessential work
- Free check for safety enhancements and upgrades to your vehicle and software
- Free 'Wash and Vac' with every annual service
- Free fitting of wipers and external bulbs with annual services

#### For more product information

For further information on the Vauxhall range or location of your nearest Vauxhall Retailer please call **0345 600 1500**. Alternatively, details can be found on our website at www.vauxhall.co.uk

<sup>&</sup>lt;sup>††</sup>A radius of five miles/20 minutes from your Vauxhall Retailer.

## Take the next step:







## Join us online:

## Discover the full Vauxhall range at vauxhall.co.uk >

Privacy Policy: For full details please visit vauxhall.co.uk/privacy

The invoice price, including delivery to Retailer, factory-fitted options, accessories fitted by the Retailer and number plates, is subject to VAT. Some feature descriptions in this guide may refer to, and some illustrations may show, optional equipment not included in the standard delivery. The information contained in this guide was accurate at the time of publication. We reserve the right to make changes in design and equipment. Please note that Vauxhall Retailers are not the agents of Vauxhall Motors Limited and are not authorised to bind Vauxhall Motors Limited by any specific or implied undertaking or representation. It is advisable to ensure that your motor insurance policy provides adequate cover for additional fitted options and accessories. The colours in this guide are only approximate actual colours. Illustrated optional equipment is available at extra charge. Availability, technical features and equipment provided on our vehicles can vary by model. For precise information on the equipment provided on our vehicles, please contact your local Vauxhall Retailer.

