



25 May 2021 | Model Year 2021



Schullen Kange **Price Guide**









Price and Specification Guide 25 May 2021 | Model Year 2021D

S COMBO GADO



CONTENTS To find the information you want use the links below to navigate around the guide:

Range Highlights	Features and Options	Dimensions and Capacities
Models	Exterior Colours	Accessories
Prices and Weights	Wheels and Tyres	Glossary of Terms
Fuel Economy and Emissions	Specifications	Further Information

COMBO CARGO RANGE HIGHLIGHTS



VX_COMV_29785

EDITION

OTR from £18,788.33*

Standard features include:

Infotainment:

- AM/FM/DAB digital radio, Bluetooth[®] audio streaming, Bluetooth[®] mobile phone portal, USB audio connection with 3.5-inch display
- Vauxhall Connect

Interior convenience/styling:

• Steering column adjustable for reach and rake

Exterior convenience/styling:

- Electrically adjustable/heated door mirrors
- Electrically operated front windows
- Nearside sliding side-access door L1 models
- Nearside and offside sliding side-access doors - L2 models
- Twin solid rear doors
- Emergency tyre inflation kit
- Side-protection mouldings

Safety/security:

- Driver's airbag
- Anti-lock braking system
- Hill start assist
- Full-height steel bulkhead
- Daytime running lights
- Automatic lighting control
- Remote control central deadlocking
- Keyless entry and start standard on Automatic models
- Engine deadlock immobiliser
- Electronically protected audio equipment



DYNAMIC OTR from £19,788.33*

Features over Edition:

Interior convenience/styling:

- Steering wheel mounted audio controls
- Air conditioning
- Driver's top-lidded glovebox
- Height-adjustable driver's seat with manual lumbar adjustment
- Four-way adjustable passenger's seat
- Electronic cruise control

Exterior convenience/styling:

• Rear parking distance sensors

Security:

• Remote control security alarm system

Crew Van (Edition and Sportive) models additionally feature:

- Two-position moveable ladder frame bulkhead
- Three-seat second-row bench
- Lap and diagonal inertia-reel seatbelts
- Nearside and offside sliding side-access doors
- Driver and front passenger's side-impact airbags

4x4 (Edition) models** additionally feature:

- Selectable 4x4 drive system with viscous-coupling
- ECO front-wheel drive mode
- Increased ground clearance 185mm
- Underbody protection for engine, gearbox and fuel tank



VX_COMV_28911

SPORTIVE OTR from £20,863.33*

Features over Edition:

Infotainment:

- Multimedia audio system
- 8-inch colour touchscreen

Interior convenience/styling:

- Steering wheel mounted audio controls
- Air conditioning
- Driver's top-lidded glovebox
- Height-adjustable driver's seat with manual lumbar adjustment
- Dual front passengers' fixed bench seat
- Electronic cruise control
- Electric parking brake
- FlexCargo bulkhead

Exterior convenience/styling:

- Rear parking distance sensors
- Body-colour front and rear bumpers
- Metallic paint
- 16-inch steel wheels with full-diameter wheel trims
- Front fog lights

Security:

• Remote control security alarm system



GRIFFIN EDITION OTR £16,388.33*

Features over Sportive:

Interior convenience/styling: • Sight and Light Pack

Exterior convenience/styling:

• 16-inch alloy wheels



ELITE

OTR from £24,038.33*

Features over Sportive:

Infotainment:

- Multimedia Navi Pro
- Satellite navigation system

Interior convenience/styling:

- Sight and Light Pack Vinyl load floor covering
- Surround rear vision

Exterior convenience/styling:

- 16-inch alloy wheels
- Front and rear parking distance sensors
- Tyre pressure monitoring system
- Body-colour door handles and sliding side-access door rail cover







L1 PANEL VAN ON-THE-ROAD PRICES

EURO 6D TEMP (6.2)	OTR RRP exc. VAT	Insurance Group
Diesel		
2000 1.5 (75PS) Turbo D	£18,788.33	30A
2000 1.5 (100PS) Turbo D	£19,313.33	30A
2300 1.5 (100PS) Turbo D	£19,663.33	30A
2300 1.5 (130PS) Turbo D Start/Stop	£20,313.33	31A
2300 1.5 (130PS) Turbo D Start/Stop Automatic	£22,263.33	32A
2300 1.5 (130PS) Turbo D Start/Stop 4x4*	£36,468.33	36A
L2 PANEL VAN ON-THE-ROAD PRICES		
EURO 6D TEMP (6.2)		
Diesel		
2300 1.5 (100PS) Turbo D	£20,863.33	30A
2300 1.5 (130PS) Turbo D Start/Stop Automatic	£23,463.33	30A
2300 1.5 (130PS) Turbo D Start/Stop 4x4*	£37,668.33	34A

Please note: On-the-road recommended retail prices (RRP) include number plates and delivery to Retailer of £583.33, 12 months' Vehicle Excise Duty and new vehicle first registration fee of £55.00. Excludes fuel and insurance.

*For specific warranty details see Combo 4x4 prices page.

FEATURES

Infotainment:

- AM/FM/DAB digital radio
- Bluetooth[®] audio streaming
- Bluetooth[®] mobile phone portal
- USB audio connection
- Four speakers
- Vauxhall Connect

Interior convenience/styling:

- Steering column adjustable for reach and rake
- Full-width overhead storage shelf
- Four-way adjustable driver's seat
- Front passenger's seat with underseat storage

Exterior convenience/styling:

- Electrically adjustable/heated door mirrors
- Electrically operated front windows with one-touch facility
- Nearside sliding side-access door
- Twin solid rear doors
- Emergency tyre inflation kit
- Side-protection mouldings
- 15-inch steel wheels with centre caps (2000 models)
- 16-inch steel wheels with centre caps (2300 models)

Safety/security:

- Driver's airbag
- Height-adjustable front lap and diagonal inertia-reel seatbelts
- Electronic stability programme with traction control
- Anti-lock braking system
- Full-height steel bulkhead
- Hill start assist
- Daytime running lights
- Remote control central deadlocking
- Keyless entry and start standard on Automatic models
- Engine deadlock immobiliser
- Electronically protected audio equipment



L1 PANEL VAN ON-THE-ROAD PRICES		
EURO 6D TEMP (6.2)	OTR RRP exc. VAT	Insurance Group
Diesel		
2000 1.5 (75PS) Turbo D	£19,788.33	29E
2300 1.5 (100PS) Turbo D	£20,663.33	30E
L2 PANEL VAN ON-THE-ROAD PRICES		
EURO 6D TEMP (6.2)		
Diesel		
2300 1.5 (100PS) Turbo D	£21,863.33	31E

Please note: On-the-road recommended retail prices (RRP) include number plates and delivery to Retailer of £583.33, 12 months' Vehicle Excise Duty and new vehicle first registration fee of £55.00. Excludes fuel and insurance.

FEATURES

Infotainment:

- AM/FM/DAB digital radio
- Bluetooth[®] audio streaming
- Bluetooth[®] mobile phone portal
- USB audio connection
- Four speakers
- Vauxhall Connect

Interior convenience/styling:

- Steering column adjustable for reach and rake
- Full-width overhead storage shelf
- Air conditioning
- Driver's top-lidded glovebox
- Electronic cruise control
- Steering wheel mounted audio controls
- Six-way adjustable driver's seat with manual lumbar adjustment and armrest
- Four-way adjustable front passenger's seat with underseat storage

Exterior convenience/styling:

- Electrically adjustable/heated door mirrors
- Electrically operated front windows with one-touch facility
- Nearside sliding side-access door
- Twin solid rear doors
- Rear parking distance sensors
- Emergency tyre inflation kit
- Side-protection mouldings
- 15-inch steel wheels with centre caps (2000 models)
- 16-inch steel wheels with centre caps (2300 models)

Safety/security:

- Driver's airbag
- Height-adjustable front lap and diagonal inertia-reel seatbelts
- Electronic stability programme with traction control
- Anti-lock braking system
- Full-height steel bulkhead
- Hill start assist
- Daytime running lights
- Remote control central deadlocking
- Keyless entry and start standard on Automatic models
- Engine deadlock immobiliser
- Electronically protected audio equipment
- Remote control security alarm system

SPORTIVE



OTR RRP	Insurance
exc. VAT	Group
£20,863.33	29E
£21,388.33	30E
£21,738.33	32E
£22,388.33	33E
£23,778.33	30E
£22,938.33	29E
	£20,863.33 £21,388.33 £21,738.33 £22,388.33 £23,778.33

Please note: On-the-road recommended retail prices (RRP) include number plates and delivery to Retailer of £583.33, 12 months' Vehicle Excise Duty and new vehicle first registration fee of £55.00. Excludes fuel and insurance.

FEATURES

Infotainment:

- Multimedia audio system
- 8-inch colour touchscreen
- AM/FM/DAB digital radio
- Bluetooth[®] audio streaming
- Bluetooth[®] mobile phone portal
- USB audio connection
- Four speakers
- Vauxhall Connect

Interior convenience/styling:

- Air conditioning
- Driver's top-lidded glovebox
- Six-way adjustable driver's seat with manual lumbar adjustment and armrest
- Four-way adjustable front passenger's seat (Auto only)
- Dual front passengers' fixed bench seat (Manual only)
- Full-width overhead storage shelf
- Electronic cruise control
- Steering wheel mounted audio controls
- Steering column adjustable for reach and rake
- FlexCargo Manual models only
- Fold-flat centre seat backrest with table
- Two-way foldable outer seat
- Load-through bulkhead
- Electric parking brake

Exterior convenience/styling:

- Electrically adjustable/heated door mirrors
- Electrically operated front windows with one-touch facility
- Front fog lights
- Nearside sliding side-access door
- Rear parking distance sensors
- Body-colour front and rear bumpers
- Twin solid rear doors
- Metallic paint
- 16-inch steel wheels with full-diameter wheel trims
- Emergency tyre inflation kit

Safety/security:

- Driver's airbag
- Height-adjustable front lap and diagonal inertia-reel seatbelts
- Electronic stability programme with traction control
- Anti-lock braking system
- Full-height steel bulkhead
- Hill start assist
- Daytime running lights
- Remote control central deadlocking
- Remote control security alarm system
- Keyless entry and start standard on Automatic models
- Engine deadlock immobiliser
- Electronically protected audio equipment

ims

GRIFFIN EDITION



VX_COMV_31845

L1 PANEL VAN ON-THE-ROAD PRICES

EURO 6D TEMP (6.2)	OTR RRP exc. VAT	Insurance Group
Diesel		
2000 1.5 (100PS) Turbo D	£16,388.33	tba

Please note: On-the-road recommended retail prices (RRP) include number plates and delivery to Retailer of £583.33, 12 months' Vehicle Excise Duty and new vehicle first registration fee of £55.00. Excludes fuel and insurance.

FEATURES

Infotainment:

- Multimedia audio system
- 8-inch colour touchscreen
- AM/FM/DAB digital radio
- Bluetooth[®] audio streaming
- Bluetooth[®] mobile phone portal
- USB audio connection
- Four speakers
- Vauxhall Connect

Interior convenience/styling:

- Rain-sensitive windscreen wipers
- Air conditioning
- Driver's top-lidded glovebox
- Six-way adjustable driver's seat with manual lumbar adjustment and armrest
- Dual front passengers' fixed bench seat
- Full-width overhead storage shelf
- Electronic cruise control
- Steering wheel mounted audio controls
- Steering column adjustable for reach and rake
- FlexCargo
- Fold-flat centre seat backrest with table
- Two-way foldable outer seat
- Load-through bulkhead
- Electric parking brake

Exterior convenience/styling:

- Metallic paint
- 16-inch alloy wheels
- High beam assist
- Electrically adjustable/heated door mirrors
- Electrically operated front windows with one-touch facility
- Front fog lights
- Nearside sliding side-access door
- Rear parking distance sensors
- Body-colour front and rear bumpers
- Twin solid rear doors
- Emergency tyre inflation kit

Safety/security:

- Driver's airbag
- Height-adjustable front lap and diagonal inertia-reel seatbelts
- Electronic stability programme with traction control
- Anti-lock braking system
- Full-height steel bulkhead
- Hill start assist
- Daytime running lights
- Remote control central deadlocking
- Remote control security alarm system
- Engine deadlock immobiliser
- Electronically protected audio equipment



L1 PANEL VAN ON-THE-ROAD PRICES

	OTR RRP	Insurance
EURO 6D TEMP (6.2)	exc. VAT	Group
Diesel		
2300 1.5 (130PS) Turbo D	£24,038.33	tba
L2 PANEL VAN ON-THE-ROAD PRICES		
EURO 6D TEMP (6.2)		
Diesel		
2300 1.5 (100PS) Turbo D	£24,588.33	32E
Please note: On-the-road recommended retail prices (PRP) include number r	plates and delivery to Retailer	of £583 33

Please note: On-the-road recommended retail prices (RRP) include number plates and delivery to Retailer of £583.33, 12 months' Vehicle Excise Duty and new vehicle first registration fee of £55.00. Excludes fuel and insurance.

FEATURES

Infotainment:

- Multimedia Navi Pro
- Fully integrated European sat nav system
- 8-inch colour touchscreen
- Voice control
- AM/FM/DAB digital radio
- Bluetooth[®] audio streaming
- Bluetooth[®] mobile phone portal
- USB audio connection
- Second USB charging connection
- Four speakers
- Vauxhall Connect

Interior convenience/styling:

- 3.5-inch colour information display
- Automatic anti-dazzle rear-view mirror
- Rain-sensitive windscreen wipers
- Air conditioning
- Driver's top-lidded glovebox
- Six-way adjustable driver's seat with manual lumbar adjustment and armrest
- Full-width overhead storage shelf
- Electronic cruise control
- Steering wheel mounted audio controls
- Steering column adjustable for reach and rake
- Vinyl load floor covering
- Surround rear vision
- FlexCargo
- Dual front passengers' fixed bench seat
- Fold-flat centre seat backrest with table
- Two-way foldable outer seat
- Load-through bulkhead
- Electric parking brake

Exterior convenience/styling:

- High beam assist
- Electrically adjustable/heated door mirrors
- Electrically operated front windows with one-touch facility
- Nearside sliding side-access door
- Black door mirrors
- Body-colour door handles
- Body-colour sliding side-access door rail cover
- Body-colour front and rear bumpers
- Front fog lights
- Twin solid rear doors
- Metallic paint
- 16-inch alloy wheels
- Front and rear parking distance sensors
- Tyre pressure monitoring system

Safety/security:

- Driver drowsiness system
- Driver's airbag
- Height-adjustable front lap and diagonal inertia-reel seatbelts
- Electronic stability programme with traction control
- Anti-lock braking system
- Daytime running lights
- Full-height steel bulkhead
- Hill start assist
- Remote control central deadlocking
- Remote control security alarm system
- Engine deadlock immobiliser
- Electronically protected audio equipment



EURO 6D TEMP (6.2)	OTR RRP exc. VAT	Insurance Group
Diesel		
2300 1.5 (100PS) Turbo D	£22,113.33	30A
L2 CREW VAN SPORTIVE ON-THE-	-ROAD PRICES	
EURO 6D TEMP (6.2)		
Diesel		
2300 1.5 (100PS) Turbo D	£23,678.33	29E

Please note: On-the-road recommended retail prices (RRP) include number plates and delivery to Retailer of £583.33, 12 months' Vehicle Excise Duty and new vehicle first registration fee of £55.00. Excludes fuel and insurance.

The Combo Crew Van is classified as a Commercial Vehicle (Category N). It is not pre-approved for VAT reclaimable status and it is advisable that customers consult their local HMRC Office or visit www.hmrc.gov.uk for further details

FEATURES

Infotainment:

- AM/FM/DAB digital radio
- Bluetooth[®] audio streaming
- Bluetooth[®] mobile phone portal
- USB audio connection
- Four speakers
- Vauxhall Connect

Interior convenience/styling:

- Steering column adjustable for reach and rake
- Full-width overhead storage shelf
- Four-way adjustable driver's seat
- Four-way adjustable, folding front passenger's seat
- Three-seat second-row bench
- Vinyl load floor covering

Exterior convenience/styling:

- Electrically adjustable/heated door mirrors
- Electrically operated front windows with one-touch facility
- Nearside and offside sliding side-access doors
- Twin solid rear doors
- Emergency tyre inflation kit
- Side-protection mouldings
- 16-inch steel wheels with centre caps

Safety/security:

- Driver's airbag
- Driver and front passenger's side-impact airbags
- Height-adjustable front lap and diagonal inertia-reel seatbelts
- Rear lap and diagonal seatbelts
- Electronic stability programme with traction control
- Anti-lock braking system
- Two-position moveable ladder frame bulkhead
- Hill start assist
- Daytime running lights
- Remote control central deadlocking
- Engine deadlock immobiliser
- Electronically protected audio equipment

SPORTIVE MODELS ADDITIONALLY FEATURE

Infotainment:

- Multimedia audio system
- 8-inch colour touchscreen

Security:

• Remote control security alarm system

Interior convenience/styling:

- Steering wheel mounted audio controls
- Air conditioning
- Driver's top-lidded glovebox
- Height-adjustable driver's seat
- Manual lumbar adjustment
- Electronic cruise control

Exterior convenience/styling:

- Rear parking distance sensors
- Body-colour front and rear bumpers
- Metallic paint
- 16-inch steel wheels with full-diameter wheel trims

gs htrol

COMBO CARGO PANEL VAN PRICES/WEIGHTS

					Plated w	eights (kg)				
	Pack Code	Minimum Mass (kg)*	Maximum indicative payload (kg)*	Gross Vehicle Weights (GVW) (kg)	Front axle	Rear axle	Towing weights (kg) Braked	Plated Gross Combination Weights (GCW) (kg)	Price (£) exc. VAT	On-the-road RR (£) exc. VAT
L1 EDITION PANEL VAN EURO 6D TEMP (6.2)										
2000 1.5 (75PS) Turbo D	DF05 HF5W	1320	660	1980	1110	1075	1100	3080	17,875.00	18,788.33
2000 1.5 (100PS) Turbo D	DF05 HH5W	1320	660	1980	1110	1075	1350	3330	18,400.00	19,313.33
2300 1.5 (100PS) Turbo D	DF05 HH5Z	1340	1000	2340	1200	1400	1000	3340	18,750.00	19,663.33
2300 1.5 (130PS) Turbo D S/S	DF05 HG6Z	1389	1001	2390	1200	1400	1200	3590	19,400.00	20,313.33
2300 1.5 (130PS) Turbo D S/S Automatic	DF05 HD8Z	1380	1000	2380	1200	1400	1000	3380	21,350.00	22,263.33
L1 DYNAMIC PANEL VAN EURO 6D TEMP (6.2	2)									
2000 1.5 (75PS) Turbo D	DF05 HF5Y	1320	660	1980	1110	1075	1100	3080	18,875.00	19,788.33
2300 1.5 (100PS) Turbo D	DF05 HH5Y	1340	1000	2340	1200	1400	1350	3340	19,750.00	20,663.33
L1 SPORTIVE PANEL VAN EURO 6D TEMP (6.2	2)									
2000 1.5 (75PS) Turbo D	DL05 HF5W	1320	680	2000	1110	1075	1100	3110	19,950.00	20,863.33
2000 1.5 (100PS) Turbo D	DL05 HH5W	1320	680	2000	1110	1075	1350	3350	20,475.00	21,388.33
2300 1.5 (100PS) Turbo D	DL05 HH5Z	1361	1009	2370	1200	1400	1000	3370	20,825.00	21,738.33
2300 1.5 (130PS) Turbo D S/S	DL05 HG6Z	1389	1001	2390	1200	1400	1000	3390	21,475.00	22,388.33
2300 1.5 (130PS) Turbo D S/S Automatic	DL05 HD8W	1380	1000	2380	1200	1400	1000	3380	22,865.00	23,778.33
	•									

S/S = Start/Stop.

Please note: On-the-road recommended retail prices (RRP) include number plates and delivery to Retailer of £583.33, 12 months' Vehicle Excise Duty and new vehicle first registration fee of £55.00. Excludes fuel and insurance. Gross plated weights (including axle weights) quoted on the vehicle plate are to UK plated weight specification and must never be exceeded. Unbraked towing weight 600kg – all models. *Minimum Mass for standard vehicles include coolant, oil and 90% full fuel tank. They will vary according to the vehicle specification (including trim, options and accessories) with a corresponding variation in payload.

COMBO CARGO PANEL VAN PRICES/WEIGHTS

					Plated weights (kg)					
	Pack Code	Minimum Mass (kg)*	Maximum indicative payload (kg)*	Gross Vehicle Weights (GVW) (kg)	Front axle	Rear axle	Towing weights (kg) Braked	Plated Gross Combination Weights (GCW) (kg)	Price (£) exc. VAT	On-the-road RR (£) exc. VAT
L1 GRIFFIN EDITION PANEL VAN EURO 6D T	EMP (6.2)									
2000 1.5 (100PS) Turbo D	DL05 HH5Y	1320	680	2000	1110	1075	1350	3350	15,475.00	16,388.33
L1 ELITE PANEL VAN EURO 6D TEMP (6.2)	·									
2300 1.5 (130PS) Turbo D S/S	DL05 HG6Y	1389	1001	2390	1200	1400	1000	3390	23,125.00	24,038.33
L2 EDITION PANEL VAN EURO 6D TEMP (6.2	2)									
2300 1.5 (100PS) Turbo D	DF05 HH51	1396	954	2350	1200	1400	1000	3350	19,950.00	20,863.33
2300 1.5 (130PS) Turbo D S/S Automatic	DF05 HD81	1430	940	2370	1200	1400	1000	3370	22,550.00	23,463.33
L2 DYNAMIC PANEL VAN EURO 6D TEMP (6	.2)									
2300 1.5 (100PS) Turbo D	DF05 HH5X	1396	954	2350	1200	1400	1000	3350	20,950.00	21,863.33
L2 SPORTIVE PANEL VAN EURO 6D TEMP (6	5.2)									
2300 1.5 (100PS) Turbo D	DL05 HH51	1417	953	2370	1200	1400	1000	3370	22,025.00	22,938.33
L2 ELITE PANEL VAN EURO 6D TEMP (6.2)										
2300 1.5 (100PS) Turbo D	DL05 HH5X	1417	953	2370	1200	1400	1000	3370	23,675.00	24,588.33
	•									

S/S = Start/Stop.

Please note: On-the-road recommended retail prices (RRP) include number plates and delivery to Retailer of £583.33, 12 months' Vehicle Excise Duty and new vehicle first registration fee of £55.00. Excludes fuel and insurance. Gross plated weights (including axle weights) quoted on the vehicle plate are to UK plated weight specification and must never be exceeded. Unbraked towing weight 600kg – all models. *Minimum Mass for standard vehicles include coolant, oil and 90% full fuel tank. They will vary according to the vehicle specification (including trim, options and accessories) with a corresponding variation in payload.

COMBO CARGO CREW VAN PRICES/WEIGHTS

	Plated weights (kg)									
	Pack Code	Minimum Mass (kg)*	Maximum indicative payload (kg)*	Gross Vehicle Weights (GVW) (kg)	Front axle	Rear axle	Towing weights (kg) Braked	Plated Gross Combination Weights (GCW) (kg)	Price (£) exc. VAT	On-the-road RRI (£) exc. VAT
L2 EDITION CREW VAN EURO 6D TEMP (6.2)										
2300 1.5 (100PS) Turbo D	DMC5 HH51	1471	854	2325	1200	1400	1050	3375	21,200.00	22,113.33
L2 SPORTIVE CREW VAN EURO 6D TEMP (6.2)										
2300 1.5 (100PS) Turbo D	DMC5 HH5X	1471	854	2325	1200	1400	1050	3375	22,765.00	23,678.33

Please note: On-the-road recommended retail prices (RRP) include number plates and delivery to Retailer of £583.33, 12 months' Vehicle Excise Duty and new vehicle first registration fee of £55.00. Excludes fuel and insurance. VAT reclaimable status requires a minimum 1-tonne payload for Crew Vans in accordance with HMRC guidance. Crew Vans with a payload of less than 1-tonne may be eligible for VAT reclaimable status, subject to further HMRC assessment. Customers are advised to consult their local HMRC office or visit https://www.gov.uk/government/organisations/hm-revenue-customs for further details in relation to VAT reclaimable status. Payload calculations should take into consideration local UK Specification and Trim Level. Ordered options may also impact payload. Gross plated weights (including axle weights) quoted on the vehicle plate are to UK plated weight specification and must never be exceeded. Unbraked towing weight 600kg – all models. *Minimum Mass for standard vehicles include coolant, oil and 90% full fuel tank. They will vary according to the vehicle specification (including trim, options and accessories) with a corresponding variation in payload.

COMBO CARGO 4X4 PRICES/WEIGHTS

	Plated weights (kg)									
	Pack Code	Minimum Mass (kg)*	Maximum indicative payload (kg)*	Gross Vehicle Weights (GVW) (kg)	Front axle	Rear axle	Towing weights (kg) Braked	Plated Gross Combination Weights (GCW) (kg)	Price (£) exc. VAT	On-the-road RRF (£) exc. VAT
L1 EDITION PANEL VAN EURO 6D TEMP (6.2)										
2300 1.5 (130PS) Turbo D S/S 4x4	DF05 HG6Y	1478	892	2370	1200	1400	1200	3500	35,555.00	36,468.33
L2 EDITION PANEL VAN EURO 6D TEMP (6.2)	•									
2300 1.5 (130PS) Turbo D S/S 4x4	DF05 HG6X	1532	848	2380	1200	1400	1200	3500	36,755.00	37,668.33
	·									

Combo 4x4 is an approved 3rd party conversion that is included in this guide for ease of ordering:

- Converter warranty is 3 years/60k miles and is equivalent to base vehicle
- Oil servicing transfer box/rear axle 16k miles or 2 years

For Aftersales/Warranty information Contact: assistance@dangel.com or +33 3 89 38 98 89

The Dangel 4x4 system

The Dangel 4x4 system features 4x4 on demand via an On/Off mode selector (default on start-up is FWD). It adapts to varying roads and weather conditions and can easily change into two modes. ECO 2WD mode: In this mode the 4x4 driveline is disengaged by a jaw clutch in the front transfer case. The vehicle works in FWD and this improves fuel economy and reduces tyre wear when 4x4 is not necessary. AUTO 4WD mode: In conditions of normal surface grip, the vehicle works in standard FWD. If the front axle looses traction, the viscous-coupling unit transfers a part of the available torque to the rear axle. This intervention is automatic, smooth and only when necessary. The vehicle returns to FWD as soon as the front axle retains sufficient traction.

Advantages...

- 4X4 with viscous-coupling and ECO 2WD position Standard ground clearance 180mm (+90 mm with further increase available with 4x4 Plus Pack)
- Underbody protection for engine, gearbox and fuel tank Dangel 4x4 system adds just 110kg

RP

S/S = Start/Stop.

Please note: On-the-road recommended retail prices (RRP) include number plates and delivery to Retailer of £583.33, 12 months' Vehicle Excise Duty and new vehicle first registration fee of £55.00. Excludes fuel and insurance. Gross plated weights (including axle weights) quoted on the vehicle plate are to UK plated weight specification and must never be exceeded. Unbraked towing weight 600kg - all models. *Minimum Mass for standard vehicles include coolant, oil and 90% full fuel tank. They will vary according to the vehicle specification (including trim, options and accessories) with a corresponding variation in payload.

COMBO CARGO FUEL ECONOMY/EMISSIONS

	NEDC mpg		WLTP Fuel econom	y mpg (litres/100km) ^{##}		
	(litres/100km)#		Combined	Combined		g/km)##
	Combined	CO₂ (g/km) [#]	Low	High	High	Low
L1 EDITION PANEL VAN EURO 6D TEMP (6.2)						
2000 1.5 (75PS) Turbo D	68.9 (4.1)	109	50.5 (5.6)	51.4 (5.5)	146	143
2000 1.5 (100PS) Turbo D	70.6 (4.0)	106	51.4 (5.5)	53.3 (5.3)	144	138
2300 1.5 (100PS) Turbo D	68.9 (4.1)	108	47.1 (6.0)	51.4 (5.5)	158	143
2300 1.5 (130PS) Turbo D S/S	62.8 (4.5)	117	51.4 (5.5)	47.9 (5.9)	155	145
2300 1.5 (130PS) Turbo D S/S Automatic	65.7 (4.3)	114	45.6 (6.2)	48.7 (5.8)	162	151
2300 1.5 (130PS) Turbo D S/S 4x4 (FWD default)	62.8 (4.5)	119	47.9 (5.9)	49.5 (5.7)	154	149
2300 1.5 (130PS) Turbo D S/S 4x4 (four-wheel drive mode)	51.7 (5.5)	144	_	41.3 (6.8)	179	_
L1 DYNAMIC PANEL VAN EURO 6D TEMP (6.2)	•					
2000 1.5 (75PS) Turbo D	68.9 (4.1)	111	50.5 (5.6)	51.4 (5.5)	146	144
2000 1.5 (100PS) Turbo D	70.6 (4.0)	106	51.4 (5.5)	53.3 (5.3)	144	139

S/S = Start/Stop.

For fuel economy and CO₂ two sets of data are provided. All engines are validated to emissions standard Euro 6D Temp (6.2) which uses the newer WLTP cycle. This cycle is intended to be a closer representation to economy achieved in the real world and is included for this transparency. NEDC figures are not from the older cycle but in fact are a derived back-correlation calculation from the WLTP test data. Some systems and protocols such as the 2020 CO₂ target will use this figure, and hence it is included for this, and also to enable comparison to outgoing models.

[#]Fuel consumption and CO₂ emission data are determined using the Worldwide harmonised Light vehicles Test Procedure (WLTP), and the relevant values are translated back to allow the comparability into NEDC, according to regulations R (EC) No. 715/2007, R (EU) No. 2017/1153 and R (EU) No. 2017/1151. The values do not take into account in particular use and driving conditions, equipment or options and may vary depending on the format of tyres. For more information on official fuel consumption and CO₂ emission values, please read the guidelines at http://vanfueldata.dft.gov.uk/

^{##}Fuel consumption and CO₂ emission data are determined according to the WLTP test cycle. Full data relating to WLTP test cycles can be found at: www.vauxhall.co.uk/wltp

COMBO CARGO FUEL ECONOMY/EMISSIONS

	NEDC mpg		WLTP Fuel econom	y mpg (litres/100km) ^{##}		
	(litres/100km)#		Combined	Combined	CO ₂ (g/km)##
	Combined	CO₂ (g/km) [#]	Low	High	High	Low
L1 SPORTIVE PANEL VAN EURO 6D TEMP (6.2)	·		·			
2000 1.5 (75PS) Turbo D	68.9 (4.1)	109	50.5 (5.6)	51.4 (5.5)	146	144
2000 1.5 (100PS) Turbo D	70.6 (4.0)	106	51.4 (5.5)	53.3 (5.3)	145	140
2000 1.5 (130PS) Turbo D S/S Automatic	65.7 (4.3)	114	48.7 (5.8)	49.5 (5.7)	153	148
2300 1.5 (100PS) Turbo D	68.9 (4.1)	108	49.5 (5.7)	51.4 (5.5)	150	145
2300 1.5 (130PS) Turbo D S/S	62.8 (4.5)	118	49.5 (5.7)	50.5 (5.6)	150	146
L1 GRIFFIN EDITION PANEL VAN EURO 6D TEMP (6.2	2)		•			
2000 1.5 (100PS) Turbo D	70.6 (4.0)	106	51.4 (5.5)	53.3 (5.3)	145	140
L1 ELITE PANEL VAN EURO 6D TEMP (6.2)						
2300 1.5 (130PS) Turbo D S/S	62.8 (4.5)	118	49.5 (5.7)	50.5 (5.6)	150	146

S/S = Start/Stop.

For fuel economy and CO₂ two sets of data are provided. All engines are validated to emissions standard Euro 6D Temp (6.2) which uses the newer WLTP cycle. This cycle is intended to be a closer representation to economy achieved in the real world and is included for this transparency. NEDC figures are not from the older cycle but in fact are a derived back-correlation calculation from the WLTP test data. Some systems and protocols such as the 2020 CO₂ target will use this figure, and hence it is included for this, and also to enable comparison to outgoing models.

[#]Fuel consumption and CO₂ emission data are determined using the Worldwide harmonised Light vehicles Test Procedure (WLTP), and the relevant values are translated back to allow the comparability into NEDC, according to regulations R (EC) No. 715/2007, R (EU) No. 2017/1153 and R (EU) No. 2017/1151. The values do not take into account in particular use and driving conditions, equipment or options and may vary depending on the format of tyres. For more information on official fuel consumption and CO₂ emission values, please read the guidelines at http://vanfueldata.dft.gov.uk/

^{##}Fuel consumption and CO₂ emission data are determined according to the WLTP test cycle. Full data relating to WLTP test cycles can be found at: www.vauxhall.co.uk/wltp

COMBO CARGO FUEL ECONOMY/EMISSIONS

(litres/100km) [#]					
		Combined	Combined	CO ₂ (g/km)##
Combined	CO₂ (g/km) [#]	Low	High	High	Low
68.9 (4.1)	108	47.1 (6.0)	51.4 (5.5)	158	144
65.7 (4.3)	114	45.6 (6.2)	48.7 (5.8)	162	151
62.8 (4.5)	119	47.9 (5.9)	49.5 (5.7)	155	150
51.7 (5.5	144	_	41.3 (6.8)	179	_
68.9 (4.1)	108	47.1 (6.0)	51.4 (5.5)	158	145
68.9 (4.1)	108	48.7 (5.8)	50.5 (5.6)	152	147
68.9 (4.1)	108	48.7 (5.8)	50.5 (5.6)	152	148
67.3 (4.2)	111	49.5 (5.7)	50.5 (5.6)	150	148
67.3 (4.2)	111	49.5 (5.7)	49.5 (5.7)	150	148
	68.9 (4.1) 65.7 (4.3) 62.8 (4.5) 51.7 (5.5 68.9 (4.1) 68.9 (4.1) 68.9 (4.1) 67.3 (4.2)	68.9 (4.1) 108 65.7 (4.3) 114 62.8 (4.5) 119 51.7 (5.5 144 68.9 (4.1) 108 68.9 (4.1) 108 68.9 (4.1) 108 67.3 (4.2) 111	68.9 (4.1) 108 47.1 (6.0) 65.7 (4.3) 114 45.6 (6.2) 62.8 (4.5) 119 47.9 (5.9) 51.7 (5.5 144 - 68.9 (4.1) 108 47.1 (6.0) 68.9 (4.1) 108 47.1 (6.0) 68.9 (4.1) 108 48.7 (5.8) 68.9 (4.1) 108 48.7 (5.8) 68.9 (4.1) 108 48.7 (5.8)	$\begin{array}{c c c c c c c c c c c c c c c c c c c $	$\begin{array}{c c c c c c c c c c c c c c c c c c c $

S/S = Start/Stop.

For fuel economy and CO₂ two sets of data are provided. All engines are validated to emissions standard Euro 6D Temp (6.2) which uses the newer WLTP cycle. This cycle is intended to be a closer representation to economy achieved in the real world and is included for this transparency. NEDC figures are not from the older cycle but in fact are a derived back-correlation calculation from the WLTP test data. Some systems and protocols such as the 2020 CO₂ target will use this figure, and hence it is included for this, and also to enable comparison to outgoing models.

[#]Fuel consumption and CO₂ emission data are determined using the Worldwide harmonised Light vehicles Test Procedure (WLTP), and the relevant values are translated back to allow the comparability into NEDC, according to regulations R (EC) No. 715/2007, R (EU) No. 2017/1153 and R (EU) No. 2017/1151. The values do not take into account in particular use and driving conditions, equipment or options and may vary depending on the format of tyres. For more information on official fuel consumption and CO₂ emission values, please read the guidelines at http://vanfueldata.dft.gov.uk/

^{##}Fuel consumption and CO₂ emission data are determined according to the WLTP test cycle. Full data relating to WLTP test cycles can be found at: www.vauxhall.co.uk/wltp

DRIVER ASSISTANCE

Parking brake

• Floor-mounted handbrake lever – Sportive automatic models only.

• Electronic parking brake – Standard on Sportive manual models only.

Electronic cruise control with speed limiter

Adaptive Cruise Control with speed limiter and intelligent speed adaptation

– 1.5 (130PS) diesel manual models. Only available in conjunction with Safety Pack.

Parking sensors

• Rear parking distance sensors • Audible warning

• Front and rear parking distance sensors – Not available on Crew Van.

Surround rear vision – Only available in conjunction with front fog lights and front/rear parking distance

Permanent display through digital rear-view mirror with three functions:

- Side passenger view Enables passenger side blind spot to be seen
- Rear-view monitoring Provides an image from the rear and effectively replaces rear-view mirror
- Visual aid for reversing Displays area to the rear of the vehicle when in reverse gear and indicates th the rear-view mirrors extended

Rear-view camera for park assistance

Display appears in rear-view mirror with standard radio, or in multimedia display in combination with M Multimedia Navi Pro system (iO6) – Only available with front fog lights and rear, or front/rear parking di Crew Van

Sight and Light Pack

- High beam assist Rain-sensitive windscreen wipers 3.5-inch colour information display Include
- Automatic anti-dazzle rear-view mirror Included when glazed rear doors are ordered.
- Standard on all automatic models.

	Option code	Edition	Dynamic	Sportive	Griffin Edition	Elite	Price (£) exc. VAT	Price (£) inc. VAT
			•	•				
	K33	0		•	•		150.00	180.00
	K38			0			250.00	300.00
	UD7	0	•	•	•	•	200.00	240.00
	UD5		0	0			400.00	480.00
nce sensors. The width of the vehicle with	UL3		0	0		•	500.00	600.00
Multimedia system (iO5) or distance sensors. Not available on	UVC	0	0	0			250.00	300.00
es driver drowsiness indicator.	CWX			0	•	•	175.00	210.00



DRIVER ASSISTANCE CONTINUED

Head-up display


• Navigation directions • Speedometer • Rev counter • Set speed of cruise control and speed limiter

Construction Pack with IntelliGrip

Improved protection and grip with engine sump guard/shield and Michelin Latitude Tour Mud and Sr designed to increase grip in difficult conditions without the additional weight of a conventional fourgrip control system that provides improved traction on certain terrain and conditions through a com distribution and limited wheel spin, managed through the electronic stability programme.

- Underride protection 215/65 R16 tyres Increased chassis height (+30mm)
- IntelliGrip: A choice of five selectable modes to suit the driving conditions: ESP on, ESP off, snow, m
- Not available on 4x4 models.

	Option code	Edition	Dynamic	Sportive	Griffin Edition	Elite	Price (£) exc. VAT	Price (£ inc. VA
 Forward collision alert 	UV6			0		0	300.00	360.00
Snow tyres. IntelliGrip traction control is r-wheel drive system. It's an innovative mbination of optimised torque mud, sand	HMG (includes PS4)	Ο	Ο				930.00	1,116.00



FEATURES/OPTIONS

SAFETY

Driver/passenger airbags

- Driver's airbag
- Driver and front passenger's airbag
- Standard on Automatic models.

• Driver and front passenger's side-impact airbags – Standard on Crew Van models.

• Driver and front passenger's side-impact and curtain airbags – Not available on Crew Van.

Seatbelts

- Height-adjustable lap and diagonal inertia-reel front seatbelts Three lap and diagonal inertia-reel re
- 'Seatbelt unfastened' audible warning and warning light (includes rear seat passengers on Crew Van)
- Front body-lock diagonal seatbelt pretensioner system Tightens the seatbelt during the early stage
- Drivers and front passenger's lap belt pretensioner system
- Front seatbelt force limiters Reduces potential upper body injuries during a frontal impact.

Child safety

- Deactivation switch for front passenger's front and side-impact airbags (when specified)
- Permits the safe use of a child seat in the front passenger seat.

Driver/passenger safety

• Energy-absorbing steering column • Side-impact protection beams • Reinforced passenger safety ce

Braking and stability

- Electronic stability programme Anti-lock braking system Corner stability control Traction contro
- Engine drag torque control Improves directional stability by preventing the driven wheels from lock under the influence of engine braking. • Emergency brake assist • Electronic brakeforce distribution

Tyre pressure

• Deflation detection system – Not available on 4x4.

Overload indicator

Prevents risk of overloading. Avoids risk of a fine for exceeding the load limit.

- Not available on 4x4 or Crew Van models.

	Option code	Edition	Dynamic	Sportive	Griffin Edition	Elite	Price (£) exc. VAT	Price (£) inc. VAT
		•	•	•	•	•		
	AK5	0	0	0		0	120.00	144.00
	AJ7		0	0		0	490.00	588.00
	AKB		0	0		0	490.00	588.00
rear seatbelts (Crew Van) n) ges of a frontal impact.		•	•	•	•	•		
cell • Deformation zones front and rear		•	•	•	•	•		
rol • Hill start assist king on slippery surfaces า		•	•	•	•	•		
	OLU	0	0	0		•	185.00	222.00
	J89	0	0	0		0	260.00	312.00



SAFETY CONTINUED

Bulkhead

• Full-height steel bulkhead – Sportive and Elite models include load-through facility.

• Full-height steel bulkhead with window – Panel Van.

• Two-position moveable ladder frame bulkhead - Crew Van.

Safety Pack

- Standard on Automatic models. Includes leather-covered steering wheel. Requires electronic cruise speed limiter and intelligent speed adaptation. Not available on 4x4 models.

Front camera system

A range of class-leading driver assistance and safety features are controlled by the front camera syst

Lane keep assist with lane departure warning

If the driver has not actively steered or signalled, the lane departure warning system provides gentle the vehicle moves outside of lane markings at speeds above 40mph.

• Warning light in instrument cluster • Audible warning • Facia on/off switch

Speed sign recognition

Detects and then displays speed limits, reducing uncertainty and the risk of speeding.

Driver drowsiness system

The system monitors driving time and driving behaviour to help prevent accidents caused by tiredne

Forward collision alert

The system operates Automatically from 3mph and gives an audible warning as well as a visual warning whe

Automatic emergency braking with pedestrian detection

The system works Automatically in conjunction with forward collision alert, at speeds between 3mph and pedestrians. If no avoiding action is taken by the driver, at speeds below 19mph the system Autor stop with emergency braking of 0.9g. At speeds from 19mph to 70mph it brakes Automatically to rec - to reduce speed even further the driver must brake him/herself. The operational speed range of the obstacle (mobile target: from 3 to 53mph; fixed target: from 3 to 70mph; pedestrian: from 3 to 37mph) are intended to support the driver within the system-imminent limitations. The driver remains respon

• = Standard equipment. O = Optional at extra cost.

	Option code	Edition	Dynamic	Sportive	Griffin Edition	Elite	Price (£) exc. VAT	Price (£) inc. VAT
		•	•	•	•	•		
	AX9	0	0				175.00	210.00
		•						
se control or adaptive cruise control with stem.								
ess. en approaching another vehicle too quickly. h and 70mph, and detects both vehicles omatically slows the vehicle to a full educe speed by a maximum of 30mph he system depends on the detected h). Vauxhall driver assistance systems onsible for the driving task.	B26	0	Ο	Ο		Ο	805.00	966.00



SECURITY

Standard security features

- Electronically protected audio equipment Engine deadlock immobiliser
- Visible Vehicle Identification Number (VIN) Locking wheel bolts for alloy wheels (where fitted)

Remote control central locking

- Operates on all doors and fuel filler flap Deadlocking
- Driver's internal central locking activation switch
- Two folding keys, each with integral remote control function

Remote control security alarm system

- Remote control Operates in conjunction with central locking.
- Bonnet protection Prevents access to the engine bay.
- Visible security LED on facia
- Load area protection Monitors the load compartment preventing access.
- Door protection Monitors the position of all doors.
- Ultrasonic intrusion sensor Power alarm sounder
- Vehicle theft attempt and diagnostic indication Shows in the display any attempt to enter or steal t

	Option code	Edition	Dynamic	Sportive	Griffin Edition	Elite	Price (£) exc. VAT	Price (£) inc. VAT
		•	•	•	•	•		
		•	•	•	•	•		
I the vehicle during driver absence.	PS6	Ο	•				150.00	180.00



DRIVER INFORMATION

Instrumentation

- Speedometer Rev counter
- Fuel gauge with low fuel level warning light
- Water temperature gauge with warning light
- Shift-up indication light (manual models only) Indicates when to change gear for optimum fuel ecor

Driver information display

Centrally located in instrument cluster.

• Displays trip computer data • Total mileage • Service-due indicator

Multi-function trip computer

Displayed on driver information display.

- Trip mileage Vehicle range based on remaining fuel
- Average speed
 Average fuel economy
- Instantaneous fuel economy

Central facia display

Format dependent on infotainment unit.

- Audio information Digital clock with Automatic RDS time adjustment
- Outside air temperature with ice warning function
- Additional features dependent on infotainment unit See infotainment for details.

	Option code	Edition	Dynamic	Sportive	Griffin Edition	Elite	Price (£) exc. VAT	Price (£ inc. VA
onomy.		•	•	•	•	•		
		•	•	•	•	•		
		•	•	•	•	•		
		•	•	•	•	•		



FEATURES/OPTIONS

SEATING AND COMFORT

Adjustable steering column

• Reach and rake-adjustable steering column

Driver's seat

4-way adjustable.

• Reach • Backrest recline

Driver's seat

6-way adjustable.

• Height • Reach • Manual lumbar adjustment • Armrest

Front passenger's seat

• Fixed • Underseat storage

Front passenger's seat – Sportive automatic models only.

4-way adjustable.

• Reach • Backrest recline • Manual lumbar adjustment

Front passenger's seat – Sportive manual models only.

• Dual front passengers' fixed bench seat • Fold-flat centre seat backrest with table

• Two-way foldable outer seat

Front passenger's seat – Crew Van models.

4-way adjustable and foldable.

Reach
 Backrest recline
 Armrest

Second-row – Crew Van models.

• Three-person layout • 60/40 split-folding rear seat • Fold and tumble facility

Height-adjustable and removable head restraints

Seat trim

• Mistral Grey with Curitiba fabric seat trim inserts

• = Standard equipment. O = Optional at extra cost.

Option code	Edition	Dynamic	Sportive	Griffin Edition	Elite	Price (£) exc. VAT	Price (£ inc. VA
		•	•				
	•						
A2V	0	•	•	•	•	125.00	150.00
		•	•				
			•	•	•		
	•		•				
	•		•				
	•	•	•	•	•		



SEATING AND COMFORT CONTINUED

FlexCargo Pack

Panel Van.

- Dual front passengers' fixed bench seat Fold-flat centre seat backrest with table
- Two-way foldable outer seat Load-through bulkhead Electric parking brake
- 'Seatbelt unfastened' audible warning and warning light
- Manual models only. Includes 6-way adjustable driver's seat on Edition models.

FlexCargo Glazed Pack

Panel Van.

- Dual front passengers' fixed bench seat Fold-flat centre seat backrest with table
- Two-way foldable outer seat Load-through glazed bulkhead Electric parking brake
- 'Seatbelt unfastened' audible warning and warning light
- Manual models only. Available only when glazed rear door option is specified. Includes 6-way adjustable driver's seat on Edition models.

Option code	Edition	Dynamic	Sportive	Griffin Edition	Elite	Price (£) exc. VAT	Price (£ inc. VA
AYW	0	0		•		612.00	735.00
AYV	Ο	Ο	Ο		0	690.00 80.00	828.00 96.00



HEATING AND VENTILATION

Cab heating

- Six-speed fan Illuminated controls Four adjustable facia vents
- Windscreen demist vents Side window demist vents

Air conditioning

- Air recirculation facility
- Cabin particulate filter Removes dust, airborne particles and pollen.

Electronic climate control including air conditioning

- Dual-zone control allowing different temperature settings for driver and front passenger.
- Advanced predictive logic control system using sun sensors
- Partial air recirculation faster warm up/cool down.
- Cabin particulate filter removes dust, airborne particles and pollen.
- Automatic air direction and fan speed with manual override LCD temperature display
- Illuminated controls
- Only available when the Sight and Light Pack is specified.

INTERIOR CONVENIENCE AND STORAGE

Mirrors


- Dipping rear-view mirror When glazed bulkhead and rear doors are specified.
- Driver's and front passenger's sunvisors Vanity mirror on rear of driver's sunvisor

Front compartments

- Two facia-mounted drinks holders
- Two drinks holders in centre console
- Large open storage pocket behind infotainment screen
- Small open storage compartment behind gear lever
- Two large and two small open door pockets
- Open storage compartment below glovebox
- Full-width overhead storage shelf with ambient lighting

Option code	Edition	Dynamic	Sportive	Griffin Edition	Elite	Price (£) exc. VAT	Price (£ inc. VA
	•	•	•	•	•		
C60	0	•	•	•	•	600.00	720.00
CJ2			Ο		Ο	200.00	240.00

	•	•	•	•	•	
	•	•	•	•	•	



LOAD AREA

Load floor covering – Panel Van only.

Plywood load floor covering

• Vinyl load floor covering – Standard on Crew Van models.

Illuminated load area

Fixed floor-mounted load restraint lashing eyes - Six.

LED illuminated load area – Panel Van only.

Side access – Unglazed.

• Nearside sliding side-access door – L1 models.

• Nearside and offside sliding side-access doors – Standard on L2 and Crew Van models.

Side access – Glazed. Panel Van only.

• Fixed window in nearside sliding side-access door • Fixed window in opposite panel

– L1 models.

Side access – Glazed. Panel Van only.

Offside sliding side-access door
 Fixed window in nearside sliding side-access door
 Fixed window
 L1 models.

Side access – Glazed. Panel Van only.

Fixed window in nearside sliding side-access door
 Fixed window in offside sliding side-access door
 L2 models.

Rear access – Unglazed.

• Twin solid rear doors

Rear access - Glazed.

• Twin glazed rear doors – Only available with glazed bulkhead options.

	Option code	Edition	Dynamic	Sportive	Griffin Edition	Elite	Price (£) exc. VAT	Price (£ inc. VA
	CRJ	0	0	0		0	180.00	216.00
	CRK	0	0	0			60.00	72.00
	8G8	0	0	0		0	200.00	240.00
		•	•	•	•	•		
	CVM	0	0	0		0	220.00	264.00
	BSB	0	0	0		0	320.00	384.00
v in offside sliding side-access door	BSA	0	0	0		0	540.00	648.00
r	BSB	0	0	0		0	320.00	384.00
		•	•	•	•	•		
	J1X	0	0	0		0	160.00	192.00

INFOTAINMENT

Radio

Onboard features:

• AM/FM stereo radio • DAB Digital radio • RDS with Traffic Programme • 20 watts per channel outpu

Media connections:

• USB connection with iPod control • Bluetooth® A2DP audio streaming (Advanced Audio Distribution

Mobile phone portal:

• Bluetooth[®] connectivity • Handsfree calls via steering wheel controls • Vehicle microphone

Multimedia

Onboard features:

- 8-inch colour touchscreen AM/FM stereo radio with 25 station presets DAB Digital radio RDS w
- 20 watts per channel output Four speakers

Media connections:

• USB connection with iPod control • Bluetooth® A2DP audio streaming (Advanced Audio Distribution

Mobile phone portal:

- Bluetooth[®] connectivity Handsfree calls via steering wheel controls Vehicle microphone
- Phone book access Contacts/last calls/missed calls etc. are mirrored on the display and are easily n (features dependent on mobile phone).

Smartphone interface:

- Apple CarPlay
- Android Auto[™] Smartphone projection that allows operations via voice command, touchscreen and music playback.

	Option code	Edition	Dynamic	Sportive	Griffin Edition	Elite	Price (£) exc. VAT	Price (£) inc. VAT
out • Four speakers on Profile)		•						
with Traffic Programme on Profile) navigated using the touchscreen nd buttons to control apps and	i05	Ο	Ο				400.00	480.00



INFOTAINMENT CONTINUED

Multimedia Navi Pro - Requires electronic cruise control or adaptive cruise control with speed limiter

Onboard features:

- 8-inch colour touchscreen AM/FM stereo radio with 25 station presets DAB Digital radio RDS w
- 20 watts per channel output Four speakers

Navigation features:

- Satellite navigation system 3D street level mapping European coverage Structured or one-box
- Points-of-interest search Eco routing Map updates via USB

Media connections:

• USB connection with iPod control • Bluetooth® A2DP audio streaming (Advanced Audio Distribution

Mobile phone portal:

- Bluetooth[®] connectivity Handsfree calls via steering wheel controls Vehicle microphone
- Phone book access Contacts/last calls/missed calls etc. are mirrored on the display and are easily n
 (features dependent on mobile phone).

Smartphone interface:

- Apple CarPlay
- Android Auto[™] Smartphone projection that allows operations via voice command, touchscreen and music playback.

Steering wheel mounted audio controls

- Standard on Automatic Edition models.
- 12-volt electrical accessory socket Centre console.
- 12-volt electrical accessory socket Passenger side.
- USB charging point in glovebox
- USB charging/infotainment points Infotainment unit and rear of centre console.

230-volt electrical accessory socket – In lieu of passenger side 12-volt electrical accessory socket.

Vauxhall Connect

	Option code	Edition	Dynamic	Sportive	Griffin Edition	Elite	Price (£) exc. VAT	Price (£ inc. VA
r and intelligent speed adaptation.								
with Traffic Programme								
x destination entry		0	0				550.00	660.00
on Profile)	106			0			150.00	180.00
navigated using the touchscreen						•		
nd buttons to control apps and								
			•	•	•			
					•			
	KI5			0		0	100.00	120.00



EXTERIOR STYLING AND CONVENIENCE

Body styling

• Nearside sliding side-access door • Twin solid rear doors • Side-protection mouldings

• Body-colour front and rear bumpers

• Body-colour door handles • Body-colour sliding side-access door rail cover

Windscreen/windows

- Solar heat-absorbing windscreen Two-speed windscreen wipers with variable intermittent wipe
- Electrically operated front windows with safety autoreverse and one-touch facility Tinted windows

Door mirrors

• Twin electrically adjustable/heated door mirrors • Manually folding door mirrors

Front fog lights

Tow bar

- Not available on 4x4 models.

Roof rails

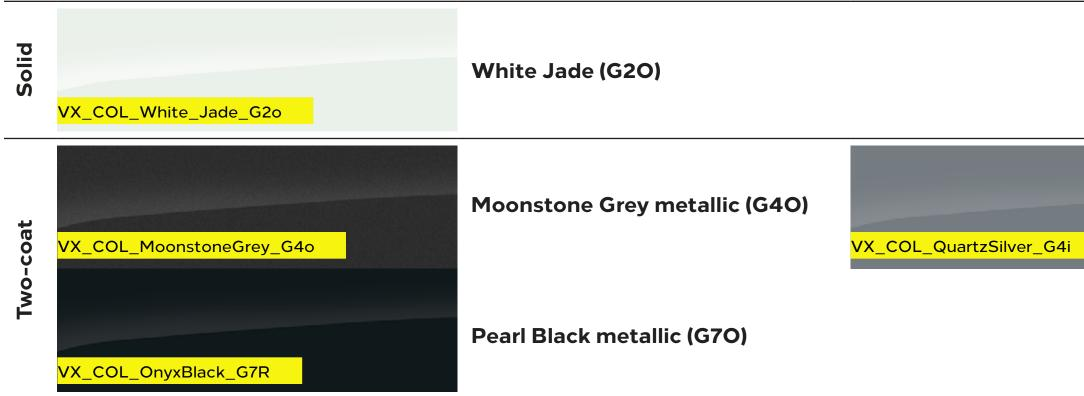
4x4 Plus Pack (4x4 models only)

• Rear differential locking • Increased ride height +20 mm (Indicative 205mm ground clearance) • Tyre

	Option code	Edition	Dynamic	Sportive	Griffin Edition	Elite	Price (£) exc. VAT	Price (£ inc. VA
		•	•	•	•	•		
					•	•		
5		•	•	•	•	•		
		•	•	•	•	•		
	T3U	0	0				125.00	150.00
	VTO	0	0	0		0	210.00	252.00
	E2R			0		0	125.00	150.00
res – Mud & Snow (3PMSF) 215/65 R 16.	XZSW	0					3,800.00	4,560.0



EXTERIOR COLOURS



The colours reproduced may vary slightly from the actual paint colour. As a result they should be used as a guide only. Your Vauxhall Retailer has a comprehensive display of our paint samples.

• = Standard equipment. \bigcirc = Optional at extra cost. N/C = No-cost option.

	Edition	Dynamic	Sportive	Griffin Edition	Elite	Price (£) exc. VAT	Price (£) inc. VAT
	•	•	•	•	•		
Quartz Silver metallic (G4I)	Ο	Ο	N/C	N/C	N/C	475.00	570.00



COMBO CARGO WHEELS AND TYRES

15-inch steel spare wheel • 185/65 R 15 tyres • In lieu of emergency tyre inflation

16-inch steel spare wheel • 205/60 R 16 tyres • In lieu of emergency tyre inflation



15-inch steel wheels with centre caps (2000 models)
185/65 R 15 tyres • Emergency tyre inflation kit (in lieu of spare wheel)
16-inch steel wheels with centre caps (2300 models)

• 205/60 R 16 tyres • Emergency tyre inflation kit (in lieu of spare wheel)



16-inch steel wheels with full-diameter wheel trims (2300 models)205/60 R 16 tyres • Emergency tyre inflation kit (in lieu of spare wheel)



16-inch alloy wheels

• 205/60 R 16 tyres • Emergency tyre inflation kit (in lieu of spare wheel)

	Option code	Edition	Dynamic	Sportive	Griffin Edition	Elite	Price (£) exc. VAT	Price (£ inc. VA
n kit	RU3	N/C	N/C				No-cost	t option
on kit	RU9	N/C	N/C	N/C	N/C	N/C	No-cos	t option



COMBO CARGO 4X4 WHEELS AND TYRES



16-inch steel wheels with centre caps

• 215/65 R 16 worksite tyres • Emergency tyre inflation kit (in lieu of spare wheel)

Option code	Edition	Price (£) exc. VAT	Price (£ inc. VA
	•		



SPECIFICATIONS

Transmission

- Front-wheel drive
- Five-speed manual gearbox 1.5 (75/100PS) Turbo D models
- Six-speed manual gearbox 1.5 (130PS) Turbo D models
- Eight-speed Automatic transmission

 available on 1.5 (130PS) Turbo D models

Replacing the traditional lever, the Automatic transmission selection-mode dial/drive wheel is an innovative solution that is both elegant and intuitive. By simply twisting the dial, the following modes can be selected:

- Park, for when the vehicle is stationary and the wheels are locked
- Drive, for Automatic forward motion
- Neutral, for when the vehicle is stationary, wheels are free
- Reverse, for Automatic backward motion

For an extra experience of dynamism, the shift paddles for Automatic transmissions are located behind the steering wheel, offering drivers an extra level of control that is highly ergonomic and intuitive. The shift paddles function in the following way:

- To go up a gear, the driver must pull the right lever towards themselves
- To go down a gear, the driver must pull the left lever towards themselves*

Steering

- Speed-sensitive electric power-assisted syst
- Turning circle (kerb-to-kerb) –
 11.0m (36 ft) L1 models, 11.8m (38.7 ft) L2 models

Suspension

Front: Independent. MacPherson struts with gas-pressure dampers and linear-rate coil springs. Anti-roll bar

Rear: Torsion beam with gas-pressure dampers and constant-rate coil springs (variable-rate on 2300 models)

stem	Fuel Tank Capacity50 litres (10.9 gallons)
dels	AdBlue [®] Tank Capacity • 17 Litres (3.7 gallons)

DIESEL ENGINES

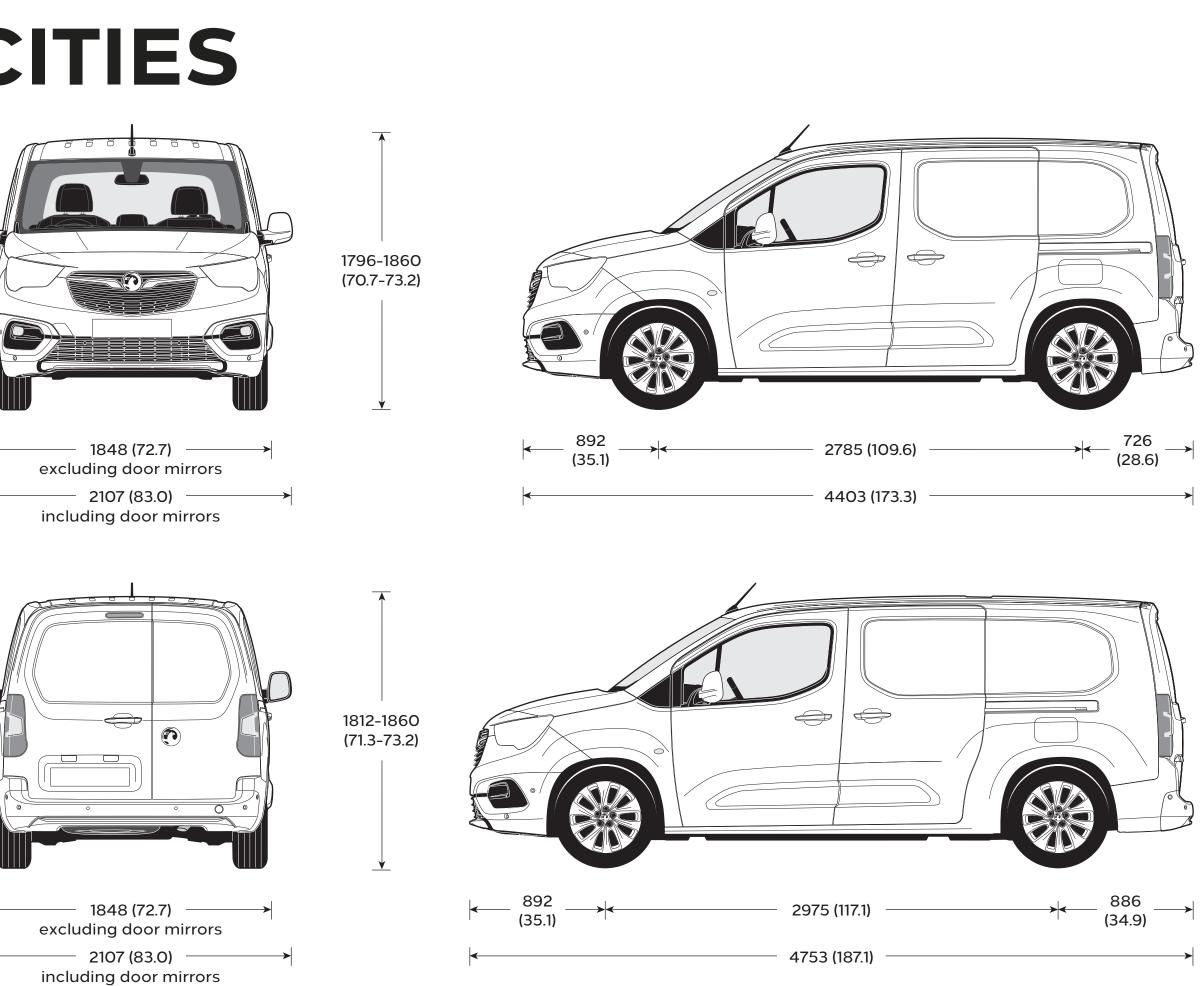
Engine	1.5 (75PS) Turbo D BlueInjection	1.5 (100PS) Turbo D BlueInjection	1.5 (130PS) Turbo D Start/Stop BlueInjection
Capacity	1499cc	1499cc	1499cc
Maximum power	75PS (55kW) @ 3500rpm	100PS (75kW) @ 3500rpm	130PS (96kW) @ 3750rpm
Maximum torque	230Nm (170 lb.ft.) @ 1750rpm	250Nm (184 lb.ft.) @ 1750rpm	300Nm (221 lb.ft.) @ 1750rpm
Configuration	4 cylinders, 4 valves per cylinder, double overhead camshafts	4 cylinders, 4 valves per cylinder, double overhead camshafts	4 cylinders, 4 valves per cylinder, double overhead camshafts
Fuel/induction system	Turbocharger with intercooler. Common rail fuel injection	Variable-nozzle turbocharger with electric switching. Common rail direct injection	Variable-nozzle turbocharger with electric switching Common rail direct injection
Emission compliance	Euro 6d-TEMP with Diesel Particulate Filter	Euro 6d-TEMP with Diesel Particulate Filter	Euro 6d-TEMP with Diesel Particulate Filter
Service interval	25,000 miles or 2 years (whichever occurs sooner)	25,000 miles or 2 years (whichever occurs sooner)	25,000 miles or 2 years (whichever occurs sooner)

ng.

DIMENSIONS AND CAPACITIES

	Pane	Crew Van		
Loadspace Dimensions	L1	L2	L2	
Load length	1527 (60.1) – 1817 (71.5)	1877 (73.9) – 2167 (85.3)	1051 (41.4) – 2110 (83.1)	
Load length – With 'load through'	3090 (121.7)	3440 (135.4)	3050 (120.1)	
Maximum load height	1236 (48.7)	1243 (48.9)	1243 (48.9)	
Load width – With nearside side-access door	1630 (64.2)	_	_	
Load width – With nearside and offside side-access doors	1527 (60.1)	1527 (60.1)	1527 (60.1)	
Maximum width between wheel arches	1229 (48.4)	1229 (48.4)	1229 (48.4)	
Loading height	548 (21.6) – 610 (24.0)	548 (21.6) – 610 (24.0)	620 (24.4)	
Maximum rear door aperture width	1241 (48.9)	1241 (48.9)	1241 (48.9)	
Maximum rear door aperture height	1196 (47.1)	1196 (47.1)	1196 (47.1)	
Maximum side-access aperture width	675 (26.6)	675 (26.6)	759 (29.9)	
Maximum side-access aperture height	1072 (42.2)	1072 (42.2)	1072 (42.2)	
Loadspace Volumes cu.m (cu.ft.)				
Panel Van	3.3 (116.5)	3.9 (137.7)	_	
Panel Van – With 'load through'	3.8 (134.2)	4.4 (155.4)	-	
Crew Van – With seats folded	-	_	4.0 (141.2)	
Crew Van – With seats up (to top of seats)	_	_	1.8 (63.6)	
Crew Van – With seats up (to roof)	-	_	3.5 (123.6)	

All measurements are in mm (inches) unless stated otherwise. Heights shown unladen.



5

ACCESSORIES

SAFETY Tot	al (exc. VAT)	PROTECTION Total	exc. VAT)	COMFORT Total (e	exc. VAT)
Safety kit (first aid kit, hi-vis vest and		Carpet mat set (front)	£45	Smokers Pack	£16
warning triangle)	£13	Rubber mat set (front)	£42	Cup holder organiser	
Warning triangle	£8	Splash guards (rear)	£56	– Notepad insert	£6
First aid kit	£12	Rear window grilles (set of two)	£149	– Pen and holder	£8
Hi-vis safety vest		Wooden floor protection		– Small items	£15
– Adult	£3	– L1	£177	Fragrance diffuser	£20
– Child 3-6 years (42cm)	£3	Wooden side panel/wheel arch protectior	n	Fragrance cartridge (various)	£15
- Child 7-12 years (52cm)	£3	– L1	£304		
Emergency seat belt cutter and hamme	er £15	Wooden floor protection		TRANSPORT SOLUTIONS	
Philips ADR620 dash cam	£91	- L2	£212	Roof base carrier ¹ (set of 2 bars) for vehicle	2S
Front parking sensors	£389	Wooden side panel/wheel arch protectior		without roof rails	£146
Rear parking sensors	£372	– L2	£321	Additional roof base carrier (1 bar) for vehic	cles
Alarm system	£374	Premium wooden floor protection		without roof rails	£85
Reinforced lock – Rear doors ¹	£227	– L1	£235	Roof base carrier ² (set of 2 bars) for vehicle	es
Reinforced 3-point lock – Rear doors ¹	£615	Premium wooden side panel/wheel arch		with roof rails	£178
Reinforced lock kit – Rear doors and		protection		Aluminium roof rack (without roof rails)	
1 side sliding door ¹	£377	– L1	£333	– L1	£668
Reinforced lock kit – Rear doors and	-	Premium wooden floor protection		– L2	£720
2 side sliding doors ¹	£1,201	– L2	£258	Steel roof rack (without roof rails)	
Fire extinguisher with strap – 1kg	£19	Premium wooden side panel/wheel arch		– L1	£545
Fire extinguisher with strap – 2kg	£26	protection		– L2	£623
Spare bulb kit	£57	– L2	£373	Thule ladder tilt 311	£511
		Polypro floor protection		Thule ladder holder 330	£116
		– L1	£257	Thule ladder roller 335	£54
		Polypro side panel/wheel arch protection		Thule front load stop system (side profiles)	
		– L1	£338	Thule front load stop system 321 (front)	£81
		Polypro floor protection		Thule ratchet tie down strap	£14
		– L2	£303	Thule fold down load stop 315	£50
		Polypro side panel/wheel arch protection		Thule square bar adapter	£17
		- L2	£350	• •	

Please note: Prices shown are fully fitted and painted, where applicable and exclude VAT. Please check with your local Vauxhall Retailer for details. It is advisable to ensure your insurance policy is adequate to cover additional fitted accessories. Prices correct at time of publication.

GLOSSARY OF TERMS

Plated weight

The maximum weight to which a vehicle or an axle may be loaded, determined either by the design of the components or by legislation. All commercial vehicles must carry a manufacturer's 'plate' showing the vehicle and axle gross 'plated weights'. It is an offence to drive a vehicle in a condition where any of these weights are exceeded.

Minimum Mass

Minimum Mass ('Mass in running order' on Certificate of Conformity and 'Mass in Service' on V5C form) is defined according to European Type Approval and include all fluids, tools and 90% fuel load. It is minimum mass for this variant and does not consider local specification/trim or deletable options (specific to Movano). Weights are also subject to manufacturing tolerances (EU Legislation allows 5% tolerance).

Gross Vehicle Weight (GVW)

The total permissible weight of a vehicle including payload and passengers, as shown on the manufacturer's plate.

Gross Combination Weight (GCW)

The maximum permissible weight of a vehicle, including payload and passengers, combined with the total weight of any trailer it is towing. The maximum GCW weight limit is quoted on the vehicle plate and must not be exceeded.

Payload

The total permissible weight that can be carried without exceeding the vehicle's plated weight. Payload do not include driver but do take into consideration specification/trim level:

Weights are also subject to manufacturing tolerances (EU Legislation allows 5% tolerance). Payload does not consider any additional options that a customer may order.

Roof loads

- Combo roof load should not exceed 100kg including the weight of the roof rack/carrier
- Vivaro roof load should not exceed 170kg including the weight of the roof rack/carrier
- Movano roof load should not exceed 200kg (150kg on H1 models) including the weight of the roof rack/carrier. H3 are not permitted to carry roof loads

Maximum towing weight

The maximum weight of any trailer and its load which may be towed within the limit of the vehicle's plated Gross Combination Weight (GCW). It is based on the ability of the vehicle – at full GCW – to restart on a 12% gradient, which is approximately 1 in 8.3, at sea level. At altitudes above 1500 metres, the engine output may drop with a corresponding reduction in towing capability. It is the operator's responsibility to ensure that the trailer noseweight does not cause the rear axle plated weight of the towing vehicle to be exceeded.

Always fit Vauxhall towing attachments and accessories available from your Vauxhall **Commercial Vehicle Retailer.** They are designed specifically for Vauxhall models and carry a 12–month warranty.

Light Duty and Heavy Duty cycles

For a Light Duty cycle (EC regulation 715/2007 with designation 'Euro 6') the emissions of the whole vehicle are evaluated whereas for Heavy Duty cycle (EC regulation 595/2009 with designation 'Euro VI') only the engine is bench tested. The requirement of which cycle is necessary is determined by the reference mass of the vehicle. In the case of Movano, reference mass calculations dictate that: • N1 FWD and M1 FWD are approved as Light Duty

- N1 RWD, N2 RWD and M2 FWD are approved as Heavy Duty

and converters: www.converters-and-groupe-psa.com
This website contains complete technical guidelines necessary to convert Vauxhall commercial vehicles – Combo (K9), Vivaro (K0) and Movano (X62). All vital and fundamental information is now located in one place:
 Conversion Guidelines Technical Data 3D CAD (coming) WLTP guidance Body shell ordering
Additionally there is a new Q&A service for technical questions, and the new conversion approval process will also be managed through this portal.
Any converter of Vauxhall product should create an account on this portal including those using IVA as approval process. In fact WLTP will make this necessary.

With Vivaro a new conversion portal is introduced.

response of all communication with body-builders,

This significantly improves the transparency and

Conversions

Commercial Vehicle Categories Differences between M1/N1 and M2/ N2 (Vehicles with GVW above 3500kg)

Category M: Passenger carriers Category M1: Vehicles designed and constructed for the carriage of passengers and comprising no more than eight seats in addition to the driver's seat.

Category M2: Vehicles designed and constructed for the carriage of passengers, comprising more than eight seats in addition to the driver's seat, and having a maximum mass not exceeding 5 tonnes.

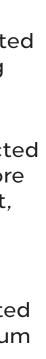
Category N: Goods vehicles

Category N1: Vehicles designed and constructed for the carriage of goods and having a maximum mass not exceeding 3.5 tonnes.

Category N2: Vehicles designed and constructed for the carriage of goods and having a maximum mass exceeding 3.5 tonnes but not exceeding 12 tonnes.

Specific differences, all M2/N2 require the following:

Speed limiter: All M2/N2 vehicles are legally required to be speed limited. M2 to 62mph and N2 to 56mph.





GLOSSARY OF TERMS

Driver licence: Commercial vehicles with GVW greater than 3.5 tonnes have different license requirements. For any new drivers C1 category is necessary. Under some circumstances (social purposes for a non-commercial body) it is possible to drive a minibus without a D1 entitlement (Minibus) however eligibility for this exemption should be confirmed with DVSA.

Driver CPC: Driver Certificate of Professional Competence mandates 35 hours of periodic training every 5 years to maintain licence (from September 2014).

Tachograph: It is a legal requirement to administer the activities of drivers subject to EU or AETR drivers' hours rules, and also recor the vehicle's speed, distance and time. A Small Card is required for digital tachograph and the are available from the DVLA. The tachograph new vehicle must be calibrated within two wee of first registration.

Operator's Licence: This may also be required to ensure that vehicles are kept safe and in good condition at all times. Specifically for M2 PSV (public service vehicle) operator's licence is required. Exemptions in some circumstances may be permitted but this should always be confirmed with DVSA.

	MOT Testing M2/N2 must be tested each
+ a_a	MOT Testing: M2/N2 must be tested each
the	year, and vehicle presented with a completed
ord	Certificate of Conformity (CoC). This is available
art	from Vauxhall (regdata@gm.com) or from
nese	converter in case of second-stage conversion.
n of a	Conversions – WLTP
eeks	
	There is a mandatory CO ₂ target that comes into
	effect in 2020. There are specific targets for both
d l	cars and light commercial vehicles. With respect
	to LCVs, Vauxhall will be responsible for the
12,	CO_2 of complete converted vehicle, and defined
е	Maxi-Pollutant Values must be respected.

These values are:

- Mass in Running Order (kg)
- Frontal Surface (m²)
- Rolling Resistance Coefficient of tyres (kg/t)
- Air Inlet Surface to cool the engine (dm²)

Conversion Guidelines: Maxi-Pollutant Values and links to CO₂ calculator can all be found on the converter portal at www.converters-and-groupe-psa.com

Second-stage conversions based on a Euro 6D TEMP engine cannot be registered unless they have passed the CO₂ calculator. If Maxi-Pollutant values are not followed, then CO₂ calculation will fail and converted vehicle cannot be registered. It would be necessary then to change the conversion.



FURTHER INFORMATION

Vauxhall on-the-road recommended retail prices (RRP)

To eliminate uncertainty about hidden costs incurred when buying a new commercial vehicle, Vauxhall publishes on-the-road prices and these are shown in the pricing tables within this price guide. The prices shown are manufacturer's recommended retail prices (RRP) unless otherwise stated, exclusive of VAT (currently at a rate of 20% which may be payable). These prices include the recommended cost of number plates, delivery to a Vauxhall Retailer of £583.33 (£700.00 including VAT), 12 months' Government Vehicle Excise Duty* and the DVLA new vehicle first registration fee of £55.00*.

Please note: The RRP does not include fuel supplied by the Retailer, motor insurance or any other goods or services supplied by agreement between the Retailer and customer.

Price protection for all Vauxhalls

Order a new Vauxhall for build in the current model year (as confirmed by your Retailer) for delivery no more than three months in advance and the price you are quoted is the price you pay. This is irrespective of any subsequent price rises between placing your order and delivery of your new commercial vehicle, but you must take delivery as soon as the commercial vehicle is available. Vauxhall Motors Limited is not liable for price adjustments caused by Government changes in the rate of VAT (currently 20%), Vehicle Excise Duty, DVLA new vehicle first registration fee or by any other applicable legislation or regulations.

In the event of an accident...

Vauxhall Accident Management helps keep you mobile following an accident. Benefits include vehicle recovery, Vauxhall-approved repairs and contacting your insurer. For more details, visit www.vauxhall.co.uk/AccidentManagement

Vehicle Excise Duty

The amount of Vehicle Excise Duty (road funclicence) payable on new commercial vehicles varies depending on gross vehicle weight (GV and European standard emissions compliance as shown below^{*}.

Up to 3500kg GVW	£275
Over 3500kg GVW	£165

*Correct at time of publication.

Customer Care Commitment

For added peace of mind, Vauxhall has an innovative Customer Care Commitment** tha offers the following:

- Three-year vehicle warranty consisting of a cyear/unlimited mileage manufacturer's warrand a second and third year manufacturer's warranty with a 60,000 miles (Combo) and 100,000 miles (Vivaro and Movano) limitatio
- Vauxhall Assistance for 12 months from first registration
- Five years' body panel anti-perforation warra
- **Warranty is only on vehicles sourced from Vauxhall Motors Limited. Terms and conditions apply – please see your Vaux Retailer for details.

Vauxhall Assistance

Vauxhall Assistance is provided Automatically with every new Vauxhall Commercial Vehicle for 12 months from first registration and covers everything from accidents, mechanica breakdown to flat tyres. With Vauxhall Assista help is literally just a free[†] phone call away, 24 hours a day, 365 days a year! [†]Mobile phone users will be charged at their standard tariff.

Vauxhall Extended Warranty

For complete peace of mind Vauxhall offers an extended warranty that can be purchased on an annual basis following the expiry of the original new vehicle warranty. It covers most mechanical

nd	and electrical components. Terms and conditions apply, for further details please contact your local Vauxhall Retailer.	We are • Fully \ • We us
GVW) nce,	Protecting the environment Our products are increasingly winning environmental awards, both through the use	equip • Full ac techn
275.00 165.00	of more recycled materials and by becoming cleaner and more efficient. For information on Vauxhall's efforts to achieve an environmentally sustainable future, including information on Design for Recycling, take-back of End-of-Life	We are • Our in price a We are • We wi
hat	Vehicles (ELVs), and the recycling of ELVs, see www.vauxhall.co.uk/recycling	repair genui
a one- rranty 's d tion st arranty ors auxhall	 Van Business Centres Keeping your van on the road. We know how important your van is to you, that's why we're geared up to minimise your downtime. Our nationwide Van Business Centres provide fast, convenient value for money servicing, repairs and MOTs. All work is carried out by Vauxhall trained technicians using only genuine parts No appointments are required for diagnosis and we offer a 'while you wait' service We have all the expertise required and will spare no effort to get you back in business as soon as possible. 	 genuit We are Flexib 'One
cal stance 24 ff. s an on an	Vauxhall Service Plan Vauxhall Retailers offer a great service for owners of all Vauxhall vehicles. Value for money, regular offers and free check-ups, combined with the peace of mind that comes from using Vauxhall- trained technicians and genuine parts, help keep your vehicle in peak condition at all times. Every Vauxhall Retailer supports our customer promise:	 Free f annua ^{††}A radius For mo For fur locatio call 034 found o

We are Vauxhall experts

- Fully Vauxhall-trained technicians
- We use Vauxhall approved diagnostic equipment and specialist tools
- Full access to Vauxhall repair databases and technical centres

We are transparent

• Our invoicing will clearly set out the work at the price agreed with no hidden extras

We are never beaten on price

 We will match any written like for like service/ repair quote from a local^{††} competitor using genuine repair methods and parts

We are convenient

- Flexible booking times to suit you
- 'One-stop shop' for every type of Vauxhall service
- While you wait facility on stocked tyres, batteries and exhausts
- Free courtesy vehicle or local collection with annual services and warranty work

We are thorough

- 25 point safety check with any workshop visit
- No obligation advice on essential and nonessential work
- Free check for safety enhancements and upgrades to your vehicle and software
- Free 'Wash and Vac' with every annual service
- Free fitting of wipers and external bulbs with annual services

⁺⁺A radius of five miles/20 minutes from your Vauxhall Retailer.

For more product information

For further information on the Vauxhall range or location of your nearest Vauxhall Retailer please call **0345 600 1500**. Alternatively, details can be found on our website at **www.vauxhall.co.uk**

For more information call 0345 600 1500

Discover the full Vauxhall range at vauxhall.co.uk

The invoice price, including delivery to Retailer, factory-fitted options, accessories fitted by the Retailer and number plates, is subject to VAT. Some feature descriptions in this guide may refer to, and some illustrations may show, optional equipment not included in the standard delivery. The information contained in this guide was accurate at the time of publication. We reserve the right to make changes in design and equipment. Please note that Vauxhall Retailers are not the agents of Vauxhall Motors Limited and are not authorised to bind Vauxhall Motors Limited by any specific or implied undertaking or representation. It is advisable to ensure that your motor insurance policy provides adequate cover for additional fitted options and accessories. The colours in this guide are only approximate actual colours. Illustrated optional equipment is available at extra charge. Availability, technical features and equipment provided on our vehicles can vary by model. For precise information on the equipment provided on our vehicles, please contact your local Vauxhall Retailer.

Published 25 May 2021 © 2021 Vauxhall Motors Limited Vauxhall Motors Limited, Luton LU4 9TT

Join us online









VX_VIV_e_31573

Price and Specification Guide 25 May 2021 | Model Year 2021D

S VIVEIVO Including Vivaro-e Range



CONTENTS To find the information you want use the links below to navigate around the guide:

Range Highlights	Features and Options	Dimensions and Capacities
Models	Exterior Colours	Accessories
Prices and Weights	Wheels and Tyres	Glossary of Terms
Fuel Economy and Emissions	Specifications	Further Information

NEW VIVARO-E RANGE HIGHLIGHTS



VX_VIV_e_32018

DYNAMIC

Standard features include:

- Automatic transmission with e-toggle shift
- Electronic parking brake
- Electronic stability programme
- Traction control
- ABS with electronic brakeforce distribution
- Hill start assist
- Driver and front passengers' airbag
- Remote control central deadlocking
- Selective door locking
- Full-height steel bulkhead (Panel Van only)
- Six-way adjustable driver's seat with lumbar adjustment and armrest
- Dual front passengers' bench seat with underseat storage
- Multi-function trip computer
- 3.5-inch digital instrument cluster
- Cruise control with speed limiter
- Vauxhall Connect box
- Multimedia infotainment unit
- 7-inch colour touchscreen

OTR from £29,028.33*

- Digital radio/AM/FM stereo radio
- Bluetooth[®] connectivity
- Steering wheel mounted audio and phone controls
- Nearside and offside sliding side-access doors
- Twin solid rear doors
- Electrically operated front windows with one-touch facility
- Electrically adjustable/heated door mirrors
- Remote control security alarm system
- Driver drowsiness alert (based on driving time)
- Cab soundproofing
- Laminated acoustic windscreen
- Front fog lights
- Rear parking distance sensors
- Rain-sensitive windscreen wipers
- Automatic lighting control
- 16-inch steel wheels
- Steel spare wheel




ELITE

Features over Dynamic:

- FlexCargo load-through bulkhead (Panel Van only)
- Fold-flat centre seat backrest providing flat work surface
- Multimedia Navi Pro satellite navigation system
- 7-inch colour touchscreen
- 3.5-inch colour information display
- Head-up display
- Panoramic rear-view camera
- Body-colour front bumpers
- Body-colour rear bumpers (L1)
- Body-colour rear corner bumper with black centre section (L2)
- Chrome-effect front grille
- Front fog lights
- Rear parking distance sensors
- Rain-sensitive windscreen wipers
- Automatic lighting control
- LED daytime running lights
- Lane departure warning

OTR from £37,378.33*

- Speed sign recognition with intelligent speed adaptation
- Side blind spot alert
- Semi-adaptive cruise control
- Forward collision alert with Automatic emergency braking and pedestrian detection
- Electrically folding door mirrors
- Front and rear parking distance sensors
- 17-inch silver alloy wheels
- Two-coat metallic paint



VIVARO RANGE HIGHLIGHTS



VX_VIV_31097

EDITION

OTR from £24,888.33*

Standard features include:

- Electronic stability programme
- Traction control
- ABS with electronic brakeforce distribution
- Hill start assist
- Driver and front passengers' airbag
- Remote control central deadlocking
- Selective door locking
- Full-height steel bulkhead (Panel Van only)
- Six-way adjustable driver's seat with lumbar adjustment and armrest
- Dual front passengers' bench seat with underseat storage
- Multi-function trip computer
- Cruise control with speed limiter
- Vauxhall Connect box
- Digital radio/AM/FM stereo radio
- Bluetooth[®] connectivity
- Steering wheel mounted audio and phone controls
- Facia-mounted drinks holders
- Nearside and offside sliding side-access doors
- Twin solid rear doors
- Electrically operated front windows with one-touch facility
- Electrically adjustable/heated door mirrors
- 16-inch steel wheels
- Steel spare wheel



DYNAMIC OTR from £25,978.33*

Features over Edition:

- Remote control security alarm system
- Driver drowsiness alert (based on driving time)
- Cab soundproofing
- Multimedia infotainment unit
- 7-inch colour touchscreen
- Air conditioning
- Laminated acoustic windscreen
- Front fog lights
- Rear parking distance sensors
- Rain-sensitive windscreen wipers
- Automatic lighting control



VX VIV 29502

SPORTIVE

OTR from £27,138.33*

Features over Edition:

- FlexCargo load-through bulkhead (Panel Van only)
- Remote control security alarm system
- Driver drowsiness alert (based on driving time)
- Fold-flat centre seat backrest providing flat work surface
- Cab soundproofing
- Multimedia infotainment unit
- 7-inch colour touchscreen
- Air conditioning
- Laminated acoustic windscreen
- Body-colour front bumpers
- Body-colour rear bumpers (L1)
- Body-colour rear corner bumper with black centre section (L2)
- Chrome-effect front grille
- Front fog lights
- Rear parking distance sensors
- Rain-sensitive windscreen wipers
- Automatic lighting control
- LED daytime running lights
- 16-inch steel wheels with full-diameter wheel trims
- Two-coat metallic paint



GRIFFIN **EDITION**

OTR from £21,153.33*

Features over Sportive:

• 17-inch silver alloy wheels



ELITE

OTR from £31,028.33*

Features over Sportive:

- Multimedia Navi Pro satellite navigation system
- Lane departure warning
- Speed sign recognition with intelligent speed adaptation
- Side blind spot alert
- Semi-adaptive cruise control
- Forward collision alert with Automatic emergency braking and pedestrian detection
- 3.5-inch colour information display
- Head-up display
- Panoramic rear-view camera
- Electrically folding door mirrors
- Front and rear parking distance sensors
- 17-inch silver alloy wheels





NEW VIVARO-E DYNAMIC



L1 PANEL VAN ON-THE-ROAD PRICES

	OTR RRP after PiVG exc. VAT*	Insurance Group
3100 100kw (136PS) auto – 50kWh battery	£29,028.33	38E
3100 100kw (136PS) auto – 75kWh battery	£33,528.33	40E
L2 PANEL VAN ON-THE-ROAD PRICES		
3100 100kw (136PS) auto – 50kWh battery	£30,178.33	38E
3100 100kw (136PS) auto – 75kWh battery	£34,678.33	41E
L1 PLATFORM CAB ON-THE-ROAD PRICES		
3100 100kW (136PS) auto – 50kW battery	From Q4	_
3100 100kW (136PS) auto – 75kW battery	From Q4	_

Please note: On-the-road recommended retail prices (RRP) include number plates and delivery to Retailer of £583.33 and new vehicle first registration fee of £55.00. Excludes fuel and insurance.

*Price shown is after allowing for PiVG (Plug-in Van Grant).

FEATURES

Infotainment:

- Multimedia audio system
- 7-inch colour touchscreen
- 3.5-inch digital instrument cluster
- AM/FM/DAB digital radio
- Bluetooth® audio streaming
- Bluetooth[®] mobile phone portal
- Apple CarPlay/Android Auto™
- USB audio connection

Interior convenience/styling:

- Automatic transmission with e-toggle shift
- Electric parking brake
- Air conditioning
- Multi-function trip computer
- Cruise control with speed limiter
- Vauxhall Connect box
- Steering column mounted audio and phone controls
- Six-way adjustable driver's seat with lumbar adjustment and armrest
- Dual front passengers' bench seat with underseat storage

Exterior convenience/styling:

- Rear parking distance sensors
- Laminated acoustic windscreen
- Front fog lights
- High beam assist
- Daytime running lights
- Rain-sensitive windscreen wipers
- Electrically adjustable/heated door mirrors
- Electrically operated front windows
- Nearside and offside sliding side-access doors
- Twin solid rear doors
- Side-protection mouldings
- 16-inch steel wheels

- Driver and front passengers' airbags
- Height-adjustable front lap and diagonal inertia-reel seatbelts
- Electronic stability programme with traction control
- Anti-lock braking system
- Full-height steel bulkhead
- Hill start assist
- Remote control central deadlocking
- Selective door locking
- Electronic engine deadlock immobiliser
- Remote control security alarm system

NEW VIVARO-E ELITE



L1 PANEL VAN ON-THE-ROAD PRICES

	OTR RRP after PiVG exc. VAT*	Insurance Group
3100 100kw (136PS) auto – 75kWh battery	£37,378.33	41E
L2 PANEL VAN ON-THE-ROAD PRICES		
3100 100kw (136PS) auto – 75kWh battery	£38,528.33	41E
L2 DOUBLECAB ON-THE-ROAD PRICES		
3100 100kw (136PS) auto – 75kWh battery	£40,528.33	42E

Please note: On-the-road recommended retail prices (RRP) include number plates and delivery to Retailer of £583.33, 12 months' Vehicle Excise Duty and new vehicle first registration fee of £55.00. Excludes fuel and insurance. *Price shown is after allowing for PiVG (Plug-in Van Grant).

FEATURES

Infotainment:

- Multimedia Navi Pro
- Fully integrated European sat nav system
- 7-inch colour touchscreen
- 3.5-inch digital instrument cluster
- Voice control
- AM/FM/DAB digital radio
- Bluetooth[®] audio streaming
- Bluetooth[®] mobile phone portal
- USB audio connection
- Second USB charging connection
- Four speakers

Interior convenience/styling:

- Automatic transmission with e-toggle shift
- Electric parking brake
- Air conditioning
- FlexCargo load-through bulkhead
- Multi-function trip computer
- Cruise control with speed limiter
- Vauxhall Connect box
- Steering column mounted audio and phone controls
- Six-way adjustable driver's seat with lumbar adjustment and armrest
- Dual front passengers' bench seat with underseat storage
- Three-individually contoured rear seats
- Doublecab models

Please note: Doublecab rear seating is not equipped with ISOFIX child seat mountings.

Exterior convenience/styling:

- Front and rear parking distance sensors
- Heat-reflective/acoustic windscreen
- Body-colour front bumpers
- Body-colour rear bumpers (L1)
- Body-colour rear corner bumper with black centre section (L2)
- Chrome-effect front grille
- Front fog lights

- Front cornering light
- Rain-sensitive windscreen wipers
- Electrically adjustable/heated door mirrors

Exterior convenience/styling continued:

- Electrically folding door mirrors
- Electrically operated front windows with one-touch facility
- Nearside and offside sliding side-access doors
- Twin solid rear doors
- Side-protection mouldings
- 17-inch silver alloy wheels

- Lane departure warning
- Speed sign recognition with intelligent speed adaptation
- Side blind spot alert
- Semi-adaptive cruise control
- Forward collision alert with Automatic emergency braking and pedestrian detection
- Head-up display
- Panoramic rear-view camera
- Driver drowsiness system
- Driver and front passengers' airbags
- Driver and front passengers' curtain and side-impact airbags Doublecab model
- Height-adjustable front lap and diagonal inertia-reel seatbelts
- Electronic stability programme with traction control
- Anti-lock braking system
- Full-height steel bulkhead
- Full-height ABS plastic bulkhead with window
 Doublecab models
- Hill start assist
- Daytime running lights
- Remote control central deadlocking
- Selective door locking
- Electronic engine deadlock immobiliser
- Remote control security alarm system

VIVARO EDITION



VX_VIV_31097

L1 PANEL VAN ON-THE-ROAD PRICES

	OTR RRP exc. VAT	Insurance Group
2700 1.5 (100PS) Turbo D S/S	£24,888.33	35A
2900 1.5 (100PS) Turbo D S/S	£25,388.33	36A
3100 2.0 (120PS) Turbo D S/S	£26,088.33	40A
L2 PANEL VAN ON-THE-ROAD PRICES		
2900 1.5 (100PS) Turbo D S/S	£25,788.33	37A
3100 2.0 (120PS) Turbo D S/S	£26,988.33	40A
L1 DOUBLECAB ON-THE-ROAD PRICES		
3100 2.0 (120PS) Turbo D S/S	£28,618.33	40A
L2 DOUBLECAB ON-THE-ROAD PRICES		
3100 2.0 (120PS) Turbo D S/S	£29,518.33	39A

Please note: On-the-road recommended retail prices (RRP) include number plates and delivery to Retailer of £583.33, 12 months' Vehicle Excise Duty and new vehicle first registration fee of £55.00. Excludes fuel and insurance.

S/S = Start/Stop.

FEATURES

Infotainment:

- AM/FM/DAB digital radio
- Bluetooth[®] audio streaming
- Bluetooth[®] mobile phone portal
- USB audio connection

Interior convenience/styling:

- Multi-function trip computer
- Cruise control with speed limiter
- Vauxhall Connect box
- Steering column mounted audio and phone controls
- Six-way adjustable driver's seat with lumbar adjustment and armrest
- Dual front passengers' bench seat with underseat storage
- Three-individually contoured rear seats
- Doublecab models

Please note: Doublecab rear seating is not equipped with ISOFIX child seat mountings.

Exterior convenience/styling:

- Electrically adjustable/heated door mirrors
- Electrically operated front windows
- Nearside and offside sliding side-access doors
- Twin solid rear doors
- Side-protection mouldings

Safety/security:

- Driver and front passengers' airbags
- Driver and front passengers' curtain and side-impact airbags Doublecab models
- Height-adjustable front lap and diagonal inertia-reel seatbelts
- Electronic stability programme with traction control
- Anti-lock braking system
- Full-height steel bulkhead Panel Van
- Folding bulkhead with integrated steel-framed mesh
 Doublecab models
- Hill start assist
- Daytime running lights
- Remote control central deadlocking
- Selective door locking
- Electronic engine deadlock immobiliser

. . . .

VIVARO DYNAMIC



L1 PANEL VAN ON-THE-ROAD PRICES

	OTR RRP exc. VAT	Insurance Group
2700 1.5 (100PS) Turbo D S/S	£25,978.33	34E
2700 1.5 (120PS) Turbo D S/S	£26,678.33	35E
2900 1.5 (100PS) Turbo D S/S	£26,478.33	35E
3100 2.0 (120PS) Turbo D S/S	£27,178.33	39E
L2 PANEL VAN ON-THE-ROAD PRICES		
2900 1.5 (100PS) Turbo D S/S	£26,878.33	36E
3100 2.0 (120PS) Turbo D S/S	£28,078.33	39E
3100 2.0 (120PS) Turbo D S/S auto	£29,878.33	40E

Please note: On-the-road recommended retail prices (RRP) include number plates and delivery to Retailer of £583.33, 12 months' Vehicle Excise Duty and new vehicle first registration fee of £55.00. Excludes fuel and insurance. S/S = Start/Stop.

FEATURES

Infotainment:

- Multimedia audio system
- 7-inch colour touchscreen
- AM/FM/DAB digital radio
- Bluetooth[®] audio streaming
- Bluetooth[®] mobile phone portal
- Apple CarPlay/Android Auto™
- USB audio connection

Interior convenience/styling:

- Air conditioning
- Multi-function trip computer
- Cruise control with speed limiter
- Vauxhall Connect box
- Steering column mounted audio and phone controls
- Six-way adjustable driver's seat with lumbar adjustment and armrest
- Dual front passengers' bench seat with underseat storage

Exterior convenience/styling:

- Rear parking distance sensors
- Laminated acoustic windscreen
- Front fog lights
- High beam assist
- Daytime running lights
- Rain-sensitive windscreen wipers
- Electrically adjustable/heated door mirrors
- Electrically operated front windows
- Nearside and offside sliding side-access doors
- Twin solid rear doors
- Side-protection mouldings
- 16-inch steel wheels

- Driver and front passengers' airbags
- Height-adjustable front lap and diagonal inertia-reel seatbelts
- Electronic stability programme with traction control
- Anti-lock braking system
- Full-height steel bulkhead
- Hill start assist
- Remote control central deadlocking
- Selective door locking
- Electronic engine deadlock immobiliser
- Remote control security alarm system

VIVARO SPORTIVE



L1 PANEL VAN ON-THE-ROAD PRICES

	OTR RRP exc. VAT	Insurance Group
2700 1.5 (100PS) Turbo D S/S	£27,138.33	35E
2700 1.5 (120PS) Turbo D S/S	£27,838.33	36E
3100 2.0 (120PS) Turbo D S/S	£28,338.33	39E
L2 PANEL VAN ON-THE-ROAD PRICES		
2900 1.5 (100PS) Turbo D S/S	£28,038.33	36E
3100 2.0 (120PS) Turbo D S/S	£29,238.33	39E
3100 2.0 (120PS) Turbo D S/S auto	£31,038.33	40E
3100 2.0 (150PS) Turbo D S/S	£30,338.33	40E
L2 DOUBLECAB ON-THE-ROAD PRICES		
3100 2.0 (120PS) Turbo D S/S	£31,238.33	38E
3100 2.0 (120PS) Turbo D S/S auto	£33,038.33	39E

Please note: On-the-road recommended retail prices (RRP) include number plates and delivery to Retailer of £583.33, 12 months' Vehicle Excise Duty and new vehicle first registration fee of £55.00. Excludes fuel and insurance.

S/S = Start/Stop.

FEATURES

Infotainment:

- Multimedia audio system
- 7-inch colour touchscreen
- AM/FM/DAB digital radio
- Bluetooth[®] audio streaming
- Bluetooth[®] mobile phone portal
- Apple CarPlay/Android Auto™
- Bluetooth[®] mobile phone portal
- USB audio connection

Interior convenience/styling:

- Air conditioning
- FlexCargo load-through bulkhead
- Multi-function trip computer
- Cruise control with speed limiter
- Vauxhall Connect box
- Steering column mounted audio and phone controls
- Six-way adjustable driver's seat with lumbar adjustment and armrest
- Dual front passengers' bench seat with underseat storage
- Three-individually contoured rear seats – Doublecab models

Please note: Doublecab rear seating is not equipped with ISOFIX child seat mountings.

Exterior convenience/styling:

- Rear parking distance sensors
- Laminated acoustic windscreen
- Body-colour front bumpers
- Body-colour rear bumpers (L1)
- Body-colour rear corner bumper with black centre section (L2)
- Body-colour side-protection mouldings
- Body-colour door handles and mirror housings
- Chrome-effect front grille
- Front fog lights
- High beam assist
- LED daytime running lights
- Rain-sensitive windscreen wipers
- Electrically adjustable/heated door mirrors
- Electrically operated front windows
- Nearside and offside sliding side-access doors
- Twin solid rear doors
- Side-protection mouldings
- 16-inch steel wheels with full-diameter wheel trims

- Driver and front passengers' airbags
- Driver and front passengers' curtain and side-impact airbags Doublecab models
- Height-adjustable front lap and diagonal inertia-reel seatbelts
- Electronic stability programme with traction control
- Anti-lock braking system
- Full-height steel bulkhead Panel Van
- Full-height ABS plastic bulkhead with window
 Doublecab only
- Hill start assist
- Remote control central deadlocking
- Selective door locking
- Electronic engine deadlock immobiliser
- Remote control security alarm system

VIVARO GRIFFIN EDITION



VX_VIV_31850

L1 PANEL VAN ON-THE-ROAD PRICES

	OTR RRP exc. VAT	Insurance Group
2700 1.5 (120PS) Turbo D S/S	£21,153.33	tba
L2 PANEL VAN ON-THE-ROAD PRICES		
3100 2.0 (120PS) Turbo D S/S	£22,203.33	tba

Please note: On-the-road recommended retail prices (RRP) include number plates and delivery to Retailer of £583.33, 12 months' Vehicle Excise Duty and new vehicle first registration fee of £55.00. Excludes fuel and insurance. S/S = Start/Stop.

FEATURES

Infotainment:

- Multimedia audio system
- 7-inch colour touchscreen
- AM/FM/DAB digital radio
- Bluetooth[®] audio streaming
- Bluetooth[®] mobile phone portal
- Apple CarPlay/Android Auto™
- Bluetooth[®] mobile phone portal
- USB audio connection

Interior convenience/styling:

- Air conditioning
- FlexCargo load-through bulkhead
- Multi-function trip computer
- Cruise control with speed limiter
- Vauxhall Connect box
- Steering column mounted audio and phone controls
- Six-way adjustable driver's seat with lumbar adjustment and armrest
- Dual front passengers' bench seat with underseat storage

Exterior convenience/styling:

- Rear parking distance sensors
- Laminated acoustic windscreen
- Body-colour front bumpers
- Body-colour rear bumpers (L1)
- Body-colour rear corner bumper with black centre section (L2)
- Body-colour side-protection mouldings
- Body-colour door handles and mirror housings
- Chrome-effect front grille
- Front fog lights
- High beam assist
- LED daytime running lights
- Rain-sensitive windscreen wipers
- Electrically adjustable/heated door mirrors
- Electrically operated front windows
- Nearside and offside sliding side-access doors
- Twin solid rear doors
- Side-protection mouldings
- 17-inch silver alloy wheels

- Driver and front passengers' airbags
- Height-adjustable front lap and diagonal inertia-reel seatbelts
- Electronic stability programme with traction control
- Anti-lock braking system
- Full-height steel bulkhead
- Hill start assist
- Remote control central deadlocking
- Selective door locking
- Electronic engine deadlock immobiliser
- Remote control security alarm system

VIVARO ELITE



VX_VIV_31151

L1 PANEL VAN ON-THE-ROAD PRICES

	OTR RRP exc. VAT	Insurance Group
3100 2.0 (120PS) Turbo D S/S	£31,028.33	40E
3100 2.0 (180PS) Turbo D S/S auto	£34,528.33	42E
L2 PANEL VAN ON-THE-ROAD PRICES		
3100 2.0 (120PS) Turbo D S/S	£31,928.33	40E
3100 2.0 (150PS) Turbo D S/S	£33,028.33	41E
3100 2.0 (180PS) Turbo D S/S auto	£35,428.33	42E
L2 DOUBLECAB ON-THE-ROAD PRICES		
3100 2.0 (120PS) Turbo D S/S	£33,928.33	39E
3100 2.0 (150PS) Turbo D S/S	£35,028.33	40E
3100 2.0 (180PS) Turbo D S/S auto	£37,428.33	42E

Please note: On-the-road recommended retail prices (RRP) include number plates and delivery to Retailer of £583.33, 12 months' Vehicle Excise Duty and new vehicle first registration fee of £55.00. Excludes fuel and insurance.

S/S = Start/Stop.

FEATURES

Infotainment:

- Multimedia Navi Pro
- Fully integrated European sat nav system
- 7-inch colour touchscreen
- Voice control
- AM/FM/DAB digital radio
- Bluetooth[®] audio streaming
- Bluetooth[®] mobile phone portal
- USB audio connection
- Second USB charging connection
- Four speakers

Interior convenience/styling:

- Air conditioning
- FlexCargo load-through bulkhead
- Multi-function trip computer
- Cruise control with speed limiter
- Vauxhall Connect box
- Steering column mounted audio and phone controls
- Six-way adjustable driver's seat with lumbar adjustment and armrest
- Dual front passengers' bench seat with underseat storage
- Three-individually contoured rear seats
- Doublecab models

Please note: Doublecab rear seating is not equipped with ISOFIX child seat mountings.

Exterior convenience/styling:

- Front and rear parking distance sensors
- Heat-reflective/acoustic windscreen
- Body-colour front bumpers
- Body-colour rear bumpers (L1)
- Body-colour rear corner bumper with black centre section (L2)
- Chrome-effect front grille
- Front fog lights
- Front cornering light
- Rain-sensitive windscreen wipers
- Electrically adjustable/heated door mirrors

Exterior convenience/styling continued:

- Electrically folding door mirrors
- Electrically operated front windows with one-touch facility
- Nearside and offside sliding side-access doors
- Twin solid rear doors
- Side-protection mouldings
- 17-inch silver alloy wheels

- Lane departure warning
- Speed sign recognition with intelligent speed adaptation
- Side blind spot alert
- Semi-adaptive cruise control
- Forward collision alert with Automatic emergency braking and pedestrian detection
- 3.5-inch colour information display
- Head-up display
- Panoramic rear-view camera
- Driver drowsiness system
- Driver and front passengers' airbags
- Driver and front passengers' curtain and side-impact airbags – Doublecab model
- Height-adjustable front lap and diagonal inertia-reel seatbelts
- Electronic stability programme with traction control
- Anti-lock braking system
- Full-height steel bulkhead
- Full-height ABS plastic bulkhead with window
 Doublecab models
- Hill start assist
- Daytime running lights
- Remote control central deadlocking
- Selective door locking
- Electronic engine deadlock immobiliser
- Remote control security alarm system



NEW VIVARO-E PANEL VAN PRICES/WEIGHTS

					Plated v	veights (kg)					
	Pack Code	Minimum Mass (kg)*	Maximum indicative payload (kg)*	Gross Vehicle Weights (GVW) (kg)	Front axle	Rear axle	Towing weights (kg) Braked	Plated Gross Combination Weights (GCW) (kg)	Price (£) exc. VAT	On-the-road RRP before PiVG (£) exc. VAT	On-the-road RRP after PiVG (£) exc. VAT
L1 DYNAMIC PANEL VAN											
3100 100kw (136PS) auto – 50kWh battery	8G059CQW	1874	1226	3100	1500	1800	1000	4100	34,390.00	35,028.33	29,028.33
3100 100kw (136PS) auto – 75kWh battery	8G05 9DQW	2025	1000	3025	1500	1800	1000	4100	38,890.00	39,528.33	33,528.33
L2 DYNAMIC PANEL VAN											
3100 100kw (136PS) auto – 50kWh battery	8G05 9CQ1	1902	1198	3100	1500	1800	1000	4100	35,540.00	36,178.33	30,178.33
3100 100kw (136PS) auto – 75kWh battery	8G05 9DQ1	2053	1002	3055	1500	1500	1000	4055	40,040.00	40,678.33	34,678.33
L1 ELITE PANEL VAN											
3100 100kw (136PS) auto – 75kWh battery	8H05 9DQW	2025	1000	3025	1500	1800	1000	4100	42,740.00	43,378.33	37,378.33
L2 ELITE PANEL VAN											
3100 100kw (136PS) auto – 75kWh battery	8H05 9DQ1	2053	1002	3055	1500	1800	1000	4055	43,890.00	44,528.33	38,528.33
L2 ELITE DOUBLECAB											
3100 100kw (136PS) auto – 75kWh battery**	8HC5 9DQ1	2113	987	3100	1500	1800	1000	4100	45,890.00	46,528.33	40,528.33
L1 DYNAMIC PLATFORM CAB											
3100 100kW (136PS) auto – 50kW battery	8F03 9CQW	1708	1392	3100	1500	1800	1000	4100	33,325.00	33,963.33	-
3100 100kW (136PS) auto – 75kW battery	8F03 9DQW	1859	1241	3100	1500	1800	1000	4100	37,825.00	38,463.33	-
	· · ·										

Gross plated weights (including axle weights) quoted on the vehicle plate are to UK plated weight specification and must never be exceeded. Unbraked towing weight 750kg - all models.

*Minimum Mass for standard vehicles will vary according to the vehicle specification (including trim, options and accessories) with a corresponding variation in payload.

**VAT reclaimable status requires a minimum 1-tonne payload for Doublecabs in accordance with HMRC guidance. Doublecabs with a payload of less than 1-tonne may be eligible for VAT reclaimable status, subject to further HMRC assessment. Customers are advised to consult their local HMRC office or visit https://www.gov.uk/government/organisations/hm-revenue-customs for further details in relation to VAT reclaimable status. Payload calculations should take into consideration local UK Specification and Trim Level. Ordered options may also impact payload.

Please note: On-the-road recommended retail prices (RRP) include number plates and delivery to Retailer of £583.33 exc. VAT (£700.00 inc. VAT) and new vehicle first registration fee of £55.00 (correct at time of publication). Excludes fuel and insurance. Price has been calculated using manufacturer estimates and includes an OZEV grant of up to £6,000.00 which has been deducted from the price of the vehicle (OZEV Grant not available in the Isle of Man). The grant is a government incentive and is subject to withdrawal prior to delivery of your vehicle. Retailers may be required to carry out more than one credit check during the course of the order process. You may be required to place a deposit when placing your order with your supplying Retailer. In the event of a price change, deposit refunds will be governed by your supplying Retailer's policy and as



33

3

33

33

such must be discussed with the supplying Retailer.

VIVARO PANEL VAN PRICES/WEIGHTS

			Maximum		Plated w	Plated weights (kg)				
	Pack Code	Minimum Mass (kg)*	Maximum indicative payload (kg)*	Gross Vehicle Weights (GVW) (kg)	Front axle	Rear axle	Towing weights (kg) Braked	Plated Gross Combination Weights (GCW) (kg)	Price (£) exc. VAT	On-the-road RR (£) exc. VAT
L1 EDITION PANEL VAN EURO 6D TEMP (6	5.2)									
2700 1.5 (100PS) Turbo D S/S	8C05 i1LW	1660	975	2635	1500	1500	1400	4035	23,975.00	24,888.33
2900 1.5 (100PS) Turbo D S/S	8C05 i1LZ	1660	1170	2830	1500	1800	1400	4230	24,475.00	25,388.33
3100 2.0 (120PS) Turbo D S/S	8C05 MKPW	1642	1458	3100	1500	1800	2500	5000	25,175.00	26,088.33
L1 DYNAMIC PANEL VAN EURO 6D TEMP	(6.2)									
2700 1.5 (100PS) Turbo D S/S	8D05 i1LW	1660	975	2635	1500	1500	1400	4035	25,065.00	25,978.33
2700 1.5 (120PS) Turbo D S/S	8D05 iNLW	1581	1079	2660	1500	1500	1800	4460	25,765.00	26,678.33
2900 1.5 (100PS) Turbo D S/S	8D05 i1LZ	1660	1170	2830	1500	1800	1400	4230	25,565.00	26,478.33
3100 2.0 (120PS) Turbo D S/S	8D05 MKPW	1642	1458	3100	1500	1800	2500	5000	26,265.00	27,178.33
L1 SPORTIVE PANEL VAN EURO 6D TEMP	(6.2)									
2700 1.5 (100PS) Turbo D S/S	8D05 i1LY	1660	975	2635	1500	1500	1400	4035	26,225.00	27,138.33
2700 1.5 (120PS) Turbo D S/S	8D05 iNLY	1581	1079	2660	1500	1500	1800	4460	26,925.00	27,838.33
3100 2.0 (120PS) Turbo D S/S	8D05 MKPY	1642	1458	3100	1500	1800	2500	5000	27,425.00	28,338.33
L1 GRIFFIN EDITION PANEL VAN EURO 60) TEMP (6.2)									
2700 1.5 (120PS) Turbo D S/S	8D05 iNLZ	1581	1079	2660	1500	1500	1800	4460	20,240.00	21,153.33
L1 ELITE PANEL VAN EURO 6D TEMP (6.2)										
3100 2.0 (120PS) Turbo D S/S	8E05 MKPW	1642	1458	3100	1500	1800	2500	5000	30,115.00	31,028.33
3100 2.0 (180PS) Turbo D S/S auto	8E05 MG8W	1682	1418	3100	1500	1800	2500	4900	33,615.00	34,528.33

S/S = Start/Stop.

Please note: On-the-road recommended retail prices (RRP) include number plates and delivery to Retailer of £583.33 exc. VAT (£700.00 inc. VAT), 12 months' Vehicle Excise Duty and new vehicle first registration fee of £55.00 (correct at time of publication). Excludes fuel and insurance. Gross plated weights (including axle weights) quoted on the vehicle plate are to UK plated weight specification and must never be exceeded. Unbraked towing weight 750kg – all models. *Minimum Mass for standard vehicles include coolant, oil and 90% full fuel tank. They will vary according to the vehicle specification (including trim, options and accessories) with a corresponding variation in payload.

RP

VIVARO PANEL VAN PRICES/WEIGHTS

					Plated weights (k					
	Pack Code	Minimum Mass (kg)*	Maximum indicative payload (kg)*	Gross Vehicle Weights (GVW) (kg)	Front axle	Rear axle	Towing weights (kg) Braked	Plated Gross Combination Weights (GCW) (kg)	Price (£) exc. VAT	On-the-road RR (£) exc. VAT
L2 EDITION PANEL VAN EURO 6D TEMP ((6.2)									
2900 1.5 (100PS) Turbo D S/S	8C05 i1L1	1770	1060	2830	1500	1800	1400	4230	24,875.00	25,788.33
3100 2.0 (120PS) Turbo D S/S	8C05 MKP1	1685	1415	3100	1500	1800	2500	5000	26,075.00	26,988.33
L2 DYNAMIC PANEL VAN EURO 6D TEMP	P (6.2)									
2900 1.5 (100PS) Turbo D S/S	8D05 i1L1	1770	1060	2830	1500	1800	1400	4230	25,965.00	26,878.33
3100 2.0 (120PS) Turbo D S/S	8D05 MKP1	1685	1415	3100	1500	1800	2500	5000	27,165.00	28,078.33
3100 2.0 (120PS) Turbo D S/S auto	8D05 MH81	1695	1405	3100	1500	1800	1800	4900	28,965.00	29,878.33
L2 SPORTIVE PANEL VAN EURO 6D TEM	P (6.2)									
2900 1.5 (100PS) Turbo D S/S	8D05 i1LX	1770	1060	2830	1500	1800	1400	4230	27,125.00	28,038.33
3100 2.0 (120PS) Turbo D S/S	8D05 MKPX	1685	1415	3100	1500	1800	2500	5000	28,325.00	29,238.33
3100 2.0 (120PS) Turbo D S/S auto	8D05 MH8X	1695	1405	3100	1500	1800	1800	4900	30,125.00	31,038.33
3100 2.0 (150PS) Turbo D S/S	8D05 MLPX	1685	1415	3100	1500	1800	2500	5000	29,425.00	30,338.33
L2 GRIFFIN EDITION PANEL VAN EURO 6	5D TEMP (6.2)									
3100 2.0 (120PS) Turbo D S/S	8D05 MKPZ	1685	1415	3100	1500	1800	2500	5000	21,290.00	22,203.33
L2 ELITE PANEL VAN EURO 6D TEMP (6.2	2)									
3100 2.0 (120PS) Turbo D S/S	8E05 MKP1	1685	1415	3100	1500	1800	2500	5000	31,015.00	31,928.33
3100 2.0 (150PS) Turbo D S/S	8E05 MLP1	1685	1415	3100	1500	1800	2500	5000	32,115.00	33,028.33
3100 2.0 (180PS) Turbo D S/S auto	8E05 MG81	1650	1450	3100	1500	1800	2000	4900	34,515.00	35,428.33
	· · ·									

S/S = Start/Stop.

Please note: On-the-road recommended retail prices (RRP) include number plates and delivery to Retailer of £583.33 exc. VAT (£700.00 inc. VAT), 12 months' Vehicle Excise Duty and new vehicle first registration fee of £55.00 (correct at time of publication). Excludes fuel and insurance. Gross plated weights (including axle weights) quoted on the vehicle plate are to UK plated weight specification and must never be exceeded. Unbraked towing weight 750kg – all models. *Minimum Mass for standard vehicles include coolant, oil and 90% full fuel tank. They will vary according to the vehicle specification (including trim, options and accessories) with a corresponding variation in payload.

RRP -

VIVARO DOUBLECAB PRICES/WEIGHTS

					Plated w	eights (kg)				
	Pack Code	Minimum Mass (kg)*	Maximum indicative payload (kg)*	Gross Vehicle Weights (GVW) (kg)	Front axle	Rear axle	Towing weights (kg) Braked	Plated Gross Combination Weights (GCW) (kg)	Price (£) exc. VAT	On-the-road RR (£) exc. VAT
L1 EDITION DOUBLECAB EURO 6D TEMP	(6.2)									
3100 2.0 (120PS) Turbo D S/S	8CF5 MKPW	1752	1308	3060	1500	1800	2500	5000	27,705.00	28,618.33
L2 EDITION DOUBLECAB EURO 6D TEMP	(6.2)									
3100 2.0 (120PS) Turbo D S/S	8CF5 MKP1	1770	1170	2940	1500	1800	2500	5000	28,605.00	29,518.33
L2 SPORTIVE DOUBLECAB EURO 6D TEM	1P (6.2)									
3100 2.0 (120PS) Turbo D S/S	8DC5 MKPX	1770	1170	2940	1500	1800	2500	5000	30,325.00	31,238.33
3100 2.0 (120PS) Turbo D S/S auto	8DC5 MH8X	1805	1215	3020	1500	1800	1800	4820	32,125.00	33,038.33
L2 ELITE DOUBLECAB EURO 6D TEMP (6.	.2)									
3100 2.0 (120PS) Turbo D S/S	8EC5 MKP1	1770	1170	2940	1500	1800	2500	5000	33,015.00	33,928.33
3100 2.0 (150PS) Turbo D S/S	8EC5 MLP1	1695	1245	2940	1500	1800	2500	5000	34,115.00	35,028.33
3100 2.0 (180PS) Turbo D S/S auto	8EC5 MG81	1741	1259	3000	1500	1800	2000	4900	36,515.00	37,428.33
	I									

S/S = Start/Stop.

Please note: On-the-road recommended retail prices (RRP) include number plates and delivery to Retailer of £583.33 exc. VAT (£700.00 inc. VAT), 12 months' Vehicle Excise Duty and new vehicle first registration fee of £55.00 (correct at time of publication). Excludes fuel and insurance. Gross plated weights (including axle weights) quoted on the vehicle plate are to UK plated weight specification and must never be exceeded. Unbraked towing weight 750kg – all models. *Minimum Mass for standard vehicles include coolant, oil and 90% full fuel tank. They will vary according to the vehicle specification (including trim, options and accessories) with a corresponding variation in payload.

VIVARO FUEL ECONOMY/EMISSIONS

	NEDC mpg		WLTP Fuel econom	y mpg (litres/100km) ^{##}		
	(litres/100km) [#]		Combined	Combined	CO ₂ (g/km)##
	Combined	CO₂ (g/km) [#]	Low	High	High	Low
L1 EDITION PANEL VAN EURO 6D TEMP (6.2)						
2700 1.5 (100PS) Turbo D S/S	57.6 (4.9)	130	38.1 (7.4)	44.8 (6.3)	194	165
2900 1.5 (100PS) Turbo D S/S	56.5 (5.0)	131	38.1 (7.4)	44.8 (6.3)	194	165
3100 2.0 (120PS) Turbo D S/S	52.3 (5.4)	142	35.3 (8.0)	40.3 (7.0)	211	183
L1 DYNAMIC PANEL VAN EURO 6D TEMP (6.2)						
2700 1.5 (100PS) Turbo D S/S	57.6 (4.9)	130	38.1 (7.4)	44.8 (6.3)	194	165
2700 1.5 (120PS) Turbo D S/S	60.1 (4.7)	125	36.5 (7.7)	39.9 (7.1)	177	159
2900 1.5 (100PS) Turbo D S/S	56.5 (5.0)	131	38.1 (7.4)	44.8 (6.3)	194	165
3100 2.0 (120PS) Turbo D S/S	52.3 (5.4)	142	35.3 (8.0)	40.3 (7.0)	211	183
L1 SPORTIVE PANEL VAN EURO 6D TEMP (6.2)						
2700 1.5 (100PS) Turbo D S/S	57.6 (4.9)	130	38.1 (7.4)	44.8 (6.3)	194	165
2700 1.5 (120PS) Turbo D S/S	60.1 (4.7)	125	36.5 (7.7)	39.9 (7.1)	177	159
3100 2.0 (120PS) Turbo D S/S	52.3 (5.4)	142	35.3 (8.0)	40.3 (7.0)	211	183
L1 GRIFFIN EDITION PANEL VAN EURO 6D TEMP	(6.2)					
2700 1.5 (120PS) Turbo D S/S	60.1 (4.7)	125	36.5 (7.7)	39.9 (7.1)	177	159
L1 ELITE PANEL VAN EURO 6D TEMP (6.2)						
3100 2.0 (120PS) Turbo D S/S	52.3 (5.4)	142	35.3 (8.0)	40.3 (7.0)	211	183
3100 2.0 (180PS) Turbo D S/S auto	51.3 (5.5)	145	35.3 (8.0)	40.9 (6.9)	209	183

S/S = Start/Stop.

For fuel economy and CO₂ two sets of data are provided. All engines are validated to emissions standard Euro 6D Temp (6.2) which uses the newer WLTP cycle. This cycle is intended to be a closer representation to economy achieved in the real world and is included for this transparency. NEDC figures are not from the older cycle but in fact are a derived back-correlation calculation from the WLTP test data. Some systems and protocols such as the 2020 CO₂ target will use this figure, and hence it is included for this, and also to enable comparison to outgoing models.

[#]Fuel consumption and CO₂ emission data are determined using the Worldwide harmonised Light vehicles Test Procedure (WLTP), and the relevant values are translated back to allow the comparability into NEDC, according to regulations R (EC) No. 715/2007, R (EU) No. 2017/1153 and R (EU) No. 2017/1151. The values do not take into account in particular use and driving conditions, equipment or options and may vary depending on the format of tyres. For more information on official fuel consumption and CO₂ emission values, please read the guidelines at http://vanfueldata.dft.gov.uk/

^{##}Fuel consumption and CO₂ emission data are determined according to the WLTP test cycle. Full data relating to WLTP test cycles can be found at: www.vauxhall.co.uk/wltp

VIVARO FUEL ECONOMY/EMISSIONS

	NEDC mpg		WLTP Fuel econom	y mpg (litres/100km) ^{##}		
	(litres/100km)#		Combined	Combined	CO ₂ (g/km)##
	Combined	CO₂ (g/km) [#]	Low	High	High	Low
L2 EDITION PANEL VAN EURO 6D TEMP (6.2)			-			
2900 1.5 (100PS) Turbo D S/S	55.3 (5.1)	135	38.1 (7.4)	44.8 (6.3)	194	165
3100 2.0 (120PS) Turbo D S/S	50.4 (5.6)	148	35.3 (8.0)	40.3 (7.0)	211	183
L2 DYNAMIC PANEL VAN EURO 6D TEMP (6.2)	·		·			
2900 1.5 (100PS) Turbo D S/S	55.3 (5.1)	135	38.1 (7.4)	44.8 (6.3)	194	165
3100 2.0 (120PS) Turbo D S/S	50.4 (5.6)	148	35.3 (8.0)	40.3 (7.0)	211	183
3100 2.0 (120PS) Turbo D S/S auto	51.4 (5.5)	144	35.2 (8.0)	39.8 (7.1)	210	186
L2 SPORTIVE PANEL VAN EURO 6D TEMP (6.2)			·			
2900 1.5 (100PS) Turbo D S/S	55.3 (5.1)	135	38.1 (7.4)	44.8 (6.3)	194	165
3100 2.0 (120PS) Turbo D S/S	50.4 (5.6)	148	35.3 (8.0)	40.3 (7.0)	211	183
3100 2.0 (120PS) Turbo D S/S auto	51.3 (5.5)	146	35.2 (8.0)	39.8 (7.1)	210	186
3100 2.0 (150PS) Turbo D S/S	50.4 (5.6)	147	36.2 (7.8)	41.5 (6.8)	206	180
L2 GRIFFIN EDITION PANEL VAN EURO 6D TEMP	(6.2)		•			
3100 2.0 (120PS) Turbo D S/S	50.4 (5.6)	148	35.3 (8.0)	40.3 (7.0)	211	183
L2 ELITE PANEL VAN EURO 6D TEMP (6.2)			·			
3100 2.0 (120PS) Turbo D S/S	50.4 (5.6)	148	35.3 (8.0)	40.3 (7.0)	211	183
3100 2.0 (150PS) Turbo D S/S	50.4 (5.6)	147	36.2 (7.8)	41.5 (6.8)	206	180
3100 2.0 (180PS) Turbo D S/S auto	50.4 (5.6)	147	35.3 (8.0)	40.9 (6.9)	209	183

S/S = Start/Stop.

For fuel economy and CO₂ two sets of data are provided. All engines are validated to emissions standard Euro 6D Temp (6.2) which uses the newer WLTP cycle. This cycle is intended to be a closer representation to economy achieved in the real world and is included for this transparency. NEDC figures are not from the older cycle but in fact are a derived back-correlation calculation from the WLTP test data. Some systems and protocols such as the 2020 CO₂ target will use this figure, and hence it is included for this, and also to enable comparison to outgoing models.

[#]Fuel consumption and CO₂ emission data are determined using the Worldwide harmonised Light vehicles Test Procedure (WLTP), and the relevant values are translated back to allow the comparability into NEDC, according to regulations R (EC) No. 715/2007, R (EU) No. 2017/1153 and R (EU) No. 2017/1151. The values do not take into account in particular use and driving conditions, equipment or options and may vary depending on the format of tyres. For more information on official fuel consumption and CO₂ emission values, please read the guidelines at http://vanfueldata.dft.gov.uk/

^{##}Fuel consumption and CO₂ emission data are determined according to the WLTP test cycle. Full data relating to WLTP test cycles can be found at: www.vauxhall.co.uk/wltp

VIVARO FUEL ECONOMY/EMISSIONS

	NEDC mpg		WLTP Fuel econom	y mpg (litres/100km) ^{##}		
	(litres/100km) [#]		Combined	Combined	CO ₂ (g/km)##
	Combined	CO₂ (g/km) [#]	Low	High	High	Low
L1 EDITION DOUBLECAB EURO 6D TEMP (6.2)						
3100 2.0 (120PS) Turbo D S/S	52.3 (5.4)	142	35.3 (8.0)	40.3 (7.0)	211	183
L2 EDITION DOUBLECAB EURO 6D TEMP (6.2)			·			
3100 2.0 (120PS) Turbo D S/S	50.4 (5.6)	148	35.3 (8.0)	40.3 (7.0)	211	183
L2 SPORTIVE DOUBLECAB EURO 6D TEMP (6.2)						
3100 2.0 (120PS) Turbo D S/S	50.4 (5.6)	148	35.3 (8.0)	40.3 (7.0)	211	183
3100 2.0 (120PS) Turbo D S/S auto	49.5 (5.7)	149	35.2 (8.0)	39.8 (7.1)	210	186
L2 ELITE DOUBLECAB EURO 6D TEMP (6.2)						
3100 2.0 (120PS) Turbo D S/S	50.4 (5.6)	148	35.3 (8.0)	40.3 (7.0)	211	183
3100 2.0 (150PS) Turbo D S/S	52.3 (5.4)	143	36.2 (7.8)	41.5 (6.8)	206	180
3100 2.0 (180PS) Turbo D S/S auto	49.5 (5.7)	149	35.3 (8.0)	40.9 (6.9)	209	183

S/S = Start/Stop.

For fuel economy and CO₂ two sets of data are provided. All engines are validated to emissions standard Euro 6D Temp (6.2) which uses the newer WLTP cycle. This cycle is intended to be a closer representation to economy achieved in the real world and is included for this transparency. NEDC figures are not from the older cycle but in fact are a derived back-correlation calculation from the WLTP test data. Some systems and protocols such as the 2020 CO₂ target will use this figure, and hence it is included for this, and also to enable comparison to outgoing models.

[#]Fuel consumption and CO₂ emission data are determined using the Worldwide harmonised Light vehicles Test Procedure (WLTP), and the relevant values are translated back to allow the comparability into NEDC, according to regulations R (EC) No. 715/2007, R (EU) No. 2017/1153 and R (EU) No. 2017/1151. The values do not take into account in particular use and driving conditions, equipment or options and may vary depending on the format of tyres. For more information on official fuel consumption and CO₂ emission values, please read the guidelines at http://vanfueldata.dft.gov.uk/

^{##}Fuel consumption and CO₂ emission data are determined according to the WLTP test cycle. Full data relating to WLTP test cycles can be found at: www.vauxhall.co.uk/wltp

SAFETY

Driver Safety Pack

- Semi-adaptive cruise control
- Forward collision alert with Automatic emergency braking and pedestrian detection
- 3.5-inch colour information display
- Head-up display (Elite models only)
- If ordered on Dynamic and Sportive models in combination with Multimedia Navi Pro, will also inclue

Airbag

Driver and front passengers' airbag:

• Front passengers' airbag with deactivation switch

Driver and front passengers' curtain and side-impact airbags, front passenger's airbag with deactivat
 Standard on Doublecab models.

Stability

Electronic Stability Programme-plus (ESP-plus) with traction control – Works in conjunction with the v braking and engine systems to keep the vehicle stable in many different situations. ESP monitors a var determine when the vehicle starts to lose traction, it can then immediately respond by varying the brai to three wheels and adjust the engine output to help correct the loss of traction and improve stability.

Tyre pressure

• Tyre pressure monitoring system

Braking

Four-channel Anti-lock Braking System (ABS) – Prevents the vehicle's wheels from locking up under he momentarily reducing brake pressure at the appropriate wheel, ensuring that you can maintain control

Emergency brake assist – When emergency braking is detected the vehicle Automatically applies the braking assistance.

Electronic brakeforce distribution – Automatically apportions the optimum braking force to each whee Hill start assist – Briefly maintains rear brake pressure to stop the vehicle rolling back on an incline.

 \bullet = Standard equipment. \bigcirc = Optional at extra cost.

	Option code	Edition	Dynamic	Sportive	Griffin Edition	Elite	Vivaro-e Dynamic	Vivaro-e Elite	Price (£) exc. VAT	Price (£ inc. VA
ude head-up display.	B26		Ο	0			0		990.00	1,188.00
		•	•	•	•	•	•	•		
ation switch	AYO	0	0	0		0	0	0	150.00	180.00
e vehicle's electronic ariety of inputs to rake pressure between up y.		•	•	•	•	•	•	•		
	OLO	0	0	0		0	0	0	50.00	60.00
heavy braking by ol of the steering. e maximum possible eel.		•					•			



FEATURES/OPTIONS

SAFETY CONTINUED

Bulkhead

• Full-height steel bulkhead without window – Standard on Panel Van.

• Full-height ABS plastic bulkhead with window – Doublecab only.

• Folding bulkhead with integrated steel-framed mesh – Doublecab only.

• Full-height steel bulkhead with window – Panel Van.

FlexCargo load-through bulkhead – Panel Van only

• Dual front passengers' seat • Load-through bulkhead

SECURITY

Features

• Electronic engine deadlock immobiliser • Steering column lock • Lockable fuel filler cap • Anti-theft

Remote control door locking (features depending on body type)

Remote control door locking
 • Two keys with integral remote
 • Door deadlocks
 • Selective door locki

Security alarm system

• System monitors doors, tailgate, bonnet and the passenger compartment

Keyless open and start

• Keyless open and start

	Option code	Edition	Dynamic	Sportive	Griffin Edition	Elite	Vivaro-e Dynamic	Vivaro-e Elite	Price (£) exc. VAT	Price (£ inc. VA
		•	•				•			
								•		
	AX9	0	0	0		0	0	0	150.00	180.00
	ATM	0	0	•	•	•	0	•	425.00	510.00
	1	1		1	1	1	1	1		
t spare wheel cradle		•		•	•	•	•	•		
king		•	•	•	•	•	•	•		
	PS6	0		•	•	•	•	•	170.00	204.00
	ATH		0	0		0	0	0	200.00	240.00



DRIVER ASSISTANCE

Visibility Pack

• Laminated acoustic windscreen • Rain-sensitive windscreen wipers • Automatic lighting control

Driver Assistance Pack

- Lane departure warning Speed sign recognition with intelligent speed adaptation
- High beam assist Driver drowsiness system White text Instrument panel

Multi-function trip computer

- Trip odometer Vehicle range based on remaining fuel Average speed Average fuel economy
- Instantaneous fuel economy Driving time

Parking assistance

- Rear parking distance sensors
- Front and rear parking distance sensors Side blind spot alert Front fog lights Electrically folding
- Panoramic rear-view camera On Edition models, requires rear parking distance sensors (UD7) and Multimedia audio unit (i05)

Cruise control, speed limiter

Instrumentation

- Speedometer Rev counter Fuel gauge with low fuel warning light Fuel economy gauge
- Coolant temperature warning light

3.5-inch digital instrument cluster

Electronic parking brake

7.4kW single-phase on-board charger with 6m mode-3 7kW cable (added at POE)

11kW three-phase on-board charger with mode-3 22kW cable (added at POE)

	Option code	Edition	Dynamic	Sportive	Griffin Edition	Elite	Vivaro-e Dynamic	Vivaro-e Elite	Price (£) exc. VAT	Price (£) inc. VAT
	Y74	0	•	•	•	•	•	•	200.00	240.00
	E9A		0	0		•	0	•	320.00	384.00
		•	•	•	•	•	•	•		
	UD7	0	•	•	•		•		200.00	240.00
g door mirrors	UD5	0	0	0			0	•	400.00	480.00
	UL3	0	0	0		•	0	•	700.00	840.00
		•	•	•	•	•				
							•	•		
							•			
							•			
	K29						0	0	300.00	360.00



DRIVER ASSISTANCE CONTINUED

IntelliGrip Pack

For those drivers who regularly take their vehicle off-road, this pack helps the driver cope with whate encounter. IntelliGrip traction control is designed to increase grip in difficult conditions without the a a conventional four-wheel drive system.

It's an innovative grip control system that provides improved traction on certain terrain and condition combination of optimised torque distribution and limited wheel spin, managed through the electroni

IntelliGrip: A choice of five selectable modes to suit the driving conditions: ESP on, ESP off, snow, m
 Only available when 17-inch wheels are specified for Edition/Dynamic/Sportive models.

Worksite Pack

• Underride protection • Increased ground clearance (+25mm)

- Not available on 2700 models or 1.5 (120PS) Turbo D models


COMFORT

Features

- Reach and rake-adjustable steering wheel Facia-mounted gear lever Floor-mounted handbrake le
- Inertia-reel lap and diagonal seatbelts
 Height-adjustable outer front seatbelts
 Cab headliner Execution models

ons through a nic stability programme. mud, sand		Option code	Edition	Dynamic	Sportive	Griffin Edition	Elite	Vivaro-e Dynamic	Vivaro-e Elite	Price (£) exc. VAT	Price (£ inc. VA
HMG 0 0 0 0 375.00 450.00	additional weight of ons through a nic stability programme.	H4H	Ο	Ο	Ο		Ο	Ο	Ο	660.00	792.00
		HMG	0	0	0					375.00	450.00

lever xcludes Doublecab		•	•	•	•	•	•	•		
----------------------------	--	---	---	---	---	---	---	---	--	--



SEATING

Driver's seat

• Height • Reach • Backrest recline • Lumbar adjustment • Driver's seat armrest • Padded head restrai

Dual front passengers' seat with underseat storage

• Fixed position bench seat and backrest • Height-adjustable padded head restraints

Single front passenger's seat

• Reach • Backrest recline • Padded head restraint • Folding backrest • Passenger's seat armrest

Seat trim

• Curitiba Tritone Grey cloth inert with Carla black vinyl side bolsters – Panel Van.

• Curitiba Tritone Grey cloth – Doublecab.

REAR SEATING – DOUBLECAB

Doublecab second-row seating

- Three-individually contoured rear seats Not equipped with ISOFIX child seat mountings.
- Inertia-reel lap and diagonal seatbelts Folding seat/upper mesh bulkhead Padded head restraints
- Three-individually contoured rear seats Not equipped with ISOFIX child seat mountings.
- Inertia-reel lap and diagonal seatbelts Underseat storage 12-volt accessory socket Padded head restraints

*Special build only, please consult your Retailer for details.

• = Standard equipment. N/C = No-cost option.

	Option code	Edition	Dynamic	Sportive	Griffin Edition	Elite	Vivaro-e Dynamic	Vivaro-e Elite	Price (£) exc. VAT	Price (£ inc. VA
aint		•				•	•	•		
		•	•		•	•	•	•		
	AQR		N/C*			N/C	N/C*	N/C	No-cost	t option
		•	•		•	•	•	•		
		•				•		•		
					1		1			
		•								
ts										
ad restraints										



CABIN STORAGE

Facia storage

- Upper glovebox Open lower glovebox with 12v socket and aux-in facility Lower shelf A4 storage com
- Open storage compartments in facia Two drinks holders on top of facia Storage pocket in front of

Front door pockets

Three separate compartments in each door

INFOTAINMENT

Radio BT

Onboard features:

- AM/FM stereo radio DAB Digital radio RDS with Traffic Programme 20 watts per channel outpu
- Four speakers (eight on Doublecab models)

Media connections:

USB connection with iPod control
 Bluetooth[®] A2DP audio streaming (Advanced Audio Distribution)

Mobile phone portal:

• Bluetooth[®] connectivity • Handsfree calls via steering wheel controls • Vehicle microphone

Multimedia

Onboard features:

- •7-inch colour touchscreen AM/FM stereo radio with 25 Station presets DAB Digital radio RDS w
- 20 watts per channel output Four speakers (eight on Doublecab models)

Media connections:

• USB connection with iPod control • Bluetooth® A2DP audio streaming (Advanced Audio Distribution

Mobile phone portal:

- Bluetooth[®] connectivity Handsfree calls via steering wheel controls Vehicle microphone
- Phone book access Contacts/last calls/missed calls etc. are mirrored on the display and are easily nav touchscreen (features dependent on mobile phone)
- Bluetooth[®] connectivity Handsfree calls via steering wheel controls Vehicle microphone

Smartphone interface:

- Apple CarPlay
- Android Auto[™] Smartphone projection that allows operations via voice command, touchscreen and apps and music playback.

	Option code	Edition	Dynamic	Sportive	Griffin Edition	Elite	Vivaro-e Dynamic	Vivaro-e Elite	Price (£) exc. VAT	Price (£) inc. VAT
mpartment on top of facia of gear lever		•	•	•	•	•	•	•		
		•	•	•	•	•	•	•		
		1	1			1		1		
out on Profile)										
with Traffic Programme on Profile) avigated using the	iO5	Ο							400.00	480.00



INFOTAINMENT CONTINUED

Multimedia Navi Pro

Onboard features:

- •7-inch colour touchscreen AM/FM stereo radio with 15 Station presets DAB Digital radio RDS wi
- 20 watts per channel output Four speakers (eight on Doublecab models)

Navigation features:

- Satellite navigation system 3D street level mapping European coverage Structured or one-box
- Points-of-interest search Eco routing Map updates via USB

Wi-fi enabled connected navigation features:

- Three years subscription to TomTom Live* On-line navigation services provided by TomTom® include
- TomTom[®] live traffic updates Local weather information Nearby fuel station display
- Local address search and contact info for points of interest

Media connections:

USB connection with iPod control
 Bluetooth[®] A2DP audio streaming (Advanced Audio Distribution)

Mobile phone portal:

- Bluetooth[®] connectivity Handsfree calls via steering wheel controls Vehicle microphone
- Phone book access Contacts/last calls/missed calls etc. are mirrored on the display and are easily n touchscreen (features dependent on mobile phone).

Smartphone interface:

- Apple CarPlay
- Android Auto[™] Smartphone projection that allows operations via voice command, touchscreen and apps and music playback.

Vivaro-e shortcut key:

Provides dedicated shortcut key for LEV-specific pages:

- Energy flow visualization Energy stats visualization Deferred charging options Thermal pre-cond
- Battery/range check

Additional features

• Steering column mounted audio controls • Flexible roof-mounted aerial

*Additional terms and conditions apply to connected services, including customer acceptance of location sharing prior to activation.

• = Standard equipment. O = Optional at extra cost.

	Option code	Edition	Dynamic	Sportive	Griffin Edition	Elite	Vivaro-e Dynamic	Vivaro-e Elite	Price (£) exc. VAT	Price (£) inc. VAT
with Traffic Programme										
destination entry										
de:										
on Profile)	iO6		0	0		•	0	•	250.00	300.00
navigated using the										
nd buttons to control										
nditioning										
		•	•	•	•	•	•	•		



INFOTAINMENT CONTINUED

Vauxhall Connect

e-Call and b-Call:

Help when you need it, 24/7, 365 days a year, that's what you get with new Vauxhall Connect. In an emeryou'll be put in touch with a trained advisor, with just the touch of a button.

Live navigation and more:

You can also access live navigation services, receive regular vehicle diagnostic info plus there's a host features available through the MyVauxhall app.**

Peace of mind:

- Emergency call, breakdown call and regular vehicle status and information
- Convenience: remote functions (e.g. lock/unlock the door)
- Our additional services for Vivaro-e: trip planning, remote settings or public charging solutions we

Smart driving:

• Enjoy a relaxed ride thanks to live navigation** and trip management

**Services may require a subscription/fee and are subject to mobile network coverage and availability. Live navigation services are included for 3 years and thereafter are subject to an additional subscription fee.

	Option code	Edition	Dynamic	Sportive	Griffin Edition	Elite	Vivaro-e Dynamic	Vivaro-e Elite	Price (£) exc. VAT	Price (£ inc. VA
nergency or breakdown,										
t of remote convenience		•	•	•	•	•	•	•		
e keep you going!										



HEATING AND VENTILATION

Air conditioning

• Air recirculation facility • Pollen filter • Illuminated controls • Chilled glovebox facility

Electronic climate control

- LCD temperature display Automatic air direction and fan speed with manual override
- Illuminated controls Pollen filter Chilled glovebox facility

LOAD ACCESS

Side access – Panel Van only

Nearside and offside side-access door:
Nearside sliding side-access door
Offside sliding side-access door
Unglazed

Nearside and offside access

Nearside and offside side-access door with fixed windows - Standard on Doublecab:
Fixed window to nearside side-access door
Fixed window to offside side-access door

Nearside and offside side-access door with sliding windows - Doublecab only:
Sliding window to nearside side-access door
Sliding window to offside side-access door

Handsfree electrically operated sliding side-access doors – Panel Van only.

Keyless open and start
 Auto anti-dazzle rear-view mirror

Rear access

Rear solid doors:Twin rear doors • 90°/180° opening

Rear glazed doors:

• Glazed rear doors • 90°/180° opening • Heated rear windows with wash/wipe facility

Tailgate:

• Glazed tailgate • Heated rear windows with wash/wipe facility

• = Standard equipment. O = Optional at extra cost.

Option code	Edition	Dynamic	Sportive	Griffin Edition	Elite	Vivaro-e Dynamic	Vivaro-e Elite	Price (£) exc. VAT	Price (£ inc. VA
C60	0	•	•	•	•	•	•	800.00	960.00
CJ2		0	0		0	0	0	500.00	600.00

	•	•	•	•	•	•	•		
8P9	0	0	0		0	0	0	100.00	120.00
5B0	0							650.00	780.00
DFO		0	0		0	0	0	1,125.00	1,350.00
	•	•	•	•	•	•	•		
J1X	0	0	0		0	0	0	200.00	240.00
J1U	0	0	0		0	0	0	200.00	240.00

LOAD RESTRAINT

Load anchorage

• Fixed floor-mounted load restraint lashing eyes – Six on L1 and 8 on L2 models.

Load lining

- 9mm untreated wooden load floor Panel Van only. Not available when tailgate option(s) are specifie
- 6mm untreated wooden load side and wheel arch lining Panel Van only. Not available when tailgate Includes 9mm wooden load floor (CRJ).
- 9mm coated anti-slip wooden load floor with aluminium rails Standard on Edition Doublecab mode
- 6mm coated wooden load side and wheel arch lining Not available on Edition Doublecab models. Includes 9mm coated wooden load floor (CR1).

EXTERIOR LIGHTING

Standard lighting

- Lights-on audible warning Reversing lights Hazard warning lights Rear fog lights High-level br
- Side-repeat indicators Daytime running lights LED on Sportive/Elite models.

Front fog lights

EXTERIOR CONVENIENCE/STYLING

Appearance Pack

- Body-colour front bumper
 Body-colour rear bumper (L1 models only)
 Body-colour rear corner bublack centre section (L2)
 Body-colour mirror housings and door handles
 Body-colour side-protection
- Chrome-effect front grille LED daytime running lights

Windows

• Electrically operated front windows with one-touch up/down facility

Door mirrors

• Foldable electrically adjustable/heated door mirrors

• = Standard equipment. O = Optional at extra cost.

	Option code	Editio	Dynar	Sport	Griffir Editio	Elite	Vivaro Dynar	Vivaro Elite	Price (£) exc. VAT	Price (£ inc. VA
		•	•	•	•	•	•	•		
ed.	CRJ	0	0	0		0	0	0	180.00	216.00
e option(s) are specified.	ERK	0	0	0		0	0	0	480.00	576.00
els.	CR1	0	0	0		0	0	0	225.00	270.00
	ERO	0	0	0		0	0	0	625.00	750.00
		1	1	1	1	1	1	1	1	
orake light		•	•	•	•	•	•	•		
							•	•		
umper with ection mouldings				•	•	•		•		
		•	•	•	•	•	•	•		
		•	•	•	•	•	•	•		
	1	I	I	I	<u>I</u>	I	1	l	1	

mic

no

tive

5

o-e o-e



NEW VIVARO-E FEATURES

TRANSMISSION

Single-speed electronic drive selector

All-electric single speed drive means there is no need for multiple gears. Instead the e-toggle enables t

- Park
- Reverse
- Neutral
- Drive
- Braking for increased regenerative braking

Drive mode selector

The driver can determine the driving style through selecting one of the following modes:

- Power (136PS) increased performance for use when transporting heavier loads
- Normal (107PS) optimised performance for normal daily use
- Eco (80PS) tailored to provide the lowest energy consumption

BRAKING

Energy recuperation

The regenerative braking system works when the van is in motion, energy created by the resistance of the driver can also engage braking mode through the drive selector to increase the level of energy recu

Single foot driving experience

The system not only utilises the energy when the brakes are being used, but also engages when the vel Automatically engage when the throttle pedal is released.

	Vivaro-e Dynamic	Vivaro-e Elite
the driver to select from the following:	•	•
	•	•

the brakes against the drivetrain is converted into DC voltage to partially recharge the battery. superation.	•	
hicle is coasting, recovering more energy and enabling single foot driving as the brakes		



MECHANICA	L		Option code	Edition	Dynamic	Sportive	Griffin Edition	Elite	Vivaro-e Dynamic	Vivaro-e Elite	Price (£) exc. VAT	Price (£) inc. VAT
Transmission												
Six-speed manual gearbox:Front-wheel driveTransver	se engine/gearbox											
Eight-speed Automatic trans • Front-wheel drive • Transver												
Replacing the traditional lever both elegant and intuitive.	, the Automatic transmission selection	n-mode dial/drive wheel is an innovation solution that is										
By simply twisting the dial, th	e following modes can be selected:											
 Park, for when the vehicle is Drive, for Automatic forward Neutral, for when the vehicle Reverse, for Automatic back 	is stationary, wheels are free											
offering drivers an extra levelTo go up a gear, the driver m	of control that is highly ergonomic ar ust pull the right lever towards thems r must pull the left lever towards then											
Steering												
 Hydraulic power-assisted rad 	ck and pinion system • Energy absork	oing steering column										
Turning circles	Kerb-to-kerb											
L1/L2	12.4m (40.7ft.)											
Brakes												
Front ventilated disc brakes:304mm x 28mm				•		•	•	•				
Rear disc brakes: • 290mm x 12mm												
Fuel tank				1						1		

• = Standard equipment. \blacktriangle = See price page for details.



EFFECTIVE 25 MAY 2021 VIVARO MODEL YEAR 2021D

FEATURES/OPTIONS

MECHANICAL CONTINUED

AdBlue[®] tank

• 22.5 litres (4.95 gallons) capacity

CANbus interface




Tow bar

- Heavy duty removable towing hook with tool (ball and hook)
- Not available on Vivaro-e please refer to Accessories page for details of Retailer-



Tow bar

- Removable monoblock towing ball with tool (ball)
- Not available on Vivaro-e please refer to Accessories page for details of Retailer-



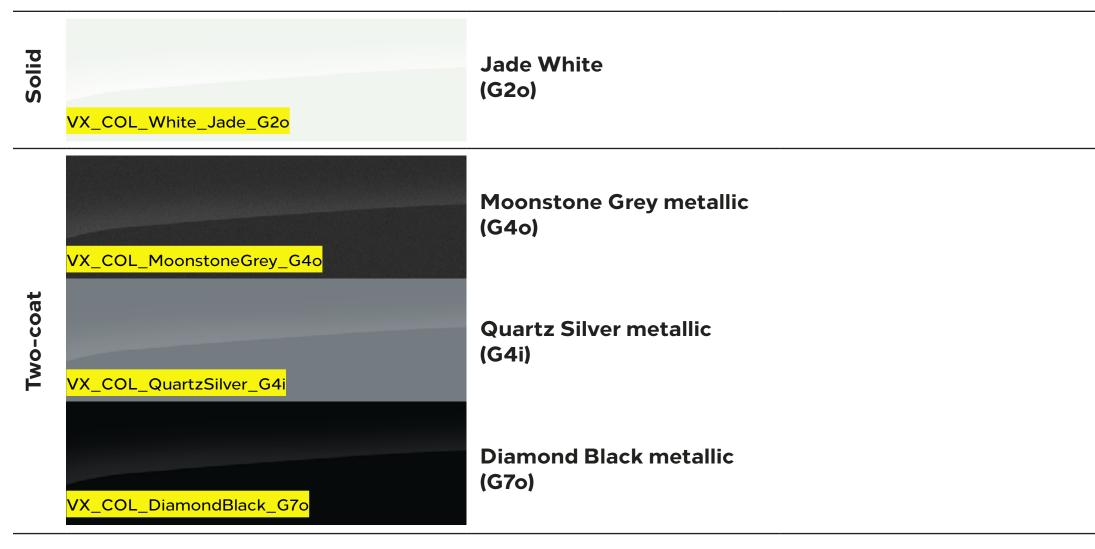
Tow bar

- Removable monoblock towing ball without tool
- Not available on Vivaro-e please refer to Accessories page for details of Retailer-

	Option code	Edition	Dynamic	Sportive	Griffin Edition	Elite	Vivaro-e Dynamic	Vivaro-e Elite	Price (£) exc. VAT	Price (£ inc. VA
		•	•	•	•	•				
	WRF	0	0	0		0			90.00	108.00
r-fit Tow bars.	8PI	Ο	Ο	Ο		0			400.00	480.00
r-fit Tow bars.	V76	0	Ο	Ο		0			300.00	360.00
r-fit Tow bars.	VQ9	Ο	0	Ο		0			400.00	480.00



EXTERIOR COLOURS



The colours reproduced may vary slightly from the actual paint colour. As a result they should be used as a guide only. Your Vauxhall Retailer has a comprehensive display of our paint samples.

• = Standard equipment. \bigcirc = Optional at extra cost. N/C = No-cost option.

Edition	Dynamic	Sportive	Griffin Edition	Elite	Vivaro-e Dynamic	Vivaro-e Elite	Price (£) exc. VAT	Price (£) inc. VAT
•	•	•	•	•	•	•		
Ο	Ο	N/C	N/C	N/C	0	N/C	500.00	600.00



SPECIAL COLOURS



Additional lead-time for special paint will be confirmed at order placement (event 25). Consult Retailer for details. The colours reproduced may vary slightly from the actual paint colour. As a result they should be used as a guide only. Your Vauxhall Retailer has a comprehensive display of our paint samples.

		Edition	Dynamic	Sportive	Griffin Edition	Elite	Vivaro-e Dynamic	Vivaro-e Elite	Price (£) exc. VAT	Price (£) inc. VAT
A	Golden Yellow (GRU/RAL 1004)									
	Flaming Red (GEO)									
	Beige Tropic (GCL/RAL 1015)	0	0				0		800.00	960.00
	Sky Blue Centrica (GRV)	0							800.00	900.00
	Squid Ink Grey (23U)									



WHEELS AND TYRES

Full-size spare wheel

All-season tyres

• 215/65 R 17 – Only available when 17-inch wheels and IntelliGrip Pack (H4H) is specified.

Tyre inflation kit in lieu of spare wheel

16-inch steel wheels with centre cap




• 215/65 R 16 tyres



16-inch steel wheels with full-diameter wheel trims

• 215/65 R 16 tyres



17-inch silver alloy wheels

• 215/60 R 17 tyres

• Locking wheel bolts

Option code	Edition	Dynamic	Sportive	Griffin Edition	Elite	Vivaro-e Dynamic	Vivaro-e Elite	Price (£) exc. VAT	Price (£ inc. VA
						•	•		
Q40	0	0	0		0			200.00	240.00
KTi	N/C	N/C	N/C	N/C	N/C	N/C	N/C	No-cos	t option
	•	•				•			
QP9		N/C	•			N/C		No-cos	t option
RVF		0	0			0		400.00	480.00



WHEELS AND TYRES



17-inch steel wheels with centre cap215/60 R 17 tyres



17-inch steel wheels with full-diameter wheel trims

• 215/60 R 17 tyres

O = Optional at extra cost.

Option code	Edition	Dynamic	Sportive	Griffin Edition	Elite	Vivaro-e Dynamic	Vivaro-e Elite	Price (£) exc. VAT	Price (£ inc. VA
RS9	Ο							120.00	144.00
RVE		0	Ο					200.00	240.00



NEW VIVARO-E SPECIFICATIONS

DRIVETRAIN

BATTERY ENERGY KWH	50	75	Supply	ACC	AC Current		DC Current	
location under load floor – no impact to loading volume			Domestic	Wallbox	Wallbox	Rapid charge		
CO ₂ emmissions	0g/km	0g/km		8amp	32amp Single-phase	16amp Three-phase	0-80%	
EV range (WLTP Combined) miles*	143	205		1.8kWh	7.4kWh	11.kWh ^{††}	100kWh	
Maximum power PS/kW	136/100	136/100	50kWh battery	28h	7h 30m	4h 45m	30m	
Maximum torque Nm/lb.ft	260/192	260/192	75kWh battery	42h	11h 20m	7h	45m	
Maximum speed mph	81	81						
Acceleration 0-62mph seconds	13.1	14.3	The Vivaro-e is fitted with a 7.4kW on-board charger as standard together with a mode-3 7kW					
Battery warranty	8 years 100,000 miles/70% capacity		6m charging cable. An 11kW on-board charger is available as an extra cost option.					
Service interval	•	s/1 year (whichever comes sooner). 2 year (whichever comes sooner)	The charging flap's Padlock LED lights up when the cable is correctly plugged in and locked and then acts as a user interface to show the charging status via coloured LED lights: • White – welcome light that helps to light up the area, especially useful in dark conditions					

Please note, EV range assumes that vehicle has been pre-conditioned prior to journey. This function can be accessed either via MyVauxhall App (standard with all Vivaro-e) or by using the Multimedia Navi Pro infotainment system (standard on Elite and optional on Dynamic).

The Vivaro-e is a battery electric vehicle requiring mains electricity for charging. Range data given has been determined according to WLTP test procedure methodology. The figures shown are intended for comparability purposes only and should only be compared to other cars tested to the same technical standard. The range you achieve under real world driving conditions will depend upon a number of factors, including but not limited to: the accessories fitted (pre and post registration); charging frequency; personal driving style; vehicle payload and route characteristics; variations in weather; heating/air conditioning; pre-conditioning and battery condition. For more information, contact your local Vauxhall Retailer.

*WLTP figure includes 50% payload. Please note, EV range is achieved in 'normal' mode. 'Power' mode will decrease range and 'Eco' mode will extend range although power, torque and climate control are limited.

**Provisional data.

[†]You can obtain 0–80% of the vehicle charge in as low as 32 minutes from a 100kW rapid charging station. Rapid charging stations are widely available across the UK at various locations and their power rating varies, typically from 50kW and sometimes up to 350kW. The charging time may vary according to the type and power of the charging station, the outside temperature at the charging point and the battery temperature.

⁺⁺With optional 11kWh on-board charger.

CHARGING**

- Flashing green charging in progress
- Solid green charging complete
- Solid blue delayed charging toggled; changes to flashing green when charging commences
- Solid red malfunction

The driver may also choose from two settings:

- Immediate charging (the standard setting) starts charging as soon as the vehicle is docked for charging
- Delayed charging this is especially useful for when cheaper electric rates are desired, e.g. charging at night. Simply enter a charging start time



DIESEL ENGINES

Engine	1.5 (100PS) Turbo D Start/Stop BlueInjection	1.5 (120PS) Turbo D Start/Stop BlueInjection	2.0 (120PS) Turbo D Start/Stop BlueInjection
Capacity	1499сс	1499cc	1997cc
Maximum power	100PS (75kW) @ 3500rpm	120PS (88kW) @ 3500rpm	120PS (88kW) @ 3500rpm
Maximum torque	270Nm (184 lb.ft.) @ 1600rpm	300Nm (221 lb.ft.) @ 1750rpm	340Nm (251 lb.ft.) @ 2000rpm
Configuration	4 cylinders, 4 valves per cylinder, double overhead camshafts	4 cylinders, 4 valves per cylinder, double overhead camshafts	4 cylinders, 4 valves per cylinder, double overhead camshafts
Emission compliance	Euro 6D TEMP (6.2)	Euro 6D TEMP (6.2)	Euro 6D TEMP (6.2)
Service interval	25,000 miles or 2 years (whichever occurs sooner)	25,000 miles or 2 years (whichever occurs sooner)	30,000 miles or 2 years (whichever occurs sooner)

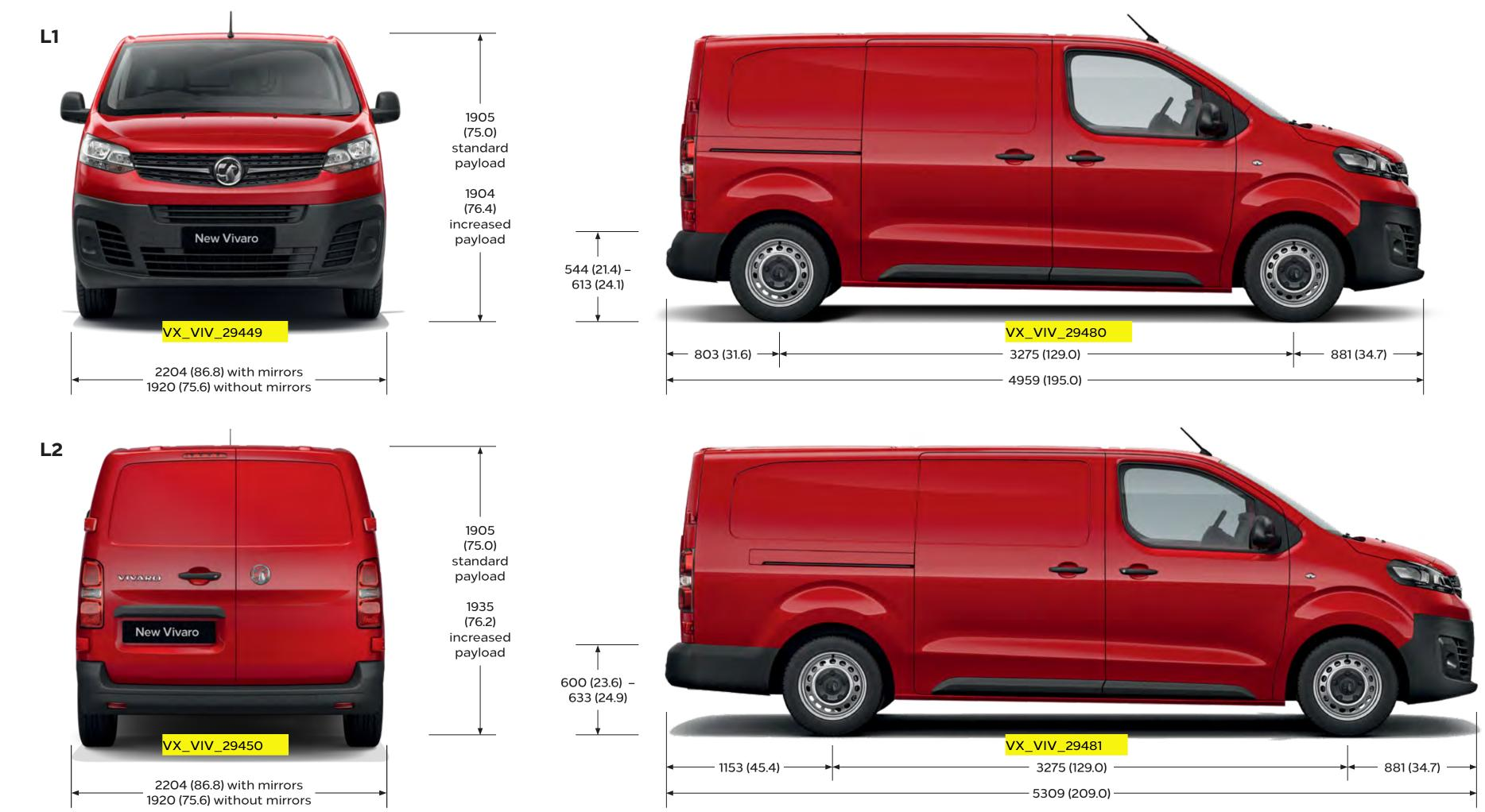
Engine	2.0 (150PS) Turbo D Start/Stop BlueInjection	2.0 (180PS) Turbo D Start/Stop BlueInjection
Capacity	1997cc	1997cc
Maximum power	150PS (110kW) @ 3500rpm	180PS (130kW) @ 3500rpm
Maximum torque	370Nm (273 lb.ft.) @ 2000rpm	400Nm (295 lb.ft.) @ 2000rpm
Configuration	4 cylinders, 4 valves per cylinder, double overhead camshafts	4 cylinders, 4 valves per cylinder, double overhead camshafts
Emission compliance	Euro 6D TEMP (6.2)	Euro 6D TEMP (6.2)
Service interval	30,000 miles or 2 years (whichever occurs sooner)	30,000 miles or 2 years (whichever occurs sooner)

r)

DIMENSIONS AND CAPACITIES

Loadspace Dimensions	L1	L2	Loadspace Access	L1	L2
Maximum length at load floor – Panel Van	2512 (98.9)	2862 (112.7)	Side door aperture height	1241 (48.8)	1241 (48.8)
Mid-height load length – Panel Van	2185 (86.0)	2535 (99.8)	Side door aperture width	935 (36.8)	935 (36.8)
Maximum length with load-through facility maximum length to	3674 (144.6)	4024 (158.4)	Rear door aperture height	1220 (48.0)	1220 (48.0)
front footwell – Panel Van			Rear door aperture width	1282 (50.5)	1282 (50.5)
Maximum length at load floor – Doublecab	2017 (79.4)	2365 (93.1)	Loading height – Maximum	613 (24.1)	633 (24.9)
Mid-height load length behind rear seats – Doublecab	1352 (53.3)	1700 (66.9)	Loading height – Minimum	544 (21.4)	600 (23.6)
Maximum length at load floor – Doublecab with folding bulkhead (bench seat down)	2018 (79.5)	2367 (93.2)	Loadspace Volumes cu.m (cu.ft.)		
Maximum length at load floor – Doublecab with folding			Panel Van	5.3 (187.2)	6.1 (215.4)
bulkhead (bench seat folded up)	2029 (79.9)	2376 (93.5)	Panel Van with load-through facility	5.8 (204.8)	6.6 (233.1)
Maximum width	1636 (64.4)	1636 (64.4)	Doublecab	3.2 (113.0)	4.0 (141.3)
Width between wheel arches	1258 (49.5)	1258 (49.5)	Doublecab with folding bulkhead	4.7 (166.0)	5.5 (194.2)
Maximum height	1397 (55.0)	1397 (55.0)			

EXTERIOR DIMENSIONS



Vivaro-e is the same dimensions as Vivaro with following differences only:

- Ground clearance + 20 mm versus diesel models
- Loading sill height ⓐ kerbweight is similar to diesel models
- Loading sill height ⓐ GVW + 20 mm versus diesel models

measurements are in mm (inches) unless stated otherwise.

ACCESSORIES

SAFETY	Total (exc. VAT)
Safety kit (first aid kit, hi-vis vest an	d
warning triangle)	£13
Warning triangle	£8
First aid kit	£12
Hi-vis safety vest	
– Adult	£3
– Child 3-6 years (42cm)	£3
– Child 7-12 years (52cm)	£3
Emergency seat belt cutter and har	nmer £15
Philips ADR620 dash cam	£91
Front parking sensors	£318
Rear parking sensors	£333
Front foglight kit	£451
Alarm system ¹	£374
Anti-lift module for alarm system	£117
VHF volumetric sensor for alarm sys	stem £136
Fire extinguisher with strap	610
– 1kg	£19
– 2kg	£26
COMFORT	
Fragrance diffuser	£20
Fragrance cartridge	£15
Front wind deflectors	£67
Cupholder organiser	
– Notepad insert	£6
– Pen and holder	£8
– Small items	£15
Smokers pack	£43
USB Charger – 2 front and 2 rear po	rts £22
PROTECTION	
All weather rubber front floor mats	£69
Seat covers	
- Driver seat and single passenger s	eat £142
Splash guards (set of 2) – Front	£52
Splash guards (set of 2) – Rear²	£55
Rear bumper protector ²	£31

INTERIOR PROTECTION	Total (exc. VAT)	TRANSPORT SOLUTIONS Total (e	exc. VAT)	STYLE Tota	al (exc. VAT)
Wooden floor protection – 2 sli	ding doors	Aluminium roof bar single (2 or 3 needed)	£122	5 speed gear lever knob	
– L1	£288	Steel roof rack		– Black chrome/black leather	£61
– L2	£299	– L1	£1,078	– Chrome/black leather	£61
– L3	£322	– L2	£1,160	6 speed gear lever knob	
Wooden interior side protectio	n – 2 sliding doors	– L3	£1,244	– Satin chrome	£56
– L1	£324	Aluminium roof rack		ELECTRIC	
– L2	£369	– L1	£1,522	ELECTRIC	
– L3	£382	– L2	£1,693	Mode 2 emergency charging cable (Type	eG) £487
Wooden wheel arch protection	1	– L3	£1,792	Mode 3 charging cable	
– L1/L2/L3	£86	Rear door aluminium ladder	£264	– 7.4kW	£276
Premium wooden floor protect	ion	Roof carriers		– 11kW	£309
– 2 sliding doors		Thule ladder tilt 311	£511	– 22kW	£365
– L1	£304	Thule ladder holder 330	£116	Cable bag	£41
– L2	£333	Thule ladder roller 335	£54	Mode 2 universal charger UK kit (22kW)	£1,296
– L3	£371	Thule front load stop system (side profiles)	£127	Accessories for universal charger	
Premium wooden interior side	protection	Thule front load stop system 321 (front)	£81	– Wall bracket	£88
– 2 sliding doors		Thule ratchet tie down strap	£14	– Bag	£54
– L1	£376	Thule fold down load stop 315	£50	– Safety lock	£17
– L2	£388	Thule square bar adapter	£17	– Adapter type 2	£265
– L3	£452	Towing		– Adapter type 3c	£298
Premium wooden wheel arch p	protection	Tow bar with removable tow ball ³	£383	– Adapter (various)	£100
– L1/L2/L3	£98	Tow bar with removable swan's neck			
Polypro floor protection - 2 slid	ling doors	tow ball ³	£271		
– L1	£362	Tow bar without tow ball ³	£271		
– L2	£391				
– L3	£429				
Polypro Interior side protection	n – 2 sliding doors				
– L1	£376				
– L2	£388				
– L3	£452				
Polypro wheel arch protection					
– L1/L2/L3	£98				

Please note: Prices shown are fully fitted and painted, where applicable and exclude VAT. Please check with your local Vauxhall Retailer for details. It is advisable to ensure your insurance policy is adequate to cover additional fitted accessories. Prices correct at time of publication. ¹Additional parts may be required for fitting alarm system dependent on model. Please consult your local Vauxhall Retailer for details. ²Excludes L1. ³Additional fixing kit required for platform cab vehicles.

GLOSSARY OF TERMS

Plated weight

The maximum weight to which a vehicle or an axle may be loaded, determined either by the design of the components or by legislation. All commercial vehicles must carry a manufacturer's 'plate' showing the vehicle and axle gross 'plated weights'. It is an offence to drive a vehicle in a condition where any of these weights are exceeded.

Minimum Mass

Minimum Mass ('Mass in running order' on Certificate of Conformity and 'Mass in Service' on V5C form) is defined according to European Type Approval and include all fluids, tools and 90% fuel load. It is minimum mass for this variant and does not consider local specification/trim or deletable options (specific to Movano). Weights are also subject to manufacturing tolerances (EU Legislation allows 5% tolerance).

Gross Vehicle Weight (GVW)

The total permissible weight of a vehicle including payload and passengers, as shown on the manufacturer's plate.

Gross Combination Weight (GCW)

The maximum permissible weight of a vehicle, including payload and passengers, combined with the total weight of any trailer it is towing. The maximum GCW weight limit is quoted on the vehicle plate and must not be exceeded.

Payload

The total permissible weight that can be carried without exceeding the vehicle's plated weight. Payload do not include driver but do take into consideration specification/trim level:

Weights are also subject to manufacturing tolerances (EU Legislation allows 5% tolerance). Payload does not consider any additional options that a customer may order.

Roof loads

- Combo roof load should not exceed 100kg including the weight of the roof rack/carrier
- Vivaro roof load should not exceed 170kg including the weight of the roof rack/carrier
- Movano roof load should not exceed 200kg (150kg on H1 models) including the weight of the roof rack/carrier. H3 are not permitted to carry roof loads

Maximum towing weight

The maximum weight of any trailer and its load which may be towed within the limit of the vehicle's plated Gross Combination Weight (GCW). It is based on the ability of the vehicle – at full GCW – to restart on a 12% gradient, which is approximately 1 in 8.3, at sea level. At altitudes above 1500 metres, the engine output may drop with a corresponding reduction in towing capability. It is the operator's responsibility to ensure that the trailer noseweight does not cause the rear axle plated weight of the towing vehicle to be exceeded.

Always fit Vauxhall towing attachments and accessories available from your Vauxhall **Commercial Vehicle Retailer.** They are designed specifically for Vauxhall models and carry a 12–month warranty.

Light Duty and Heavy Duty cycles

For a Light Duty cycle (EC regulation 715/2007 with designation 'Euro 6') the emissions of the whole vehicle are evaluated whereas for Heavy Duty cycle (EC regulation 595/2009 with designation 'Euro VI') only the engine is bench tested. The requirement of which cycle is necessary is determined by the reference mass of the vehicle. In the case of Movano, reference mass calculations dictate that: • N1 FWD and M1 FWD are approved as Light Duty

- N1 RWD, N2 RWD and M2 FWD are approved as Heavy Duty

and converters: www.converters-and-groupe-psa.com
This website contains complete technical guidelines necessary to convert Vauxhall commercial vehicles – Combo (K9), Vivaro (K0) and Movano (X62). All vital and fundamental information is now located in one place:
 Conversion Guidelines Technical Data 3D CAD (coming) WLTP guidance Body shell ordering
Additionally there is a new Q&A service for technical questions, and the new conversion approval process will also be managed through this portal.
Any converter of Vauxhall product should create an account on this portal including those using IVA as approval process. In fact WLTP will make this necessary.

With Vivaro a new conversion portal is introduced.

response of all communication with body-builders,

This significantly improves the transparency and

Conversions

Commercial Vehicle Categories Differences between M1/N1 and M2/ N2 (Vehicles with GVW above 3500kg)

Category M: Passenger carriers Category M1: Vehicles designed and constructed for the carriage of passengers and comprising no more than eight seats in addition to the driver's seat.

Category M2: Vehicles designed and constructed for the carriage of passengers, comprising more than eight seats in addition to the driver's seat, and having a maximum mass not exceeding 5 tonnes.


Category N: Goods vehicles

Category N1: Vehicles designed and constructed for the carriage of goods and having a maximum mass not exceeding 3.5 tonnes.

Category N2: Vehicles designed and constructed for the carriage of goods and having a maximum mass exceeding 3.5 tonnes but not exceeding 12 tonnes.

Specific differences, all M2/N2 require the following:

Speed limiter: All M2/N2 vehicles are legally required to be speed limited. M2 to 62mph and N2 to 56mph.





GLOSSARY OF TERMS

Driver licence: Commercial vehicles with GVW greater than 3.5 tonnes have different license requirements. For any new drivers C1 category is necessary. Under some circumstances (social purposes for a non-commercial body) it is possible to drive a minibus without a D1 entitlement (Minibus) however eligibility for this exemption should be confirmed with DVSA.

Driver CPC: Driver Certificate of Professional Competence mandates 35 hours of periodic training every 5 years to maintain licence (from September 2014).

Tachograph: It is a legal requirement to administer the activities of drivers subject to EU or AETR drivers' hours rules, and also record the vehicle's speed, distance and time. A Small Card is required for digital tachograph and the are available from the DVLA. The tachograph new vehicle must be calibrated within two wee of first registration.

Operator's Licence: This may also be required to ensure that vehicles are kept safe and in good condition at all times. Specifically for M2 PSV (public service vehicle) operator's licence is required. Exemptions in some circumstances may be permitted but this should always be confirmed with DVSA.

	MOT Testing M2/N2 must be tested each
+ a_a	MOT Testing: M2/N2 must be tested each
the	year, and vehicle presented with a completed
ord	Certificate of Conformity (CoC). This is available
art	from Vauxhall (regdata@gm.com) or from
nese	converter in case of second-stage conversion.
n of a	Conversions – WLTP
eeks	
	There is a mandatory CO ₂ target that comes into
	effect in 2020. There are specific targets for both
d l	cars and light commercial vehicles. With respect
	to LCVs, Vauxhall will be responsible for the
12,	CO ₂ of complete converted vehicle, and defined
е	Maxi-Pollutant Values must be respected.

These values are:

- Mass in Running Order (kg)
- Frontal Surface (m²)
- Rolling Resistance Coefficient of tyres (kg/t)
- Air Inlet Surface to cool the engine (dm²)

Conversion Guidelines: Maxi-Pollutant Values and links to CO₂ calculator can all be found on the converter portal at www.converters-and-groupe-psa.com

Second-stage conversions based on a Euro 6D TEMP engine cannot be registered unless they have passed the CO₂ calculator. If Maxi-Pollutant values are not followed, then CO₂ calculation will fail and converted vehicle cannot be registered. It would be necessary then to change the conversion.



FURTHER INFORMATION

Vauxhall on-the-road recommended retail prices (RRP)

To eliminate uncertainty about hidden costs incurred when buying a new commercial vehicle, Vauxhall publishes on-the-road prices and these are shown in the pricing tables within this price guide. The prices shown are manufacturer's recommended retail prices (RRP) unless otherwise stated, exclusive of VAT (currently at a rate of 20% which may be payable). These prices include the recommended cost of number plates, delivery to a Vauxhall Retailer of £583.33 (£700.00 including VAT), 12 months' Government Vehicle Excise Duty* and the DVLA new vehicle first registration fee of £55.00*.

Please note: The RRP does not include fuel supplied by the Retailer, motor insurance or any other goods or services supplied by agreement between the Retailer and customer.

Price protection for all Vauxhalls

Order a new Vauxhall for build in the current model year (as confirmed by your Retailer) for delivery no more than three months in advance and the price you are quoted is the price you pay. This is irrespective of any subsequent price rises between placing your order and delivery of your new commercial vehicle, but you must take delivery as soon as the commercial vehicle is available. Vauxhall Motors Limited is not liable for price adjustments caused by Government changes in the rate of VAT (currently 20%), Vehicle Excise Duty, DVLA new vehicle first registration fee or by any other applicable legislation or regulations.

In the event of an accident...

Vauxhall Accident Management helps keep you mobile following an accident. Benefits include vehicle recovery, Vauxhall-approved repairs and contacting your insurer. For more details, visit www.vauxhall.co.uk/AccidentManagement

Vehicle Excise Duty

The amount of Vehicle Excise Duty (road fund licence) payable on new commercial vehicles varies depending on gross vehicle weight (GVW) and European standard emissions compliance, as shown below^{*}.

Up to 3500kg GVW	£275
Over 3500kg GVW	£165

*Correct at time of publication.

Customer Care Commitment

For added peace of mind, Vauxhall has an innovative Customer Care Commitment** that offers the following:

- Three-year vehicle warranty consisting of a oneyear/unlimited mileage manufacturer's warranty and a second and third year manufacturer's warranty with a 60,000 miles (Combo) and 100,000 miles (Vivaro and Movano) limitation
- Vauxhall Assistance for 12 months from first registration
- Five years' body panel anti-perforation warranty
- **Warranty is only on vehicles sourced from Vauxhall Motors Limited. Terms and conditions apply – please see your Vauxhall Retailer for details.

Vauxhall Assistance

Vauxhall Assistance is provided automatically with every new Vauxhall for 12 months from first registration and covers everything from accident assistance, roadside recovery and 'at home' service to flat tyres. For even more peace of mind, on Vivaro-e models the cover is extended[†] to 8 years or 100,000 miles, whichever comes first. Even more reason for you to stay calm and let us take care of everything should the need arise. With Vauxhall Assistance help is literally just a free^{††} phone call away, 24 hours a day, 365 days a year

[†]Terms and conditions apply. Please click here for full terms and conditions. ^{††}Mobile phone users will be charged at their standard tariff

annual basis following the expiry of the original new vehicle warranty. It covers most mechanical and electrical components. Terms and conditions apply, for further details please contact your local 75.00 Vauxhall Retailer. 65.00 Protecting the environment Our products are increasingly winning environmental awards, both through the use of more recycled materials and by becoming cleaner and more efficient. For information on Vauxhall's efforts to achieve an environmentally sustainable future, including information on Design for Recycling, take-back of End-of-Life Vehicles (ELVs), and the recycling of ELVs, see www.vauxhall.co.uk/recycling Van Business Centres Keeping your van on the road. We know how important your van is to you, that's why we're geared up to minimise your downtime. Our nationwide Van Business Centres provide fast, convenient value for money servicing, repairs and MOTs. • All work is carried out by Vauxhall trained technicians using only genuine parts

Vauxhall Extended Warranty

For complete peace of mind Vauxhall offers an

extended warranty that can be purchased on an

 No appointments are required for diagnosis and we offer a 'while you wait' service

We have all the expertise required and will spare no effort to get you back in business as soon as possible.

Vauxhall Service Plan

Vauxhall Retailers offer a great service for owners of all Vauxhall vehicles. Value for money, regular offers and free check-ups, combined with the peace of mind that comes from using Vauxhalltrained technicians and genuine parts, help keep your vehicle in peak condition at all times. Every Vauxhall Retailer supports our customer promise:

We are Vauxhall experts

- Fully Vauxhall-trained technicians
- We use Vauxhall approved diagnostic equipment and specialist tools
- Full access to Vauxhall repair databases and technical centres

We are transparent

• Our invoicing will clearly set out the work at the price agreed with no hidden extras

We are never beaten on price

• We will match any written like for like service/ repair quote from a local[‡] competitor using genuine repair methods and parts

We are convenient

- Flexible booking times to suit you
- 'One-stop shop' for every type of Vauxhall service
- While you wait facility on stocked tyres, batteries and exhausts
- Free courtesy vehicle or local collection with annual services and warranty work

We are thorough

- 25 point safety check with any workshop visit
- No obligation advice on essential and nonessential work
- Free check for safety enhancements and upgrades to your vehicle and software
- Free 'Wash and Vac' with every annual service
- Free fitting of wipers and external bulbs with annual services

[‡]A radius of five miles/20 minutes from your Vauxhall Retailer.

For more product information

For further information on the Vauxhall range or location of your nearest Vauxhall Retailer please call **0345 600 1500**. Alternatively, details can be found on our website at **www.vauxhall.co.uk**

For more information call 0345 600 1500

Discover the full Vauxhall range at vauxhall.co.uk

The invoice price, including delivery to Retailer, factory-fitted options, accessories fitted by the Retailer and number plates, is subject to VAT. Some feature descriptions in this guide may refer to, and some illustrations may show, optional equipment not included in the standard delivery. The information contained in this guide was accurate at the time of publication. We reserve the right to make changes in design and equipment. Please note that Vauxhall Retailers are not the agents of Vauxhall Motors Limited and are not authorised to bind Vauxhall Motors Limited by any specific or implied undertaking or representation. It is advisable to ensure that your motor insurance policy provides adequate cover for additional fitted options and accessories. The colours in this guide are only approximate actual colours. Illustrated optional equipment is available at extra charge. Availability, technical features and equipment provided on our vehicles can vary by model. For precise information on the equipment provided on our vehicles, please contact your local Vauxhall Retailer.

Published 25 May 2021 © 2021 Vauxhall Motors Limited Vauxhall Motors Limited, Luton LU4 9TT

Join us online





Price and Specification Guide 7 April 2021 Model Year 2021B



CONTENTS To find the information you want use the links below to navigate around the guide:

Range Highlights	Exterior Colours
Prices and Weights	Wheels and Tyres
Fuel Economy and Emissions	Specifications
Features and Options	Dimensions and Ca

	Accessories
	Glossary of Terms
	Further Information
Capacities	

EFFECTIVE 7 APRIL 2021 MOVANO MODEL YEAR 2021B

MOVANO RANGE HIGHLIGHTS



EDITION PANEL VAN

Standard features include:

Infotainment:

- AM/FM/DAB digital radio CD/MP3 Player
- Bluetooth[®] connectivity
- USB audio connection with iPod control
- Two 15-watt speakers
- RDS with Traffic Programme

Safety/security:

- Driver's airbag
- Height-adjustable outer front seatbelts
- Nearside blind spot/junction mirror (in front passenger sunvisor)
- Wide-angle mirror on driver's side
- Electronic stability programme with traction control
- Side wind assist
- Anti-lock braking system
- Full-height steel bulkhead
- Electronic engine deadlock immobiliser
- Remote control central door deadlocking with selective door locking
- Automatic lighting control with tunnel detection
- Internal lockable cargo doors
- Under-floor spare wheel storage Wind down only when rear doors opened

Interior convenience/styling:

- Height-adjustable steering wheel
- Adjustable driver's seat with armrest
- Dual front passengers' bench seat
- 12-volt accessory socket
- Overhead storage shelf and 11L lidded glovebox
- Floor-mounted. load-securing eves

Exterior convenience/styling:

- Rain-sensitive windscreen wipers
- Electrically operated front windows
- Foldable electrically adjustable/ heated mirrors
- Easy access nearside sliding side-access door
- Unglazed rear doors

Mechanical:

- 80-litre fuel tank
- 26-litre AdBlue[®] tank
- 95Ah maintenance-free battery (105Ah on Tecshift models)
- 185A alternator



GRIFFIN EDITION PANEL VAN

Features over Edition Panel Van:

- Satellite navigation system
- Comfort driver's seat
- Air conditioning
- Security alarm system
- Rear parking distance sensors
- Cruise control
- Front fog lights



EDITION DOUBLECAB

Features over Edition Panel Van:

- Fixed windows to standard nearside sliding side-access door and opposite body panel
- Dual front passengers' multi-function office bench seat, featuring flat-folding backrest with twin drinks holders, flat work surface, swivelling tray and underseat storage
- Four-individually contoured rear seats
- Inertia-reel lap and diagonal seatbelts
- Padded head restraints
- Full-length tray under rear seat cushion
- Full-height ABS plastic bulkhead with window



CHASSIS/CREW/ **PLATFORM CAB MODELS**

Chassis Cab, Crew Cab and Platform Cab models provide the perfect base for one of three factory-built conversions: Tipper, Dropside or Box Van. They also provide an excellent base for a wide variety of specialist body conversions.

Chassis/Crew Cab:

- Box section chassis rails
- Wide top sections with built-in mounting points
- Rear under-run bar (4500 models only)
- Crew Cab models additionally feature a four passenger rear bench seat with underseat storage

Platform Cab:

Ideal for those conversions requiring a low floor and walk-through access from the cab.



MOVANO PANEL VAN PRICES/WEIGHTS

					Plated weights (kg)					
	Pack Code		Maximum indicative payload (kg)*	Gross Vehicle Weights (GVW) (kg)	Front axle	Rear axle	Towing weights (kg) Braked	Plated Gross Combination Weights (GCW) (kg)	Price (£) exc. VAT	On-the-road RR (£) exc. VAT
L1 H1 FWD EDITION PANEL VAN EURO 6D T	ЕМР									
2800 2.3 (135PS) Turbo D	5D05 QJIB	1880	920	2800	1550	1650	2500	5300	29,115.00	30,028.33
3300 2.3 (135PS) Turbo D	5D05 QJIC	1880	1420	3300	1650	1900	2500	5800	30,365.00	31,278.33
3500 2.3 (135PS) Turbo D	5D05 QJID	1880	1620	3500	1850	2100	2500	6000	31,015.00	31,928.33
L1 H2 FWD EDITION PANEL VAN EURO 6D	ГЕМР									
2800 2.3 (135PS) Turbo D	5D05 QJIE	1902	898	2800	1550	1650	2500	5300	29,715.00	30,628.33
3300 2.3 (135PS) Turbo D	5D05 QJIF	1902	1398	3300	1650	1900	2500	5800	30,965.00	31,878.33
3500 2.3 (135PS) Turbo D	5D05 QJIG	1902	1598	3500	1850	2100	2500	6000	31,615.00	32,528.33
3500 2.3 (150PS) Turbo D S/S	5D05 Q96G	1902	1598	3500	1850	2100	2500	6000	32,725.00	33,638.33
L1 H2 FWD EDITION PANEL VAN EURO VId										
3500 2.3 (145PS) Turbo D S/S**	5D05 QXIG	1880	1620	3500	1850	2100	2500	6000	32,125.00	33,038.33
L2 H2 FWD GRIFFIN EDITION PANEL VAN E	EURO 6D TEMP									
3500 2.3 (135PS) Turbo D	5D05 QJIM	1971	1529	3500	1850	2100	2500	6000	22,370.00	23,283.33
L2 H2 FWD EDITION PANEL VAN EURO 6D	TEMP									
3300 2.3 (135PS) Turbo D	5D05 QJIH	1971	1329	3300	1700	1900	2500	5800	32,320.00	33,233.33
3500 2.3 (135PS) Turbo D	5D05 QJIJ	1971	1529	3500	1850	2100	2500	6000	32,970.00	33,883.33
3500 2.3 (135PS) Turbo D**	5D05 QMIJ	1971	1529	3500	1850	2100	2500	6000	32,970.00	33,883.33
3500 2.3 (150PS) Turbo D S/S	5D05 Q96J	1971	1529	3500	1850	2100	2500	6000	34,080.00	34,993.33
3500 2.3 (180PS) Turbo D S/S Tecshift	5D05 QBFJ	1974	1526	3500	1850	2100	2500	6000	36,205.00	37,118.33

S/S = Start/Stop.

Please note: On-the-road recommended retail prices (RRP) include number plates and delivery to Retailer of £583.33, 12 months' Vehicle Excise Duty and new vehicle first registration fee of £55.00. Excludes fuel and insurance. Gross plated weights (including axle weights) quoted on the vehicle plate are to UK plated weight specification and must never be exceeded. Unbraked towing weight 750kg – all models. *For definitions please refer to Glossary of Terms. **Special build only (refer to Glossary of Terms), contact your Retailer for details. RRP **r** .

MOVANO PANEL VAN PRICES/WEIGHTS

					Plated weights (kg)					
	Pack Code	Minimum Mass (kg)*	Maximum indicative payload (kg)*	Gross Vehicle Weights (GVW) (kg)	Front axle	Rear axle	Towing weights (kg) Braked	Plated Gross Combination Weights (GCW) (kg)	Price (£) exc. VAT	On-the-road RR (£) exc. VAT
L2 H3 FWD EDITION PANEL VAN EURO 6D	ТЕМР									
3500 2.3 (135PS) Turbo D	5D05 QJIK	2000	1500	3500	1850	2100	2500	6000	33,670.00	34,583.33
3500 2.3 (150PS) Turbo D S/S	5D05 Q96K	2000	1500	3500	1850	2100	2500	6000	34,780.00	35,693.33
L3 H2 FWD GRIFFIN EDITION PANEL VAN E	URO 6D TEMP									
3500 2.3 (135PS) Turbo D	5D05 QJIN	2069	1431	3500	1850	2100	2500	6000	22,850.00	23,763.33
L3 H2 FWD EDITION PANEL VAN EURO 6D	TEMP									
3500 2.3 (135PS) Turbo D	5D05 QJIL	2069	1431	3500	1850	2100	2500	6000	33,670.00	34,583.33
3500 2.3 (135PS) Turbo D**	5D05 QMIL	2069	1431	3500	1850	2100	2500	6000	33,670.00	34,583.33
3500 2.3 (150PS) Turbo D S/S	5D05 Q96L	2069	1431	3500	1850	2100	2500	6000	34,780.00	35,693.33
L3 H3 FWD EDITION PANEL VAN EURO 6D	TEMP									
3500 2.3 (135PS) Turbo D	5D05 QJIQ	2076	1424	3500	1850	2100	2500	6000	34,370.00	35,283.33
3500 2.3 (150PS) Turbo D S/S	5D05 Q96Q	2076	1424	3500	1850	2100	2500	6000	35,480.00	36,393.33
L3 H2 RWD EDITION PANEL VAN EURO VId										
3500 2.3 (130PS) Turbo D	5D05 QWIM	2297	1203	3500	1850	2300	2500	6000	34,970.00	35,883.33
3500 DRW 2.3 (130PS) Turbo D	5D05 QWIN	2352	1148	3500	1850	2800	3000	6500	35,570.00	36,483.33
4500 DRW 2.3 (130PS) Turbo D Tacho	5D05 QWIP	2352	2148	4500	1850	3200	3000	7500	37,225.00	38,028.33
L3 H3 RWD EDITION PANEL VAN EURO VId										
3500 2.3 (130PS) Turbo D	5D05 QWIR	2315	1185	3500	1850	2300	2500	6000	35,670.00	36,583.33
3500 DRW 2.3 (130PS) Turbo D	5D05 QWIS	2375	1125	3500	1850	2800	3000	6500	36,270.00	37,183.33
	1									

S/S = Start/Stop. DRW = Dual Rear Wheels.

Please note: On-the-road recommended retail prices (RRP) include number plates and delivery to Retailer of £583.33, 12 months' Vehicle Excise Duty and new vehicle first registration fee of £55.00. Excludes fuel and insurance. Gross plated weights (including axle weights) quoted on the vehicle plate are to UK plated weight specification and must never be exceeded. Unbraked towing weight 750kg – all models. *For definitions please refer to Glossary of Terms. **Special build only (refer to Glossary of Terms), contact your Retailer for details. RRP r i

MOVANO PANEL VAN PRICES/WEIGHTS

	Pack Code	Minimum Mass (kg)*	Maximum indicative payload (kg)*	Gross Vehicle Weights (GVW) (kg)	Front axle	Rear axle	Towing weights (kg) Braked	Plated Gross Combination Weights (GCW) (kg)	Price (£) exc. VAT	On-the-road RR (£) exc. VAT
L4 H2 RWD EDITION PANEL VAN EURO VId										
3500 2.3 (130PS) Turbo D	5D05 QWIY	2296	1204	3500	1850	2300	2500	6000	35,870.00	36,783.33
3500 DRW 2.3 (130PS) Turbo D	5D05 QWIU	2392	1108	3500	1850	2800	3000	6500	36,470.00	37,383.33
4500 DRW 2.3 (165PS) Turbo D S/S Tacho	5D05 QYIV	2392	2108	4500	1850	3200	3000	7500	40,485.00	41,288.33
L4 H3 RWD EDITION PANEL VAN EURO VId										
3500 2.3 (130PS) Turbo D	5D05 QWIZ	2343	1157	3500	1850	2300	2500	6000	36,570.00	37,483.33
3500 2.3 (145PS) Turbo D S/S	5D05 QXIZ	2343	1157	3500	1850	2300	2500	6000	37,680.00	38,593.33
3500 DRW 2.3 (130PS) Turbo D	5D05 QWIW	2463	1037	3500	1850	2800	3000	6500	37,170.00	38,083.33
4500 DRW 2.3 (165PS) Turbo D S/S Tacho	5D05 QYIX	2463	2037	4500	1850	3200	3000	7500	41,185.00	41,988.33

S/S = Start/Stop. DRW = Dual Rear Wheels.

RP

Please note: On-the-road recommended retail prices (RRP) include number plates and delivery to Retailer of £583.33, 12 months' Vehicle Excise Duty and new vehicle first registration fee of £55.00. Excludes fuel and insurance. Gross plated weights (including axle weights) quoted on the vehicle plate are to UK plated weight specification and must never be exceeded. Unbraked towing weight 750kg - all models. *For definitions please refer to Glossary of Terms.

MOVANO DOUBLECAB PRICES/WEIGHTS

		Plated weights (kg)											
	Pack Code	Minimum Mass (kg)*	Maximum indicative payload (kg)*	Gross Vehicle Weights (GVW) (kg)	Front axle	Rear axle	Towing weights (kg) Braked	Plated Gross Combination Weights (GCW) (kg)	Price (£) exc. VAT	On-the-road RRI (£) exc. VAT			
L2 H2 FWD EDITION DOUBLECAB EURO 6D TEN	MP												
3500 2.3 (135PS) Turbo D	5DC5 QJIJ	2167	1333	3500	1850	2100	2500	6000	34,620.00	35,533.33			
L3 H2 FWD EDITION DOUBLECAB EURO 6D TEN	MP												
3500 2.3 (135PS) Turbo D	5DC5 QJIL	2262	1238	3500	1850	2100	2500	6000	35,320.00	36,233.33			

Please note: On-the-road recommended retail prices (RRP) include number plates and delivery to Retailer of £583.33, 12 months' Vehicle Excise Duty and new vehicle first registration fee of £55.00. Excludes fuel and insurance. Gross plated weights (including axle weights) quoted on the vehicle plate are to UK plated weight specification and must never be exceeded. Unbraked towing weight 750kg - all models. *For definitions please refer to Glossary of Terms.

RP

MOVANO CHASSIS CAB PRICES/WEIGHTS

		Minimum Mass (kg)*			Plated weights (kg)			Dista d Cusas		
	Pack Code		Maximum indicative payload (kg)*	Gross Vehicle Weights (GVW) (kg)	Front axle	Rear axle	Towing weights (kg) Braked	Plated Gross Combination Weights (GCW) (kg)	Price (£) exc. VAT	On-the-road RR (£) exc. VAT
L2 H1 FWD CHASSIS CAB EURO 6D TEMP										
3500 2.3 (135PS) Turbo D	5D03 QMIE	1765	1735	3500	1850	2100	2500	6000	31,270.00	32,183.33
L3 H1 FWD CHASSIS CAB EURO 6D TEMP										
3500 2.3 (135PS) Turbo D	5D03 QMIL	1786	1714	3500	1850	2100	2500	6000	31,770.00	32,683.33
3500 2.3 (150PS) Turbo D S/S	5D03 QZIL	1786	1714	3500	1850	2100	2500	6000	32,880.00	33,793.33
L2 H1 RWD CHASSIS CAB EURO 6D TEMP	·									
3500 2.3 (130PS) Turbo D	5D03 QWIF	1878	1622	3500	1850	2300	2500	6000	32,570.00	33,483.33
3500 DRW 2.3 (130PS) Turbo D	5D03 QWIG	2058	1442	3500	1850	2800	3500	7000	33,185.00	34,098.33
4500 DRW 2.3 (165PS) Turbo D S/S Tacho	5D03 QYIH	2058	2442	4500	1850	3200	3000	7500	37,200.00	38,003.33
L3 H1 RWD CHASSIS CAB EURO VId										
3500 2.3 (130PS) Turbo D	5D03 QWIM	1928	1572	3500	1850	2300	2500	6000	33,070.00	33,983.33
3500 2.3 (145PS) Turbo D S/S	5D03 QXIM	1928	1572	3500	1850	2300	2500	6000	34,180.00	35,093.33
3500 DRW 2.3 (130PS) Turbo D	5D03 QWIN	2069	1431	3500	1850	2800	3500	7000	33,670.00	34,583.33
4500 DRW 2.3 (165PS) Turbo D S/S Tacho	5D03 QYIP	2069	2431	4500	1850	3200	3000	7500	37,685.00	38,488.33
L4 H1 RWD CHASSIS CAB EURO VId										
3500 DRW 2.3 (130PS) Turbo D	5D03 QWIU	2074	1426	3500	1850	2800	3500	7000	34,370.00	35,283.33
3500 DRW 2.3 (145PS) Turbo D S/S	5D03 QXIU	2074	1426	3500	1850	2800	3500	7000	35,480.00	36,393.33
4500 DRW 2.3 (165PS) Turbo D S/S Tacho	5D03 QYIV	2074	2426	4500	1850	3200	3000	7500	38,385.00	39,188.33

S/S = Start/Stop. DRW = Dual Rear Wheels.

Please note: On-the-road recommended retail prices (RRP) include number plates and delivery to Retailer of £583.33, 12 months' Vehicle Excise Duty and new vehicle first registration fee of £55.00. Excludes fuel and insurance. All conversions must follow 'Vauxhall Converter Requirements' including recommended dimensional data, detailed within Part 1, available at: www.converters-and-groupe-psa.com. The weight of any fitted conversion body will have to be deducted from these figures to establish actual payload and is subject to correct weight distribution. Variations from the recommended dimensions or weights may affect the vehicle's overall centre of gravity and stability. From 29 April 2013 conversion of N1 vehicles was affected by changes to type approval – for further information please contact conversions@vauxhall.co.uk Gross plated weights (including axle weights) quoted on the vehicle plate are to UK plated weight specification and must never be exceeded. Unbraked towing weight 750kg – all models. *For definitions please refer to Glossary of Terms.

RRP -

MOVANO CREW CAB PRICES/WEIGHTS

	n-the-road RR (£) exc. VAT
32,170.00	33,083.33
32,670.00	33,583.33
33,970.00	34,883.33
34,570.00	35,483.33
35.270.00	36,183.33
	,

DRW = Dual Rear Wheels.

Please note: On-the-road recommended retail prices (RRP) include number plates and delivery to Retailer of £583.33, 12 months' Vehicle Excise Duty and new vehicle first registration fee of £55.00. Excludes fuel and insurance.

All conversions must follow 'Vauxhall Convertor Requirements' including recommended dimensional data, detailed within Part 1, available at: www.converters-and-groupe-psa.com. The weight of any fitted conversion body will have to be deducted from these figures to establish actual payload and is subject to correct weight distribution. Variations from the recommended dimensions or weights may affect the vehicle's overall centre of gravity and stability. From 29 April 2013 conversion of N1 vehicles was affected by changes to type approval – for further information refer to the VCA website (N2 vehicles were affected from 29 October 2014). For further information please contact conversions@vauxhall.co.uk

Gross plated weights (including axle weights) quoted on the vehicle plate are to UK plated weight specification and must never be exceeded. Unbraked towing weight 750kg – all models. *For definitions please refer to Glossary of Terms.

MOVANO PLATFORM CAB PRICES/WEIGHTS

		Plated weights (kg)											
	Pack Code	Minimum Mass (kg)*	Maximum indicative payload (kg)*	Gross Vehicle Weights (GVW) (kg)	Front axle	Rear axle	Towing weights (kg) Braked	Plated Gross Combination Weights (GCW) (kg)	Price (£) exc. VAT	On-the-road RRI (£) exc. VAT			
L3 H1 FWD PLATFORM CAB EURO 6D TEMP													
3500 2.3 (135PS) Turbo D	5D32 QMIL	1679	1821	3500	1850	2100	2500	6000	31,770.00	32,683.33			
3500 2.3 (150PS) Turbo D S/S	5D32 QZIL	1679	1821	3500	1850	2100	2500	6000	32,880.00	33,793.33			
L3 H2 FWD PLATFORM CAB EURO 6D TEMP	·												
3500 2.3 (150PS) Turbo D S/S	5D32 QZIP	1698	1802	3500	1850	2100	2500	6000	33,480.00	34,393.33			

S/S = Start/Stop.

Please note: On-the-road recommended retail prices (RRP) include number plates and delivery to Retailer of £583.33, 12 months' Vehicle Excise Duty and new vehicle first registration fee of £55.00. Excludes fuel and insurance.

All conversions must follow 'Vauxhall Convertor Requirements' including recommended dimensional data, detailed within Part 1, available at: www.converters-and-groupe-psa.com. The weight of any fitted conversion body will have to be deducted from these figures to establish actual payload and is subject to correct weight distribution. Variations from the recommended dimensions or weights may affect the vehicle's overall centre of gravity and stability. From 29 April 2013 conversion of N1 vehicles was affected by changes to type approval – for further information please contact conversions@vauxhall.co.uk Gross plated weights (including axle weights) quoted on the vehicle plate are to UK plated weight specification and must never be exceeded. Unbraked towing weight 750kg – all models.

Gross plated weights (including axle weights) quoted on the vehicle plate are to UK plated weight specification and must never be exceeded. Unbraked towing weight 750kg – all models. *For definitions please refer to Glossary of Terms.

MOVANO TIPPER PRICES/WEIGHTS

					Plated weights (kg)					
	Pack Code	Minimum Mass (kg)*	Maximum indicative payload (kg)*	Gross Vehicle Weights (GVW) (kg)	Front axle	Rear axle	Towing weights (kg) Braked	Plated Gross Combination Weights (GCW) (kg)	Price (£) exc. VAT	On-the-road RR (£) exc. VAT
L2 H1 FWD CHASSIS CAB TIPPER EURO 6	DTEMP									
3500 2.3 (135PS) Turbo D	5DT1 QMIE	2262	1238	3500	1850	2100	2500	6000	38,170.00	39,083.33
L2 H1 RWD CHASSIS CAB TIPPER EURO V	/ld									
3500 DRW 2.3 (130PS) Turbo D	5DT1 QWIG	2544	956	3500	1850	2800	3500	7000	40,085.00	40,998.33
3500 DRW 2.3 (145PS) Turbo D S/S	5DT1 QXIG	2544	956	3500	1850	2800	3500	7000	41,195.00	42,108.33
L3 H1 RWD CHASSIS CAB TIPPER EURO V	/ld									
3500 DRW 2.3 (130PS) Turbo D	5DT1 QWIN	2658	842	3500	1850	2800	3500	7000	40,570.00	41,483.33
L3 H1 FWD CREW CAB TIPPER EURO VId	(6-seater)									
3500 2.3 (145PS) Turbo D S/S	5DTC QXIL	2446	1054	3500	1850	2100	2500	6000	40,680.00	41,593.33

S/S = Start/Stop. DRW = Dual Rear Wheels.

Please note: On-the-road recommended retail prices (RRP) include number plates and delivery to Retailer of £583.33, 12 months' Vehicle Excise Duty and new vehicle first registration fee of £55.00. Excludes fuel and insurance. Gross plated weights (including axle weights) quoted on the vehicle plate are to UK plated weight specification and must never be exceeded. Unbraked towing weight 750kg – all models. *For definitions please refer to Glossary of Terms.

MOVANO DROPSIDE PRICES/WEIGHTS

					Plated w	eights (kg)				
	Pack Code	Minimum Mass (kg)*	Maximum indicative payload (kg)*	Gross Vehicle Weights (GVW) (kg)	Front axle	Rear axle	Towing weights (kg) Braked	Plated Gross Combination Weights (GCW) (kg)	Price (£) exc. VAT	On-the-road RR (£) exc. VAT
L2 H1 FWD CHASSIS CAB DROPSIDE EUR	O 6D TEMP									
3500 2.3 (135PS) Turbo D	5DD1 QMIE	2077	1423	3500	1850	2100	2500	6000	33,220.00	34,133.33
L3 H1 FWD CHASSIS CAB DROPSIDE EUR	O 6D TEMP									
3500 2.3 (135PS) Turbo D	5DD1 QMIL	2151	1349	3500	1850	2100	2500	6000	34,220.00	35,133.33
L2 H1 RWD CHASSIS CAB DROPSIDE EUR	O VId									
3500 2.3 (130PS) Turbo D	5DD1 QWIF	2288	1212	3500	1850	2300	2500	6000	34,520.00	35,433.33
3500 DRW 2.3 (130PS) Turbo D	5DD1 QWIG	2391	1109	3500	1850	2800	3500	7000	35,135.00	36,048.33
L3 H1 RWD CHASSIS CAB DROPSIDE EUR	O VId									
3500 DRW 2.3 (145PS) Turbo D S/S	5DD1 QXIN	2442	1058	3500	1850	2800	3500	7000	37,230.00	38,143.33
L4 H1 RWD CHASSIS CAB DROPSIDE EUR	O VId									
3500 DRW 2.3 (145PS) Turbo D S/S	5DD1 QXIU	2483	1017	3500	1850	2800	3500	7000	37,930.00	38,843.33
L3 H1 FWD CREW CAB DROPSIDE EURO 6	5D TEMP									
3500 2.3 (135PS) Turbo D	5DDC QMIL	2271	1229	3500	1850	2100	2500	6000	34,620.00	35,533.33
L4 H1 RWD CREW CAB DROPSIDE EURO \	V Id									
3500 2.3 (130PS) Turbo D	5DDC QWIV	2623	877	3500	1850	2800	3500	7000	37,720.00	38,633.33
	•									

S/S = Start/Stop. DRW = Dual Rear Wheels.

Please note: On-the-road recommended retail prices (RRP) include number plates and delivery to Retailer of £583.33, 12 months' Vehicle Excise Duty and new vehicle first registration fee of £55.00. Excludes fuel and insurance. Gross plated weights (including axle weights) quoted on the vehicle plate are to UK plated weight specification and must never be exceeded. Unbraked towing weight 750kg – all models. *For definitions please refer to Glossary of Terms.

MOVANO BOX VAN PRICES/WEIGHTS

		Plated weights (kg)								
	Pack Code	Minimum Mass (kg)*	Maximum indicative payload (kg)*	Gross Vehicle Weights (GVW) (kg)	Front axle	Rear axle	Towing weights (kg) Braked	Plated Gross Combination Weights (GCW) (kg)	Price (£) exc. VAT	On-the-road RRF (£) exc. VAT
L3 H1 FWD CHASSIS CAB BOX VAN 20 cu.m EU	IRO VId									
3500 2.3 (145PS) Turbo D S/S	5DB1 QXIL	2367	1133	3500	1850	2100	2500	6000	38,560.00	39,473.33

S/S = Start/Stop.

Please note: On-the-road recommended retail prices (RRP) include number plates and delivery to Retailer of £583.33, 12 months' Vehicle Excise Duty and new vehicle first registration fee of £55.00. Excludes fuel and insurance. Gross plated weights (including axle weights) quoted on the vehicle plate are to UK plated weight specification and must never be exceeded. Unbraked towing weight 750kg - all models. *For definitions please refer to Glossary of Terms.

RP

	NEDC mpg		WLTP Fuel econom	y mpg (litres/100km) ^{##}		
	(litres/100km) [#]		Combined	Combined	CO ₂ (g/km)##
	Combined	CO₂ (g/km) [#]	Low	High	High	Low
L1 H1 FWD EDITION PANEL VAN EURO 6D TEMP						
2800 2.3 (135PS) Turbo D	41.6 (6.8)	181	30.4 (9.3)	32.1 (8.8)	243	231
3300 2.3 (135PS) Turbo D	41.6 (6.8)	180	30.1 (9.4)	31.4 (9.0)	248	236
3500 2.3 (135PS) Turbo D	41.6 (6.8)	180	29.7 (9.5)	31.0 (9.1)	250	238
3500 2.3 (150PS) Turbo D S/S	47.0 (6.0)	158	27.4 (10.3)	30.7 (9.2)	270	241
L1 H2 FWD EDITION PANEL VAN EURO 6D TEMP	·					
2800 2.3 (135PS) Turbo D	39.2 (7.2)	191	29.7 (9.5)	30.1 (9.1)	250	238
3300 2.3 (135PS) Turbo D	39.2 (7.2)	190	29.1 (9.7)	30.7 (9.2)	263	251
3500 2.3 (135PS) Turbo D	39.2 (7.2)	190	28.8 (9.8)	30.4 (9.3)	265	253
3500 2.3 (150PS) Turbo D S/S	46.3 (6.1)	161	29.4 (9.6)	30.7 (9.2)	270	247
L2 H2 FWD GRIFFIN EDITION PANEL VAN EURO 6D TEMP						
3500 2.3 (135PS) Turbo D	39.2 (7.2)	191	28.8 (9.8)	30.4 (9.3)	258	246
L2 H2 FWD EDITION PANEL VAN EURO 6D TEMP						
3300 2.3 (135PS) Turbo D	39.2 (7.2)	191	29.1 (9.7)	30.4 (9.3)	256	244
3500 2.3 (135PS) Turbo D	39.2 (7.2)	191	28.8 (9.8)	30.4 (9.3)	258	246
3500 2.3 (150PS) Turbo D S/S	46.3 (6.1)	162	29.1 (9.7)	30.7 (9.2)	254	243
3500 2.3 (180PS) Turbo D S/S Tecshift	38.2 (7.4)	194	28.2 (10.0)	29.7 (9.5)	262	250
L2 H3 FWD EDITION PANEL VAN EURO 6D TEMP						
3500 2.3 (135PS) Turbo D	37.7 (7.5)	198	28.0 (10.1)	29.4 (9.6)	264	253
3500 2.3 (150PS) Turbo D S/S	45.6 (6.2)	164	28.5 (9.9)	29.7 (9.5)	261	249
3500 2.3 (180PS) Turbo D S/S Tecshift	37.6 (7.5)	198	26.9 (10.5)	28.5 (9.9)	275	259

S/S = Start/Stop.

For fuel economy and CO₂ two sets of data are provided. All engines are validated to emissions standard Euro 6D Temp (6.2) which uses the newer WLTP cycle. This cycle is intended to be a closer representation to economy achieved in the real world and is included for this transparency. NEDC figures are not from the older cycle but in fact are a derived back-correlation calculation from the WLTP test data. Some systems and protocols such as the 2020 CO₂ target will use this figure, and hence it is included for this, and also to enable comparison to outgoing models.

*Fuel consumption data and CO₂ emission data are determined using the Worldwide harmonized Light vehicles Test Procedure (WLTP), and the relevant values are translated back to allow the comparability into NEDC, according to regulations R (EC) No. 715/2007, R (EU) No. 2017/1153 and R (EU) No. 2017/1151. The values do not take into account in particular use and driving conditions, equipment or options and may vary depending on the format of tyres. For more information on official fuel consumption and CO₂ emission values, please read the guidelines at http://vanfueldata.dft.gov.uk/

	NEDC mpg		WLTP Fuel econom	y mpg (litres/100km) ^{##}		
	(litres/100km) [#]		Combined	Combined	CO ₂ (g/km)##
	Combined	CO₂ (g/km) [#]	Low	High	High	Low
L3 H2 FWD GRIFFIN EDITION PANEL VAN EURO 6	5D TEMP					
3500 2.3 (135PS) Turbo D	38.2 (7.4)	196	28.5 (9.9)	30.1 (9.4)	260	248
L3 H2 FWD EDITION PANEL VAN EURO 6D TEMP						
3500 2.3 (135PS) Turbo D	38.2 (7.4)	196	28.5 (9.9)	30.1 (9.4)	260	248
3500 2.3 (150PS) Turbo D S/S	45.6 (6.2)	163	28.8 (9.3)	30.4 (9.8)	256	245
L3 H3 FWD EDITION PANEL VAN EURO 6D TEMP						
3500 2.3 (135PS) Turbo D	36.7 (7.7)	203	28.0 (10.1)	29.1 (9.7)	265	255
3500 2.3 (150PS) Turbo D S/S	44.8 (6.3)	165	28.2 (10.0)	29.4 (9.6)	263	252
L3 H2 RWD EDITION PANEL VAN EURO VId						
3500 2.3 (130PS) Turbo D	32.9 (8.6)	224	21.1 (13.4)	21.1 (13.4)	350	350
3500 DRW 2.3 (130PS) Turbo D	32.9 (8.6)	224	21.1 (13.4)	21.1 (13.4)	350	350
4500 DRW 2.3 (130PS) Turbo D	32.9 (8.6)	224	21.1 (13.4)	21.1 (13.4)	350	350
L3 H3 RWD EDITION PANEL VAN EURO VId						
3500 2.3 (130PS) Turbo D	32.9 (8.6)	224	21.1 (13.4)	21.1 (13.4)	350	350
3500 DRW 2.3 (130PS) Turbo D	32.9 (8.6)	224	21.1 (13.4)	21.1 (13.4)	350	350
L4 H2 RWD EDITION PANEL VAN EURO VId						
3500 2.3 (130PS) Turbo D	32.9 (8.6)	224	21.1 (13.4)	21.1 (13.4)	350	350
3500 DRW 2.3 (130PS) Turbo D	32.9 (8.6)	224	21.1 (13.4)	21.1 (13.4)	350	350
4500 DRW 2.3 (165PS) Turbo D S/S	34.9 (8.1)	211	20.3 (13.9)	20.3 (13.9)	365	365

S/S = Start/Stop. DRW = Dual Rear Wheels.

For fuel economy and CO₂ two sets of data are provided. All engines are validated to emissions standard Euro 6D Temp (6.2) which uses the newer WLTP cycle. This cycle is intended to be a closer representation to economy achieved in the real world and is included for this transparency. NEDC figures are not from the older cycle but in fact are a derived back-correlation from the WLTP test data. Some systems and protocols such as the 2020 CO₂ target will use this figure, and hence it is included for this, and also to enable comparison to outgoing models.

[#]Fuel consumption data and CO₂ emission data are determined using the Worldwide harmonized Light vehicles Test Procedure (WLTP), and the relevant values are translated back to allow the comparability into NEDC, according to regulations R (EC) No. 715/2007, R (EU) No. 2017/1153 and R (EU) No. 2017/1151. The values do not take into account in particular use and driving conditions, equipment or options and may vary depending on the format of tyres. For more information on official fuel consumption and CO₂ emission values, please read the guidelines at http://vanfueldata.dft.gov.uk/

	NEDC mpg		WLTP Fuel econom	y mpg (litres/100km) ^{##}		
	(litres/100km) [#]		Constained	C a mala in a al	CO ₂ (g/km)##
	Combined	CO₂ (g/km) [#]	Combined Low	Combined High	High	Low
L4 H3 RWD EDITION PANEL VAN EURO VId	•					
3500 2.3 (130PS) Turbo D	32.9 (8.6)	224	21.1 (13.4)	21.1 (13.4)	350	350
3500 2.3 (145PS) Turbo D S/S	38.7 (7.3)	191	20.3 (13.9)	20.3 (13.9)	365	365
3500 DRW 2.3 (130PS) Turbo D	32.9 (8.6)	224	21.1 (13.4)	21.1 (13.4)	350	350
4500 DRW 2.3 (165PS) Turbo D S/S	34.9 (8.1)	211	20.3 (13.9)	20.3 (13.9)	365	365
L2 H2 FWD EDITION DOUBLECAB EURO 6D TEMP						
3500 2.3 (135PS) Turbo D	36.7 (7.7)	202	28.8 (9.8)	29.7 (9.5)	259	251
L3 H2 FWD EDITION DOUBLECAB EURO 6D TEMP						
3500 2.3 (135PS) Turbo D	36.7 (7.7)	204	28.5 (9.9)	29.4 (9.6)	259	253
L2 H1 FWD CHASSIS CAB EURO 6D TEMP						
3500 2.3 (135PS) Turbo D	39.2 (7.2)	191	22.8 (12.4)	22.8 (12.4)	327	327
L3 H1 FWD CHASSIS CAB EURO 6D TEMP						
3500 2.3 (135PS) Turbo D	39.2 (7.2)	191	22.8 (12.4)	22.8 (12.4)	327	327
3500 2.3 (150PS) Turbo D S/S	42.8 (6.6)	175	23.0 (12.3)	22.9 (12.3)	323	323
L2 H1 RWD CHASSIS CAB EURO 6D TEMP						
3500 2.3 (130PS) Turbo D	39.2 (7.2)	224	21.1 (13.4)	21.1 (13.4)	350	350
3500 DRW 2.3 (130PS) Turbo D	39.2 (7.2)	224	21.1 (13.4)	21.1 (13.4)	350	350
4500 DRW 2.3 (165PS) Turbo D S/S	34.9 (8.1)	211	20.3 (13.9)	20.3 (13.9)	365	365

S/S = Start/Stop. DRW = Dual Rear Wheels.

For fuel economy and CO₂ two sets of data are provided. All engines are validated to emissions standard Euro 6D Temp (6.2) which uses the newer WLTP cycle. This cycle is intended to be a closer representation to economy achieved in the real world and is included for this transparency. NEDC figures are not from the older cycle but in fact are a derived back-correlation calculation from the WLTP test data. Some systems and protocols such as the 2020 CO₂ target will use this figure, and hence it is included for this, and also to enable comparison to outgoing models.

[#]Fuel consumption data and CO₂ emission data are determined using the Worldwide harmonized Light vehicles Test Procedure (WLTP), and the relevant values are translated back to allow the comparability into NEDC, according to regulations R (EC) No. 715/2007, R (EU) No. 2017/1153 and R (EU) No. 2017/1151. The values do not take into account in particular use and driving conditions, equipment or options and may vary depending on the format of tyres. For more information on official fuel consumption and CO₂ emission values, please read the guidelines at http://vanfueldata.dft.gov.uk/

	NEDC mpg		WLTP Fuel econom	y mpg (litres/100km) ^{##}		
	(litres/100km) [#]		Combined	Comphined	CO ₂ ((g/km)##
	Combined	CO₂ (g/km) [#]	Combined Low	Combined High	High	Low
L3 H1 RWD CHASSIS CAB EURO VId	•		·			
3500 2.3 (130PS) Turbo D	32.9 (8.6)	224	21.1 (13.4)	21.1 (13.4)	350	350
3500 2.3 (145PS) Turbo D S/S	38.7 (7.3)	191	20.8 (13.6)	20.8 (13.6)	256	256
3500 DRW 2.3 (130PS) Turbo D	32.9 (8.6)	224	21.1 (13.4)	21.1 (13.4)	350	350
4500 DRW 2.3 (165PS) Turbo D S/S	34.9 (8.1)	211	20.3 (13.9)	20.3 (13.9)	365	365
L4 H1 RWD CHASSIS CAB EURO VId						
3500 DRW 2.3 (130PS) Turbo D	32.9 (8.6)	224	21.1 (13.4)	21.1 (13.4)	350	350
3500 DRW 2.3 (145PS) Turbo D S/S	38.7 (7.3)	191	20.8 (13.6)	20.8 (13.6)	256	256
4500 DRW 2.3 (165PS) Turbo D S/S	34.9 (8.1)	211	20.3 (13.9)	20.3 (13.9)	365	365
L2 H1 FWD CREW CAB EURO 6D TEMP						
3500 2.3 (135PS) Turbo D	39.2 (7.2)	191	22.8 (12.4)	22.8 (12.4)	327	327
L3 H1 FWD CREW CAB EURO 6D TEMP						
3500 2.3 (135PS) Turbo D	39.2 (7.2)	191	22.8 (12.4)	22.8 (12.4)	327	327
L3 H1 RWD CREW CAB EURO VId						
3500 2.3 (130PS) Turbo D	39.2 (7.2)	224	21.1 (13.4)	21.1 (13.4)	350	350
3500 DRW 2.3 (130PS) Turbo D	39.2 (7.2)	224	21.1 (13.4)	21.1 (13.4)	350	350
L4 H1 RWD CREW CAB EURO VId						
3500 DRW 2.3 (130PS) Turbo D	39.2 (7.2)	224	21.1 (13.4)	21.1 (13.4)	350	350

S/S = Start/Stop. DRW = Dual Rear Wheels.

For fuel economy and CO₂ two sets of data are provided. All engines are validated to emissions standard Euro 6D Temp (6.2) which uses the newer WLTP cycle. This cycle is intended to be a closer representation to economy achieved in the real world and is included for this transparency. NEDC figures are not from the older cycle but in fact are a derived back-correlation calculation from the WLTP test data. Some systems and protocols such as the 2020 CO₂ target will use this figure, and hence it is included for this, and also to enable comparison to outgoing models.

[#]Fuel consumption data and CO₂ emission data are determined using the Worldwide harmonized Light vehicles Test Procedure (WLTP), and the relevant values are translated back to allow the comparability into NEDC, according to regulations R (EC) No. 715/2007, R (EU) No. 2017/1153 and R (EU) No. 2017/1151. The values do not take into account in particular use and driving conditions, equipment or options and may vary depending on the format of tyres. For more information on official fuel consumption and CO₂ emission values, please read the guidelines at http://vanfueldata.dft.gov.uk/

	NEDC mpg		WLTP Fuel econom	y mpg (litres/100km) ^{##}		
	(litres/100km) [#]		Combined	Combined		g/km)##
	Combined	CO₂ (g/km) [#]	Low	High	High	Low
L3 H1 FWD PLATFORM CAB EURO 6D TEMP						
3500 2.3 (135PS) Turbo D	39.2 (7.2)	191	22.8 (12.4)	22.8 (12.4)	327	327
3500 2.3 (150PS) Turbo D S/S	42.8 (6.6)	175	23.0 (12.3)	23.0 (12.3)	323	323
L3 H2 FWD PLATFORM CAB EURO 6D TEMP						
3500 2.3 (150PS) Turbo D S/S	42.8 (6.6)	175	23.0 (12.3)	23.0 (12.3)	323	323
L2 H1 FWD CHASSIS CAB TIPPER EURO 6D TEMP						
3500 2.3 (135PS) Turbo D	39.2 (7.2)	191	22.8 (12.4)	22.8 (12.4)	327	327
L2 H1 RWD CHASSIS CAB TIPPER EURO VId						
3500 DRW 2.3 (130PS) Turbo D	32.9 (8.6)	224	_	_	_	_
3500 DRW 2.3 (145PS) Turbo D S/S	38.7 (7.3)	191	_	_	_	_
L3 H1 RWD CHASSIS CAB TIPPER EURO VId						
3500 DRW 2.3 (130PS) Turbo D	32.9 (8.6)	224	_	_	_	_
L3 H1 FWD CREW CAB TIPPER EURO 6D TEMP (6-seate	r)					
3500 2.3 (150PS) Turbo D S/S	38.7 (7.3)	191	_	_	_	_
L2 H1 FWD CHASSIS CAB DROPSIDE EURO 6D TEMP						
3500 2.3 (135PS) Turbo D	39.2 (7.2)	191	22.8 (12.4)	22.8 (12.4)	327	327
L3 H1 FWD CHASSIS CAB DROPSIDE EURO 6D TEMP	·					
3500 2.3 (135PS) Turbo D	39.2 (7.2)	191	22.8 (12.4)	22.8 (12.4)	327	327

S/S = Start/Stop. DRW = Dual Rear Wheels.

For fuel economy and CO₂ two sets of data are provided. All engines are validated to emissions standard Euro 6D Temp (6.2) which uses the newer WLTP cycle. This cycle is intended to be a closer representation to economy achieved in the real world and is included for this transparency. NEDC figures are not from the older cycle but in fact are a derived back-correlation from the WLTP test data. Some systems and protocols such as the 2020 CO₂ target will use this figure, and hence it is included for this, and also to enable comparison to outgoing models.

[#]Fuel consumption data and CO₂ emission data are determined using the Worldwide harmonized Light vehicles Test Procedure (WLTP), and the relevant values are translated back to allow the comparability into NEDC, according to regulations R (EC) No. 715/2007, R (EU) No. 2017/1153 and R (EU) No. 2017/1151. The values do not take into account in particular use and driving conditions, equipment or options and may vary depending on the format of tyres. For more information on official fuel consumption and CO₂ emission values, please read the guidelines at http://vanfueldata.dft.gov.uk/

	NEDC mpg		WLTP Fuel econom	y mpg (litres/100km) ^{##}		
	(litres/100km) [#]		Combined	Combined	CO ₂ (g/km) ^{##}	
	Combined	CO ₂ (g/km) [#]	Low	High	High	Low
L2 H1 RWD CHASSIS CAB DROPSIDE EURO VId	·					
3500 2.3 (130PS) Turbo D	32.9 (8.6)	224	21.1 (13.4)	21.1 (13.4)	350	350
3500 DRW 2.3 (130PS) Turbo D	32.9 (8.6)	224	21.1 (13.4)	21.1 (13.4)	350	350
L3 H1 RWD CHASSIS CAB DROPSIDE EURO VId						
3500 DRW 2.3 (145PS) Turbo D S/S	38.7 (7.3)	191	20.8 (13.6)	20.8 (13.6)	256	256
L4 H1 RWD CHASSIS CAB DROPSIDE EURO VId						
3500 DRW 2.3 (145PS) Turbo D S/S	38.7 (7.3)	191	20.8 (13.6)	20.8 (13.6)	256	256
L3 H1 FWD CREW CAB DROPSIDE EURO 6D TEMP						
3500 2.3 (135PS) Turbo D	39.2 (7.2)	191	22.8 (12.4)	22.8 (12.4)	327	327
L4 H1 RWD CREW CAB DROPSIDE EURO VId						
3500 2.3 (130PS) Turbo D	tba	tba	_	_	_	_
L3 H1 FWD CHASSIS CAB BOX VAN 20 cu.m EURO VId						
3500 DRW 2.3 (145PS) Turbo D	38.7 (7.3)	191	22.1 (12.8)	22.1 (12.8)	336	336
	· · ·		·			

S/S = Start/Stop. DRW = Dual Rear Wheels.

For fuel economy and CO₂ two sets of data are provided. All engines are validated to emissions standard Euro 6D Temp (6.2) which uses the newer WLTP cycle. This cycle is intended to be a closer representation to economy achieved in the real world and is included for this transparency. NEDC figures are not from the older cycle but in fact are a derived back-correlation calculation from the WLTP test data. Some systems and protocols such as the 2020 CO₂ target will use this figure, and hence it is included for this, and also to enable comparison to outgoing models.

[#]Fuel consumption data and CO₂ emission data are determined using the Worldwide harmonized Light vehicles Test Procedure (WLTP), and the relevant values are translated back to allow the comparability into NEDC, according to regulations R (EC) No. 715/2007, R (EU) No. 2017/1153 and R (EU) No. 2017/1151. The values do not take into account in particular use and driving conditions, equipment or options and may vary depending on the format of tyres. For more information on official fuel consumption and CO₂ emission values, please read the guidelines at http://vanfueldata.dft.gov.uk/

FEATURES/OPTIONS

SAFETY

Driver/passenger airbags

• Driver's airbag

• Front passengers' airbag with deactivation switch – Not available with Convenience Pack option.

Stability

 Electronic Stability Programme-plus (ESP-plus) with traction control and side wind assist – Works in and engine systems to keep the vehicle stable in many different situations. ESP monitors a variety of lose traction, it can then immediately respond by varying the brake pressure between up to three who the loss of traction and improve stability.

Braking

- Four-channel Anti-lock Braking System (ABS) Prevents the vehicle's wheels from locking up under pressure at the appropriate wheel, ensuring that you can maintain control of the steering.
- Emergency brake assist When emergency braking is detected the vehicle Automatically applies the
- Electronic brakeforce distribution Automatically apportions the optimum braking force to each whe
- Hill start assist Briefly maintains rear brake pressure to stop the vehicle rolling back on an incline.

Advanced emergency brake assist

- Standard on RWD DRW 4500 models.

Advanced Safety Assist Pack

• High beam headlight assist • Lane departure warning • Side blind spot alert

Bulkhead

- Full-height steel bulkhead without window Standard on Panel Van/optional on Platform Cab mode
- Full-height ABS plastic bulkhead with window Doublecab only.
- Full-height steel bulkhead with window
- Standard on Chassis/Crew Cab models. Optional on Panel Van/Platform Cab models.

	Option code	Edition	Griffin Edition	Price (£) exc. VAT	Price (£ inc. VA
		•	•		
	AK5	0		260.00	312.00
n conjunction with the vehicle's electronic braking of inputs to determine when the vehicle starts to heels and adjust the engine output to help correct		•	•		
r heavy braking by momentarily reducing brake ne maximum possible braking assistance. heel.		•	•		
		•	•		
	XiFJ	0		550.00	660.00
els.	AX6	0	•	135.00	162.00
	AX9	0		50.00	60.00



FEATURES/OPTIONS

SECURITY

Standard security features

• Electronic engine deadlock immobiliser • Steering column lock • Secure fuel filler flap

Internal lockable rear and sliding side-access doors
 Under-floor spare wheel storage
 Wind down only when rear doors opened. Standard on Panel Van/Doublecab.

Remote control door locking (features depending on body type)

• Selective door locking • Two keys with integral remote • Door deadlocks

• Third key with integral remote

Security alarm system

• Engine compartment protection • Ultrasonic detectors in load area • Siren • Thatcham Category 1 ap

- Not available on Platform Cab models.

	Option code	Edition	Griffin Edition	Price (£) exc. VAT	Price (£ inc. VA
		•	•		
		•			
		•	•		
	K69	0		60.00	72.00
approved (TCL1-101/1103)	UA6	0	•	370.00	444.00



HEATING AND VENTILATION

Cab heating

• Four-speed fan • Illuminated controls • Four adjustable facia vents • Windscreen demist vents • Side

Air conditioning

• Air recirculation facility • Pollen filter • Illuminated controls • Chilled glovebox facility

CABIN STORAGE

Accessory sockets

12-volt accessory socket beside gear lever

Facia storage

- Driver's coin, ticket and card holder Driver's oddments storage Lidded glovebox (11-litre capacity)
- Central drinks holder Front passenger semi-covered document tray

Front door pockets

• Large door pocket with capacity for a 2-litre drink bottle • Oddments pocket

Additional storage

• Overhead storage shelf

Please note: The air conditioning in vehicles with N1, N2 or M2 type approval relies upon fluorinated greenhouse gases (R134a) for its functioning. The front system contains a quantity of overall 580g of R 134a, which corresponds to a CO₂ equivalent of 0.83 tons. The front and rear system in versions with up to 9-seats contains a quantity of overall 1,100g of R 134a, which corresponds to a CO₂ equivalent of 1.57 tons. The front and rear system in versions with more than 16-seats contains a quantity of overall 1,700g of R 134a, which corresponds to a CO₂ equivalent of 2.43 tons. The global warming potential amounts to 1430. Information acc. to R (EU) No. 517/2014.

• = Standard equipment. O = Optional at extra cost.

Option code	Edition	Griffin Edition	Price (£) exc. VAT	Price (£ inc. VA
	•	•		
C60	0	•	700.00	840.00
	•	•		
	•	•		
	•	•		
	•	•		
	code	C60 O	code й Ю й • • • C60 O • • • • • • • • • • • • • • • • • • •	• • C60 O • 700.00 • • • • • • • • • • • • • • • • • • • •





COMFORT AND SEATING

Comfort

- Height-adjustable steering wheel Facia-mounted gear lever
- Floor-mounted handbrake lever Pulse cloth seat trim
- Vinyl floor covering Inertia-reel lap and diagonal seatbelts
- Height-adjustable outer front seatbelts

Vinyl seat trim

 Grey vinyl seat trim – Not available on Doublecab models or with Convenience Pack/air-suspended di dual front passengers' multi-function office bench seat.

Driver's seat

• Height • Reach • Backrest recline • Height-adjustable padded head restraint • Driver's seat armrest

'Comfort' driver's seat

- Lumbar adjustment Height Reach Backrest recline
- Height-adjustable padded head restraint Centre fold-away armrest
- Not available on L4 R3500 DRW Dropside models.

Dual front passengers' bench seat (standard on Panel Van models)

- Fixed position bench seat and backrest
- Height-adjustable outer front padded head restraint
- Fixed centre seat padded head restraint
- Not available on L3 H1 F3500 Crew Cab Tipper models.

Dual front passengers' multi-function office bench seat (standard on Doublecab models)

- Dual front passengers' bench seat
- Centre seat features flat-folding backrest with twin drinks holders, flat work surface and swivelling tra
- Underseat storage
- Not available on L3 H1 F3500 Crew Cab Tipper models.

	Option code	Edition	Griffin Edition	Price (£) exc. VAT	Price (£ inc. VA
		•	•		
driver's seat options/	TAVX	0		50.00	60.00
t					
	B21	0	•	135.00	162.00
		•	•		
ray					



COMFORT AND SEATING CONTINUED

Single front passenger's seat (standard on L3H1 F3500 Crew Cab Tipper models)

- Reach Backrest recline Height-adjustable padded head restraint
- Not available with Convenience Pack option.


Convenience Pack (Panel Van)

- 'Comfort' driver's seat with armrest and lumbar support
- Multi-function office bench seat with folding seat back on centre passenger seat including swivellin tilt forward seat cushions with underseat storage
- Retractable A4 facia document clip 'One-touch down' facility for driver's electrically operated wind
- Bulkhead soundproofing
- Not available when single front passenger's seat, front passengers' airbag or vinyl seat trim are spec

Doublecab rear seating

- Four-individually contoured rear seats Inertia-reel lap and diagonal seatbelts Padded head restrai
- Integrated storage nets and cup holders Full-length tray under rear seat cushion

	Option code	Edition	Griffin Edition	Price (£) exc. VAT	Price (£ inc. VA
	AE1	0		60.00	72.00
ing work tray and ndow ecified.	XHIA	Ο		450.00	540.00
aints		•			



DRIVER ASSISTANCE

Windscreen wipers

• Rain-sensitive windscreen wipers • Electric screenwash

Parking assistance

• Surround rear vision – Panel Van/Doublecab models.

• Front and rear parking distance sensors – Not available on Chassis/Crew/Platform Cab models or dei

• Rear-view camera • Front and rear parking distance sensors – Not available on Chassis/Crew/Platfor

• Rear parking distance sensors – Not available on Chassis/Crew/Platform Cab models or derivatives.

• Nearside blind spot/junction mirror located in front passenger sunvisor

Cruise control, speed limiter and multi-function trip computer

• Cruise control • Trip odometer • Vehicle range based on remaining fuel • Average speed

• Average fuel economy • Instantaneous fuel economy • Driving time

Speed limiter – These are factory-fitted speed limiters that cannot be adjusted by driver.

• Choice of three speeds: 56mph/62mph/68mph – 56mph speed limiter standard on RWD DRW 4500

	Option code	Edition	Griffin Edition	Price (£) exc. VAT	Price (£ inc. VA
			•		
	5J6	0		850.00	1,020.0
erivatives.	UD5	0		300.00	360.00
orm Cab models or derivatives.	UE5	0		450.00	540.00
•	UD7	0		275.00	330.00
	K34	0	•	260.00	312.00
0 models.	KYJ (56mph) KYK (62mph) KYL (68mph)	0		85.00	102.00



00

00

00

00

00

00

DRIVER INFORMATION

Instrumentation

- Speedometer Rev counter Digital fuel gauge with low fuel warning light
- Coolant temperature gauge with warning light

ECO features

• Shift-up indicator (manual models) – Indicates when to change gear for optimum fuel economy

Driver information display

- Monochrome display located in instrument cluster Odometer Service-due indicator
- Displays trip computer data (when fitted)

Central facia display

- Audio information Digital clock with Automatic RDS time adjustment Outside air temperature wit
- Additional features and location dependent on infotainment unit (see Infotainment for details)

Warning indicators

• Low oil level, low brake fluid, brake pad wear, battery, fuel filter, low AdBlue® level, seatbelt warning an

Smart digital tachograph

- CANbus interface Odometer display is changed from miles to kilometres
- Standard on RWD DRW 4500 models.
- Important: The digital tachograph must be specified at time of ordering as it cannot be fitted retrosp Option price does not include calibration which must be carried out at an approved tachograph cent 14 days of the vehicle's registration. Please note: The legislation regarding the use of tachographs is of and operators should seek independent advice or speak to the Commercial Vehicle specialist at you Retailer to ensure compliance. Alternatively your local DVLA office will also be able to provide clarific the relevant legislation.

	Option code	Edition	Griffin Edition	Price (£) exc. VAT	Price (£ inc. VA
		•	•		
		•			
		•	•		
vith ice warning function		•	•		
and doors open		•	•		
spectively. ntre within s complex ur Vauxhall fication of	TGF	Ο		535.00	642.00



INFOTAINMENT

CD 16 BT USB

Onboard features:

DAB digital radio
 AM/FM stereo radio with 18-station presets
 CD/MP3 CD player
 High-level displayed

Media connections:

• USB connection with iPod control • Aux-in socket • Bluetooth® audio streaming (A2DP Profile)

Mobile phone portal:

• Bluetooth® connectivity • Vehicle microphone • Phone book access – Contacts/last calls/missed cal

Multimedia Navi Pro

Onboard features:

- •7-inch colour touchscreen AM/FM stereo radio with 15 Station presets DAB Digital radio RDS wi
- Four speakers (eight on Doublecab models)

Navigation features:

- Satellite navigation system 3D street level mapping European coverage Structured or one-box
- Eco routing Map updates via USB

Wi-fi enabled connected navigation features:

• Local weather information • Nearby fuel station display • Local address search and contact info for

Media connections:

• USB connection with iPod control • Bluetooth® A2DP audio streaming (Advanced Audio Distribution

Mobile phone portal:

- Bluetooth[®] connectivity Handsfree calls via steering wheel controls Vehicle microphone
- Phone book access Contacts/last calls/missed calls etc. are mirrored on the display and are easily n (features dependent on mobile phone).

Smartphone interface:

- Apple CarPlay
- Android Auto[™] Smartphone projection that allows operations via voice command, touchscreen an

• Steering column mounted audio controls • Flexible roof-mounted aerial

	Option code	Edition	Griffin Edition	Price (£) exc. VAT	Price (£) inc. VAT
ay • RDS with Traffic Programme • Two 15-watt speakers		•			
alls etc. (features dependent on mobile phone)					
with Traffic Programme • 20 watts per channel output a destination entry • Points-of-interest search r points of interest on Profile)	10R	Ο		760.00	912.00
nd buttons to control apps and music playback.					



LOAD ACCESS

Nearside access

Nearside side-access door:

- Nearside sliding side-access door Unglazed
- Standard on Panel Van.

Nearside side-access door with fixed windows:

- Fixed window to standard nearside sliding side-access door (£200)
- Fixed window to opposite offside body panel (£165)
- Standard on Doublecab.

Nearside side-access door with sliding windows:

- Sliding window to standard nearside sliding side-access door (£335)
- Sliding window to opposite offside body panel (£335)

Offside access

Offside side-access door:

- Offside sliding side-access door Unglazed
- Panel Van only.

Offside side-access door with fixed windows:

- Fixed window to standard nearside sliding side-access door (£200)
- Offside side-access door (£310)
- Fixed window to offside side-access door (£165)

Offside side-access door with sliding windows:

- Sliding window to standard nearside sliding side-access door (£335)
- Offside side-access door (£310)
- Sliding window to offside side-access door (£335)

Option code	Edition	Griffin Edition	Price (£) exc. VAT	Price (£ inc. VA
	•	•		
			365.00	438.00
			670.00	804.00
			310.00	372.00
			675.00	810.00
			980.00	1,176.00



EFFECTIVE 7 APRIL 2021 MOVANO MODEL YEAR 2021B

FEATURES/OPTIONS

LOAD ACCESS CONTINUED

Rear access

Rear solid doors:

- Twin rear doors 90°/180° opening
- Twin rear doors 270° opening
- Not available on L1 models

Rear glazed doors:

- Glazed rear doors 90°/180° opening
- Heated rear windows Only available with glazed rear doors.

Glazed Pack

- Fixed window to standard nearside side-access door Fixed window to opposite offside body panel
- Rear glazed doors Rear glazed side panels

	Option code	Edition	Griffin Edition	Price (£) exc. VAT	Price (£ inc. VA
		•	•		
	7U4	0		285.00	342.00
	J1X	0		110.00	132.00
	C49	0		110.00	132.00
el	A10	0		430.00	516.00



LOAD RESTRAINT

Load anchorage

- Fixed floor-mounted load restraint lashing eyes (L1 models x 6, L2/L3 models x 8, L4 models x 10)
- Nearside/offside rear door column load restraint lashing eyes

Load lining

- Full-height plywood load lining
- Plywood wheel arch protection
- Not available with glazed side-access door(s). Only available with resin-coated plywood load floor cov

• Resin-coated plywood load floor covering – Panel Van only.

Illuminated load area

• = Standard equipment. O = Optional at extra cost.

	Option code	Edition	Griffin Edition	Price (£) exc. VAT	Price (£) inc. VAT
		•	•		
		L1 H1 O		590.00	708.00
	N20	L1 H2 ()		600.00	720.00
overing.		L2 ()		615.00	738.00
		L3 ()		630.00	756.00
		L4 ()		780.00	936.00
	DCO	L1/L2 ()		330.00	396.00
	B68	L3/L4 ()		370.00	444.00



EXTERIOR CONVENIENCE/STYLING

Exterior features

• Integral steps in front bumper • Laminated windscreen • Body side-protection mouldings

- Front and rear mudflaps
- Rear bumper with integral step Standard on RWD/RWD DRW Panel Van/Doublecab models. Optional on FWD Panel Van/Doublecab models.

Windows

• Electrically operated front windows

Door mirrors

- Foldable electrically adjustable/heated door mirrors
- Wide-angle mirror on driver's side Integrated side-repeat indicators

Extendable door mirrors (Chassis, Crew and Platform Cab)

• Long arm exterior mirrors – Long arm exterior mirrors should be applied to any vehicle with an overall width of 2.17 to 2.35 metres.

Paint finish

• Special paint – Restrictions apply, please consult your Retailer for details.

EXTERIOR LIGHTING

Standard lighting

- Automatic lighting control with tunnel detection Lights-on audible warning Manual headlight bea
- Hazard warning lights Rear fog lights Centre rear brake light (excluding Chassis/Crew/Platform Ca
- Side-repeater in exterior mirrors
- Front fog lights Standard on 4500 models.

	Option code	Edition	Griffin Edition	Price (£) exc. VAT	Price (£) inc. VAT
		•	•		
	Q8H	0		80.00	96.00
	VF6	0		260.00	312.00
		•	•		
		•	•		
	DBE	0		85.00	102.00
		0		At extra cost	
eam levelling • Twin reversing lights Cab models or derivatives)		•	•		
	T3U	0		105.00	126.00



MECHANICAL

Transmission

Six-speed manual gearbox:

FWD models: • Transverse engine/gearbox • L1/L2/L3 models RWD/RWD DRW models: • Longitudinal engine/gearbox • L3/L4 models

Tecshift six-speed transmission:

Tecshift transmission adds electronic control for both the clutch and gear selection to the standard six

- Electronic clutch control Tecshift Automatically operates the clutch, meaning that there is no clutcl the vehicle can be driven by an 'Automatic-only' driving licence holder.
- Electronic gear selection Tecshift also controls gear selection, leaving the driver with two gear-shift
- Automatic or manual.
- Automatic mode The driver selects forward or reverse gear and Tecshift does everything else, just
- Manual mode The driver can change gear sequentially by pushing the lever forward (higher gear) or
- A 'kickdown' function Going through two or more gears is also possible in manual mode

Steering

• Power-assisted rack and pinion system • Turns lock-to-lock: 3.7

Turning circles	Kerb-to-kerb	Wall-to-wall
FWD L1	12.0m (39.3ft.)	12.5m (41.0ft.)
FWD/RWD/RWD DRW L2	13.6m (44.6ft.)	14.1m (46.2ft.)
FWD L3	15.7m (51.5ft.)	16.2m (53.1ft.)
RWD/RWD DRW L3	13.6m (44.6ft.)	14.1m (46.2ft.)
RWD/RWD DRW L4	15.7m (51.5ft.)	16.2m (53.1ft.)

Brakes

Front ventilated disc brakes:

• FWD/RWD/RWD DRW: 302mm x 28mm

Rear disc brakes:

• FWD/RWD: 305mm x 12mm • RWD DRW: 305mm x 18mm

• = Standard equipment. O = Optional at extra cost.

	Option code	Edition	Griffin Edition	Price (£) exc. VAT	Price (£ inc. VA
		•	•		
six speed transmission. ch pedal and fting options. c like an Automatic gearbox. or pulling it backwards (lower gear).		Ο		See pric	e pages
		•	•		



MECHANICAL CONTINUED

Fuel tank

• 80 litres (17.6 gallons) capacity

• 105 litres (23.1 gallons) capacity – Not available on Core Conversions (excluding L3 Box)

AdBlue[®] tank

• 26 litres (5.7 gallons) capacity

Towing

- Tow bar with 13-pin electrics (does not suit trailers with LED lights) Trailer stability programme
- Unless specific exemptions apply, vehicles operated with a trailer, where the combined weight of the trailer and payload exceeds 3500kg, require a digital tachograph. For trailers with LED lights use gen Vauxhall Accessory tow bars which also include trailer stability programme. Not available on Aluminin Tipper L4 H1 RWD Crew Cab DRW models.

Electrical

• 95Ah maintenance-free battery (105Ah on Tecshift models) • 185A alternator

• Second battery - Requires six-pin electrical connector. Not available with single passenger seat options

CANbus interface

Allows the vehicle's electrical systems to integrate with additional equipment – Standard on RWD DRW 4500 models.

Six-pin electrical connector for conversions

- Standard on Dropside/Tipper.

	Option code	Edition	Griffin Edition	Price (£) exc. VAT	Price (£ inc. VA
		•	•		
	NH7	0		110.00	132.00
		•	•		
e vehicle, enuine nium	VR2/VTO	0		385.00	462.00
		•	•		
ns, spare wheel or Convenience Pack on FWD models.	OBC	0		485.00	582.00
	KC6	0		135.00	162.00
	KPD	0		60.00	72.00



MECHANICAL CONTINUED

Front suspension

• MacPherson type • Independent double wishbones • Coil springs • Telescopic dampers

Rear suspension

Tubular axle • Telescopic dampers • Variable rate leaf springs
FWD models: • Single leaf springs • Single rear wheels
RWD models: • Double leaf springs • Single rear wheels
RWD DRW models: • Triple leaf springs • Twin rear wheels

Body Conversion Pack A (Chassis Cab)

• Extended wiring loom • Six-pin connector for conversions • 16-pin connector for cab-based conversions

Body Conversion Pack B (Crew and Platform Cab)

• Extended wiring loom • Six-pin connector for conversions

Image: State of the state		Option code	Edition	Griffin Edition	Price (£) exc. VAT	Price (£ inc. VA
			•	•		
XZCM O 95.00 114.00			•	•		
XZCM O 95.00 114.00						
ersions	ersions	XZCM	0		95.00	114.00
XZCN O 60.00 72.00		XZCN	0		60.00	72.00





ADDITIONAL FEATURES

Tipper

Tipper assembly:

- Five-stage chrome-plated underfloor ram Sliding and internal self-lubricating components made of
- Anti-vibration Teflon plates on a secondary frame

Tipper deck:

- Steel platform, powder coated in dark grey Integrated cabin protection and ladder rack
- 400mm anodised aluminium removable side and rear alloy panels with recessed hinges
- Top and bottom hinged rear panel Recessed side and tailboard operating levers
- Removable rear posts Galvanised fixing bolts Automatically releasing rear panel during the rear til
- Frame and cross-members in edged galvanised sheet

Electrics:

- Audible warning during operation Fused power supply with isolator switch Electro/hydraulic power
- Side lights where required Remote control on wander lead located behind driver's seat

Exterior:

- Additional half-height tool box on L3 Chassis Cab Tipper models (2100 x 650 x 750mm) Rear mudfla
- Side-protection under-run bars 4500 models only.

Load restraint:

• Eight integrated load lashing points conforming to DIN 75410 standards

Dropside

Exterior:

- Plywood load floor with non-slip resin surface coating Integrated cabin protection and ladder rack
- 400mm anodised aluminium removable side and rear alloy panels with recessed hinges Removable
- Integrated load lashing rings conforming to DIN 75410 standards Rear mudguards Galvanised fixir
- Side lights where required Frame and cross-members in edged galvanised sheet Side-protection

Box Van

Interior/exterior:

- Polyester lightweight box with smooth external appearance Aluminium frame Long arm exterior n
- •18mm plywood covered anti-slip floor Twin rear 270° opening aluminium doors Folding rear step f

Rear roller shutter door

• = Standard equipment. O = Optional at extra cost.

	Option code	Edition	Griffin Edition	Price (£) exc. VAT	Price (£ inc. VA
of reinforced nylon and Teflon					
tipping phase		•			
ver pack					
flaps					
c le rear posts king bolts n under-run bars – 4500 models only.		•			
mirrors fitted to offside		•			
	D5W	0		760.00	912.00



EXTERIOR COLOURS



The colours reproduced may vary slightly from the actual paint colour. As a result they should be used as a guide only. Your Vauxhall Retailer has a comprehensive display of our paint samples. On Cab and Conversion variants the colours illustrated apply to the vehicle cab only.

• = Standard equipment. O = Optional at extra cost.

		Edition	Griffin Edition	Price (£) exc. VAT	Price (£) inc. VAT
<mark>rthSeaBlue_24U</mark>	North Sea Blue (24U)				
_COL_SlateGrey_GGL	Slate Grey (GGL)		•		
ndarinOrange_99U	Mandarin Orange (99U)	0		317.00	380.40
arlBlack_GUK	Pearl Black metallic (GUK)	Ο		625.00	750.00



EFFECTIVE 7 APRIL 2021 MOVANO MODEL YEAR 2021B

WHEELS AND TYRES

FWD 2800/FWD 3300 models

- 6.5J x 16-inch steel wheels
- 215/65 R 16 tyres
- Full-size spare wheel
- Wheel centre covers

FWD 3500 models

- 6.5J x 16-inch steel wheels
- 225/65 R 16 tyres
- Full-size spare wheel
- Wheel centre covers

RWD 3500 models

- 7J x 16-inch steel wheels
- 235/65 R 16 tyres
- Full-size spare wheel
- Wheel centre covers

RWD DRW 3500/RWD DRW 4500 models

- 5.5J x 16-inch steel wheels
- 195/75 R 16 tyres
- Twin rear wheels
- Full-size spare wheel

Option code	Edition	Griffin Edition	Price (£) exc. VAT	Price (£ inc. VA
	•			
	•	•		
	•			
	•			



WHEELS AND TYRES

All-season tyres – Continental Vanco Four Season 2

FWD models only: 225/65 R 16 – Not available on FWD 2800 models.

Full-diameter wheel covers

- Not available on RWD DRW models.

Tyre inflation kit in lieu of spare wheel

- Not available on RWD/RWD DRW models.

Tyre Rating

	Fuel efficiency	Wet grip	External	noise
Tyre size	group	performance	Measured (dB)	Group
195/75 R 16	В	В	72	
215/65 R 16	В	В	71	((-))
225/65 R 16	B-E	B-C	70	
235/65 R 16	C-E	В	70	((- +))

Tyre rating according to EU Regulation 1222/2009

Option code	Edition	Griffin Edition	Price (£) exc. VAT	Price (£) inc. VAT
NRK	0		360.00	432.00
QP9	0		60.00	72.00
WTC	N/C	N/C	No-cos	t option

(£) ΆΤ

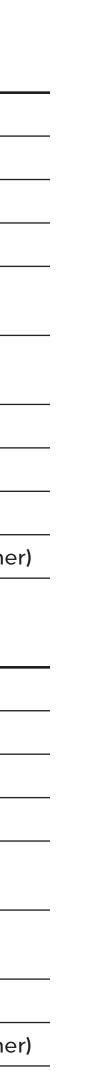
DIESEL ENGINES

Engine (Front-wheel drive models)	els) 2.3 (135PS) Turbo D BlueInjection 2.3 (150PS) Turbo D BlueInjection with S/S		2.3 (180PS) Turbo D BlueInjection with S/S
Capacity	2298cc	2298cc	2298cc
Maximum power	135PS (99kW) @ 3500rpm	150PS (110kW)	180PS (132kW) @ 3500rpm
Maximum torque	360Nm (266 lb.ft.) @ 1600rpm	385Nm (284 lb.ft.) @ 1750rpm	400Nm (295 lb.ft.) @ 1500-2750rpm
Configuration	4 cylinders, 4 valves per cylinder, double overhead camshafts	4 cylinders, 4 valves per cylinder, double overhead camshafts	4 cylinders, 4 valves per cylinder, double overhead camshafts
Fuel/induction system	Twin variable geometry turbochargers with intercoolers. Common rail fuel injection	Twin variable geometry turbochargers with intercoolers. Common rail fuel injection	Twin variable geometry turbochargers with intercoolers. Common rail fuel injection
Emission compliance	Euro 6D TEMP	Euro 6D TEMP	Euro 6D TEMP
WLTP fuel economy range – mpg (l/100km)	26.9 (10.5) – 31.4 (9.0)	27.4 (10.3) – 32.2 (8.8)	26.9 (10.5) – 31.4 (9.0)
WLTP CO_2 emission range – g/km	276 – 236	270 – 230	277 – 235
Service interval	25,000 miles or two years (whichever occurs sooner)	25,000 miles or two years (whichever occurs sooner)	25,000 miles or two years (whichever occurs sooner)

Engine (Rear-wheel drive models*)	2.3 (130PS) Turbo D BlueInjection	2.3 (145PS) Turbo D BlueInjection with S/S	2.3 (165PS) Turbo D BlueInjection with S/S
Capacity	2298cc	2298cc	2298cc
Maximum power	130PS (96kW) @ 3500rpm	145PS (107kW) @ 3500rpm	165PS (120kW)
Maximum torque	330Nm (243 lb.ft.) @ 1500rpm	360Nm (266 lb.ft.) @ 1500rpm	380Nm (266 lb.ft.) @ 2000rpm
Configuration	4 cylinders, 4 valves per cylinder, double overhead camshafts	4 cylinders, 4 valves per cylinder, double overhead camshafts	4 cylinders, 4 valves per cylinder, double overhead camshafts
Fuel/induction system	Twin variable geometry turbochargers with intercoolers. Common rail fuel injection	Twin variable geometry turbochargers with intercoolers. Common rail fuel injection	Twin variable geometry turbochargers with intercoolers. Common rail fuel injection
Emission compliance	EuroVId	EuroVId	EuroVId
Service interval	25,000 miles or two years (whichever occurs sooner)	25,000 miles or two years (whichever occurs sooner)	25,000 miles or two years (whichever occurs sooner)


S/S = Start/Stop. *RWD heavy-duty engines have no requirement to comply with WLTP legislation.

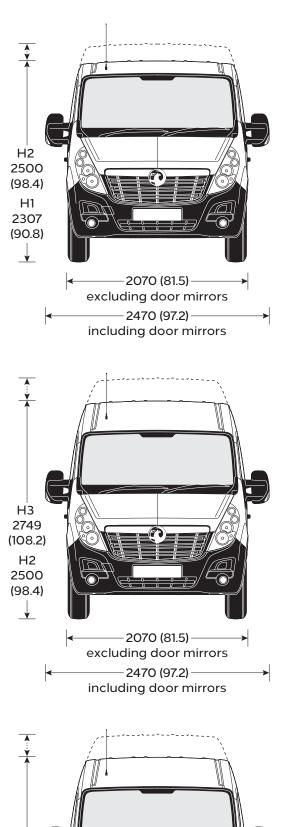
Vehicles with BlueInjection technology will need regular AdBlue[®] top-ups also between servicing requirements. An indicator integrated into the on-board computer will warn you when you need to top up. More information under www.vauxhall.co.uk/adblue In accordance with regulations R (EC) No. 715/2007 and R (EC) No. 692/2008 (in the versions respectively applicable).



MOVANO FWD PANEL VAN SPECIFICATIONS

Loadspace Dimensions			L1	L	.2	L3
Maximum length			2583 (101.7)	3083	(121.4)	3733 (147.0)
Maximum width		1765 (69.5)	1765	(69.5)	1765 (69.5)	
Width between wheel arches		1380 (54.3)	1380	(54.3)	1380 (54.3)	
Maximum height – H1		1700 (66.9)	-	-	-	
Maximum height – H2		1894 (74.6)	1894	(74.6)	1894 (74.6)	
Maximum height – H3	um height – H3 – 2144 (84.4)		(84.4)	2144 (84.4)		
Loadspace Access						
Side door aperture heig	ht – H1		1581 (62.2)	-	_	_
Side door aperture heig	ht – H2/H3		1780 (70.1)	1780	(70.1)	1780 (70.1)
Side door aperture widt	h		1050 (41.3)	1270	(50.0)	1270 (50.0)
Rear door aperture heig	ht – H1		1627 (64.0)	-	_	_
Rear door aperture heig	ht – H2/H3		1820 (71.7)	1820	(71.7)	1820 (71.7)
Rear door aperture widt	h		1577 (62.1)	1577	(62.1)	1577 (62.1)
Loading height (unladen)		563 (22.2)	2) 562 (22.1)		557 (21.9)
	L1 H1	L1 H2	L2 H2	L2 H3	L3 H2	L3 H3
Loadspace Volumes cu.r	n (cu.ft.)					
Panel Van – Maximum	7.8 (275)	8.6 (304)	10.8 (381)	12.3 (434)	13.0 (459)	14.8 (523
Panel Van – VDA	7.0 (247)	_	9.4 (322)	_	11.3 (399)	_





H3

2744 (110.5)

H2

2488

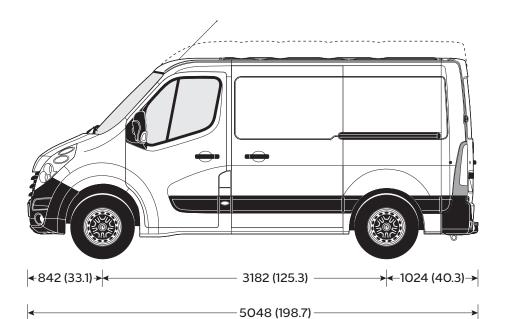
(98.0)

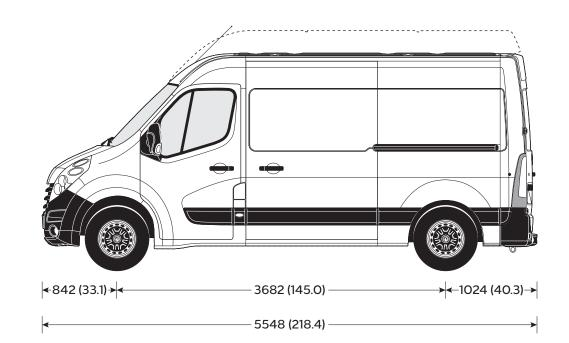
-(O)

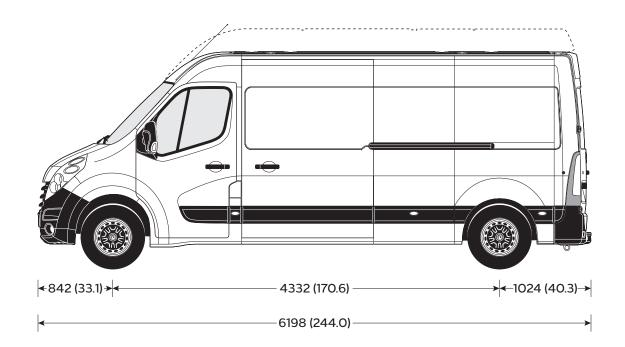
— 2070 (81.5) —

excluding door mirrors ——— 2470 (97.2) ———

including door mirrors







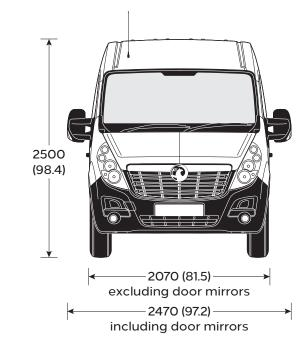


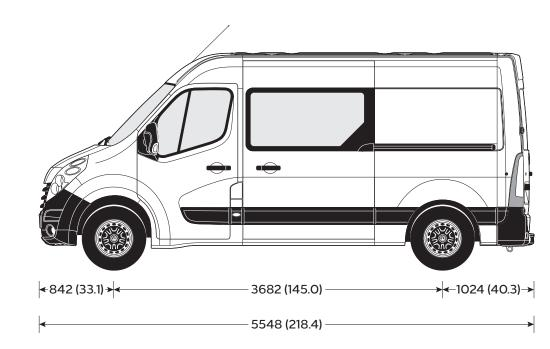


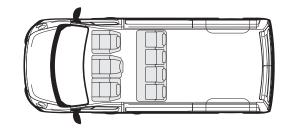


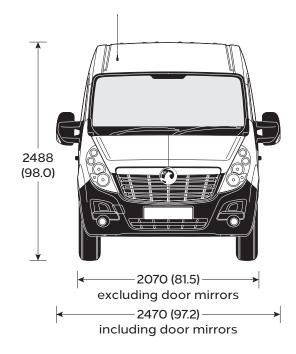
MOVANO FWD DOUBLECAB SPECIFICATIONS

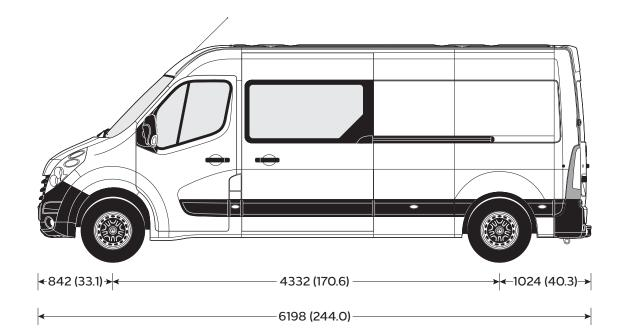
Loadspace Dimensions	L2	L3
Maximum length at load floor	2175 (85.6)	2825 (111.2)
Maximum length behind rear seats	1990 (78.3)	2640 (103.9)
Maximum width	1765 (69.5)	1765 (69.5)
Width between wheel arches	1380 (54.3)	1380 (54.3)
Maximum height	1894 (74.6)	1894 (74.6)
Loadspace Access		
Side door aperture height	1780 (70.1)	1780 (70.1)
Side door aperture width	1270 (50.0)	1270 (50.0)
Rear door aperture height	1820 (71.7)	1820 (71.7)
Rear door aperture width	1577 (62.1)	1577 (62.1)
Loading height (unladen)	562 (22.1)	557 (21.9)
Loadspace Volumes cu.m (cu.ft.)		
Doublecab	6.9 (244)	9.0 (318)

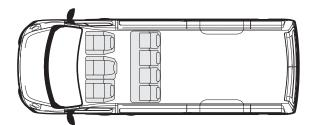










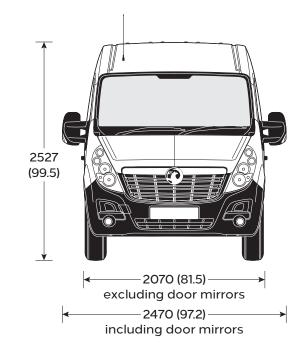


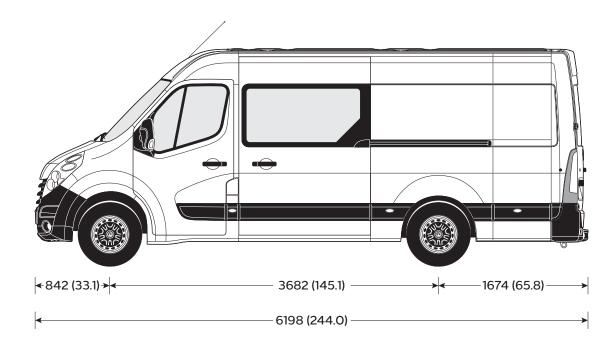


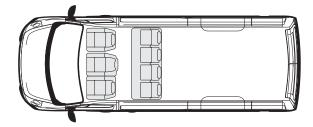


MOVANO RWD DOUBLECAB SPECIFICATIONS

Loadspace Dimensions	L3
Maximum length at load floor	2825 (111.2)
Maximum length behind rear seats	2640 (103.9)
Maximum width	1765 (69.5)
Width between wheel arches	1380 (54.3)
Maximum height	1798 (70.8)
Loadspace Access	
Side door aperture height	1684 (66.3)
Side door aperture width	1270 (50.0)
Rear door aperture height	1724 (67.9)
Rear door aperture width	1577 (62.1)
Loading heights (unladen)	674 (26.5) – 696 (27.4)
Loadspace Volumes cu.m (cu.ft.)	
Doublecab	8.4 (297)



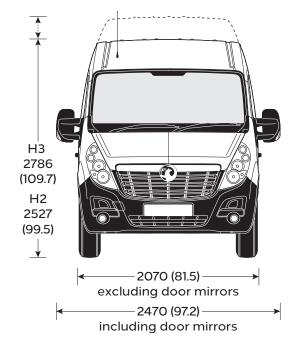


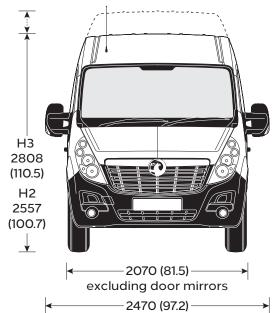




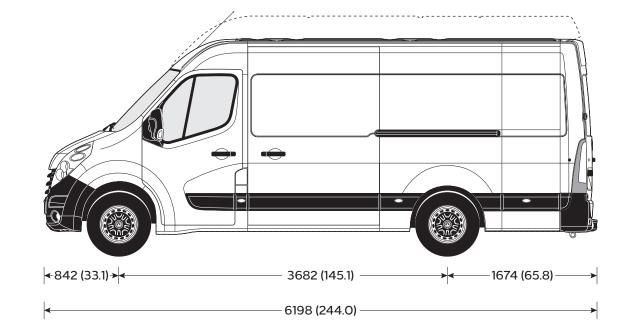
MOVANO RWD PANEL VAN SPECIFICATIONS

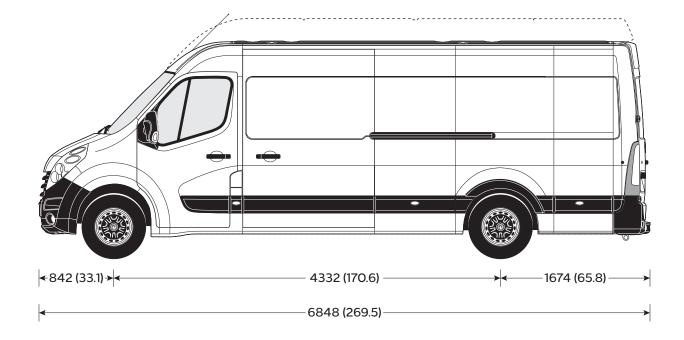
Loadspace Dimensions		L3		L4
Maximum length		3733 (147.0)	43	83 (172.6)
Maximum width		1765 (69.5)	17	65 (69.5)
Width between wheel arches		1380 (54.3)	13	30 (54.3)
Maximum height – H2		1798 (70.8)	179	98 (70.8)
Maximum height – H3		2048 (80.6)	20	48 (80.6)
Loadspace Access				
Side door aperture height		1684 (66.3)	16	84 (66.3)
Side door aperture width		1270 (50.0)	12	70 (50.0)
Rear door aperture height		1724 (67.9)	17	24 (67.9)
Rear door aperture width		1577 (62.1)	15	77 (62.1)
Loading heights (unladen)	69	6 (27.4) – 724 (2	27.4) – 724 (28.5) 717 (28.2	
	L3 H2	L3 H3	L4 H2	L4 H3
Loadspace Volumes cu.m (cu.ft.)				
Panel Van – Maximum	12.4 (438)	14.2 (501)	14.9 (526)	17.0 (600)
Panel Van – VDA	10.9 (385)	12.2 (431)	12.9 (456)	14.1 (498)





including door mirrors



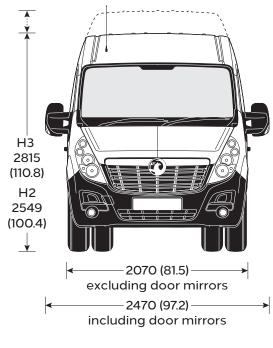


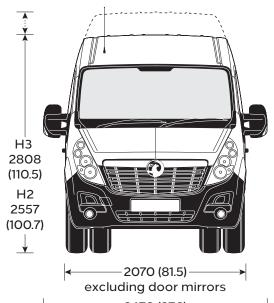
L3 H2/H3



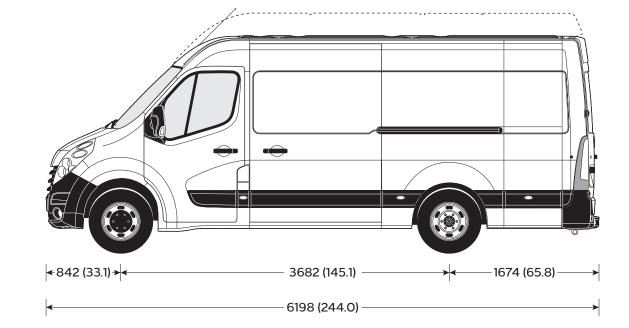
MOVANO RWD DRW PANEL VAN SPECIFICATIONS

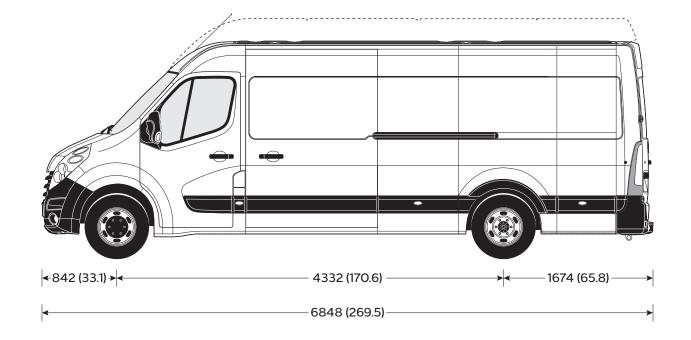
Loadspace Dimensions		L3		L4
Maximum length		3733 (147.0)	43	383 (172.6)
Maximum width		1765 (69.5)	1	765 (69.5)
Width between wheel arches		1080 (42.5)	10	080 (42.5)
Maximum height – H2		1798 (70.8)	17	798 (70.8)
Maximum height – H3		2048 (80.6)	20	048 (80.6)
Loadspace Access				
Side door aperture height		1684 (66.3)	16	584 (66.3)
Side door aperture width		1270 (50.0)	12	270 (50.0)
Rear door aperture height		1724 (67.9)	1	724 (67.9)
Rear door aperture width		1577 (62.1)	1	577 (62.1)
Loading heights	72	3 (28.4) – 724 (2	28.5)	717 (28.2)
	L3 H2	L3 H3	L4 H2	L4 H3
Loadspace Volumes cu.m (cu.ft.)				
Panel Van – Maximum	12.4 (438)	14.2 (501)	14.9 (526)	17.0 (60
Panel Van – VDA	10.7 (378)	12.0 (424)	12.7 (448)	13.9 (49





———2470 (97.2) including door mirrors



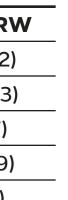


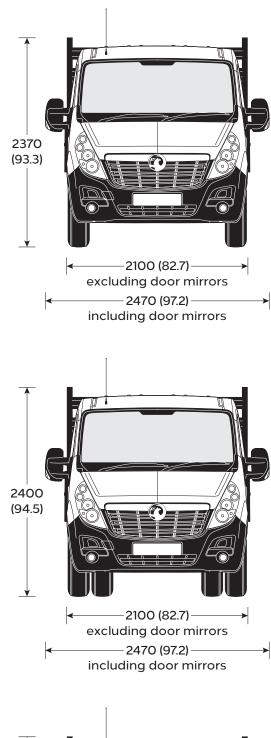
L3 H2/H3

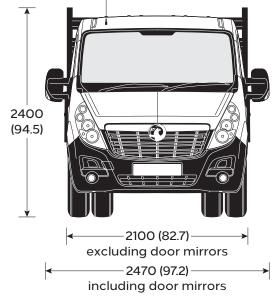


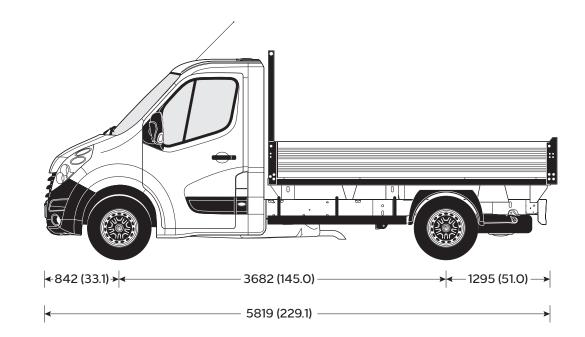
MOVANO TIPPER SPECIFICATIONS

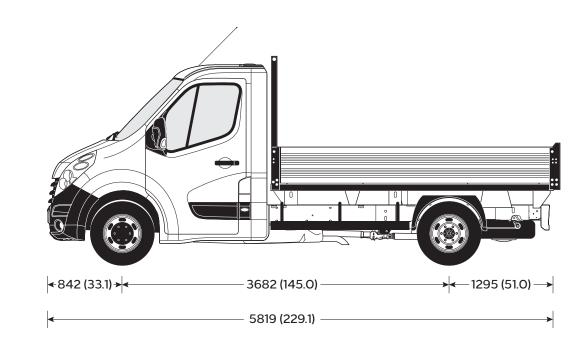
Loadspace Dimensions	L2 FWD	L2 RWD DRW	L3 RWD DRV
Maximum length	3205 (126.2)	3205 (126.2)	3105 (122.2)
Maximum width	2040 (80.3)	2040 (80.3)	2040 (80.3)
Body side height	400 (15.7)	400 (15.7)	400 (15.7)
Loading height (unladen)	1090 (42.9)	1090 (42.9)	1090 (42.9)
Load area sq.m (sq.ft.)	6.5 (69.4)	6.5 (69.4)	6.3 (68.2)

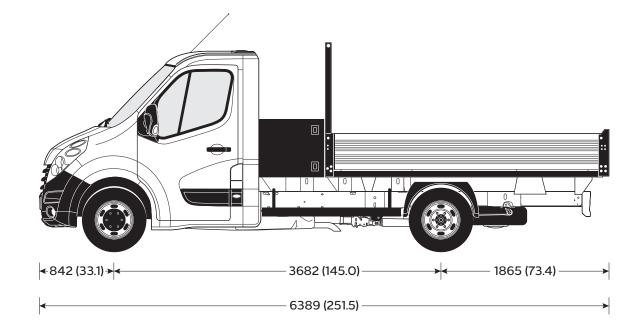












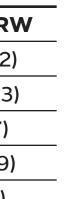


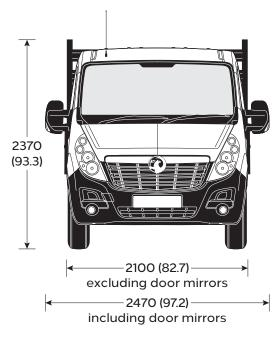


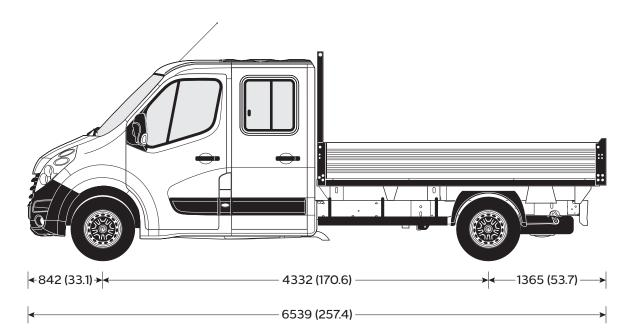


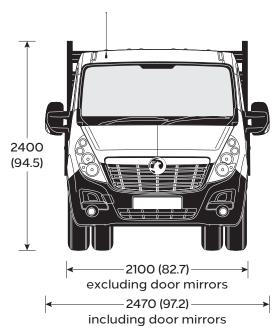
MOVANO CREW CAB TIPPER SPECIFICATIONS

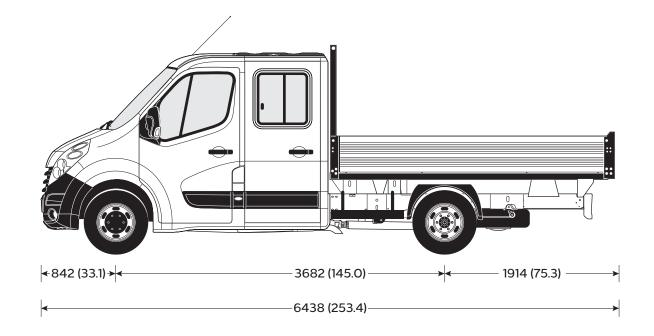
Loadspace Dimensions	L3 FWD	L3 RWD DRV
Maximum length	3205 (126.2)	3105 (122.2)
Maximum width	2040 (80.3)	2040 (80.3)
Body side height	400 (15.7)	400 (15.7)
Loading height (unladen)	1090 (42.9)	1090 (42.9)
Load area sq.m (sq.ft.)	6.5 (69.4)	6.3 (68.2)












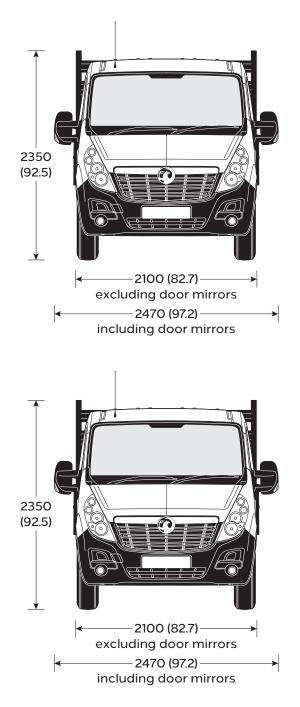


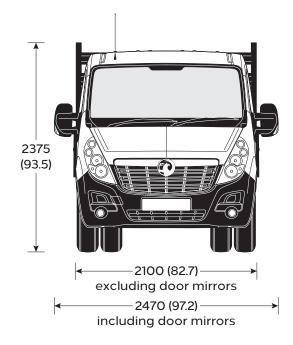


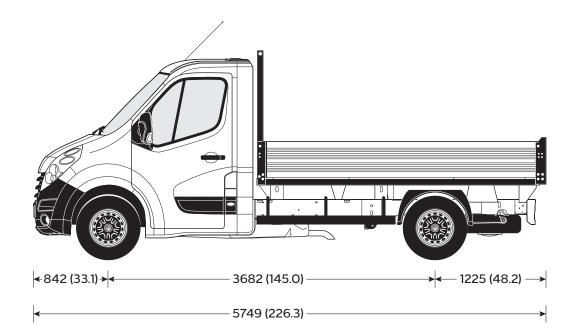
MOVANO DROPSIDE SPECIFICATIONS

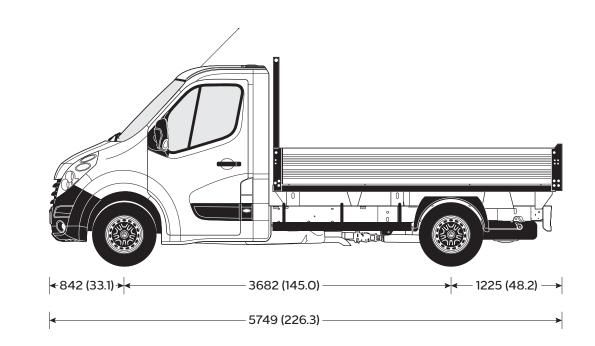
Loadspace Dimensions	L2 FWD	L2 RWD	L2 RWD DRV
Maximum length	3170 (124.8)	3170 (124.8)	3170 (124.8)
Maximum width	2040 (80.3)	2040 (80.3)	2040 (80.3)
Body side height	400 (15.7)	400 (15.7)	400 (15.7)
Loading height (unladen)	1026 (40.4)	1026 (40.4)	1026 (40.4)
Load area sq.m (sq.ft.)	6.5 (70.0)	6.5 (70.0)	6.5 (70.0)

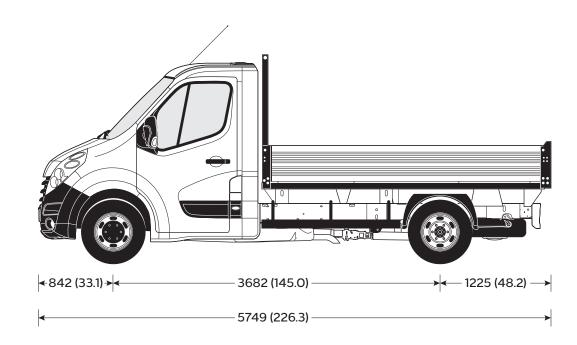












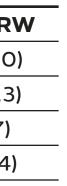


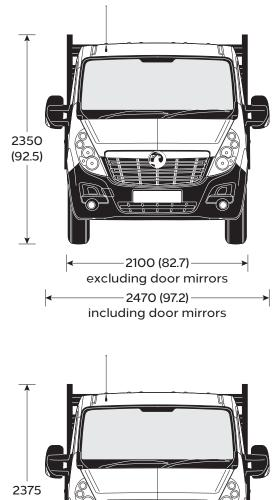


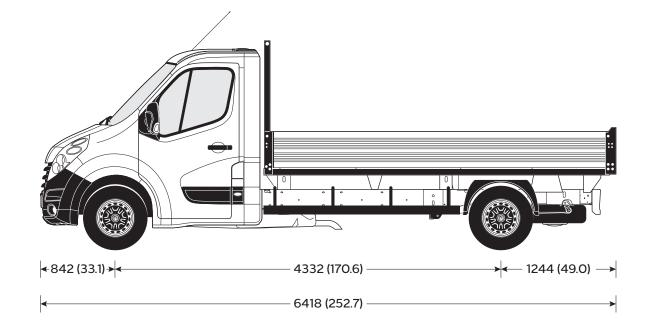


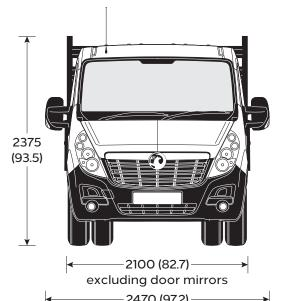
MOVANO DROPSIDE SPECIFICATIONS

Loadspace Dimensions	L3 FWD	L3 RWD DRW	L4 RWD DRV
Maximum length	3900 (153.5)	3700 (145.7)	4470 (176.0)
Maximum width	2040 (80.3)	2040 (80.3)	2040 (80.3)
Body side height	400 (15.7)	400 (15.7)	400 (15.7)
Loading height (unladen)	1026 (40.4)	1026 (40.4)	1026 (40.4)
Load area sq.m (sq.ft.)	7.8 (83.9)	7.6 (81.8)	8.9 (95.8)

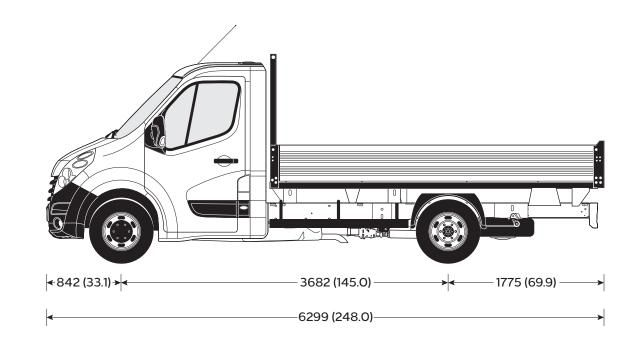


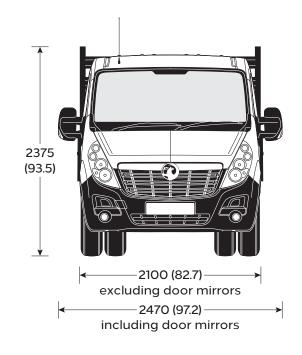


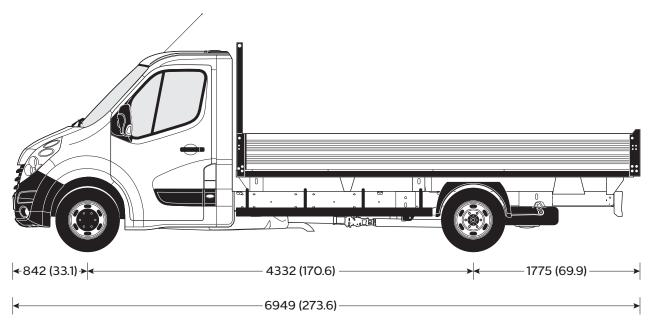




← 2470 (97.2) including door mirrors







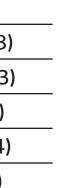


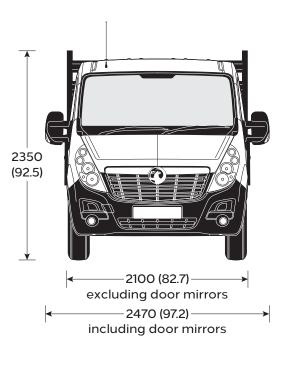


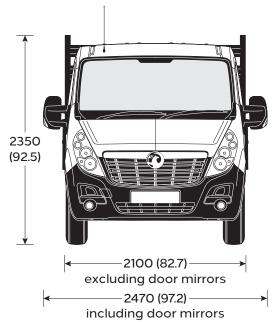


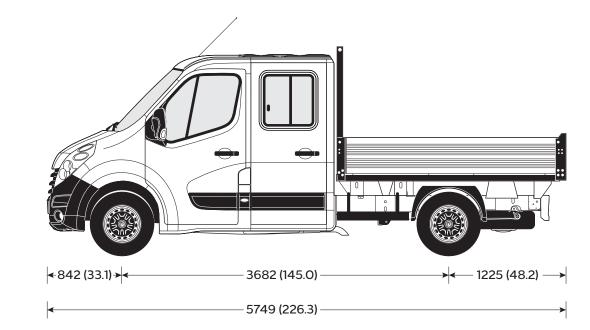
MOVANO DROPSIDE CREW CAB SPECIFICATIONS

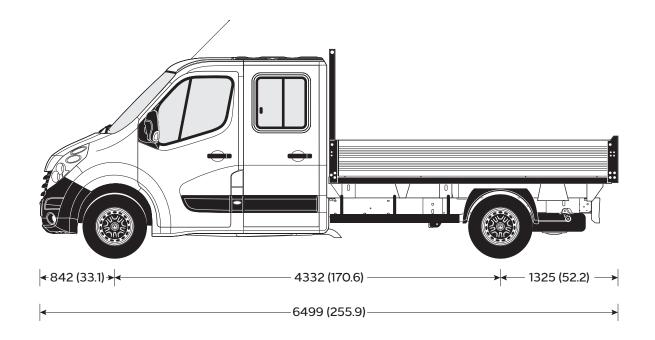
Loadspace Dimensions	L2 FWD	L3 FWD
Maximum length	2501 (98.5)	3170 (124.8)
Maximum width	2040 (80.3)	2040 (80.3)
Body side height	400 (15.7)	400 (15.7)
Loading height (unladen)	1026 (40.4)	1026 (40.4)
Load area sq.m (sq.ft.)	4.9 (52.7)	6.5 (70.0)









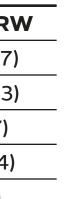


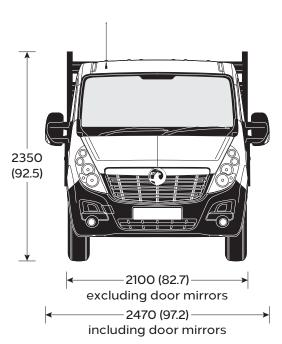


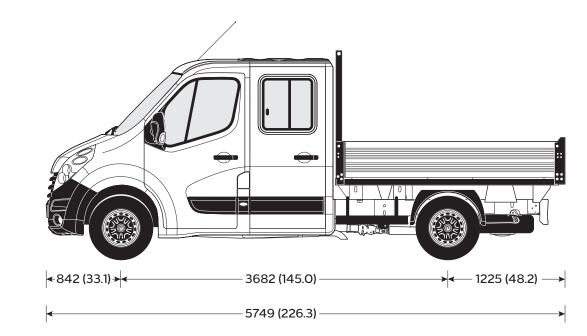


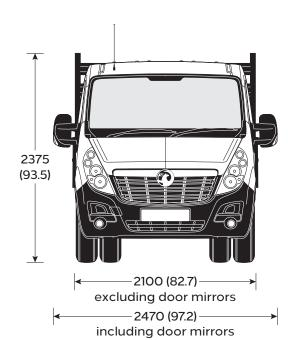
MOVANO DROPSIDE CREW CAB SPECIFICATIONS

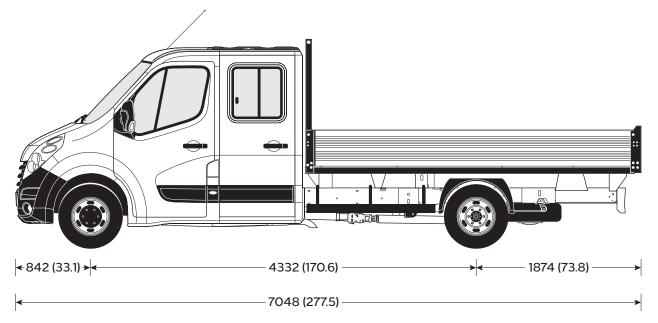
Loadspace Dimensions	L2 RWD	L4 RWD DRV
Maximum length	2501 (98.5)	3702 (145.7)
Maximum width	2040 (80.3)	2040 (80.3)
Body side height	400 (15.7)	400 (15.7)
Loading height (unladen)	1026 (40.4)	1026 (40.4)
Load area sq.m (sq.ft.)	4.9 (52.7)	7.6 (81.8)









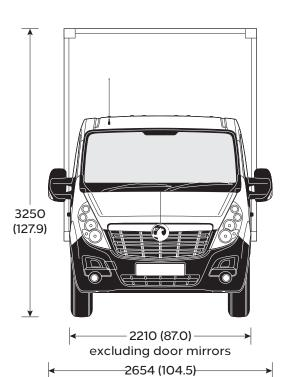




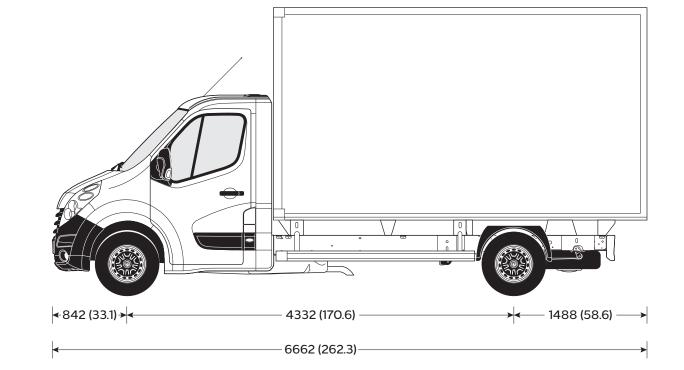


MOVANO BOX VAN SPECIFICATIONS

Loadspace Dimensions	L3 20cu.m FWD
Maximum internal length	4100 (161.4)
Maximum internal width	2150 (84.6)
Maximum internal height	2200 (86.6)
Loading height (unladen)	1050 (41.3)
Loadspace Volumes cu.m (cu.ft.)	
VDA method	19.4 (685.1)



including door mirrors



Ľ FWD (20cu.m)

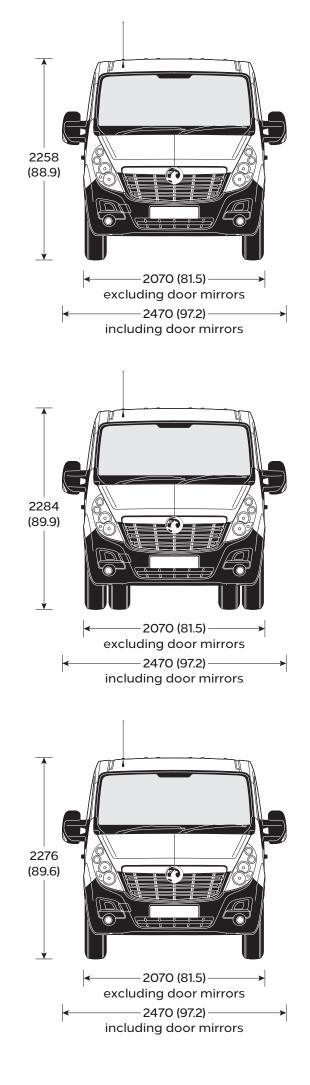
MOVANO CHASSIS CAB SPECIFICATIONS

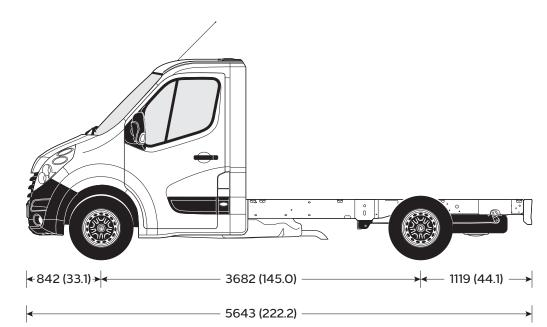
Movano chassis cab models feature rugged box section chassis rails, featuring wide top sections with built-in mounting points. The bolted rear under-run bar on 4.5T variants provides additional in-built safety, as well as ample margins for additional bodywork while retaining outstanding payloads.

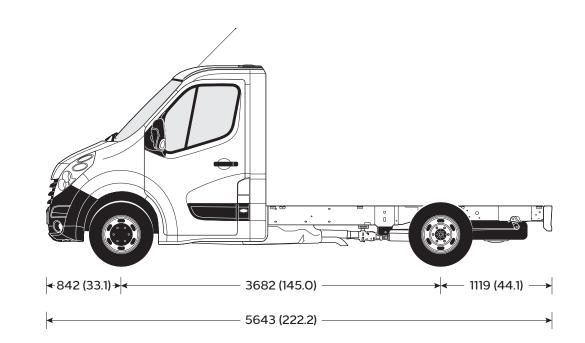
All conversions must follow 'Vauxhall Convertor Requirements' including recommended dimensional data, detailed within Part 1, available at: www.converters-and-groupe-psa.com. The weight of any fitted conversion body will have to be deducted from these figures to establish actual payload and is subject to correct weight distribution. Variations from the recommended dimensions or weights may affect the vehicle's overall centre of gravity and stability. From 29 April 2013 conversion of N1 vehicles was affected by changes to type approval for further information refer to the VCA website (N2 vehicles were affected from 29 October 2014). For further information please contact conversions@vauxhall.co.uk

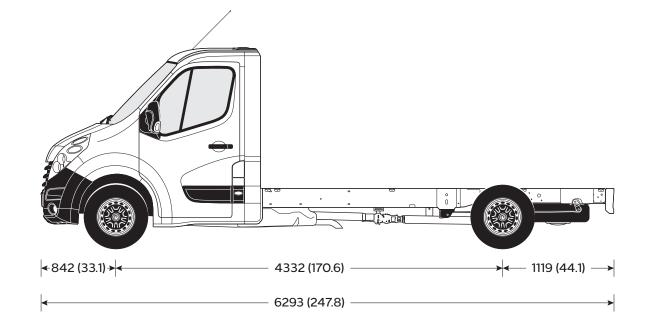
All measurements are in mm (inches) unless stated otherwise. Heights shown unladen.













Ň RWD/L2 RWD DRW



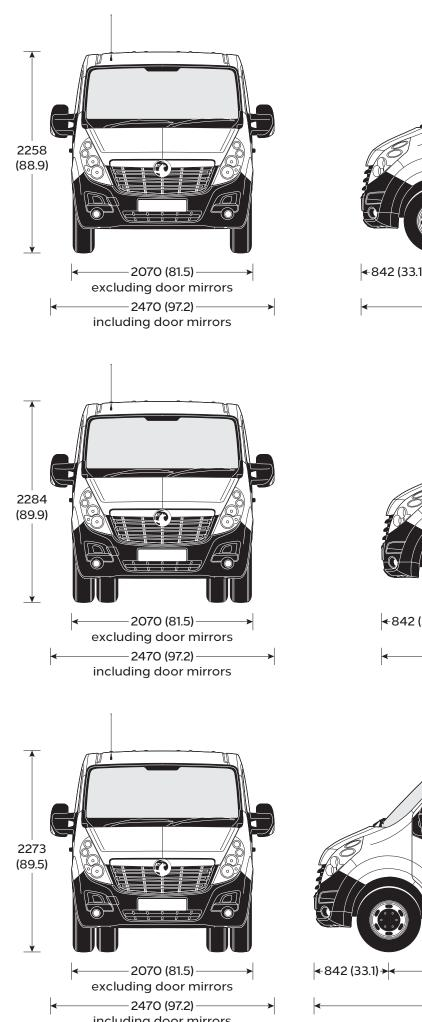
MOVANO CHASSIS CAB SPECIFICATIONS

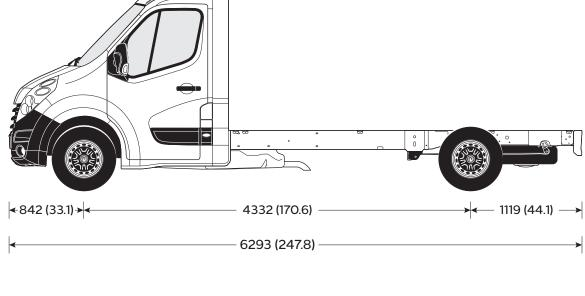
Movano chassis cab models feature rugged box section chassis rails, featuring wide top sections with built-in mounting points. The bolted rear under-run bar on 4.5T variants provides additional in-built safety, as well as ample margins for additional bodywork while retaining outstanding payloads.

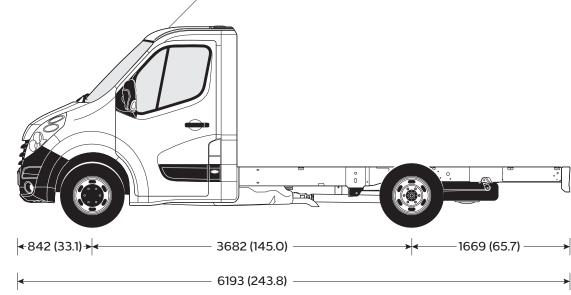
All conversions must follow 'Vauxhall Convertor Requirements' including recommended dimensional data, detailed within Part 1, available at: www.converters-and-groupe-psa.com. The weight of any fitted conversion body will have to be deducted from these figures to establish actual payload and is subject to correct weight distribution. Variations from the recommended dimensions or weights may affect the vehicle's overall centre of gravity and stability. From 29 April 2013 conversion of N1 vehicles was affected by changes to type approval for further information refer to the VCA website (N2 vehicles were affected from 29 October 2014). For further information please contact conversions@vauxhall.co.uk

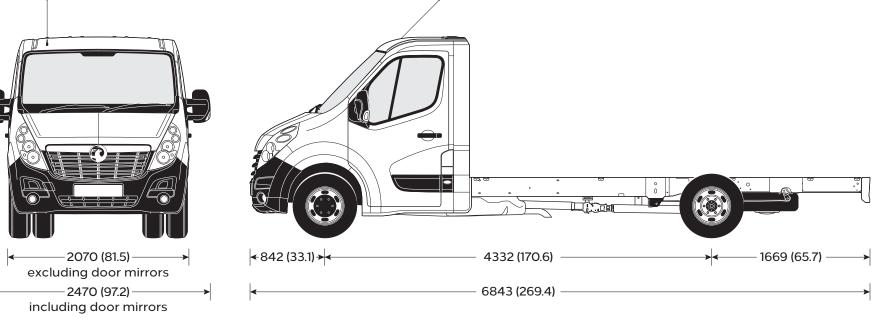
All measurements are in mm (inches) unless stated otherwise. Heights shown unladen.















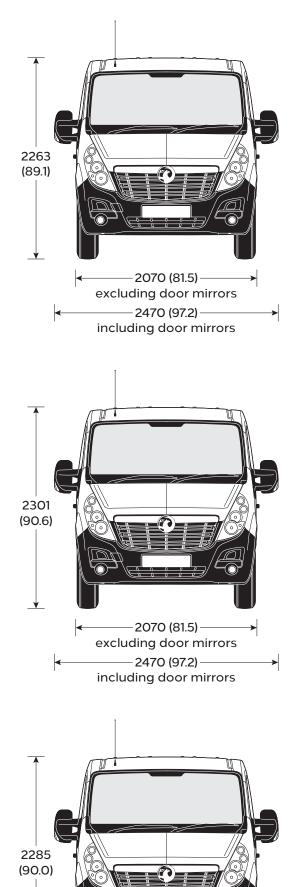


MOVANO CHASSIS CREW CAB SPECIFICATIONS

Crew cab models provide the same choice of body configurations and GVWs as our chassis cab variants but introduce an added dose of versatility by providing extra accommodation for four additional crew members.

All conversions must follow 'Vauxhall Convertor Requirements' including recommended dimensional data, detailed within Part 1, available at: www.converters-and-groupe-psa.com. The weight of any fitted conversion body will have to be deducted from these figures to establish actual payload and is subject to correct weight distribution. Variations from the recommended dimensions or weights may affect the vehicle's overall centre of gravity and stability. From 29 April 2013 conversion of N1 vehicles was affected by changes to type approval for further information refer to the VCA website (N2 vehicles were affected from 29 October 2014). For further information please contact conversions@vauxhall.co.uk

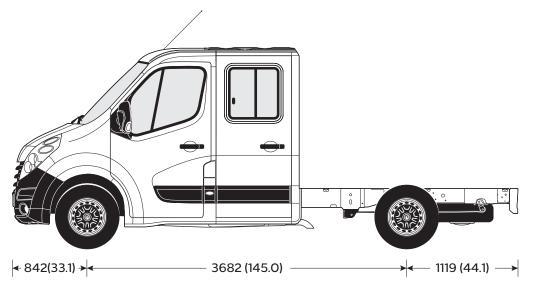
All measurements are in mm (inches) unless stated otherwise. Heights shown unladen.



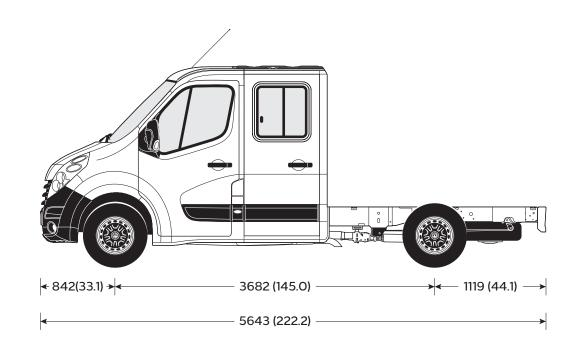
-2070 (81.5) -

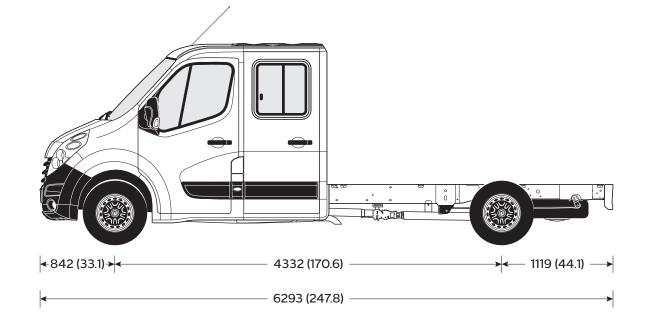
excluding door mirrors

- 2470 (97.2) including door mirrors



5643 (222.2)









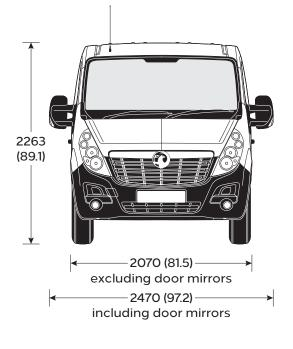


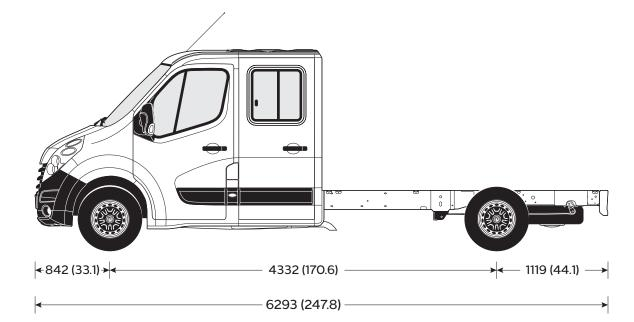
MOVANO CHASSIS CREW CAB SPECIFICATIONS

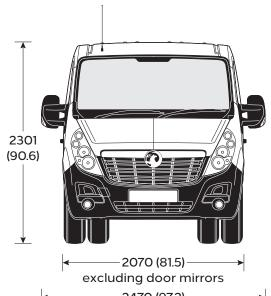
Crew cab models provide the same choice of body configurations and GVWs as our chassis cab variants but introduce an added dose of versatility by providing extra accommodation for four additional crew members.

All conversions must follow 'Vauxhall Convertor Requirements' including recommended dimensional data, detailed within Part 1, available at: www.converters-and-groupe-psa.com. The weight of any fitted conversion body will have to be deducted from these figures to establish actual payload and is subject to correct weight distribution. Variations from the recommended dimensions or weights may affect the vehicle's overall centre of gravity and stability. From 29 April 2013 conversion of N1 vehicles was affected by changes to type approval for further information refer to the VCA website (N2 vehicles were affected from 29 October 2014). For further information please contact conversions@vauxhall.co.uk

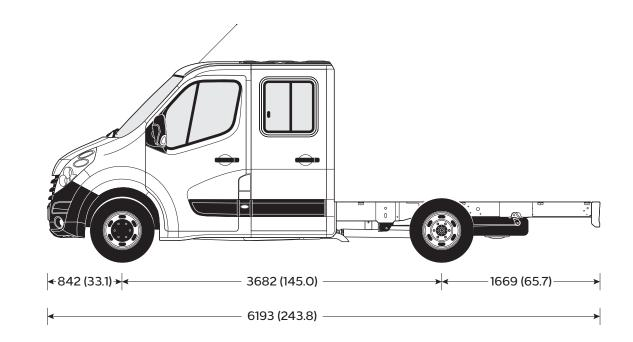
All measurements are in mm (inches) unless stated otherwise. Heights shown unladen.

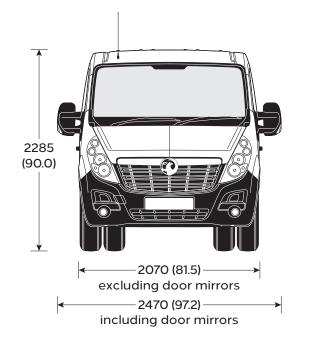


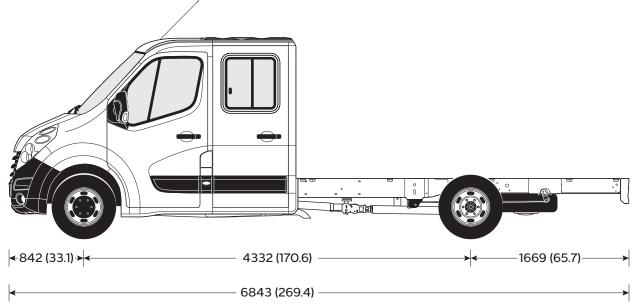




- 2470 (97.2) including door mirrors











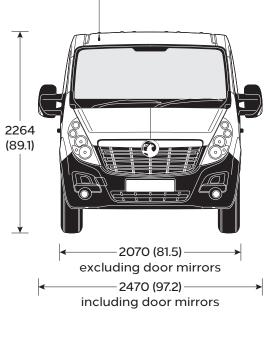


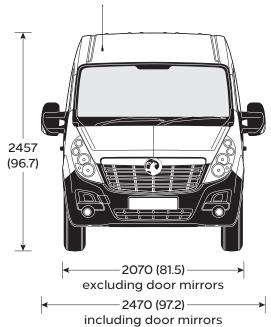
MOVANO PLATFORM CAB SPECIFICATIONS

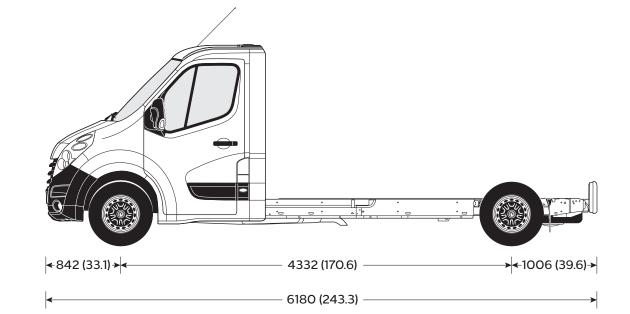
Platform cabs are ideal for those conversions requiring a low floor and walk-through access from the cab. The interface panel makes for easy integration of the cab with the conversion body, while an extended-length wiring loom is available to power the rear lights or extended conversions.

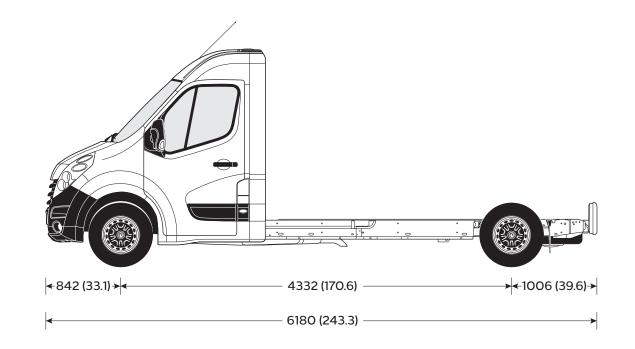
All conversions must follow 'Vauxhall Convertor Requirements' including recommended dimensional data, detailed within Part 1, available at: www.converters-and-groupe-psa.com. The weight of any fitted conversion body will have to be deducted from these figures to establish actual payload and is subject to correct weight distribution. Variations from the recommended dimensions or weights may affect the vehicle's overall centre of gravity and stability. From 29 April 2013 conversion of N1 vehicles was affected by changes to type approval – for further information refer to the VCA website (N2 vehicles were affected from 29 October 2014). For further information please contact conversions@vauxhall.co.uk

All measurements are in mm (inches) unless stated otherwise. Heights shown unladen.













ACCESSORIES

SAFETY	Total (exc. VAT)
Safety kit (first aid kit, hi-vis vest and	d
warning triangle)	£13
Warning triangle	£8
First aid kit	£12
Hi-vis safety vest	
– Adult	£3
– Child 3-6 years (42cm)	£3
– Child 7-12 years (52cm)	£3
Emergency seat belt cutter and han	
Philips ADR620 dash cam	£91
Fire extinguisher with strap	610
– 1kg	£19
– 2kg	£26
Spare bulb kit (H7)	£45
COMFORT	
Smokers pack	£39
Coat hanger	£55
Fragrance diffuser	£20
Fragrance cartridge	£15
PROTECTION	
Rear window grille	
– H1	£192
Side sliding door (right) window grill	e
– L1	£158
Side sliding door (right) window grill	e
– L2/L3/L4	£167
Carpet front floor mat	£52
Mudflaps (pair)	
- front	£59
- rear RWD single wheels	£63
- rear RWD twin wheels	£53
- rear FWD	£45
Load compartment net	£79

– H2 Aluminium roof rack tray (including roller) – L1 H1 £ – L1 H2 £	 H1 H2 Aluminium roof rack tray (including roller) L1 H1 L1 H2 L2 H2 L3 H2 L4 H2 Roof rack tray steel walkway L1 L2 L3 L4 Roof rack tray black steel walkway L4 	TRANSPORT SOLUTIONS	Total (ex	C.
 L4 H2 Roof rack tray steel walkway L1 L2 L3 L4 Roof rack tray black steel walkway L4 		Base carrier (set of 2 bars) - H1 - H2 Aluminium roof rack tray (including - L1 H1 - L1 H2 - L2 H2 - L3 H2 - L4 H2 Roof rack tray steel walkway - L1 - L2 - L3 - L4 Roof rack tray black steel walkway	roller)	£1 £1 £1 £1 £1 £1 £1 £1
– H1 – H2 Roof carriers Thule ladder tilt 311		Thule ladder holder 330 Thule ladder roller 335 Thule front load stop system (side p Thule front load stop system 321 (fro Thule ratchet tie down strap Thule fold down load stop 315		

. VAT)

- £286 £288
- 1,027
- 1,027
- £1,152 £1,143
- £819
- _ _ _
- £277 £320
- £331
- £351
- £261
- £273
- £292
- £511
- £116
- £54
- £127
- £81 £14
- £14 £50
- £17

GLOSSARY OF TERMS

Plated weight

The maximum weight to which a vehicle or an axle may be loaded, determined either by the design of the components or by legislation. All commercial vehicles must carry a manufacturer's 'plate' showing the vehicle and axle gross 'plated weights'. It is an offence to drive a vehicle in a condition where any of these weights are exceeded.

Minimum Mass

Minimum Mass ('Mass in running order' on Certificate of Conformity and 'Mass in Service' on V5C form) is defined according to European Type Approval and include all fluids, tools and 90% fuel load. It is minimum mass for this variant and does not consider local specification/trim or deletable options (specific to Movano). Weights are also subject to manufacturing tolerances (EU Legislation allows 5% tolerance).

Gross Vehicle Weight (GVW)

The total permissible weight of a vehicle including payload and passengers, as shown on the manufacturer's plate.

Gross Combination Weight (GCW)

The maximum permissible weight of a vehicle, including payload and passengers, combined with the total weight of any trailer it is towing. The maximum GCW weight limit is quoted on the vehicle plate and must not be exceeded.

Payload

The total permissible weight that can be carried without exceeding the vehicle's plated weight. Payload do not include driver but do take into consideration specification/trim level:

Weights are also subject to manufacturing tolerances (EU Legislation allows 5% tolerance). Payload does not consider any additional options that a customer may order.

Roof loads

- Combo roof load should not exceed 100kg including the weight of the roof rack/carrier
- Vivaro roof load should not exceed 170kg including the weight of the roof rack/carrier
- Movano roof load should not exceed 200kg (150kg on H1 models) including the weight of the roof rack/carrier. H3 are not permitted to carry roof loads

Maximum towing weight

The maximum weight of any trailer and its load which may be towed within the limit of the vehicle's plated Gross Combination Weight (GCW). It is based on the ability of the vehicle – at full GCW – to restart on a 12% gradient, which is approximately 1 in 8.3, at sea level. At altitudes above 1500 metres, the engine output may drop with a corresponding reduction in towing capability. It is the operator's responsibility to ensure that the trailer noseweight does not cause the rear axle plated weight of the towing vehicle to be exceeded.

Always fit Vauxhall towing attachments and accessories available from your Vauxhall Commercial Vehicle Retailer. They are designed specifically for Vauxhall models and carry a 12–month warranty.

Light Duty and Heavy Duty cycles

For a Light Duty cycle (EC regulation 715/2007 with designation 'Euro 6') the emissions of the whole vehicle are evaluated whereas for Heavy Duty cycle (EC regulation 595/2009 with designation 'Euro VI') only the engine is bench tested. The requirement of which cycle is necessary is determined by the reference mass of the vehicle. In the case of Movano, reference mass calculations dictate that:

- N1 FWD and M1 FWD are approved as Light Duty
- N1 RWD, N2 RWD and M2 FWD are approved as Heavy Duty

Conversions
With Vivaro a new
This significantly i

w conversion portal is introduced. ly improves the transparency and response of all communication with body-builders, and converters:

www.converters-and-groupe-psa.com

This website contains complete technical guidelines necessary to convert Vauxhall commercial vehicles - Combo (K9), Vivaro (K0) and Movano (X62). All vital and fundamental information is now located in one place:

- Conversion Guidelines
- Technical Data
- 3D CAD (coming)
- WLTP guidance
- Body shell ordering

Additionally there is a new Q&A service for technical questions, and the new conversion approval process will also be managed through this portal.

Any converter of Vauxhall product should create an account on this portal including those using IVA as approval process. In fact WLTP will make this necessary.

Commercial Vehicle Categories Differences between M1/N1 and M2/ N2 (Vehicles with GVW above 3500kg)

Category M: Passenger carriers Category M1: Vehicles designed and constructed for the carriage of passengers and comprising no more than eight seats in addition to the driver's seat.

Category M2: Vehicles designed and constructed for the carriage of passengers, comprising more than eight seats in addition to the driver's seat, and having a maximum mass not exceeding 5 tonnes.

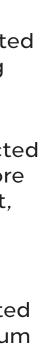
Category N: Goods vehicles

Category N1: Vehicles designed and constructed for the carriage of goods and having a maximum mass not exceeding 3.5 tonnes.

Category N2: Vehicles designed and constructed for the carriage of goods and having a maximum mass exceeding 3.5 tonnes but not exceeding 12 tonnes.

Specific differences, all M2/N2 require the following:

Speed limiter: All M2/N2 vehicles are legally required to be speed limited. M2 to 62mph and N2 to 56mph.





GLOSSARY OF TERMS

Driver licence: Commercial vehicles with GVW greater than 3.5 tonnes have different license requirements. For any new drivers C1 category is necessary. Under some circumstances (social purposes for a non-commercial body) it is possible to drive a minibus without a D1 entitlement (Minibus) however eligibility for this exemption should be confirmed with DVSA.

Driver CPC: Driver Certificate of Professional Competence mandates 35 hours of periodic training every 5 years to maintain licence (from September 2014). Tachograph: It is a legal requirement to administer the activities of drivers subject to t EU or AETR drivers' hours rules, and also recor the vehicle's speed, distance and time. A Small Card is required for digital tachograph and the are available from the DVLA. The tachograph new vehicle must be calibrated within two wee of first registration.

Operator's Licence: This may also be required to ensure that vehicles are kept safe and in good condition at all times. Specifically for M2 PSV (public service vehicle) operator's licence is required. Exemptions in some circumstance may be permitted but this should always be confirmed with DVSA.

	Euro 6D Temp Road Load Matrix (RLM) FWD only	Euro 6D Temp Default Road Load FWD only –	Euro VID WLTP RWD or FWD	
	_		XYEP	
Low – Manual	QJI 135	QMI 135	QWI 130	
Middle – Manual	Q96 150	QZI 150	QXI 145	
High – Manual	QVI 180	QUI 180	QYI 165	
High – MTA	QBF 180	QFF 180	N/A	
Minimum Reference Mass	_	_	2380	
Maximum Reference Mass	2610	2840	2610	
Maximum Front Area	No change allowed	7.48m ²	8.23m ²	
Minimum air-intake area	0.155m ²	0.155m ²	0.155m²	
Rolling Resistance	6.68 Kg/t	6.68 Kg/t	6.68 Kg/t	

Movano engine selection

Reference Mass = unladen vehicle (90% fuel; all fluids; no driver) + conversion + 100kg.

o the ord nart	MOT Testing: M2/N2 must be tested each year, and vehicle presented with a completed Certificate of Conformity (CoC). This is available from Vauxhall (regdata@gm.com) or from	Conversion Guidelines; Maxi-Pollutant Values and links to CO ₂ calculator can all be found on the converter portal at www.converters-and-groupe-psa.com	
hese	converter in case of second-stage conversion.	Second-stage conversions based on a Euro 6D	
h of a veeks d 12,	Conversions – WLTP There is a mandatory CO ₂ target that comes into effect in 2020. There are specific targets for both cars and light commercial vehicles. With respect to LCVs, Vauxhall will be responsible for the CO ₂ of complete converted vehicle, and defined	TEMP engine cannot be registered unless they have passed the CO ₂ calculator. If Maxi-Polluta values are not followed, then CO ₂ calculation w fail and converted vehicle cannot be registered It would be necessary then to change the conversion.	
ces	Maxi-Pollutant Values must be respected. These values are: • Mass in Running Order (kg) • Frontal Surface (m ²) • Rolling Resistance Coefficient of tyres (kg/t)	 Process change: All vehicles with heavy duty engines to be ordered with WLTP (QYI/QXI/Q) If RM>2610kg, CoC will reflect NEDC automatically 	
		In case of incomplete versions at 2nd stage	

• Air Inlet Surface to cool the engine (dm²)

 In case of incomplete versions, at 2nd stage approval NEDC to be assumed if RM >2610kg



FURTHER INFORMATION

Vauxhall on-the-road recommended retail prices (RRP)

To eliminate uncertainty about hidden costs incurred when buying a new commercial vehicle, Vauxhall publishes on-the-road prices and these are shown in the pricing tables within this price guide. The prices shown are manufacturer's recommended retail prices (RRP) unless otherwise stated, exclusive of VAT (currently at a rate of 20% which may be payable). These prices include the recommended cost of number plates, delivery to a Vauxhall Retailer of £583.33 (£700.00 including VAT), 12 months' Government Vehicle Excise Duty* and the DVLA new vehicle first registration fee of £55.00*.

Please note: The RRP does not include fuel supplied by the Retailer, motor insurance or any other goods or services supplied by agreement between the Retailer and customer.

Price protection for all Vauxhalls

Order a new Vauxhall for build in the current model year (as confirmed by your Retailer) for delivery no more than three months in advance and the price you are quoted is the price you pay. This is irrespective of any subsequent price rises between placing your order and delivery of your new commercial vehicle, but you must take delivery as soon as the commercial vehicle is available. Vauxhall Motors Limited is not liable for price adjustments caused by Government changes in the rate of VAT (currently 20%), Vehicle Excise Duty, DVLA new vehicle first registration fee or by any other applicable legislation or regulations.

In the event of an accident...

Vauxhall Accident Management helps keep you mobile following an accident. Benefits include vehicle recovery, Vauxhall-approved repairs and contacting your insurer. For more details, visit www.vauxhall.co.uk/AccidentManagement

Vehicle Excise Duty

The amount of Vehicle Excise Duty (road funclicence) payable on new commercial vehicles varies depending on gross vehicle weight (GV and European standard emissions compliance as shown below^{*}.

Up to 3500kg GVW	£275
Over 3500kg GVW	£165

*Correct at time of publication.

Customer Care Commitment

For added peace of mind, Vauxhall has an innovative Customer Care Commitment** tha offers the following:

- Three-year vehicle warranty consisting of a cyear/unlimited mileage manufacturer's warrand a second and third year manufacturer's warranty with a 60,000 miles (Combo) and 100,000 miles (Vivaro and Movano) limitatio
- Vauxhall Assistance for 12 months from first registration
- Five years' body panel anti-perforation warra
- **Warranty is only on vehicles sourced from Vauxhall Motors Limited. Terms and conditions apply – please see your Vaux Retailer for details.

Vauxhall Assistance

Vauxhall Assistance is provided Automatically with every new Vauxhall Commercial Vehicle for 12 months from first registration and covers everything from accidents, mechanica breakdown to flat tyres. With Vauxhall Assista help is literally just a free[†] phone call away, 24 hours a day, 365 days a year! [†]Mobile phone users will be charged at their standard tariff.

Vauxhall Extended Warranty

For complete peace of mind Vauxhall offers an extended warranty that can be purchased on an annual basis following the expiry of the original new vehicle warranty. It covers most mechanical

ind es	and electrical components. Terms and conditions apply, for further details please contact your local Vauxhall Retailer.	We are • Fully \ • We us
GVW) nce,	Protecting the environment Our products are increasingly winning environmental awards, both through the use	equip • Full ac techn
275.00 165.00	of more recycled materials and by becoming cleaner and more efficient. For information on Vauxhall's efforts to achieve an environmentally sustainable future, including information on Design for Recycling, take-back of End-of-Life Vehicles (ELVs), and the recycling of ELVs, see www.vauxhall.co.uk/recycling	We are • Our in price a
hat		• We are • We wi repair genui
a one- irranty 's d tion st arranty ors 'auxhall	 Van Business Centres Keeping your van on the road. We know how important your van is to you, that's why we're geared up to minimise your downtime. Our nationwide Van Business Centres provide fast, convenient value for money servicing, repairs and MOTs. All work is carried out by Vauxhall trained technicians using only genuine parts No appointments are required for diagnosis and we offer a 'while you wait' service We have all the expertise required and will spare no effort to get you back in business as soon as possible. 	 We are Flexib 'One-s Vauxh While batter Free of annua We are 25 poil No ob essent Free of upgra Free of upgra Free of annua **A radius **A radius **A radius **A radius
cal stance 24 ff. s an on an	Vauxhall Service Plan Vauxhall Retailers offer a great service for owners of all Vauxhall vehicles. Value for money, regular offers and free check-ups, combined with the peace of mind that comes from using Vauxhall- trained technicians and genuine parts, help keep your vehicle in peak condition at all times. Every Vauxhall Retailer supports our customer promise:	

We are Vauxhall experts

- Fully Vauxhall-trained technicians
- We use Vauxhall approved diagnostic equipment and specialist tools
- Full access to Vauxhall repair databases and technical centres

We are transparent

• Our invoicing will clearly set out the work at the price agreed with no hidden extras

We are never beaten on price

 We will match any written like for like service/ repair quote from a local^{††} competitor using genuine repair methods and parts

We are convenient

- Flexible booking times to suit you
- 'One-stop shop' for every type of Vauxhall service
- While you wait facility on stocked tyres, batteries and exhausts
- Free courtesy vehicle or local collection with annual services and warranty work

We are thorough

- 25 point safety check with any workshop visit
- No obligation advice on essential and nonessential work
- Free check for safety enhancements and upgrades to your vehicle and software
- Free 'Wash and Vac' with every annual service
- Free fitting of wipers and external bulbs with annual services

^{+†}A radius of five miles/20 minutes from your Vauxhall Retailer.

For more product information

For further information on the Vauxhall range or location of your nearest Vauxhall Retailer please call **0345 600 1500**. Alternatively, details can be found on our website at **www.vauxhall.co.uk**

For more information call 0345 600 1500

Discover the full Vauxhall range at vauxhall.co.uk

The invoice price, including delivery to Retailer, factory-fitted options, accessories fitted by the Retailer and number plates, is subject to VAT. Some feature descriptions in this guide may refer to, and some illustrations may show, optional equipment not included in the standard delivery. The information contained in this guide was accurate at the time of publication. We reserve the right to make changes in design and equipment. Please note that Vauxhall Retailers are not the agents of Vauxhall Motors Limited and are not authorised to bind Vauxhall Motors Limited by any specific or implied undertaking or representation. It is advisable to ensure that your motor insurance policy provides adequate cover for additional fitted options and accessories. The colours in this guide are only approximate actual colours. Illustrated optional equipment is available at extra charge. Availability, technical features and equipment provided on our vehicles can vary by model. For precise information on the equipment provided on our vehicles, please contact your local Vauxhall Retailer.

Published 7 April 2021 (Amended 8 June 2021) ©2021 Vauxhall Motors Limited Vauxhall Motors Limited, Luton LU4 9TT

Join us online

