# M 2021



# Price and Specification Guide 7 July 2021 | Model Year 2021D



Combo

CONTENTS To find the information you want use the links below to navigate around the guide:

Range Highlights	Features and Options	Dimensions and Capacities
Models	Exterior Colours	Accessories
Prices and Weights	Wheels and Tyres	Glossary of Terms
Fuel Economy and Emissions	Specifications	Further Information

#### **COMBO MODEL YEAR 2021D**

## COMBO RANGE HIGHLIGHTS



#### **EDITION**

OTR from £18,958.33\*

#### Standard features include:

#### **Infotainment:**

- AM/FM/DAB digital radio, Bluetooth® audio streaming, Bluetooth® mobile phone portal, USB audio connection with 3.5-inch display
- Vauxhall Connect

#### Interior convenience/styling:

 Steering column adjustable for reach and rake

#### **Exterior convenience/styling:**

- Electrically adjustable/heated door mirrors
- Electrically operated front windows
- Nearside sliding side-access door L1 models
- Nearside and offside sliding side-access doors
  L2 models
- Twin solid rear doors
- Emergency tyre inflation kit
- Side-protection mouldings

#### **Safety/security:**

- Driver's airbag
- Anti-lock braking system
- Hill start assist
- Full-height steel bulkhead
- Daytime running lights
- Automatic lighting control
- Remote control central deadlocking
- Keyless entry and start standard on Automatic models
- Engine deadlock immobiliser
- Electronically protected audio equipment



#### DYNAMIC

OTR from £19,958.33\*

#### Features over Edition:

#### Interior convenience/styling:

- Steering wheel mounted audio controls
- Air conditioning
- Driver's top-lidded glovebox
- Height-adjustable driver's seat with manual lumbar adjustment
- Electronic cruise control

#### **Exterior convenience/styling:**

• Rear parking distance sensors

#### Security:

• Remote control security alarm system

## **Crew Van (Edition and Sportive) models additionally feature:**

- Two-position moveable ladder frame bulkhead
- Three-seat second-row bench
- Lap and diagonal inertia-reel seatbelts
- Nearside and offside sliding side-access doors
- Driver and front passenger's side-impact airbags

## 4x4 (Edition) models\*\* additionally feature:

- Selectable 4x4 drive system with viscous-coupling
- ECO front-wheel drive mode
- Increased ground clearance 185mm
- Underbody protection for engine, gearbox and fuel tank



#### SPORTIVE OTR from £21,033.33\*

#### Features over Edition:

#### Infotainment:

- Multimedia audio system
- 8-inch colour touchscreen

#### Interior convenience/styling:

- Steering wheel mounted audio controls
- Air conditioning
- Driver's top-lidded glovebox
- Height-adjustable driver's seat with manual lumbar adjustment
- Dual front passengers' fixed bench seat
- Electronic cruise control
- Electric parking brake
- FlexCargo bulkhead

#### **Exterior convenience/styling:**

- Rear parking distance sensors
- Body-colour front and rear bumpers
- Metallic paint
- 16-inch steel wheels with full-diameter wheel trims
- Front fog lights

#### Security:

Remote control security alarm system



#### GRIFFIN

OTR £16,558.33\*

#### **Features over Sportive:**

#### Interior convenience/styling:

• Sight and Light Pack

#### **Exterior convenience/styling:**

• 16-inch alloy wheels



#### ELITE

OTR from £24,208.33\*

#### **Features over Sportive:**

#### Infotainment:

- Multimedia Navi Pro
- Satellite navigation system

#### Interior convenience/styling:

- Sight and Light Pack Vinyl load floor covering
- Surround rear vision

#### **Exterior convenience/styling:**

- 16-inch alloy wheels
- Front and rear parking distance sensors
- Tyre pressure monitoring system
- Body-colour door handles and sliding side-access door rail cover



L1 PANEL VAN ON-THE-ROAD PRICES		
	OTR RRP	Insurance
EURO 6D TEMP (6.2)	exc. VAT	Group
Diesel		
2000 1.5 (75PS) Turbo D	£18,958.33	30A
2000 1.5 (100PS) Turbo D	£19,483.33	30A
2300 1.5 (100PS) Turbo D	£19,833.33	30A
2300 1.5 (130PS) Turbo D Start/Stop	£20,483.33	31A
2300 1.5 (130PS) Turbo D Start/Stop Automatic	£22,433.33	32A
2300 1.5 (130PS) Turbo D Start/Stop 4x4*	£36,638.33	36A
L2 PANEL VAN ON-THE-ROAD PRICES		
EURO 6D TEMP (6.2)		
Diesel		
2300 1.5 (100PS) Turbo D	£21,033.33	30A
2300 1.5 (130PS) Turbo D Start/Stop Automatic	£23,633.33	30A
2300 1.5 (130PS) Turbo D Start/Stop 4x4*	£37,838.33	34A

Please note: On-the-road recommended retail prices (RRP) include number plates and delivery to Retailer of £583.33, 12 months' Vehicle Excise Duty and new vehicle first registration fee of £55.00. Excludes fuel and insurance.

#### **FEATURES**

#### Infotainment:

- AM/FM/DAB digital radio
- Bluetooth® audio streaming
- Bluetooth® mobile phone portal
- USB audio connection
- Four speakers
- Vauxhall Connect

#### Interior convenience/styling:

- Steering column adjustable for reach and rake
- Full-width overhead storage shelf
- Four-way adjustable driver's seat
- Front passenger's seat with underseat storage

#### **Exterior convenience/styling:**

- Electrically adjustable/heated door mirrors
- Electrically operated front windows with one-touch facility
- Nearside sliding side-access door
- Twin solid rear doors
- Emergency tyre inflation kit
- Side-protection mouldings
- 15-inch steel wheels with centre caps (2000 models)
- 16-inch steel wheels with centre caps (2300 models)

- Driver's airbag
- Height-adjustable front lap and diagonal inertia-reel seatbelts
- Electronic stability programme with traction control
- Anti-lock braking system
- Full-height steel bulkhead
- Hill start assist
- Daytime running lights
- Remote control central deadlocking
- Keyless entry and start standard on Automatic models
- Engine deadlock immobiliser
- Electronically protected audio equipment

<sup>\*</sup>For specific warranty details see Combo 4x4 prices page.



L1 PANEL VAN ON-THE-ROAD PRICES		
	OTR RRP	Insurance
EURO 6D TEMP (6.2)	exc. VAT	Group
Diesel		
2000 1.5 (75PS) Turbo D	£19,958.33	29E
2300 1.5 (100PS) Turbo D	£20,833.33	30E
L2 PANEL VAN ON-THE-ROAD PRICES		
EURO 6D TEMP (6.2)		
Diesel		
2300 1.5 (100PS) Turbo D	£22,033.33	31E

Please note: On-the-road recommended retail prices (RRP) include number plates and delivery to Retailer of £583.33, 12 months' Vehicle Excise Duty and new vehicle first registration fee of £55.00. Excludes fuel and insurance.

#### **FEATURES**

#### Infotainment:

- AM/FM/DAB digital radio
- Bluetooth® audio streaming
- Bluetooth® mobile phone portal
- USB audio connection
- Four speakers
- Vauxhall Connect

#### Interior convenience/styling:

- Steering column adjustable for reach and rake
- Full-width overhead storage shelf
- Air conditioning
- Driver's top-lidded glovebox
- Electronic cruise control
- Steering wheel mounted audio controls
- Six-way adjustable driver's seat with manual lumbar adjustment and armrest

#### **Exterior convenience/styling:**

- Electrically adjustable/heated door mirrors
- Electrically operated front windows with one-touch facility
- Nearside sliding side-access door
- Twin solid rear doors
- Rear parking distance sensors
- Emergency tyre inflation kit
- Side-protection mouldings
- 15-inch steel wheels with centre caps (2000 models)
- 16-inch steel wheels with centre caps (2300 models)

- Driver's airbag
- Height-adjustable front lap and diagonal inertia-reel seatbelts
- Electronic stability programme with traction control
- Anti-lock braking system
- Full-height steel bulkhead
- Hill start assist
- Daytime running lights
- Remote control central deadlocking
- Keyless entry and start standard on Automatic models
- Engine deadlock immobiliser
- Electronically protected audio equipment
- Remote control security alarm system

## **SPORTIVE**



L1 PANEL VAN ON-THE-ROAD PRICES		
EURO 6D TEMP (6.2)	OTR RRP exc. <b>VA</b> T	Insurance Group
Diesel		
2000 1.5 (75PS) Turbo D	£21,033.33	29E
2000 1.5 (100PS) Turbo D	£21,558.33	30E
2300 1.5 (100PS) Turbo D	£21,908.33	32E
2300 1.5 (130PS) Turbo D Start/Stop	£22,558.33	33E
2300 1.5 (130PS) Turbo D Start/Stop Automatic	£23,948.33	30E
L2 PANEL VAN ON-THE-ROAD PRICES		
EURO 6D TEMP (6.2)		
Diesel		
2300 1.5 (100PS) Turbo D	£23,108.33	29E

Please note: On-the-road recommended retail prices (RRP) include number plates and delivery to Retailer of £583.33, 12 months' Vehicle Excise Duty and new vehicle first registration fee of £55.00. Excludes fuel and insurance.

#### **FEATURES**

#### Infotainment:

- Multimedia audio system
- 8-inch colour touchscreen
- AM/FM/DAB digital radio
- Bluetooth® audio streaming
- Bluetooth® mobile phone portal
- USB audio connection
- Four speakers
- Vauxhall Connect

#### **Interior convenience/styling:**

- Air conditioning
- Driver's top-lidded glovebox
- Six-way adjustable driver's seat with manual lumbar adjustment and armrest
- Four-way adjustable front passenger's seat (Auto only)
- Dual front passengers' fixed bench seat (Manual only)
- Full-width overhead storage shelf
- Electronic cruise control
- Steering wheel mounted audio controls
- Steering column adjustable for reach and rake
- FlexCargo Manual models only
- Fold-flat centre seat backrest with table
- Two-way foldable outer seat
- Load-through bulkhead
- Electric parking brake

#### **Exterior convenience/styling:**

- Electrically adjustable/heated door mirrors
- Electrically operated front windows with one-touch facility
- Front fog lights
- Nearside sliding side-access door
- Rear parking distance sensors
- Body-colour front and rear bumpers
- Twin solid rear doors
- Metallic paint
- 16-inch steel wheels with full-diameter wheel trims
- Emergency tyre inflation kit

- Driver's airbag
- Height-adjustable front lap and diagonal inertia-reel seatbelts
- Electronic stability programme with traction control
- Anti-lock braking system
- Full-height steel bulkhead
- Hill start assist
- Daytime running lights
- Remote control central deadlocking
- Remote control security alarm system
- Keyless entry and start standard on Automatic models
- Engine deadlock immobiliser
- Electronically protected audio equipment

## GRIFFIN



### L1 PANEL VAN ON-THE-ROAD PRICES

	OTR RRP	Insuranc
EURO 6D TEMP (6.2)	exc. VAT	Group
Diesel		
2000 1.5 (100PS) Turbo D	£16,558.33	29E

Please note: On-the-road recommended retail prices (RRP) include number plates and delivery to Retailer of £583.33, 12 months' Vehicle Excise Duty and new vehicle first registration fee of £55.00. Excludes fuel and insurance.

#### **FEATURES**

#### Infotainment:

- Multimedia audio system
- 8-inch colour touchscreen
- AM/FM/DAB digital radio
- Bluetooth® audio streaming
- Bluetooth® mobile phone portal
- USB audio connection
- Four speakers
- Vauxhall Connect

#### **Interior convenience/styling:**

- 3.5-inch colour information display
- Automatic anti-dazzle rear-view mirror
- Rain-sensitive windscreen wipers
- Air conditioning
- Driver's top-lidded glovebox
- Six-way adjustable driver's seat with manual lumbar adjustment and armrest
- Dual front passengers' fixed bench seat
- Full-width overhead storage shelf
- Electronic cruise control
- Steering wheel mounted audio controls
- Steering column adjustable for reach and rake
- FlexCargo
- Fold-flat centre seat backrest with table
- Two-way foldable outer seat
- Load-through bulkhead
- Electric parking brake

#### **Exterior convenience/styling:**

- Metallic paint
- 16-inch alloy wheels
- High beam assist
- Electrically adjustable/heated door mirrors
- Electrically operated front windows with one-touch facility
- Front fog lights
- Nearside sliding side-access door
- Rear parking distance sensors
- Body-colour front and rear bumpers
- Twin solid rear doors
- Emergency tyre inflation kit
- High beam assist

- Driver drowsiness indicator
- Driver's airbag
- Height-adjustable front lap and diagonal inertia-reel seatbelts
- Electronic stability programme with traction control
- Anti-lock braking system
- Full-height steel bulkhead
- Hill start assist
- Daytime running lights
- Remote control central deadlocking
- Remote control security alarm system
- Engine deadlock immobiliser
- Electronically protected audio equipment

## ELITE



L1 PANEL VAN ON-THE-ROAD PRICES		
EURO 6D TEMP (6.2)	OTR RRP exc. <b>VA</b> T	Insurance Group
Diesel		
2300 1.5 (130PS) Turbo D	£24,208.33	tba
L2 PANEL VAN ON-THE-ROAD PRICES		
EURO 6D TEMP (6.2)		
Diesel		
2300 1.5 (100PS) Turbo D	£24,758.33	32E

Please note: On-the-road recommended retail prices (RRP) include number plates and delivery to Retailer of £583.33, 12 months' Vehicle Excise Duty and new vehicle first registration fee of £55.00. Excludes fuel and insurance.

#### **FEATURES**

#### **Infotainment:**

- Multimedia Navi Pro
- Fully integrated European sat nav system
- 8-inch colour touchscreen
- Voice control
- AM/FM/DAB digital radio
- Bluetooth® audio streaming
- Bluetooth® mobile phone portal
- USB audio connection
- Second USB charging connection
- Four speakers
- Vauxhall Connect

#### **Interior convenience/styling:**

- 3.5-inch colour information display
- Automatic anti-dazzle rear-view mirror
- Rain-sensitive windscreen wipers
- Air conditioning
- Driver's top-lidded glovebox
- Six-way adjustable driver's seat with manual lumbar adjustment and armrest
- Full-width overhead storage shelf
- Electronic cruise control
- Steering wheel mounted audio controls
- Steering column adjustable for reach and rake
- Vinyl load floor covering
- Surround rear vision
- FlexCargo
- Dual front passengers' fixed bench seat
- Fold-flat centre seat backrest with table
- Two-way foldable outer seat
- Load-through bulkhead
- Electric parking brake

#### **Exterior convenience/styling:**

- High beam assist
- Electrically adjustable/heated door mirrors
- Electrically operated front windows with one-touch facility
- Nearside sliding side-access door
- Black door mirrors
- Body-colour door handles
- Body-colour sliding side-access door rail cover
- Body-colour front and rear bumpers
- Front fog lights
- Twin solid rear doors
- Metallic paint
- 16-inch alloy wheels
- Front and rear parking distance sensors
- Tyre pressure monitoring system

- Driver drowsiness indicator
- Driver's airbag
- Height-adjustable front lap and diagonal inertia-reel seatbelts
- Electronic stability programme with traction control
- Anti-lock braking system
- Daytime running lights
- Full-height steel bulkhead
- Hill start assist
- Remote control central deadlocking
- Remote control security alarm system
- Engine deadlock immobiliser
- Electronically protected audio equipment

## **CREW VAN**



L2 CREW VAN EDITION ON-THE-ROAD PRICE	CES	
EURO 6D TEMP (6.2)	OTR RRP exc. <b>VA</b> T	Insurance Group
Diesel		
2300 1.5 (100PS) Turbo D	£22,283.33	30A
L2 CREW VAN SPORTIVE ON-THE-ROAD PR	RICES	
EURO 6D TEMP (6.2)		
Diesel		
2300 1.5 (100PS) Turbo D	£23,848.33	29E

Please note: On-the-road recommended retail prices (RRP) include number plates and delivery to Retailer of £583.33, 12 months' Vehicle Excise Duty and new vehicle first registration fee of £55.00. Excludes fuel and insurance.

The Combo Crew Van is classified as a Commercial Vehicle (Category N). It is not pre-approved for VAT reclaimable status and it is advisable that customers consult their local HMRC Office or visit www.hmrc.gov.uk for further details

#### **FEATURES**

#### **Infotainment:**

- AM/FM/DAB digital radio
- Bluetooth® audio streaming
- Bluetooth® mobile phone portal
- USB audio connection
- Four speakers
- Vauxhall Connect

#### Interior convenience/styling:

- Steering column adjustable for reach and rake
- Full-width overhead storage shelf
- Four-way adjustable driver's seat
- Four-way adjustable, folding front passenger's seat
- Three-seat second-row bench
- Vinyl load floor covering

#### **Exterior convenience/styling:**

- Electrically adjustable/heated door mirrors
- Electrically operated front windows with one-touch facility
- Nearside and offside sliding side-access doors
- Twin solid rear doors
- Emergency tyre inflation kit
- Side-protection mouldings
- 16-inch steel wheels with centre caps

#### Safety/security:

- Driver's airbag
- Driver and front passenger's side-impact airbags
- Height-adjustable front lap and diagonal inertia-reel seatbelts
- Rear lap and diagonal seatbelts
- Electronic stability programme with traction control
- Anti-lock braking system
- Two-position moveable ladder frame bulkhead
- Hill start assist
- Daytime running lights
- Remote control central deadlocking
- Engine deadlock immobiliser
- Electronically protected audio equipment

## SPORTIVE MODELS ADDITIONALLY FEATURE

#### **Infotainment:**

- Multimedia audio system
- 8-inch colour touchscreen

#### Security:

• Remote control security alarm system

#### Interior convenience/styling:

- Steering wheel mounted audio controls
- Air conditioning
- Driver's top-lidded glovebox
- Height-adjustable driver's seat
- Manual lumbar adjustment
- Electronic cruise control

#### **Exterior convenience/styling:**

- Rear parking distance sensors
- Body-colour front and rear bumpers
- Metallic paint
- 16-inch steel wheels with full-diameter wheel trims

## COMBO PANEL VAN PRICES/WEIGHTS

					Plated we	eights (kg)				
	Pack Code	Minimum Mass (kg)*	Maximum indicative payload (kg)*	Gross Vehicle Weights (GVW) (kg)	Front axle	Rear axle	Towing weights (kg) Braked	Plated Gross Combination Weights (GCW) (kg)	Price (£) exc. VAT	On-the-road RRP (£) exc. VAT
L1 EDITION PANEL VAN EURO 6D TEMP (6.2)										
2000 1.5 (75PS) Turbo D	DF05 HF5W	1320	660	1980	1110	1075	1100	3080	18,045.00	18,958.33
2000 1.5 (100PS) Turbo D	DF05 HH5W	1320	660	1980	1110	1075	1350	3330	18,570.00	19,483.33
2300 1.5 (100PS) Turbo D	DF05 HH5Z	1340	1000	2340	1200	1400	1000	3340	18,920.00	19,833.33
2300 1.5 (130PS) Turbo D S/S	DF05 HG6Z	1389	1001	2390	1200	1400	1200	3590	19,570.00	20,483.33
2300 1.5 (130PS) Turbo D S/S Automatic	DF05 HD8Z	1380	1000	2380	1200	1400	1000	3380	21,520.00	22,433.33
L1 DYNAMIC PANEL VAN EURO 6D TEMP (6.2	2)									
2000 1.5 (75PS) Turbo D	DF05 HF5Y	1320	660	1980	1110	1075	1100	3080	19,045.00	19,958.33
2300 1.5 (100PS) Turbo D	DF05 HH5Y	1340	1000	2340	1200	1400	1350	3340	19,920.00	20,833.33
L1 SPORTIVE PANEL VAN EURO 6D TEMP (6.	.2)									
2000 1.5 (75PS) Turbo D	DL05 HF5W	1320	680	2000	1110	1075	1100	3110	20,120.00	21,033.33
2000 1.5 (100PS) Turbo D	DL05 HH5W	1320	680	2000	1110	1075	1350	3350	20,645.00	21,558.33
2300 1.5 (100PS) Turbo D	DL05 HH5Z	1361	1009	2370	1200	1400	1000	3370	20,995.00	21,908.33
2300 1.5 (130PS) Turbo D S/S	DL05 HG6Z	1389	1001	2390	1200	1400	1000	3390	21,645.00	22,558.33
2300 1.5 (130PS) Turbo D S/S Automatic	DL05 HD8W	1380	1000	2380	1200	1400	1000	3380	23,035.00	23,948.33

#### S/S = Start/Stop.

Please note: On-the-road recommended retail prices (RRP) include number plates and delivery to Retailer of £583.33, 12 months' Vehicle Excise Duty and new vehicle first registration fee of £55.00. Excludes fuel and insurance. Gross plated weights (including axle weights) quoted on the vehicle plate are to UK plated weight specification and must never be exceeded. Unbraked towing weight 600kg - all models.

## COMBO PANEL VAN PRICES/WEIGHTS

					Plated we	eights (kg)				
	Pack Code	Minimum Mass (kg)*	Maximum indicative payload (kg)*	Gross Vehicle Weights (GVW) (kg)	Front axle	Rear axle	Towing weights (kg) Braked	Plated Gross Combination Weights (GCW) (kg)	Price (£) exc. VAT	On-the-road RRP (£) exc. VAT
L1 GRIFFIN PANEL VAN EURO 6D TEMP (6.2)										
2000 1.5 (100PS) Turbo D	DL05 HH5Y	1320	680	2000	1110	1075	1350	3350	15,645.00	16,558.33
L1 ELITE PANEL VAN EURO 6D TEMP (6.2)										
2300 1.5 (130PS) Turbo D S/S	DL05 HG6Y	1389	1001	2390	1200	1400	1000	3390	23,295.00	24,208.33
L2 EDITION PANEL VAN EURO 6D TEMP (6.2)										
2300 1.5 (100PS) Turbo D	DF05 HH51	1396	954	2350	1200	1400	1000	3350	20,120.00	21,033.33
2300 1.5 (130PS) Turbo D S/S Automatic	DF05 HD81	1430	940	2370	1200	1400	1000	3370	22,720.00	23,633.33
L2 DYNAMIC PANEL VAN EURO 6D TEMP (6.2)										
2300 1.5 (100PS) Turbo D	DF05 HH5X	1396	954	2350	1200	1400	1000	3350	21,120.00	22,033.33
L2 SPORTIVE PANEL VAN EURO 6D TEMP (6.2)										
2300 1.5 (100PS) Turbo D	DL05 HH51	1417	953	2370	1200	1400	1000	3370	22,195.00	23,108.33
L2 ELITE PANEL VAN EURO 6D TEMP (6.2)										
2300 1.5 (100PS) Turbo D	DL05 HH5X	1417	953	2370	1200	1400	1000	3370	23,845.00	24,758.33

Please note: On-the-road recommended retail prices (RRP) include number plates and delivery to Retailer of £583.33, 12 months' Vehicle Excise Duty and new vehicle first registration fee of £55.00. Excludes fuel and insurance. Gross plated weights (including axle weights) quoted on the vehicle plate are to UK plated weight specification and must never be exceeded. Unbraked towing weight 600kg – all models.

## COMBO CREW VAN PRICES/WEIGHTS

		Plated weights (kg)										
	Pack Code	Minimum Mass (kg)*	Maximum indicative payload (kg)*	Gross Vehicle Weights (GVW) (kg)	Front axle	Rear axle	Towing weights (kg) Braked	Plated Gross Combination Weights (GCW) (kg)	Price (£) exc. VAT	On-the-road RRP (£) exc. VAT		
L2 EDITION CREW VAN EURO 6D TEMP (6.2)	)											
2300 1.5 (100PS) Turbo D	DMC5 HH51	1471	854	2325	1200	1400	1050	3375	21,370.00	22,283.33		
L2 SPORTIVE CREW VAN EURO 6D TEMP (6	5.2)											
2300 1.5 (100PS) Turbo D	DMC5 HH5X	1471	854	2325	1200	1400	1050	3375	22,935.00	23,848.33		

Please note: On-the-road recommended retail prices (RRP) include number plates and delivery to Retailer of £583.33, 12 months' Vehicle Excise Duty and new vehicle first registration fee of £55.00. Excludes fuel and insurance.

VAT reclaimable status requires a minimum 1-tonne payload for Crew Vans in accordance with HMRC guidance. Crew Vans with a payload of less than 1-tonne may be eligible for VAT reclaimable status, subject to further HMRC assessment. Customers are advised to consult their local HMRC office or visit https://www.gov.uk/government/organisations/hm-revenue-customs for further details in relation to VAT reclaimable status. Payload calculations should take into consideration local UK Specification and Trim Level. Ordered options may also impact payload.

Gross plated weights (including axle weights) quoted on the vehicle plate are to UK plated weight specification and must never be exceeded. Unbraked towing weight 600kg - all models.

## COMBO 4X4 PRICES/WEIGHTS

		Plated weights (kg)										
	Pack Code	Minimum Mass (kg)*	Maximum indicative payload (kg)*	Gross Vehicle Weights (GVW) (kg)	Front axle	Rear axle	Towing weights (kg) Braked	Plated Gross Combination Weights (GCW) (kg)	Price (£) exc. VAT	On-the-road RRP (£) exc. VAT		
L1 EDITION PANEL VAN EURO 6D TEMP (6.2)												
2300 1.5 (130PS) Turbo D S/S 4x4	DF05 HG6Y	1478	892	2370	1200	1400	1200	3500	35,725.00	36,638.33		
L2 EDITION PANEL VAN EURO 6D TEMP (6.2)												
2300 1.5 (130PS) Turbo D S/S 4x4	DF05 HG6X	1532	848	2380	1200	1400	1200	3500	36,925.00	37,838.33		

#### Combo 4x4

Combo 4x4 is an approved 3rd party conversion that is included in this guide for ease of ordering:

- Converter warranty is 3 years/60k miles and is equivalent to base vehicle
- Oil servicing transfer box/rear axle 16k miles or 2 years

#### For Aftersales/Warranty information

Contact: assistance@dangel.com or +33 3 89 38 98 89

#### The Dangel 4x4 system

The Dangel 4x4 system features 4x4 on demand via an On/Off mode selector (default on start-up is FWD). It adapts to varying roads and weather conditions and can easily change into two modes.

ECO 2WD mode: In this mode the 4x4 driveline is disengaged by a jaw clutch in the front transfer case. The vehicle works in FWD and this improves fuel economy and reduces tyre wear when 4x4 is not necessary.

**AUTO 4WD mode:** In conditions of normal surface grip, the vehicle works in standard FWD. If the front axle looses traction, the viscous-coupling unit transfers a part of the available torque to the rear axle. This intervention is automatic, smooth and only when necessary. The vehicle returns to FWD as soon as the front axle retains sufficient traction.

#### Advantages...

- 4X4 with viscous-coupling and ECO 2WD position Standard ground clearance 180mm (+90 mm with further increase available with 4x4 Plus Pack)
- Underbody protection for engine, gearbox and fuel tank Dangel 4x4 system adds just 110kg

#### S/S = Start/Stop.

Please note: On-the-road recommended retail prices (RRP) include number plates and delivery to Retailer of £583.33, 12 months' Vehicle Excise Duty and new vehicle first registration fee of £55.00. Excludes fuel and insurance.

Gross plated weights (including axle weights) quoted on the vehicle plate are to UK plated weight specification and must never be exceeded. Unbraked towing weight 600kg - all models.

## COMBO FUEL ECONOMY/EMISSIONS

	NEDC mpg		WLTP Fuel econom	y mpg (litres/100km)##			
	(litres/100km)#	n)#	C a mala ima a d	C a mala ima al	CO <sub>2</sub> (	CO₂ (g/km)##	
	Combined	CO₂ (g/km)#	Combined Low	Combined High	High	Low	
L1 EDITION PANEL VAN EURO 6D TEMP (6.2)							
2000 1.5 (75PS) Turbo D	68.9 (4.1)	109	50.5 (5.6)	51.4 (5.5)	146	143	
2000 1.5 (100PS) Turbo D	70.6 (4.0)	106	51.4 (5.5)	53.3 (5.3)	144	138	
2300 1.5 (100PS) Turbo D	68.9 (4.1)	108	47.1 (6.0)	51.4 (5.5)	158	143	
2300 1.5 (130PS) Turbo D S/S	62.8 (4.5)	117	51.4 (5.5)	47.9 (5.9)	155	145	
2300 1.5 (130PS) Turbo D S/S Automatic	65.7 (4.3)	114	45.6 (6.2)	48.7 (5.8)	162	151	
2300 1.5 (130PS) Turbo D S/S 4x4 (FWD default)	62.8 (4.5)	119	47.9 (5.9)	49.5 (5.7)	154	149	
2300 1.5 (130PS) Turbo D S/S 4x4 (four-wheel drive mode)	51.7 (5.5)	144	_	41.3 (6.8)	179	_	
L1 DYNAMIC PANEL VAN EURO 6D TEMP (6.2)							
2000 1.5 (75PS) Turbo D	68.9 (4.1)	111	50.5 (5.6)	51.4 (5.5)	146	144	
2000 1.5 (100PS) Turbo D	70.6 (4.0)	106	51.4 (5.5)	53.3 (5.3)	144	139	

#### S/S = Start/Stop.

For fuel economy and CO<sub>2</sub> two sets of data are provided. All engines are validated to emissions standard Euro 6D Temp (6.2) which uses the newer WLTP cycle. This cycle is intended to be a closer representation to economy achieved in the real world and is included for this transparency. NEDC figures are not from the older cycle but in fact are a derived back-correlation calculation from the WLTP test data. Some systems and protocols such as the 2020 CO<sub>2</sub> target will use this figure, and hence it is included for this, and also to enable comparison to outgoing models.

#Fuel consumption and CO<sub>2</sub> emission data are determined using the Worldwide harmonised Light vehicles Test Procedure (WLTP), and the relevant values are translated back to allow the comparability into NEDC, according to regulations R (EC) No. 715/2007, R (EU) No. 2017/1153 and R (EU) No. 2017/1151. The values do not take into account in particular use and driving conditions, equipment or options and may vary depending on the format of tyres. For more information on official fuel consumption and CO<sub>2</sub> emission values, please read the guidelines at http://vanfueldata.dft.gov.uk/

<sup>##</sup>Fuel consumption and CO<sub>2</sub> emission data are determined according to the WLTP test cycle. Full data relating to WLTP test cycles can be found at: www.vauxhall.co.uk/wltp

## COMBO FUEL ECONOMY/EMISSIONS

	NEDC mpg		WLTP Fuel econom	y mpg (litres/100km)##		
	(litres/100km)#		Combined	Combined	CO <sub>2</sub> (	g/km)##
	Combined	CO <sub>2</sub> (g/km)#	Low	High	High	Low
L1 SPORTIVE PANEL VAN EURO 6D TEMP (6.2)	·					
2000 1.5 (75PS) Turbo D	68.9 (4.1)	109	50.5 (5.6)	51.4 (5.5)	146	144
2000 1.5 (100PS) Turbo D	70.6 (4.0)	106	51.4 (5.5)	53.3 (5.3)	145	140
2000 1.5 (130PS) Turbo D S/S Automatic	65.7 (4.3)	114	48.7 (5.8)	49.5 (5.7)	153	148
2300 1.5 (100PS) Turbo D	68.9 (4.1)	108	49.5 (5.7)	51.4 (5.5)	150	145
2300 1.5 (130PS) Turbo D S/S	62.8 (4.5)	118	49.5 (5.7)	50.5 (5.6)	150	146
L1 GRIFFIN PANEL VAN EURO 6D TEMP (6.2)	•					
2000 1.5 (100PS) Turbo D	70.6 (4.0)	106	51.4 (5.5)	53.3 (5.3)	145	140
L1 ELITE PANEL VAN EURO 6D TEMP (6.2)						-
2300 1.5 (130PS) Turbo D S/S	62.8 (4.5)	118	49.5 (5.7)	50.5 (5.6)	150	146
	·					

#### S/S = Start/Stop.

For fuel economy and CO<sub>2</sub> two sets of data are provided. All engines are validated to emissions standard Euro 6D Temp (6.2) which uses the newer WLTP cycle. This cycle is intended to be a closer representation to economy achieved in the real world and is included for this transparency. NEDC figures are not from the older cycle but in fact are a derived back-correlation calculation from the WLTP test data. Some systems and protocols such as the 2020 CO<sub>2</sub> target will use this figure, and hence it is included for this, and also to enable comparison to outgoing models.

#Fuel consumption and CO<sub>2</sub> emission data are determined using the Worldwide harmonised Light vehicles Test Procedure (WLTP), and the relevant values are translated back to allow the comparability into NEDC, according to regulations R (EC) No. 715/2007, R (EU) No. 2017/1153 and R (EU) No. 2017/1151. The values do not take into account in particular use and driving conditions, equipment or options and may vary depending on the format of tyres. For more information on official fuel consumption and CO<sub>2</sub> emission values, please read the guidelines at http://vanfueldata.dft.gov.uk/

<sup>##</sup>Fuel consumption and CO<sub>2</sub> emission data are determined according to the WLTP test cycle. Full data relating to WLTP test cycles can be found at: www.vauxhall.co.uk/wltp

## COMBO FUEL ECONOMY/EMISSIONS

	NEDC mpg		WLTP Fuel econom	y mpg (litres/100km)##		
	(litres/100km)#		CO <sub>2</sub> (g/km)# Combined Low High  108 47.1 (6.0) 51.4 (5.5)  114 45.6 (6.2) 48.7 (5.8)  119 47.9 (5.9) 49.5 (5.7)  144 - 41.3 (6.8)  108 47.1 (6.0) 51.4 (5.5)  108 48.7 (5.8) 50.5 (5.6)  108 48.7 (5.8) 50.5 (5.6)  111 49.5 (5.7) 49.5 (5.7)	Combined	CO <sub>2</sub> (	g/km)##
	Combined	CO <sub>2</sub> (g/km)#			High	Low
L2 EDITION PANEL VAN EURO 6D TEMP (6.2)						
2300 1.5 (100PS) Turbo D	68.9 (4.1)	108	47.1 (6.0)	51.4 (5.5)	158	144
2300 1.5 (130PS) Turbo D S/S Automatic	65.7 (4.3)	114	45.6 (6.2)	48.7 (5.8)	162	151
2300 1.5 (130PS) Turbo D S/S 4x4 (FWD default)	62.8 (4.5)	119	47.9 (5.9)	49.5 (5.7)	155	150
2300 1.5 (130PS) Turbo D S/S 4x4 (four-wheel drive mode)	51.7 (5.5	144	_	41.3 (6.8)	179	_
L2 DYNAMIC PANEL VAN EURO 6D TEMP (6.2)						
2300 1.5 (100PS) Turbo D	68.9 (4.1)	108	47.1 (6.0)	51.4 (5.5)	158	145
L2 SPORTIVE PANEL VAN EURO 6D TEMP (6.2)						
2300 1.5 (100PS) Turbo D	68.9 (4.1)	108	48.7 (5.8)	50.5 (5.6)	152	147
L2 ELITE PANEL VAN EURO 6D TEMP (6.2)						
2300 1.5 (100PS) Turbo D	68.9 (4.1)	108	48.7 (5.8)	50.5 (5.6)	152	148
L2 EDITION CREW VAN EURO 6D TEMP (6.2)						
2300 1.5 (100PS) Turbo D	67.3 (4.2)	111	49.5 (5.7)	50.5 (5.6)	150	148
L2 SPORTIVE CREW VAN EURO 6D TEMP (6.2)						
2300 1.5 (100PS) Turbo D	67.3 (4.2)	111	49.5 (5.7)	49.5 (5.7)	150	148

S/S = Start/Stop.

For fuel economy and CO<sub>2</sub> two sets of data are provided. All engines are validated to emissions standard Euro 6D Temp (6.2) which uses the newer WLTP cycle. This cycle is intended to be a closer representation to economy achieved in the real world and is included for this transparency. NEDC figures are not from the older cycle but in fact are a derived back-correlation calculation from the WLTP test data. Some systems and protocols such as the 2020 CO<sub>2</sub> target will use this figure, and hence it is included for this, and also to enable comparison to outgoing models.

#Fuel consumption and CO<sub>2</sub> emission data are determined using the Worldwide harmonised Light vehicles Test Procedure (WLTP), and the relevant values are translated back to allow the comparability into NEDC, according to regulations R (EC) No. 715/2007, R (EU) No. 2017/1153 and R (EU) No. 2017/1151. The values do not take into account in particular use and driving conditions, equipment or options and may vary depending on the format of tyres. For more information on official fuel consumption and CO<sub>2</sub> emission values, please read the guidelines at http://vanfueldata.dft.gov.uk/

<sup>##</sup>Fuel consumption and CO<sub>2</sub> emission data are determined according to the WLTP test cycle. Full data relating to WLTP test cycles can be found at: www.vauxhall.co.uk/wltp

DRIVER ASSISTANCE	Option code	Edition	Dynamic	Sportive	Griffin	Elite	Price (£) exc. VAT	Price (£) inc. VAT
Parking brake		•	•	•				
• Floor-mounted handbrake lever – Sportive automatic models only.								
• Electronic parking brake – Standard on Sportive manual models only.				•	•	•		
Adaptive Cruise Control with speed limiter and intelligent speed adaptation – 1.5 (130PS) diesel manual models. Only available in conjunction with Safety Pack.	K38			0			250.00	300.00
Parking sensors • Rear parking distance sensors • Audible warning	UD7	0	•	•	•	•	200.00	240.00
• Front and rear parking distance sensors – Not available on Crew Van.	UD5		0	0		•	400.00	480.00
<ul> <li>Surround rear vision – Only available in conjunction with front fog lights and front/rear parking distance sensors.</li> <li>Permanent display through digital rear-view mirror with three functions:</li> <li>Side passenger view – Enables passenger side blind spot to be seen</li> <li>Rear-view monitoring – Provides an image from the rear and effectively replaces rear-view mirror</li> <li>Visual aid for reversing – Displays area to the rear of the vehicle when in reverse gear and indicates the width of the vehicle with the rear-view mirrors extended</li> </ul>	UL3		0	0		•	500.00	600.00
Rear-view camera for park assistance Display appears in rear-view mirror with standard radio, or in multimedia display in combination with Multimedia system (iO5) or Multimedia Navi Pro system (iO6) – Only available with front fog lights and rear, or front/rear parking distance sensors. Not available on Crew Van	UVC	0	0	0			250.00	300.00

DRIVER ASSISTANCE CONTINUED	Option code	Edition	Dynamic	Sportive	Griffin	Elite	Price (£) exc. VAT	Price (£) inc. VAT
Head-up display • Navigation directions • Speedometer • Rev counter • Set speed of cruise control and speed limiter • Forward collision alert	UV6			0		0	300.00	360.00
Construction Pack with IntelliGrip								
Improved protection and grip with engine sump guard/shield and Michelin Latitude Tour Mud and Snow tyres. IntelliGrip traction control is designed to increase grip in difficult conditions without the additional weight of a conventional four-wheel drive system. It's an innovative grip control system that provides improved traction on certain terrain and conditions through a combination of optimised torque distribution and limited wheel spin, managed through the electronic stability programme.	HMG (includes PS4)	0	0				930.00	1,116.00
<ul> <li>Underride protection • 215/65 R16 tyres • Increased chassis height (+30mm)</li> <li>IntelliGrip: A choice of five selectable modes to suit the driving conditions: ESP on, ESP off, snow, mud, sand</li> <li>Not available on 4x4 models.</li> </ul>								

SAFETY	Option code	Edition	Dynamic	Sportive	Griffin	Elite	Price (£) exc. VAT	Price (£) inc. VAT
Driver/passenger airbags • Driver's airbag		•	•	•	•	•		
<ul> <li>Driver and front passenger's airbag</li> <li>Standard on Automatic models.</li> </ul>	AK5	0	0	0		0	120.00	144.00
• Driver and front passenger's side-impact airbags – Standard on Crew Van models.	AJ7		0	0		0	490.00	588.00
• Driver and front passenger's side-impact and curtain airbags – Not available on Crew Van.	AKB		0	0		0	490.00	588.00
<ul> <li>Seatbelts</li> <li>Height-adjustable lap and diagonal inertia-reel front seatbelts • Three lap and diagonal inertia-reel rear seatbelts (Crew Van)</li> <li>'Seatbelt unfastened' audible warning and warning light (includes rear seat passengers on Crew Van)</li> <li>Front body-lock diagonal seatbelt pretensioner system – Tightens the seatbelt during the early stages of a frontal impact.</li> <li>Drivers and front passenger's lap belt pretensioner system</li> <li>Front seatbelt force limiters – Reduces potential upper body injuries during a frontal impact.</li> </ul>		•	•	•	•	•		
Child safety  • Deactivation switch for front passenger's front and side-impact airbags (when specified)  – Permits the safe use of a child seat in the front passenger seat.				0				
Driver/passenger safety • Energy-absorbing steering column • Side-impact protection beams • Reinforced passenger safety cell • Deformation zones front and rear		•	•	•	•	•		
<ul> <li>Braking and stability</li> <li>Electronic stability programme • Anti-lock braking system • Corner stability control • Traction control • Hill start assist</li> <li>Engine drag torque control – Improves directional stability by preventing the driven wheels from locking on slippery surfaces under the influence of engine braking. • Emergency brake assist • Electronic brakeforce distribution</li> </ul>		•	•	•	•	•		
Tyre pressure  • Deflation detection system – Not available on 4x4.	UJO	0	0	0		•	185.00	222.00
Overload indicator Prevents risk of overloading. Avoids risk of a fine for exceeding the load limit. – Not available on 4x4 or Crew Van models.	J89	0	0	0		0	260.00	312.00

 $<sup>\</sup>blacksquare =$  Standard equipment.  $\bigcirc =$  Optional at extra cost.  $\square =$  Only available when passenger's airbag options are specified.

SAFETY CONTINUED	Option code	Edition	Dynamic	Sportive	Griffin	Elite	Price (£) exc. VAT	Price (£) inc. VAT
Bulkhead Full-height steel bulkhead – Sportive and Elite models include load-through facility.		•	•	•	•	•		
	4.1/2							
Full-height steel bulkhead with window – Panel <b>V</b> an.	AX9	0	O				175.00	210.00
Two-position moveable ladder frame bulkhead – Crew Van.		•		•				
Safety Pack  - Standard on Automatic models. Includes leather-covered steering wheel. Requires electronic cruise control or adaptive cruise control with speed limiter and intelligent speed adaptation. Not available on 4x4 models.								
Front camera system								
A range of class-leading driver assistance and safety features are controlled by the front camera system.								
Lane keep assist with lane departure warning								
If the driver has not actively steered or signalled, the lane departure warning system provides gentle steering correction and warns when the vehicle moves outside of lane markings at speeds above 40mph.								
• Warning light in instrument cluster • Audible warning • Facia on/off switch								
Speed sign recognition								
Detects and then displays speed limits, reducing uncertainty and the risk of speeding.	B26	0	0	0		0	805.00	966.00
Driver drowsiness system The system monitors driving time and driving behaviour to help prevent accidents caused by tiredness.								
Forward collision alert								
The system operates Automatically from 3mph and gives an audible warning as well as a visual warning when approaching another vehicle too quickly.								
Automatic emergency braking with pedestrian detection								
The system works Automatically in conjunction with forward collision alert, at speeds between 3mph and 70mph, and detects both vehicles and pedestrians. If no avoiding action is taken by the driver, at speeds below 19mph the system Automatically slows the vehicle to a full stop with emergency braking of 0.9g. At speeds from 19mph to 70mph it brakes Automatically to reduce speed by a maximum of 30mph – to reduce speed even further the driver must brake him/herself. The operational speed range of the system depends on the detected obstacle (mobile target: from 3 to 53mph; fixed target: from 3 to 70mph; pedestrian: from 3 to 37mph). Vauxhall driver assistance systems are intended to support the driver within the system-imminent limitations. The driver remains responsible for the driving task.								

SECURITY	Option code	Edition	Dynamic	Sportive	Griffin	Elite	Price (£) exc. VAT	Price (£) inc. VAT
Standard security features  • Electronically protected audio equipment • Engine deadlock immobiliser		•	•	•	•	•		
• Visible Vehicle Identification Number (VIN) • Locking wheel bolts for alloy wheels (where fitted)								
Remote control central locking								
Operates on all doors and fuel filler flap		•		•	•	•		
<ul> <li>Driver's internal central locking activation switch</li> <li>Two folding keys, each with integral remote control function</li> </ul>								
Remote control security alarm system								
<ul> <li>Remote control – Operates in conjunction with central locking.</li> <li>Bonnet protection – Prevents access to the engine bay.</li> </ul>								
<ul> <li>Visible security LED on facia</li> <li>Load area protection – Monitors the load compartment preventing access.</li> </ul>	PS6	0	•	•	•	•	150.00	180.00
• Door protection – Monitors the position of all doors.								
<ul> <li>Ultrasonic intrusion sensor</li> <li>Power alarm sounder</li> <li>Vehicle theft attempt and diagnostic indication – Shows in the display any attempt to enter or steal the vehicle during driver absence.</li> </ul>								

DRIVER INFORMATION	Option code	Edition	Dynamic	Sportive	Griffin	Elite	Price (£) exc. VAT	Price (£) inc. VAT
Instrumentation  • Speedometer • Rev counter  • Fuel gauge with low fuel level warning light  • Water temperature gauge with warning light  • Shift-up indication light (manual models only) – Indicates when to change gear for optimum fuel economy.		•	•	•	•	•		
Driver information display  Centrally located in instrument cluster.  • Displays trip computer data • Total mileage • Service-due indicator		•	•	•	•	•		
Multi-function trip computer  Displayed on driver information display.  Trip mileage • Vehicle range based on remaining fuel  Average speed • Average fuel economy  Instantaneous fuel economy		•	•	•	•	•		
Central facia display  Format dependent on infotainment unit.  • Audio information • Digital clock with Automatic RDS time adjustment  • Outside air temperature with ice warning function  • Additional features dependent on infotainment unit – See infotainment for details.		•	•	•	•	•		

SEATING AND COMFORT	Option code	Edition	Dynamic	Sportive	Griffin	Elite	Price (£) exc. VAT	Price (£) inc. VAT
Adjustable steering column		•	•	•		•		
Reach and rake-adjustable steering column								
Driver's seat								
4-way adjustable.								
• Reach • Backrest recline								
Driver's seat								
6-way adjustable.	A2V	0	•				125.00	150.00
• Height • Reach • Manual lumbar adjustment • Armrest								
Front passenger's seat								
• Fixed • Underseat storage								
Front passenger's seat – Sportive automatic models only.								
4-way adjustable.				•				
• Reach • Backrest recline • Manual lumbar adjustment								
Front passenger's seat – Sportive manual models only.								
• Dual front passengers' fixed bench seat • Fold-flat centre seat backrest with table				•				
• Two-way foldable outer seat								
Front passenger's seat – Crew Van models.								
4-way adjustable and foldable.		•		•				
• Reach • Backrest recline • Armrest								
Second-row – Crew Van models.								
• Three-person layout • 60/40 split-folding rear seat • Fold and tumble facility		•		•				
Height-adjustable and removable head restraints								
Seat trim								
Mistral Grey with Curitiba fabric seat trim inserts								

SEATING AND COMFORT CONTINUED	Option code	Edition	Dynami	Sportiv	Griffin	Elite	Price (£) exc. VAT	Price (£) inc. VAT
FlexCargo Pack								
Panel Van.  • Dual front passengers' fixed bench seat • Fold-flat centre seat backrest with integrated table  • Two-way foldable outer seat • Load-through bulkhead • Electric parking brake  • 'Seatbelt unfastened' audible warning and warning light  – Manual models only. Includes 6-way adjustable driver's seat on Edition models.	AYW	0	0	•	•	•	612.00	735.00
FlexCargo Glazed Pack								
Panel Van.  • Dual front passengers' fixed bench seat • Fold-flat centre seat backrest with integrated table  • Two-way foldable outer seat • Load-through glazed bulkhead • Electric parking brake  • 'Seatbelt unfastened' audible warning and warning light  - Manual models only. Available only when glazed rear door option is specified.  Includes 6-way adjustable driver's seat on Edition models.	AYV	0	0	0		0	690.00 80.00	828.00 96.00

HEATING AND VENTILATION	Option code	Edition	Dynamic	Sportive	Griffin	Elite	Price (£) exc. VAT	Price (£) inc. VAT
Cab heating  • Six-speed fan • Illuminated controls • Four adjustable facia vents  • Windscreen demist vents • Side window demist vents		•	•	•	•	•		
Air conditioning  • Air recirculation facility  • Cabin particulate filter – Removes dust, airborne particles and pollen.	C60	0	•	•	•	•	600.00	720.00
<ul> <li>Electronic climate control including air conditioning</li> <li>Dual-zone control - allowing different temperature settings for driver and front passenger.</li> <li>Advanced predictive logic control system using sun sensors</li> <li>Partial air recirculation - faster warm up/cool down.</li> <li>Cabin particulate filter - removes dust, airborne particles and pollen.</li> <li>Automatic air direction and fan speed with manual override • LCD temperature display</li> <li>Illuminated controls</li> <li>Only available when the Sight and Light Pack is specified.</li> </ul>	CJ2					0	200.00	240.00
INTERIOR CONVENIENCE AND STORAGE			ı	ı	I I		Ι	
<ul> <li>Mirrors</li> <li>Dipping rear-view mirror – When glazed bulkhead and rear doors are specified.</li> <li>Driver's and front passenger's sunvisors • Vanity mirror on rear of driver's sunvisor</li> </ul>		•	•	•	•	•		
Front compartments  Two facia-mounted drinks holders  Two drinks holders in centre console  Large open storage pocket behind infotainment screen  Small open storage compartment behind gear lever  Two large and two small open door pockets  Open storage compartment below glovebox  Full-width overhead storage shelf with ambient lighting		•	•	•	•	•		

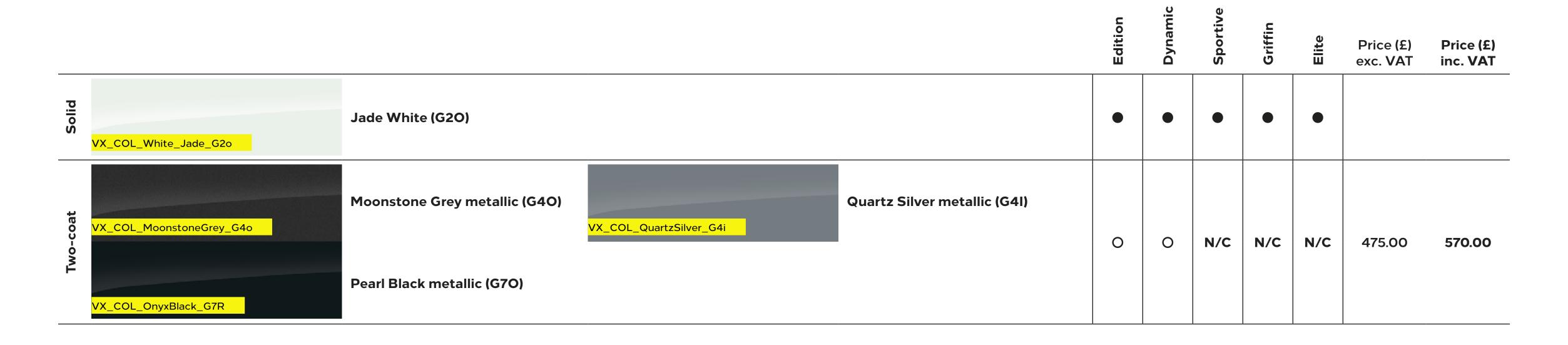
LOAD AREA	Option code	Edition	Dynamic	Sportive	Griffin	Elite	Price (£) exc. VAT	Price (£) inc. VAT
Load floor covering – Panel Van only.  • Plywood load floor covering	CRJ	0	0	0		0	180.00	216.00
Vinyl load floor covering – Standard on Crew Van models.	CRK	0	0	0		•	60.00	72.00
Illuminated load area		•	•	•	•	•		
Fixed floor-mounted load restraint lashing eyes – Six.		•	•	•	•	•		
LED illuminated load area – Panel Van only.	8G8	0	0	0		0	200.00	240.00
Side access – Unglazed.  • Nearside sliding side-access door – L1 models.		•	•	•	•	•		
• Nearside and offside sliding side-access doors – Standard on L2 and Crew Van models.	CVM	0	0	0		0	220.00	264.00
Side access – Glazed. Panel Van only. • Fixed window in nearside sliding side-access door • Fixed window in opposite panel – L1 models.	BSB	0	0	0		0	320.00	384.00
Side access – Glazed. Panel Van only.  • Offside sliding side-access door • Fixed window in nearside sliding side-access door • Fixed window in offside sliding side-access door – L1 models.	BSA	0	0	0		0	540.00	648.00
Side access – Glazed. Panel Van only.  • Fixed window in nearside sliding side-access door • Fixed window in offside sliding side-access door – L2 models.	BSB	0	0	0		0	320.00	384.00
Rear access – Unglazed.  • Twin solid rear doors		•	•	•	•	•		
Rear access – Glazed.  • Twin glazed rear doors – Only available with glazed bulkhead options.	J1X	0	0	0		0	160.00	192.00

INFOTAINMENT	Option code	Edition	Dynamic	Sportive	Griffin	Elite	Price (£) exc. VAT	Price (£) inc. VAT
Radio Onboard features:								
• AM/FM stereo radio • DAB Digital radio • RDS with Traffic Programme • 20 watts per channel output • Four speakers								
Media connections:  • USB connection with iPod control • Bluetooth® A2DP audio streaming (Advanced Audio Distribution Profile)		•	•					
Mobile phone portal: • Bluetooth® connectivity • Handsfree calls via steering wheel controls • Vehicle microphone								
Multimedia								
Onboard features: • 8-inch colour touchscreen • AM/FM stereo radio with 25 station presets • DAB Digital radio • RDS with Traffic Programme • 20 watts per channel output • Four speakers								
Media connections: • USB connection with iPod control • Bluetooth® A2DP audio streaming (Advanced Audio Distribution Profile)								
<ul> <li>Mobile phone portal:</li> <li>Bluetooth® connectivity • Handsfree calls via steering wheel controls • Vehicle microphone</li> <li>Phone book access – Contacts/last calls/missed calls etc. are mirrored on the display and are easily navigated using the touchscreen (features dependent on mobile phone).</li> </ul>	i05	0	0	•	•		400.00	480.00
Smartphone interface:								
<ul> <li>Apple CarPlay</li> <li>Android Auto<sup>™</sup> – Smartphone projection that allows operations via voice command, touchscreen and buttons to control apps and music playback.</li> </ul>								

INFOTAINMENT CONTINUED	Option code	Edition	Dynamic	Sportive	Griffin	Elite	Price (£) exc. <b>VA</b> T	Price (£) inc. VAT
Multimedia Navi Pro – Requires electronic cruise control or adaptive cruise control with speed limiter and intelligent speed adaptation.  Onboard features:  • 8-inch colour touchscreen • AM/FM stereo radio with 25 station presets • DAB Digital radio • RDS with Traffic Programme  • 20 watts per channel output • Four speakers  Navigation features:		0	0				550.00	660.00
<ul> <li>Satellite navigation system</li> <li>3D street level mapping</li> <li>European coverage</li> <li>Structured or one-box destination entry</li> <li>Points-of-interest search</li> <li>Eco routing</li> <li>Map updates via USB</li> </ul>								
Media connections: • USB connection with iPod control • Bluetooth® A2DP audio streaming (Advanced Audio Distribution Profile)	106			0			150.00	180.00
<ul> <li>Mobile phone portal:</li> <li>Bluetooth® connectivity • Handsfree calls via steering wheel controls • Vehicle microphone</li> <li>Phone book access – Contacts/last calls/missed calls etc. are mirrored on the display and are easily navigated using the touchscreen (features dependent on mobile phone).</li> </ul>						•		
<ul> <li>Smartphone interface:</li> <li>Apple CarPlay</li> <li>Android Auto™ – Smartphone projection that allows operations via voice command, touchscreen and buttons to control apps and music playback.</li> </ul>								
Steering wheel mounted audio controls								
– Standard on Automatic Edition models.								
12-volt electrical accessory socket - Centre console.		•	•	•	•	•		
230-volt electrical accessory socket	KI5			0		0	100.00	120.00
Vauxhall Connect		•	•	•	•	•		

Option code	Edition	Dynamic	Sportive	Griffin	Elite	Price (£) exc. VAT	Price (£) inc. VAT
	•	•	•	•	•		
			•	•	•		
					•		
	•	•	•	•	•		
	•	•	•	•	•		
T3U	0	0	•	•	•	125.00	150.00
VTO	0	0	0		0	210.00	252.00
E2R			0		0	125.00	150.00
XZSW	0					3,800.00	4,560.00
	T3U VTO E2R	T3U O VTO O E2R	Option code  T3U O VTO O E2R	Option code  Tau  Option of the first state of the	Option code	Option code	Option code         III         Price (£) exc. VAT           •         •         •         •           •         •         •         •           T3U         O         O         •         •         125.00           VTO         O         O         O         125.00

## **EXTERIOR COLOURS**



# COMBO WHEELS AND TYRES

	Option code	Edition	Dynamic	Sportive	Griffin	Elite		ce (£) . VAT
15-inch steel spare wheel • 185/65 R 15 tyres • In lieu of emergency tyre inflation kit	RU3	N/C	N/C				No-cost optic	on
16-inch steel spare wheel • 205/60 R 16 tyres • In lieu of emergency tyre inflation kit	RU9	N/C	N/C	N/C	N/C	N/C	No-cost optic	on
15-inch steel wheels with centre caps (2000 models)  • 185/65 R 15 tyres • Emergency tyre inflation kit (in lieu of spare wheel)  16-inch steel wheels with centre caps (2300 models)  • 205/60 R 16 tyres • Emergency tyre inflation kit (in lieu of spare wheel)  16-inch steel wheels with full-diameter wheel trims (2300 models)  • 205/60 R 16 tyres • Emergency tyre inflation kit (in lieu of spare wheel)		•	•					
16-inch alloy wheels • 205/60 R 16 tyres • Emergency tyre inflation kit (in lieu of spare wheel)  VX_COM_28512_RRY								

# COMBO 4X4 WHEELS AND TYRES

	Option code	Edition	Price (£) exc. VAT	Price (£) inc. VAT
16-inch steel wheels with centre caps • 215/65 R 16 worksite tyres • Emergency tyre inflation kit (in lieu of spare wheel)  VX_COM_28907				

## SPECIFICATIONS

#### **Transmission**

- Front-wheel drive
- Five-speed manual gearbox 1.5 (75/100PS)
   Turbo D models
- Six-speed manual gearbox 1.5 (130PS)
   Turbo D models
- Eight-speed Automatic transmission
  available on 1.5 (130PS) Turbo D models

Replacing the traditional lever, the Automatic transmission selection-mode dial/drive wheel is an innovative solution that is both elegant and intuitive. By simply twisting the dial, the following modes can be selected:

- Park, for when the vehicle is stationary and the wheels are locked
- Drive, for Automatic forward motion
- Neutral, for when the vehicle is stationary, wheels are free
- Reverse, for Automatic backward motion

For an extra experience of dynamism, the shift paddles for Automatic transmissions are located behind the steering wheel, offering drivers an extra level of control that is highly ergonomic and intuitive. The shift paddles function in the following way:

- To go up a gear, the driver must pull the right lever towards themselves
- To go down a gear, the driver must pull the left lever towards themselves\*

#### **Steering**

- Speed-sensitive electric power-assisted system
- Turning circle (kerb-to-kerb) 11.0m (36 ft) L1 models, 11.8m (38.7 ft) L2 models

#### **Suspension**

**Front:** Independent. MacPherson struts with gas-pressure dampers and linear-rate coil springs. Anti-roll bar

Rear: Torsion beam with gas-pressure dampers and constant-rate coil springs (variable-rate on 2300 models)

#### **Fuel Tank Capacity**

• 50 litres (10.9 gallons)

#### **AdBlue® Tank Capacity**

• 17 Litres (3.7 gallons)

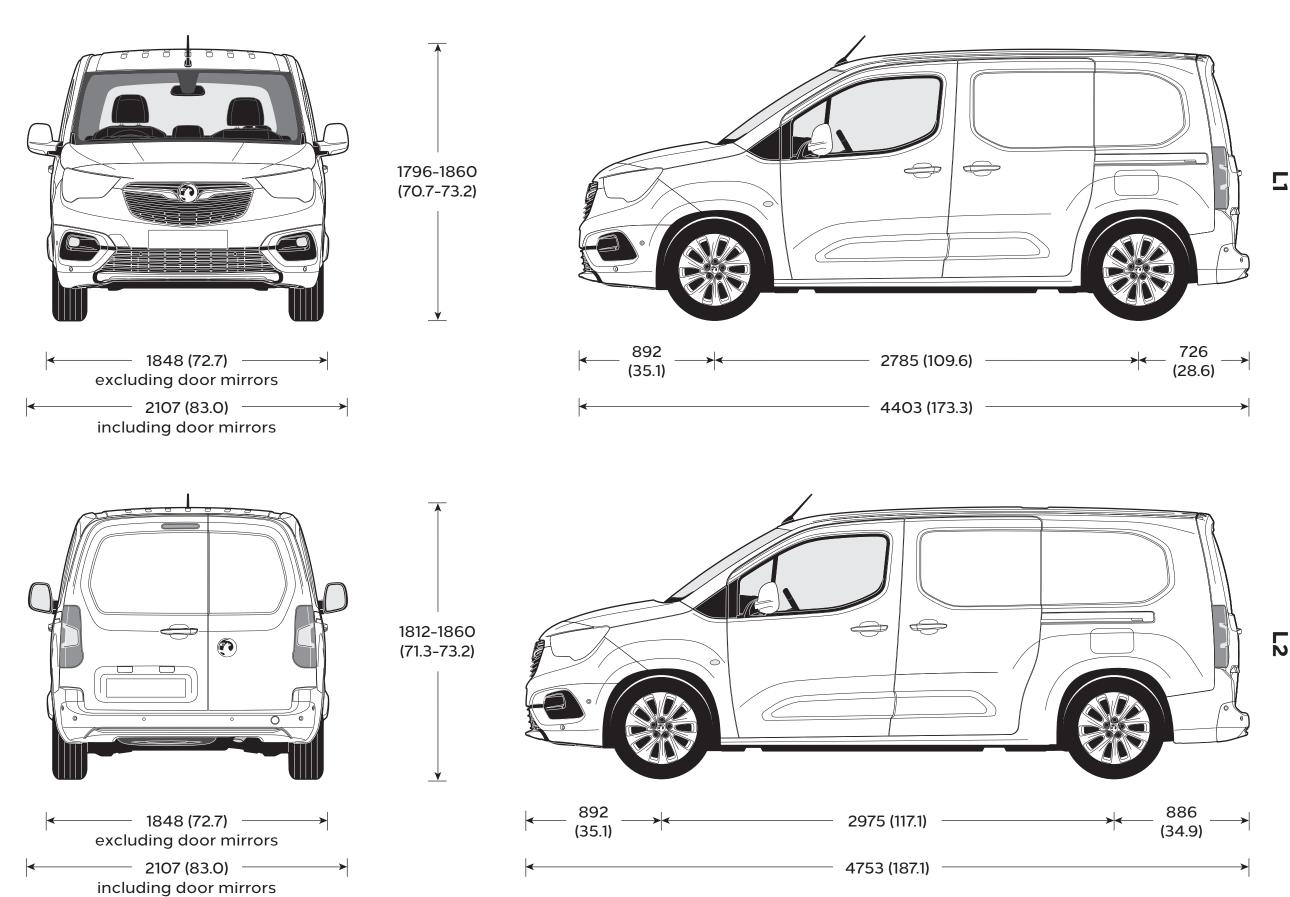
<sup>\*</sup>Please note: Only consecutive gear changes are possible.

## DIESEL ENGINES

Engine	1.5 (75PS) Turbo D BlueInjection	1.5 (100PS) Turbo D BlueInjection	1.5 (130PS) Turbo D Start/Stop BlueInjection
Capacity	1499cc	1499cc	1499cc
Maximum power	75PS (55kW) @ 3500rpm	100PS (75kW) @ 3500rpm	130PS (96kW) @ 3750rpm
Maximum torque	230Nm (170 lb.ft.) @ 1750rpm	250Nm (184 lb.ft.)	300Nm (221 lb.ft.)
Configuration	4 cylinders, 4 valves per cylinder, double overhead camshafts	4 cylinders, 4 valves per cylinder, double overhead camshafts	4 cylinders, 4 valves per cylinder, double overhead camshafts
Fuel/induction system	Turbocharger with intercooler. Common rail fuel injection	Variable-nozzle turbocharger with electric switching. Common rail direct injection	Variable-nozzle turbocharger with electric switching. Common rail direct injection
Emission compliance	Euro 6d-TEMP with Diesel Particulate Filter	Euro 6d-TEMP with Diesel Particulate Filter	Euro 6d-TEMP with Diesel Particulate Filter
Service interval	25,000 miles or 2 years (whichever occurs sooner)	25,000 miles or 2 years (whichever occurs sooner)	25,000 miles or 2 years (whichever occurs sooner)

## DIMENSIONS AND CAPACITIES

	Pane	Panel Van				
Loadspace Dimensions	L1	L2	L2			
Load length	1527 (60.1) – 1817 (71.5)	1877 (73.9) – 2167 (85.3)	1051 (41.4) – 2110 (83.1)			
Load length – With 'load through'	3090 (121.7)	3440 (135.4)	3050 (120.1)			
Maximum load height	1236 (48.7)	1243 (48.9)	1243 (48.9)			
Load width – With nearside side-access door	1630 (64.2)	_	-			
Load width – With nearside and offside side-access doors	1527 (60.1)	1527 (60.1)	1527 (60.1)			
Maximum width between wheel arches	1229 (48.4)	1229 (48.4)	1229 (48.4)			
Loading height	548 (21.6) – 610 (24.0)	548 (21.6) – 610 (24.0)	620 (24.4)			
Maximum rear door aperture width	1241 (48.9)	1241 (48.9)	1241 (48.9)			
Maximum rear door aperture height	1196 (47.1)	1196 (47.1)	1196 (47.1)			
Maximum side-access aperture width	675 (26.6)	675 (26.6)	759 (29.9)			
Maximum side-access aperture height	1072 (42.2)	1072 (42.2)	1072 (42.2)			
Loadspace Volumes cu.m (cu.ft.)						
Panel Van	3.3 (116.5)	3.9 (137.7)	-			
Panel Van – With 'load through'	3.8 (134.2)	4.4 (155.4)	-			
Crew Van – With seats folded	_	_	4.0 (141.2)			
Crew Van – With seats up (to top of seats)	_	_	1.8 (63.6)			
Crew Van – With seats up (to roof)	_	_	3.5 (123.6)			



# ACCESSORIES

SAFETY	Total (exc. VAT)
Safety kit (first aid kit, hi-vis vest and	
warning triangle)	£13
Warning triangle	£8
First aid kit	£13
Hi-vis safety vest	
– Adult	£4
– Child 3-6 years (42cm)	£3
- Child 7-12 years (52cm)	£3
Emergency seat belt cutter and ham	mer £16
Philips ADR620 dash cam	£91
Front parking sensors	£395
Rear parking sensors	£379
Alarm system	£381
Reinforced lock – Rear doors <sup>1</sup>	£233
Reinforced 3-point lock - Rear doors	<sup>1</sup> £630
Reinforced lock kit – Rear doors and	
1 side sliding door¹	£386
Reinforced lock kit – Rear doors and	
2 side sliding doors <sup>1</sup>	£1,232
Fire extinguisher with strap – 1kg	£19
Fire extinguisher with strap – 2kg	£27
Spare bulb kit	£59
•	

<b>PROTECTION</b>	otal exc. VAT)
Carpet mat set (front)	£47
Rubber mat set (front)	£44
Splash guards (rear)	£81
Rear window grilles (set of two)	£153
Wooden floor protection	
– L1	£177
Wooden side panel/wheel arch protect	tion
– L1	£304
Wooden floor protection	_
- L2	£212
Wooden side panel/wheel arch protection	
- L2	£321
Premium wooden floor protection	6025
- L1	£235
Premium wooden side panel/wheel ar	cn
protection - L1	COOO
	£333
Premium wooden floor protection – L2	£258
Premium wooden side panel/wheel ar	
protection	CII
-12	£373
Polypro floor protection	2313
- L1	£257
Polypro side panel/wheel arch protect	
– L1	£338
Polypro floor protection	
- L2	£303
Polypro side panel/wheel arch protect	tion
- L2	£350

COMFORT Total (	exc. VAT)
Smokers Pack	£17
Cupholder organisers	£7-£8
Fragrance diffuser	£20
Fragrance cartridge (various)	£15
TRANSPORT SOLUTIONS	
Roof base carrier <sup>1,2</sup> (set of 2 bars) for vehic	les
without roof rails	£150
Additional roof base carrier (1 bar) for vehice	cles
without roof rails	£88
Roof base carrier <sup>2</sup> (set of 2 bars) for vehicle	es
with roof rails	£183
Aluminium roof rack (without roof rails)	
– L1	£668
- L2	£738
Steel roof rack (without roof rails)	
– L1	£560
- L2	£640
Thule ladder tilt 311	£511
Thule ladder holder 330	£119
Thule ladder roller 335	£55
Thule front load stop system (side profiles)	£130
Thule front load stop system 321 (front)	£83
Thule ratchet tie down strap	£14
Thule fold down load stop 315	£52
Thule square bar adapter	£18
•	

### **GLOSSARY OF TERMS**

#### **Plated weight**

The maximum weight to which a vehicle or an axle may be loaded, determined either by the design of the components or by legislation. All commercial vehicles must carry a manufacturer's 'plate' showing the vehicle and axle gross 'plated weights'. It is an offence to drive a vehicle in a condition where any of these weights are exceeded.

#### **Minimum Mass**

Minimum Mass ('Mass in running order' on Certificate of Conformity and 'Mass in Service' on V5C form) is defined according to European Type Approval and include all fluids, tools and 90% fuel load. It is minimum mass for this variant and does not consider local specification/trim or deletable options (specific to Movano). Weights are also subject to manufacturing tolerances (EU Legislation allows 5% tolerance).

#### **Gross Vehicle Weight (GVW)**

The total permissible weight of a vehicle including payload and passengers, as shown on the manufacturer's plate.

#### **Gross Combination Weight (GCW)**

The maximum permissible weight of a vehicle, including payload and passengers, combined with the total weight of any trailer it is towing. The maximum GCW weight limit is quoted on the vehicle plate and must not be exceeded.

#### **Payload**

The total permissible weight that can be carried without exceeding the vehicle's plated weight. Payload do not include driver but do take into consideration specification/trim level:

Weights are also subject to manufacturing tolerances (EU Legislation allows 5% tolerance). Payload does not consider any additional options that a customer may order.

#### **Roof loads**

- Combo roof load should not exceed 100kg including the weight of the roof rack/carrier
- Vivaro roof load should not exceed 170kg including the weight of the roof rack/carrier
- Movano roof load should not exceed 200kg (150kg on H1 models) including the weight of the roof rack/carrier. H3 are not permitted to carry roof loads

#### Maximum towing weight

The maximum weight of any trailer and its load which may be towed within the limit of the vehicle's plated Gross Combination Weight (GCW). It is based on the ability of the vehicle – at full GCW – to restart on a 12% gradient, which is approximately 1 in 8.3, at sea level. At altitudes above 1500 metres, the engine output may drop with a corresponding reduction in towing capability. It is the operator's responsibility to ensure that the trailer noseweight does not cause the rear axle plated weight of the towing vehicle to be exceeded.

Always fit Vauxhall towing attachments and accessories available from your Vauxhall Commercial Vehicle Retailer. They are designed specifically for Vauxhall models and carry a 12-month warranty.

#### **Light Duty and Heavy Duty cycles**

For a Light Duty cycle (EC regulation 715/2007 with designation 'Euro 6') the emissions of the whole vehicle are evaluated whereas for Heavy Duty cycle (EC regulation 595/2009 with designation 'Euro VI') only the engine is bench tested. The requirement of which cycle is necessary is determined by the reference mass of the vehicle. In the case of Movano, reference mass calculations dictate that:

- N1 FWD and M1 FWD are approved as Light Duty
- N1 RWD, N2 RWD and M2 FWD are approved as Heavy Duty

#### Conversions

With Vivaro a new conversion portal is introduced. This significantly improves the transparency and response of all communication with body-builders, and converters:

#### www.converters-and-groupe-psa.com

This website contains complete technical guidelines necessary to convert Vauxhall commercial vehicles – Combo (K9), Vivaro (K0) and Movano (X62). All vital and fundamental information is now located in one place:

- Conversion Guidelines
- Technical Data
- 3D CAD (coming)
- WLTP guidance
- Body shell ordering

Additionally there is a new Q&A service for technical questions, and the new conversion approval process will also be managed through this portal.

Any converter of Vauxhall product should create an account on this portal including those using IVA as approval process. In fact WLTP will make this necessary.

### Commercial Vehicle Categories Differences between M1/N1 and M2/

N2 (Vehicles with GVW above 3500kg)

Category M: Passenger carriers

Category M1: Vehicles designed and constructed for the carriage of passengers and comprising no more than eight seats in addition to the driver's seat.

Category M2: Vehicles designed and constructed for the carriage of passengers, comprising more than eight seats in addition to the driver's seat, and having a maximum mass not exceeding 5 tonnes.

#### Category N: Goods vehicles

Category N1: Vehicles designed and constructed for the carriage of goods and having a maximum mass not exceeding 3.5 tonnes.

Category N2: Vehicles designed and constructed for the carriage of goods and having a maximum mass exceeding 3.5 tonnes but not exceeding 12 tonnes.

### Specific differences, all M2/N2 require the following:

**Speed limiter:** All M2/N2 vehicles are legally required to be speed limited. M2 to 62mph and N2 to 56mph.

### **GLOSSARY OF TERMS**

Driver licence: Commercial vehicles with GVW greater than 3.5 tonnes have different license requirements. For any new drivers C1 category is necessary. Under some circumstances (social purposes for a non-commercial body) it is possible to drive a minibus without a D1 entitlement (Minibus) however eligibility for this exemption should be confirmed with DVSA.

**Driver CPC:** Driver Certificate of Professional Competence mandates 35 hours of periodic training every 5 years to maintain licence (from September 2014).

Tachograph: It is a legal requirement to administer the activities of drivers subject to the EU or AETR drivers' hours rules, and also record the vehicle's speed, distance and time. A Smart Card is required for digital tachograph and these are available from the DVLA. The tachograph of a new vehicle must be calibrated within two weeks of first registration.

Operator's Licence: This may also be required to ensure that vehicles are kept safe and in good condition at all times. Specifically for M2, PSV (public service vehicle) operator's licence is required. Exemptions in some circumstances may be permitted but this should always be confirmed with DVSA.

MOT Testing: M2/N2 must be tested each year, and vehicle presented with a completed Certificate of Conformity (CoC). This is available from Vauxhall (regdata@gm.com) or from converter in case of second-stage conversion.

#### **Conversions - WLTP**

There is a mandatory CO<sub>2</sub> target that comes into effect in 2020. There are specific targets for both cars and light commercial vehicles. With respect to LCVs, Vauxhall will be responsible for the CO<sub>2</sub> of complete converted vehicle, and defined Maxi-Pollutant Values must be respected. These values are:

- Mass in Running Order (kg)
- Frontal Surface (m<sup>2</sup>)
- Rolling Resistance Coefficient of tyres (kg/t)
- Air Inlet Surface to cool the engine (dm²)

Conversion Guidelines; Maxi-Pollutant Values and links to CO<sub>2</sub> calculator can all be found on the converter portal at www.converters-and-groupe-psa.com

Second-stage conversions based on a Euro 6D TEMP engine cannot be registered unless they have passed the CO<sub>2</sub> calculator. If Maxi-Pollutant values are not followed, then CO<sub>2</sub> calculation will fail and converted vehicle cannot be registered. It would be necessary then to change the conversion.

# FURTHER INFORMATION

### Vauxhall on-the-road recommended retail prices (RRP)

To eliminate uncertainty about hidden costs incurred when buying a new commercial vehicle, Vauxhall publishes on-the-road prices and these are shown in the pricing tables within this price guide. The prices shown are manufacturer's recommended retail prices (RRP) unless otherwise stated, exclusive of VAT (currently at a rate of 20% which may be payable). These prices include the recommended cost of number plates, delivery to a Vauxhall Retailer of £583.33 (£700.00 including VAT), 12 months' Government Vehicle Excise Duty\* and the DVLA new vehicle first registration fee of £55.00\*.

Please note: The RRP does not include fuel supplied by the Retailer, motor insurance or any other goods or services supplied by agreement between the Retailer and customer.

#### **Price protection for all Vauxhalls**

Order a new Vauxhall for build in the current model year (as confirmed by your Retailer) for delivery no more than three months in advance and the price you are quoted is the price you pay. This is irrespective of any subsequent price rises between placing your order and delivery of your new commercial vehicle, but you must take delivery as soon as the commercial vehicle is available. Vauxhall Motors Limited is not liable for price adjustments caused by Government changes in the rate of VAT (currently 20%), Vehicle Excise Duty, DVLA new vehicle first registration fee or by any other applicable legislation or regulations.

#### In the event of an accident...

Vauxhall Accident Management helps keep you mobile following an accident. Benefits include vehicle recovery, Vauxhall-approved repairs and contacting your insurer. For more details, visit www.vauxhall.co.uk/AccidentManagement

#### **Vehicle Excise Duty**

The amount of Vehicle Excise Duty (road fund licence) payable on new commercial vehicles varies depending on gross vehicle weight (GVW) and European standard emissions compliance, as shown below\*.

Up to 3500kg GVW	£275.00
Over 3500kg GVW	£165.00

<sup>\*</sup>Correct at time of publication.

#### **Customer Care Commitment**

For added peace of mind, Vauxhall has an innovative Customer Care Commitment\*\* that offers the following:

- Three-year vehicle warranty consisting of a oneyear/unlimited mileage manufacturer's warranty and a second and third year manufacturer's warranty with a 60,000 miles (Combo) and 100,000 miles (Vivaro and Movano) limitation
- Vauxhall Assistance for 12 months from first registration
- Five years' body panel anti-perforation warranty
- \*\*Warranty is only on vehicles sourced from Vauxhall Motors Limited. Terms and conditions apply – please see your Vauxhall Retailer for details.

#### **Vauxhall Assistance**

Vauxhall Assistance is provided Automatically with every new Vauxhall Commercial Vehicle for 12 months from first registration and covers everything from accidents, mechanical breakdown to flat tyres. With Vauxhall Assistance help is literally just a free<sup>†</sup> phone call away, 24 hours a day, 365 days a year!

#### <sup>†</sup>Mobile phone users will be charged at their standard tariff.

#### **Vauxhall Extended Warranty**

For complete peace of mind Vauxhall offers an extended warranty that can be purchased on an annual basis following the expiry of the original new vehicle warranty. It covers most mechanical

and electrical components. Terms and conditions apply, for further details please contact your local Vauxhall Retailer.

#### **Protecting the environment**

Our products are increasingly winning environmental awards, both through the use of more recycled materials and by becoming cleaner and more efficient. For information on Vauxhall's efforts to achieve an environmentally sustainable future, including information on Design for Recycling, take-back of End-of-Life Vehicles (ELVs), and the recycling of ELVs, see www.vauxhall.co.uk/recycling

#### **Van Business Centres**

Keeping your van on the road. We know how important your van is to you, that's why we're geared up to minimise your downtime.

Our nationwide Van Business Centres provide fast, convenient value for money servicing, repairs and MOTs.

- All work is carried out by Vauxhall trained technicians using only genuine parts
- No appointments are required for diagnosis and we offer a 'while you wait' service

We have all the expertise required and will spare no effort to get you back in business as soon as possible.

#### Vauxhall Service Plan

Vauxhall Retailers offer a great service for owners of all Vauxhall vehicles. Value for money, regular offers and free check-ups, combined with the peace of mind that comes from using Vauxhall-trained technicians and genuine parts, help keep your vehicle in peak condition at all times. Every Vauxhall Retailer supports our customer promise:

#### We are Vauxhall experts

- Fully Vauxhall-trained technicians
- We use Vauxhall approved diagnostic equipment and specialist tools
- Full access to Vauxhall repair databases and technical centres

#### We are transparent

 Our invoicing will clearly set out the work at the price agreed with no hidden extras

#### We are never beaten on price

 We will match any written like for like service/ repair quote from a local<sup>††</sup> competitor using genuine repair methods and parts

#### We are convenient

- Flexible booking times to suit you
- 'One-stop shop' for every type of Vauxhall service
- While you wait facility on stocked tyres, batteries and exhausts
- Free courtesy vehicle or local collection with annual services and warranty work

#### We are thorough

- 25 point safety check with any workshop visit
- No obligation advice on essential and nonessential work
- Free check for safety enhancements and upgrades to your vehicle and software
- Free 'Wash and Vac' with every annual service
- Free fitting of wipers and external bulbs with annual services
- <sup>††</sup>A radius of five miles/20 minutes from your Vauxhall Retailer.

#### For more product information

For further information on the Vauxhall range or location of your nearest Vauxhall Retailer please call **0345 600 1500**. Alternatively, details can be found on our website at www.vauxhall.co.uk

For more information call **0345** 600 1500

Discover the full Vauxhall range at vauxhall.co.uk

Join us online

The invoice price, including delivery to Retailer, factory-fitted options, accessories fitted by the Retailer and number plates, is subject to VAT. Some feature descriptions in this guide may refer to, and some illustrations may show, optional equipment not included in the standard delivery. The information contained in this guide was accurate at the time of publication. We reserve the right to make changes in design and equipment. Please note that Vauxhall Retailers are not the agents of Vauxhall Motors Limited and are not authorised to bind Vauxhall Motors Limited by any specific or implied undertaking or representation. It is advisable to ensure that your motor insurance policy provides adequate cover for additional fitted options and accessories. The colours in this guide are only approximate actual colours. Illustrated optional equipment is available at extra charge. Availability, technical features and equipment provided on our vehicles can vary by model. For precise information on the equipment provided on our vehicles, please contact your local Vauxhall Retailer.



# Price and Specification Guide 7 July 2021 | Model Year 2021D



# W Winaro

Including Vivaro-e Range

CONTENTS To find the information you want use the links below to navigate around the guide:

Range Highlights	Features and Options	Dimensions and Capacities
Models	Exterior Colours	Accessories
Prices and Weights	Wheels and Tyres	Glossary of Terms
Fuel Economy and Emissions	Specifications	Further Information

#### **VIVARO MODEL YEAR 2021D**

### **NEW VIVARO-E RANGE HIGHLIGHTS**



#### **DYNAMIC**

#### **Standard features include:**

- Automatic transmission with e-toggle shift
- Electronic parking brake
- Electronic stability programme
- Traction control
- ABS with electronic brakeforce distribution
- Hill start assist
- Driver and front passengers' airbag
- Remote control central deadlocking
- Selective door locking
- Full-height steel bulkhead (Panel Van only)
- Six-way adjustable driver's seat with lumbar adjustment and armrest
- Dual front passengers' bench seat with underseat storage
- Multi-function trip computer
- 3.5-inch digital instrument cluster
- Cruise control with speed limiter
- Vauxhall Connect box
- Multimedia infotainment unit
- 7-inch colour touchscreen

# • Digital radio/AM/FM stereo radio

- Bluetooth® connectivity
- Steering wheel mounted audio and phone controls
- Nearside and offside sliding side-access doors
- Twin solid rear doors
- Electrically operated front windows with one-touch facility
- Electrically adjustable/heated door mirrors
- Remote control security alarm system
- Driver drowsiness alert (based on driving time)
- Cab soundproofing
- Laminated acoustic windscreen
- Front fog lights
- Rear parking distance sensors
- Rain-sensitive windscreen wipers
- Automatic lighting control
- 16-inch steel wheels
- Steel spare wheel



#### ELITE

#### Features over Dynamic:

- FlexCargo load-through bulkhead (Panel Van only)
- Fold-flat centre seat backrest providing flat work surface
- Multimedia Navi Pro satellite navigation system
- 7-inch colour touchscreen
- 3.5-inch colour information display
- Head-up display
- Panoramic rear-view camera
- Body-colour front bumpers
- Body-colour rear bumpers (L1)
- Body-colour rear corner bumper with black centre section (L2)
- Chrome-effect front grille
- Front fog lights
- Rear parking distance sensors
- Rain-sensitive windscreen wipers
- Automatic lighting control

LED daytime running lights

• Lane departure warning

#### OTR from £37,548.33\*

- Speed sign recognition with intelligent speed adaptation
- Side blind spot alert
- Semi-adaptive cruise control
- Forward collision alert with Automatic emergency braking and pedestrian detection
- Electrically folding door mirrors
- Front and rear parking distance sensors
- 17-inch silver alloy wheels
- Two-coat metallic paint

# VIVARO RANGE HIGHLIGHTS



#### EDITION OTR from £25,058.33\*

#### **Standard features include:**

- Electronic stability programme
- Traction control
- ABS with electronic brakeforce distribution
- Hill start assist
- Driver and front passengers' airbag
- Remote control central deadlocking
- Selective door locking
- Full-height steel bulkhead (Panel Van only)
- Six-way adjustable driver's seat with lumbar adjustment and armrest
- Dual front passengers' bench seat with underseat storage
- Multi-function trip computer
- Cruise control with speed limiter
- Vauxhall Connect box
- Digital radio/AM/FM stereo radio
- Bluetooth® connectivity
- Steering wheel mounted audio and phone controls
- Facia-mounted drinks holders
- Nearside and offside sliding side-access doors
- Twin solid rear doors
- Electrically operated front windows with one-touch facility
- Electrically adjustable/heated door mirrors
- 16-inch steel wheels
- Steel spare wheel



#### DYNAMIC OTR from £26,148.33\*

#### **Features over Edition:**

- Remote control security alarm system
- Driver drowsiness alert (based on driving time)
- Cab soundproofing
- Multimedia infotainment unit
- 7-inch colour touchscreen
- Air conditioning
- Laminated acoustic windscreen
- Front fog lights
- Rear parking distance sensors
- Rain-sensitive windscreen wipers
- Automatic lighting control



#### SPORTIVE OTR from £27,308.33\*

#### **Features over Edition:**

- FlexCargo load-through bulkhead (Panel Van only)
- Remote control security alarm system
- Driver drowsiness alert (based on driving time)
- Fold-flat centre seat backrest providing flat work surface
- Cab soundproofing
- Multimedia infotainment unit
- 7-inch colour touchscreen
- Air conditioning
- Laminated acoustic windscreen
- Body-colour front bumpers
- Body-colour rear bumpers (L1)
- Body-colour rear corner bumper with black centre section (L2)
- Chrome-effect front grille
- Front fog lights
- Rear parking distance sensors
- Rain-sensitive windscreen wipers
- Automatic lighting control
- LED daytime running lights
- 16-inch steel wheels with full-diameter wheel trims
- Two-coat metallic paint



#### GRIFFIN OTR from £21,323.33\*

#### **Features over Sportive:**

• 17-inch silver alloy wheels



#### ELITE

#### OTR from £31,198.33\*

#### **Features over Sportive:**

- Multimedia Navi Pro satellite navigation system
- Lane departure warning
- Speed sign recognition with intelligent speed adaptation
- Side blind spot alert
- Semi-adaptive cruise control
- Forward collision alert with Automatic emergency braking and pedestrian detection
- 3.5-inch colour information display
- Head-up display
- Panoramic rear-view camera
- Electrically folding door mirrors
- Front and rear parking distance sensors
- 17-inch silver alloy wheels

## **NEW VIVARO-E DYNAMIC**



L1 PANEL VAN ON-THE-ROAD PRICES		
	OTR RRP after PiVG exc. VAT*	Insurance Group
3100 100kw (136PS) auto – 50kWh battery	£29,198.33	38E
3100 100kw (136PS) auto – 75kWh battery	£33,698.33	40E
L2 PANEL VAN ON-THE-ROAD PRICES		
3100 100kw (136PS) auto – 50kWh battery	£30,348.33	38E
3100 100kw (136PS) auto – 75kWh battery	£34,848.33	41E
L1 PLATFORM CAB ON-THE-ROAD PRICES		
3100 100kW (136PS) auto – 50kW battery	From Q4	_
3100 100kW (136PS) auto – 75kW battery	From Q4	_

**Please note:** On-the-road recommended retail prices (RRP) include number plates and delivery to Retailer of £583.33 and new vehicle first registration fee of £55.00. Excludes fuel and insurance.

#### **FEATURES**

#### Infotainment:

- Multimedia audio system
- 7-inch colour touchscreen
- 3.5-inch digital instrument cluster
- AM/FM/DAB digital radio
- Bluetooth® audio streaming
- Bluetooth® mobile phone portal
- Apple CarPlay/Android Auto™
- USB audio connection

#### Interior convenience/styling:

- Automatic transmission with e-toggle shift
- Electric parking brake
- Air conditioning
- Multi-function trip computer
- Cruise control with speed limiter
- Vauxhall Connect box
- Steering column mounted audio and phone controls
- Six-way adjustable driver's seat with lumbar adjustment and armrest
- Dual front passengers' bench seat with underseat storage

#### **Exterior convenience/styling:**

- Rear parking distance sensors
- Laminated acoustic windscreen
- Front fog lights
- High beam assist
- Daytime running lights
- Rain-sensitive windscreen wipers
- Electrically adjustable/heated door mirrors
- Electrically operated front windows
- Nearside and offside sliding side-access doors
- Twin solid rear doors
- Side-protection mouldings
- 16-inch steel wheels

- Driver and front passengers' airbags
- Height-adjustable front lap and diagonal inertia-reel seatbelts
- Electronic stability programme with traction control
- Anti-lock braking system
- Full-height steel bulkhead
- Hill start assist
- Remote control central deadlocking
- Selective door locking
- Electronic engine deadlock immobiliser
- Remote control security alarm system

<sup>\*</sup>Price shown is after allowing for PiVG (Plug-in Van Grant).

### **NEW VIVARO-E ELITE**



L1 PANEL VAN ON-THE-ROAD PRICES		
	OTR RRP after PiVG exc. VAT*	Insurance Group
3100 100kw (136PS) auto – 75kWh battery	£37,548.33	41E
L2 PANEL VAN ON-THE-ROAD PRICES		
3100 100kw (136PS) auto – 75kWh battery	£38,698.33	41E
L2 DOUBLECAB ON-THE-ROAD PRICES		
3100 100kw (136PS) auto – 75kWh battery	£40,698.33	42E

Please note: On-the-road recommended retail prices (RRP) include number plates and delivery to Retailer of £583.33, 12 months' Vehicle Excise Duty and new vehicle first registration fee of £55.00. Excludes fuel and insurance.

#### **FEATURES**

#### Infotainment:

- Multimedia Navi Pro
- Fully integrated European sat nav system
- 7-inch colour touchscreen
- 3.5-inch digital instrument cluster
- Voice control
- AM/FM/DAB digital radio
- Bluetooth® audio streaming
- Bluetooth® mobile phone portal
- USB audio connection
- Second USB charging connection
- Four speakers

#### Interior convenience/styling:

- Automatic transmission with e-toggle shift
- Electric parking brake
- Air conditioning
- FlexCargo load-through bulkhead
- Multi-function trip computer
- Cruise control with speed limiter
- Vauxhall Connect box
- Steering column mounted audio and phone controls
- Six-way adjustable driver's seat with lumbar adjustment and armrest
- Dual front passengers' bench seat with underseat storage
- Three-individually contoured rear seats
- Doublecab models

**Please note**: Doublecab rear seating is not equipped with ISOFIX child seat mountings.

#### **Exterior convenience/styling:**

- Front and rear parking distance sensors
- Heat-reflective/acoustic windscreen
- Body-colour front bumpers
- Body-colour rear bumpers (L1)
- Body-colour rear corner bumper with black centre section (L2)
- Chrome-effect front grille
- Front fog lights

- Front cornering light
- Rain-sensitive windscreen wipers
- Electrically adjustable/heated door mirrors

#### **Exterior convenience/styling continued:**

- Electrically folding door mirrors
- Electrically operated front windows with one-touch facility
- Nearside and offside sliding side-access doors
- Twin solid rear doors
- Side-protection mouldings
- 17-inch silver alloy wheels

- Lane departure warning
- Speed sign recognition with intelligent speed adaptation
- Side blind spot alert
- Semi-adaptive cruise control
- Forward collision alert with Automatic emergency braking and pedestrian detection
- Head-up display
- Panoramic rear-view camera
- Driver drowsiness system
- Driver and front passengers' airbags
- Driver and front passengers' curtain and side-impact airbags – Doublecab model
- Height-adjustable front lap and diagonal inertia-reel seatbelts
- Electronic stability programme with traction control
- Anti-lock braking system
- Full-height steel bulkhead
- Full-height ABS plastic bulkhead with window
- Doublecab models
- Hill start assist
- Daytime running lights
- Remote control central deadlocking
- Selective door locking
- Electronic engine deadlock immobiliser
- Remote control security alarm system

<sup>\*</sup>Price shown is after allowing for PiVG (Plug-in Van Grant).

VX\_VIV\_31097

### VIVARO EDITION



L1 PANEL VAN ON-THE-ROAD PRICES		
	OTR RRP exc. <b>VA</b> T	Insurance Group
2700 1.5 (100PS) Turbo D S/S	£25,058.33	35A
2900 1.5 (100PS) Turbo D S/S	£25,558.33	36A
3100 2.0 (120PS) Turbo D S/S	£26,258.33	40A
L2 PANEL VAN ON-THE-ROAD PRICES		
2900 1.5 (100PS) Turbo D S/S	£25,958.33	37A
3100 2.0 (120PS) Turbo D S/S	£27,158.33	40A
L1 DOUBLECAB ON-THE-ROAD PRICES		
3100 2.0 (120PS) Turbo D S/S	£28,788.33	40A
L2 DOUBLECAB ON-THE-ROAD PRICES		
3100 2.0 (120PS) Turbo D S/S	£29,688.33	39A

Please note: On-the-road recommended retail prices (RRP) include number plates and delivery to Retailer of £583.33, 12 months' Vehicle Excise Duty and new vehicle first registration fee of £55.00. Excludes fuel and insurance.

S/S = Start/Stop.

#### **FEATURES**

#### Infotainment:

- AM/FM/DAB digital radio
- Bluetooth® audio streaming
- Bluetooth® mobile phone portal
- USB audio connection

#### **Interior convenience/styling:**

- Multi-function trip computer
- Cruise control with speed limiter
- Vauxhall Connect box
- Steering column mounted audio and phone controls
- Six-way adjustable driver's seat with lumbar adjustment and armrest
- Dual front passengers' bench seat with underseat storage
- Three-individually contoured rear seats
- Doublecab models

Please note: Doublecab rear seating is not equipped with ISOFIX child seat mountings.

#### **Exterior convenience/styling:**

- Electrically adjustable/heated door mirrors
- Electrically operated front windows
- Nearside and offside sliding side-access doors
- Twin solid rear doors
- Side-protection mouldings

- Driver and front passengers' airbags
- Driver and front passengers' curtain and side-impact airbags – Doublecab models
- Height-adjustable front lap and diagonal inertia-reel seatbelts
- Electronic stability programme with traction control
- Anti-lock braking system
- Full-height steel bulkhead Panel Van
- Folding bulkhead with integrated steel-framed mesh
- Doublecab models
- Hill start assist
- Daytime running lights
- Remote control central deadlocking
- Selective door locking
- Electronic engine deadlock immobiliser

## VIVARO DYNAMIC



L1 PANEL VAN ON-THE-ROAD PRICES		
	OTR RRP exc. <b>VA</b> T	Insurance Group
2700 1.5 (100PS) Turbo D S/S	£26,148.33	34E
2700 1.5 (120PS) Turbo D S/S	£26,848.33	35E
2900 1.5 (100PS) Turbo D S/S	£26,648.33	35E
3100 2.0 (120PS) Turbo D S/S	£27,348.33	39E
L2 PANEL VAN ON-THE-ROAD PRICES		
2900 1.5 (100PS) Turbo D S/S	£27,048.33	36E
3100 2.0 (120PS) Turbo D S/S	£28,248.33	39E
3100 2.0 (120PS) Turbo D S/S auto	£30,048.33	40E

Please note: On-the-road recommended retail prices (RRP) include number plates and delivery to Retailer of £583.33, 12 months' Vehicle Excise Duty and new vehicle first registration fee of £55.00. Excludes fuel and insurance. S/S = Start/Stop.

#### **FEATURES**

#### Infotainment:

- Multimedia audio system
- 7-inch colour touchscreen
- AM/FM/DAB digital radio
- Bluetooth® audio streaming
- Bluetooth® mobile phone portal
- Apple CarPlay/Android Auto™
- USB audio connection

#### Interior convenience/styling:

- Air conditioning
- Multi-function trip computer
- Cruise control with speed limiter
- Vauxhall Connect box
- Steering column mounted audio and phone controls
- Six-way adjustable driver's seat with lumbar adjustment and armrest
- Dual front passengers' bench seat with underseat storage

#### **Exterior convenience/styling:**

- Rear parking distance sensors
- Laminated acoustic windscreen
- Front fog lights
- High beam assist
- Daytime running lights
- Rain-sensitive windscreen wipers
- Electrically adjustable/heated door mirrors
- Electrically operated front windows
- Nearside and offside sliding side-access doors
- Twin solid rear doors
- Side-protection mouldings
- 16-inch steel wheels

- Driver and front passengers' airbags
- Height-adjustable front lap and diagonal inertia-reel seatbelts
- Electronic stability programme with traction control
- Anti-lock braking system
- Full-height steel bulkhead
- Hill start assist
- Remote control central deadlocking
- Selective door locking
- Electronic engine deadlock immobiliser
- Remote control security alarm system

### **VIVARO SPORTIVE**



L1 PANEL VAN ON-THE-ROAD PRICES		
	OTR RRP exc. <b>VA</b> T	Insurance Group
2700 1.5 (100PS) Turbo D S/S	£27,308.33	35E
2700 1.5 (120PS) Turbo D S/S	£28,008.33	36E
3100 2.0 (120PS) Turbo D S/S	£28,508.33	39E
L2 PANEL VAN ON-THE-ROAD PRICES		
2900 1.5 (100PS) Turbo D S/S	£28,208.33	36E
3100 2.0 (120PS) Turbo D S/S	£29,408.33	39E
3100 2.0 (120PS) Turbo D S/S auto	£31,208.33	40E
3100 2.0 (150PS) Turbo D S/S	£30,508.33	40E
L2 DOUBLECAB ON-THE-ROAD PRICES		
3100 2.0 (120PS) Turbo D S/S	£31,408.33	38E
3100 2.0 (120PS) Turbo D S/S auto	£33,208.33	39E

Please note: On-the-road recommended retail prices (RRP) include number plates and delivery to Retailer of £583.33, 12 months' Vehicle Excise Duty and new vehicle first registration fee of £55.00. Excludes fuel and insurance. S/S = Start/Stop.

#### **FEATURES**

#### Infotainment:

- Multimedia audio system
- 7-inch colour touchscreen
- AM/FM/DAB digital radio
- Bluetooth® audio streaming
- Bluetooth® mobile phone portal
- Apple CarPlay/Android Auto™
- Bluetooth® mobile phone portal
- USB audio connection

#### Interior convenience/styling:

- Air conditioning
- FlexCargo load-through bulkhead
- Multi-function trip computer
- Cruise control with speed limiter
- Vauxhall Connect box
- Steering column mounted audio and phone controls
- Six-way adjustable driver's seat with lumbar adjustment and armrest
- Dual front passengers' bench seat with underseat storage
- Three-individually contoured rear seats
- Doublecab models

**Please note**: Doublecab rear seating is not equipped with ISOFIX child seat mountings.

#### **Exterior convenience/styling:**

- Rear parking distance sensors
- Laminated acoustic windscreen
- Body-colour front bumpers
- Body-colour rear bumpers (L1)
- Body-colour rear corner bumper with black centre section (L2)
- Body-colour side-protection mouldings
- Body-colour door handles and mirror housings
- Chrome-effect front grille
- Front fog lights
- High beam assist
- LED daytime running lights
- Rain-sensitive windscreen wipers
- Electrically adjustable/heated door mirrors
- Electrically operated front windows
- Nearside and offside sliding side-access doors
- Twin solid rear doors
- Side-protection mouldings
- 16-inch steel wheels with full-diameter wheel trims

- Driver and front passengers' airbags
- Driver and front passengers' curtain and side-impact airbags – Doublecab models
- Height-adjustable front lap and diagonal inertia-reel seatbelts
- Electronic stability programme with traction control
- Anti-lock braking system
- Full-height steel bulkhead Panel Van
- Full-height ABS plastic bulkhead with window
- Doublecab only
- Hill start assist
- Remote control central deadlocking
- Selective door locking
- Electronic engine deadlock immobiliser
- Remote control security alarm system

# **VIVARO GRIFFIN**



L1 PANEL VAN ON-THE-ROAD PRICES		
	OTR RRP exc. <b>VA</b> T	Insurance Group
2700 1.5 (120PS) Turbo D S/S	£21,323.33	37E
L2 PANEL VAN ON-THE-ROAD PRICES		
3100 2.0 (120PS) Turbo D S/S	£22,373.33	40E

Please note: On-the-road recommended retail prices (RRP) include number plates and delivery to Retailer of £583.33, 12 months' Vehicle Excise Duty and new vehicle first registration fee of £55.00. Excludes fuel and insurance. S/S = Start/Stop.

#### **FEATURES**

#### Infotainment:

- Multimedia audio system
- 7-inch colour touchscreen
- AM/FM/DAB digital radio
- Bluetooth® audio streaming
- Bluetooth® mobile phone portal
- Apple CarPlay/Android Auto™
- Bluetooth® mobile phone portal
- USB audio connection

#### Interior convenience/styling:

- Air conditioning
- FlexCargo load-through bulkhead
- Multi-function trip computer
- Cruise control with speed limiter
- Vauxhall Connect box
- Steering column mounted audio and phone controls
- Six-way adjustable driver's seat with lumbar adjustment and armrest
- Dual front passengers' bench seat with underseat storage

#### **Exterior convenience/styling:**

- Rear parking distance sensors
- Laminated acoustic windscreen
- Body-colour front bumpers
- Body-colour rear bumpers (L1)
- Body-colour rear corner bumper with black centre section (L2)
- Body-colour side-protection mouldings
- Body-colour door handles and mirror housings
- Chrome-effect front grille
- Front fog lights
- High beam assist
- LED daytime running lights
- Rain-sensitive windscreen wipers
- Electrically adjustable/heated door mirrors
- Electrically operated front windows
- Nearside and offside sliding side-access doors
- Twin solid rear doors
- Side-protection mouldings
- 17-inch silver alloy wheels

- Driver and front passengers' airbags
- Height-adjustable front lap and diagonal inertia-reel seatbelts
- Electronic stability programme with traction control
- Anti-lock braking system
- Full-height steel bulkhead
- Hill start assist
- Remote control central deadlocking
- Selective door locking
- Electronic engine deadlock immobiliser
- Remote control security alarm system

### VIVARO ELITE



L1 PANEL VAN ON-THE-ROAD PRICES		
	OTR RRP exc. VAT	Insurance Group
3100 2.0 (120PS) Turbo D S/S	£31,198.33	40E
3100 2.0 (180PS) Turbo D S/S auto	£34,698.33	42E
L2 PANEL VAN ON-THE-ROAD PRICES		
3100 2.0 (120PS) Turbo D S/S	£32,098.33	40E
3100 2.0 (150PS) Turbo D S/S	£33,198.33	41E
3100 2.0 (180PS) Turbo D S/S auto	£35,598.33	42E
L2 DOUBLECAB ON-THE-ROAD PRICES		
3100 2.0 (120PS) Turbo D S/S	£34,098.33	39E
3100 2.0 (150PS) Turbo D S/S	£35,198.33	40E
3100 2.0 (180PS) Turbo D S/S auto	£37,598.33	42E

Please note: On-the-road recommended retail prices (RRP) include number plates and delivery to Retailer of £583.33, 12 months' Vehicle Excise Duty and new vehicle first registration fee of £55.00. Excludes fuel and insurance. S/S = Start/Stop.

#### **FEATURES**

#### **Infotainment:**

- Multimedia Navi Pro
- Fully integrated European sat nav system
- 7-inch colour touchscreen
- Voice control
- AM/FM/DAB digital radio
- Bluetooth® audio streaming
- Bluetooth® mobile phone portal
- USB audio connection
- Second USB charging connection
- Four speakers

#### Interior convenience/styling:

- Air conditioning
- FlexCargo load-through bulkhead
- Multi-function trip computer
- Cruise control with speed limiter
- Vauxhall Connect box
- Steering column mounted audio and phone controls
- Six-way adjustable driver's seat with lumbar adjustment and armrest
- Dual front passengers' bench seat with underseat storage
- Three-individually contoured rear seats
- Doublecab models

**Please note**: Doublecab rear seating is not equipped with ISOFIX child seat mountings.

#### **Exterior convenience/styling:**

- Front and rear parking distance sensors
- Heat-reflective/acoustic windscreen
- Body-colour front bumpers
- Body-colour rear bumpers (L1)
- Body-colour rear corner bumper with black centre section (L2)
- Chrome-effect front grille
- Front fog lights
- Front cornering light
- Rain-sensitive windscreen wipers
- Electrically adjustable/heated door mirrors

#### **Exterior convenience/styling continued:**

- Electrically folding door mirrors
- Electrically operated front windows with one-touch facility
- Nearside and offside sliding side-access doors
- Twin solid rear doors
- Side-protection mouldings
- 17-inch silver alloy wheels

- Lane departure warning
- Speed sign recognition with intelligent speed adaptation
- Side blind spot alert
- Semi-adaptive cruise control
- Forward collision alert with Automatic emergency braking and pedestrian detection
- 3.5-inch colour information display
- Head-up display
- Panoramic rear-view camera
- Driver drowsiness system
- Driver and front passengers' airbags
- Driver and front passengers' curtain and side-impact airbags – Doublecab model
- Height-adjustable front lap and diagonal inertia-reel seatbelts
- Electronic stability programme with traction control
- Anti-lock braking system
- Full-height steel bulkhead
- Full-height ABS plastic bulkhead with window
- Doublecab models
- Hill start assist
- Daytime running lights
- Remote control central deadlocking
- Selective door locking
- Electronic engine deadlock immobiliser
- Remote control security alarm system

### NEW VIVARO-E PANEL VAN PRICES/WEIGHTS

					Plated w	eights (kg)					
	Pack Code	Minimum Mass (kg)*	Maximum indicative payload (kg)*	Gross Vehicle Weights (GVW) (kg)	Front axle	Rear axle	Towing weights (kg) Braked	Plated Gross Combination Weights (GCW) (kg)	Price (£) exc. VAT	On-the-road RRP before PiVG (£) exc. VAT	On-the-road RRP after PiVG (£) exc. VAT
L1 DYNAMIC PANEL VAN	,										
3100 100kw (136PS) auto – 50kWh battery	8G05 9CQW	1874	1226	3100	1500	1800	1000	4100	34,560.00	35,198.33	29,198.33
3100 100kw (136PS) auto – 75kWh battery	8G05 9DQW	2025	1000	3025	1500	1800	1000	4100	39,060.00	39,698.33	33,698.33
L2 DYNAMIC PANEL VAN											
3100 100kw (136PS) auto – 50kWh battery	8G05 9CQ1	1902	1198	3100	1500	1800	1000	4100	35,710.00	36,348.33	30,348.33
3100 100kw (136PS) auto – 75kWh battery	8G05 9DQ1	2053	1002	3055	1500	1500	1000	4055	40,210.00	40,848.33	34,848.33
L1 ELITE PANEL VAN											
3100 100kw (136PS) auto – 75kWh battery	8H05 9DQW	2025	1000	3025	1500	1800	1000	4100	42,910.00	43,548.33	37,548.33
L2 ELITE PANEL VAN											
3100 100kw (136PS) auto – 75kWh battery	8H05 9DQ1	2053	1002	3055	1500	1800	1000	4055	44,060.00	44,698.33	38,698.33
L2 ELITE DOUBLECAB											
3100 100kw (136PS) auto – 75kWh battery**	8HC5 9DQ1	2113	987	3100	1500	1800	1000	4100	46,060.00	46,698.33	40,698.33
L1 DYNAMIC PLATFORM CAB											
3100 100kW (136PS) auto – 50kW battery	8F03 9CQW	1708	1392	3100	1500	1800	1000	4100	33,495.00	34,133.33	_
3100 100kW (136PS) auto – 75kW battery	8F03 9DQW	1859	1241	3100	1500	1800	1000	4100	37,995.00	38,633.33	_

Please note: On-the-road recommended retail prices (RRP) include number plates and delivery to Retailer of £583.33 exc. VAT (£700.00 inc. VAT) and new vehicle first registration fee of £55.00 (correct at time of publication). Excludes fuel and insurance. Price has been calculated using manufacturer estimates and includes an OZEV grant of up to £6,000.00 which has been deducted from the price of the vehicle (OZEV Grant not available in the Isle of Man). The grant is a government incentive and is subject to withdrawal prior to delivery of your vehicle. Retailers may be required to carry out more than one credit check during the course of the order process. You may be required to place a deposit when placing your order with your supplying Retailer. In the event of a price change, deposit refunds will be governed by your supplying Retailer's policy and as such must be discussed with the supplying Retailer.

Gross plated weights (including axle weights) quoted on the vehicle plate are to UK plated weight specification and must never be exceeded. Unbraked towing weight 750kg - all models.

<sup>\*</sup>Minimum Mass for standard vehicles will vary according to the vehicle specification (including trim, options and accessories) with a corresponding variation in payload.

<sup>\*\*</sup>VAT reclaimable status requires a minimum 1-tonne payload for Doublecabs in accordance with HMRC guidance. Doublecabs with a payload of less than 1-tonne may be eligible for VAT reclaimable status, subject to further HMRC assessment. Customers are advised to consult their local HMRC office or visit https://www.gov.uk/government/organisations/hm-revenue-customs for further details in relation to VAT reclaimable status. Payload calculations should take into consideration local UK Specification and Trim Level. Ordered options may also impact payload.

## VIVARO PANEL VAN PRICES/WEIGHTS

					Plated we	eights (kg)				
	Pack Code	Minimum Mass (kg)*	Maximum indicative payload (kg)*	Gross Vehicle Weights (GVW) (kg)	Front axle	Rear axle	Towing weights (kg) Braked	Plated Gross Combination Weights (GCW) (kg)	Price (£) exc. VAT	On-the-road RRP (£) exc. VAT
L1 EDITION PANEL VAN EURO 6D TEMP (6	5.2)									
2700 1.5 (100PS) Turbo D S/S	8C05 i1LW	1660	975	2635	1500	1500	1400	4035	24,145.00	£25,058.33
2900 1.5 (100PS) Turbo D S/S	8C05 i1LZ	1660	1170	2830	1500	1800	1400	4230	24,645.00	£25,558.33
3100 2.0 (120PS) Turbo D S/S	8C05 MKPW	1642	1458	3100	1500	1800	2500	5000	25,345.00	£26,258.33
L1 DYNAMIC PANEL VAN EURO 6D TEMP	(6.2)									
2700 1.5 (100PS) Turbo D S/S	8D05 i1LW	1660	975	2635	1500	1500	1400	4035	25,235.00	26,148.33
2700 1.5 (120PS) Turbo D S/S	8D05 iNLW	1581	1079	2660	1500	1500	1800	4460	25,935.00	26,848.33
2900 1.5 (100PS) Turbo D S/S	8D05 i1LZ	1660	1170	2830	1500	1800	1400	4230	25,735.00	26,648.33
3100 2.0 (120PS) Turbo D S/S	8D05 MKPW	1642	1458	3100	1500	1800	2500	5000	26,435.00	27,348.33
L1 SPORTIVE PANEL VAN EURO 6D TEMP	(6.2)									
2700 1.5 (100PS) Turbo D S/S	8D05 i1LY	1660	975	2635	1500	1500	1400	4035	26,395.00	27,308.33
2700 1.5 (120PS) Turbo D S/S	8D05 iNLY	1581	1079	2660	1500	1500	1800	4460	27,095.00	28,008.33
3100 2.0 (120PS) Turbo D S/S	8D05 MKPY	1642	1458	3100	1500	1800	2500	5000	27,595.00	28,508.33
L1 GRIFFIN PANEL VAN EURO 6D TEMP (6	.2)									
2700 1.5 (120PS) Turbo D S/S	8D05 iNLZ	1581	1079	2660	1500	1500	1800	4460	20,410.00	21,323.33
L1 ELITE PANEL VAN EURO 6D TEMP (6.2)			<del> </del>							
3100 2.0 (120PS) Turbo D S/S	8E05 MKPW	1642	1458	3100	1500	1800	2500	5000	30,285.00	31,198.33
3100 2.0 (180PS) Turbo D S/S auto	8E05 MG8W	1682	1418	3100	1500	1800	2500	4900	33,785.00	34,698.33

#### S/S = Start/Stop.

Please note: On-the-road recommended retail prices (RRP) include number plates and delivery to Retailer of £583.33 exc. VAT (£700.00 inc. VAT), 12 months' Vehicle Excise Duty and new vehicle first registration fee of £55.00 (correct at time of publication). Excludes fuel and insurance. Gross plated weights (including axle weights) quoted on the vehicle plate are to UK plated weight specification and must never be exceeded. Unbraked towing weight 750kg – all models.

<sup>\*</sup>Minimum Mass for standard vehicles include coolant, oil and 90% full fuel tank. They will vary according to the vehicle specification (including trim, options and accessories) with a corresponding variation in payload.

### VIVARO PANEL VAN PRICES/WEIGHTS

					Plated we	eights (kg)				
	Pack Code	Minimum Mass (kg)*	Maximum indicative payload (kg)*	Gross Vehicle Weights (GVW) (kg)	Front axle	Rear axle	Towing weights (kg) Braked	Plated Gross Combination Weights (GCW) (kg)	Price (£) exc. VAT	On-the-road RRP (£) exc. VAT
L2 EDITION PANEL VAN EURO 6D TEMP (6.2	2)									
2900 1.5 (100PS) Turbo D S/S	8C05 i1L1	1770	1060	2830	1500	1800	1400	4230	25,045.00	25,958.33
3100 2.0 (120PS) Turbo D S/S	8C05 MKP1	1685	1415	3100	1500	1800	2500	5000	26,245.00	27,158.33
L2 DYNAMIC PANEL VAN EURO 6D TEMP (6	.2)									
2900 1.5 (100PS) Turbo D S/S	8D05 i1L1	1770	1060	2830	1500	1800	1400	4230	26,135.00	27,048.33
3100 2.0 (120PS) Turbo D S/S	8D05 MKP1	1685	1415	3100	1500	1800	2500	5000	27,335.00	28,248.33
3100 2.0 (120PS) Turbo D S/S auto	8D05 MH81	1695	1405	3100	1500	1800	1800	4900	29,135.00	30,048.33
L2 SPORTIVE PANEL VAN EURO 6D TEMP (6	5.2)									
2900 1.5 (100PS) Turbo D S/S	8D05 i1LX	1770	1060	2830	1500	1800	1400	4230	27,295.00	28,208.33
3100 2.0 (120PS) Turbo D S/S	8D05 MKPX	1685	1415	3100	1500	1800	2500	5000	28,495.00	29,408.33
3100 2.0 (120PS) Turbo D S/S auto	8D05 MH8X	1695	1405	3100	1500	1800	1800	4900	30,295.00	31,208.33
3100 2.0 (150PS) Turbo D S/S	8D05 MLPX	1685	1415	3100	1500	1800	2500	5000	29,595.00	30,508.33
L2 GRIFFIN PANEL VAN EURO 6D TEMP (6.2	2)									
3100 2.0 (120PS) Turbo D S/S	8D05 MKPZ	1685	1415	3100	1500	1800	2500	5000	21,460.00	22,373.33
L2 ELITE PANEL VAN EURO 6D TEMP (6.2)	•									
3100 2.0 (120PS) Turbo D S/S	8E05 MKP1	1685	1415	3100	1500	1800	2500	5000	31,185.00	32,098.33
3100 2.0 (150PS) Turbo D S/S	8E05 MLP1	1685	1415	3100	1500	1800	2500	5000	32,285.00	33,198.33
3100 2.0 (180PS) Turbo D S/S auto	8E05 MG81	1650	1450	3100	1500	1800	2000	4900	34,685.00	35,598.33

#### S/S = Start/Stop.

Please note: On-the-road recommended retail prices (RRP) include number plates and delivery to Retailer of £583.33 exc. VAT (£700.00 inc. VAT), 12 months' Vehicle Excise Duty and new vehicle first registration fee of £55.00 (correct at time of publication). Excludes fuel and insurance. Gross plated weights (including axle weights) quoted on the vehicle plate are to UK plated weight specification and must never be exceeded. Unbraked towing weight 750kg – all models.

<sup>\*</sup>Minimum Mass for standard vehicles include coolant, oil and 90% full fuel tank. They will vary according to the vehicle specification (including trim, options and accessories) with a corresponding variation in payload.

# VIVARO DOUBLECAB PRICES/WEIGHTS

					Plated we	eights (kg)				
	Pack Code	Minimum Mass (kg)*	Maximum indicative payload (kg)*	Gross Vehicle Weights (GVW) (kg)	Front axle	Rear axle	Towing weights (kg) Braked	Plated Gross Combination Weights (GCW) (kg)	Price (£) exc. VAT	On-the-road RRP (£) exc. VAT
L1 EDITION DOUBLECAB EURO 6D TEMP (6.2)	•									
3100 2.0 (120PS) Turbo D S/S	8CF5 MKPW	1752	1308	3060	1500	1800	2500	5000	27,875.00	28,788.33
L2 EDITION DOUBLECAB EURO 6D TEMP (6.2)										
3100 2.0 (120PS) Turbo D S/S	8CF5 MKP1	1770	1170	2940	1500	1800	2500	5000	28,775.00	29,688.33
L2 SPORTIVE DOUBLECAB EURO 6D TEMP (6.	.2)									,
3100 2.0 (120PS) Turbo D S/S	8DC5 MKPX	1770	1170	2940	1500	1800	2500	5000	30,495.00	31,408.33
3100 2.0 (120PS) Turbo D S/S auto	8DC5 MH8X	1805	1215	3020	1500	1800	1800	4820	32,295.00	33,208.33
L2 ELITE DOUBLECAB EURO 6D TEMP (6.2)	·									
3100 2.0 (120PS) Turbo D S/S	8EC5 MKP1	1770	1170	2940	1500	1800	2500	5000	33,185.00	34,098.33
3100 2.0 (150PS) Turbo D S/S	8EC5 MLP1	1695	1245	2940	1500	1800	2500	5000	34,285.00	35,198.33
3100 2.0 (180PS) Turbo D S/S auto	8EC5 MG81	1741	1259	3000	1500	1800	2000	4900	36,685.00	37,598.33

#### S/S = Start/Stop.

Please note: On-the-road recommended retail prices (RRP) include number plates and delivery to Retailer of £583.33 exc. VAT (£700.00 inc. VAT), 12 months' Vehicle Excise Duty and new vehicle first registration fee of £55.00 (correct at time of publication). Excludes fuel and insurance. Gross plated weights (including axle weights) quoted on the vehicle plate are to UK plated weight specification and must never be exceeded. Unbraked towing weight 750kg – all models.

\*Minimum Mass for standard vehicles include coolant, oil and 90% full fuel tank. They will vary according to the vehicle specification (including trim, options and accessories) with a corresponding variation in payload.

## VIVARO FUEL ECONOMY/EMISSIONS

	NEDC mpg		WLTP Fuel econom	y mpg (litres/100km)##		
	(litres/100km)#		Combined	Combined	CO <sub>2</sub> (	g/km)##
	Combined	CO₂ (g/km)#	Combined Low	High	High	Low
L1 EDITION PANEL VAN EURO 6D TEMP (6.2)	·					
2700 1.5 (100PS) Turbo D S/S	57.6 (4.9)	130	38.1 (7.4)	44.8 (6.3)	194	165
2900 1.5 (100PS) Turbo D S/S	56.5 (5.0)	131	38.1 (7.4)	44.8 (6.3)	194	165
3100 2.0 (120PS) Turbo D S/S	52.3 (5.4)	142	35.3 (8.0)	40.3 (7.0)	211	183
L1 DYNAMIC PANEL VAN EURO 6D TEMP (6.2)						
2700 1.5 (100PS) Turbo D S/S	57.6 (4.9)	130	38.1 (7.4)	44.8 (6.3)	194	165
2700 1.5 (120PS) Turbo D S/S	60.1 (4.7)	125	36.5 (7.7)	39.9 (7.1)	177	159
2900 1.5 (100PS) Turbo D S/S	56.5 (5.0)	131	38.1 (7.4)	44.8 (6.3)	194	165
3100 2.0 (120PS) Turbo D S/S	52.3 (5.4)	142	35.3 (8.0)	40.3 (7.0)	211	183
L1 SPORTIVE PANEL VAN EURO 6D TEMP (6.2)						
2700 1.5 (100PS) Turbo D S/S	57.6 (4.9)	130	38.1 (7.4)	44.8 (6.3)	194	165
2700 1.5 (120PS) Turbo D S/S	60.1 (4.7)	125	36.5 (7.7)	39.9 (7.1)	177	159
3100 2.0 (120PS) Turbo D S/S	52.3 (5.4)	142	35.3 (8.0)	40.3 (7.0)	211	183
L1 GRIFFIN PANEL VAN EURO 6D TEMP (6.2)						
2700 1.5 (120PS) Turbo D S/S	60.1 (4.7)	125	36.5 (7.7)	39.9 (7.1)	177	159
L1 ELITE PANEL VAN EURO 6D TEMP (6.2)						
3100 2.0 (120PS) Turbo D S/S	52.3 (5.4)	142	35.3 (8.0)	40.3 (7.0)	211	183
3100 2.0 (180PS) Turbo D S/S auto	51.3 (5.5)	145	35.3 (8.0)	40.9 (6.9)	209	183

#### S/S = Start/Stop.

For fuel economy and CO<sub>2</sub> two sets of data are provided. All engines are validated to emissions standard Euro 6D Temp (6.2) which uses the newer WLTP cycle. This cycle is intended to be a closer representation to economy achieved in the real world and is included for this transparency. NEDC figures are not from the older cycle but in fact are a derived back-correlation calculation from the WLTP test data. Some systems and protocols such as the 2020 CO<sub>2</sub> target will use this figure, and hence it is included for this, and also to enable comparison to outgoing models.

#Fuel consumption and CO<sub>2</sub> emission data are determined using the Worldwide harmonised Light vehicles Test Procedure (WLTP), and the relevant values are translated back to allow the comparability into NEDC, according to regulations R (EC) No. 715/2007, R (EU) No. 2017/1153 and R (EU) No. 2017/1151. The values do not take into account in particular use and driving conditions, equipment or options and may vary depending on the format of tyres. For more information on official fuel consumption and CO<sub>2</sub> emission values, please read the guidelines at http://vanfueldata.dft.gov.uk/

<sup>##</sup>Fuel consumption and CO<sub>2</sub> emission data are determined according to the WLTP test cycle. Full data relating to WLTP test cycles can be found at: www.vauxhall.co.uk/wltp

# VIVARO FUEL ECONOMY/EMISSIONS

	NEDC mpg		WLTP Fuel econom	y mpg (litres/100km)##		
	(litres/100km)#		Combined	Combined	CO <sub>2</sub> (	g/km)##
	Combined	CO₂ (g/km)#	Low	High	High	Low
L2 EDITION PANEL VAN EURO 6D TEMP (6.2)						
2900 1.5 (100PS) Turbo D S/S	55.3 (5.1)	135	38.1 (7.4)	44.8 (6.3)	194	165
3100 2.0 (120PS) Turbo D S/S	50.4 (5.6)	148	35.3 (8.0)	40.3 (7.0)	211	183
L2 DYNAMIC PANEL VAN EURO 6D TEMP (6.2)						
2900 1.5 (100PS) Turbo D S/S	55.3 (5.1)	135	38.1 (7.4)	44.8 (6.3)	194	165
3100 2.0 (120PS) Turbo D S/S	50.4 (5.6)	148	35.3 (8.0)	40.3 (7.0)	211	183
3100 2.0 (120PS) Turbo D S/S auto	51.4 (5.5)	144	35.2 (8.0)	39.8 (7.1)	210	186
L2 SPORTIVE PANEL VAN EURO 6D TEMP (6.2)						
2900 1.5 (100PS) Turbo D S/S	55.3 (5.1)	135	38.1 (7.4)	44.8 (6.3)	194	165
3100 2.0 (120PS) Turbo D S/S	50.4 (5.6)	148	35.3 (8.0)	40.3 (7.0)	211	183
3100 2.0 (120PS) Turbo D S/S auto	51.3 (5.5)	146	35.2 (8.0)	39.8 (7.1)	210	186
3100 2.0 (150PS) Turbo D S/S	50.4 (5.6)	147	36.2 (7.8)	41.5 (6.8)	206	180
L2 GRIFFIN PANEL VAN EURO 6D TEMP (6.2)						
3100 2.0 (120PS) Turbo D S/S	50.4 (5.6)	148	35.3 (8.0)	40.3 (7.0)	211	183
L2 ELITE PANEL VAN EURO 6D TEMP (6.2)						
3100 2.0 (120PS) Turbo D S/S	50.4 (5.6)	148	35.3 (8.0)	40.3 (7.0)	211	183
3100 2.0 (150PS) Turbo D S/S	50.4 (5.6)	147	36.2 (7.8)	41.5 (6.8)	206	180
3100 2.0 (180PS) Turbo D S/S auto	50.4 (5.6)	147	35.3 (8.0)	40.9 (6.9)	209	183

#### S/S = Start/Stop.

For fuel economy and CO<sub>2</sub> two sets of data are provided. All engines are validated to emissions standard Euro 6D Temp (6.2) which uses the newer WLTP cycle. This cycle is intended to be a closer representation to economy achieved in the real world and is included for this transparency. NEDC figures are not from the older cycle but in fact are a derived back-correlation calculation from the WLTP test data. Some systems and protocols such as the 2020 CO<sub>2</sub> target will use this figure, and hence it is included for this, and also to enable comparison to outgoing models.

#Fuel consumption and CO<sub>2</sub> emission data are determined using the Worldwide harmonised Light vehicles Test Procedure (WLTP), and the relevant values are translated back to allow the comparability into NEDC, according to regulations R (EC) No. 715/2007, R (EU) No. 2017/1153 and R (EU) No. 2017/1151. The values do not take into account in particular use and driving conditions, equipment or options and may vary depending on the format of tyres. For more information on official fuel consumption and CO<sub>2</sub> emission values, please read the guidelines at http://vanfueldata.dft.gov.uk/

<sup>##</sup>Fuel consumption and CO<sub>2</sub> emission data are determined according to the WLTP test cycle. Full data relating to WLTP test cycles can be found at: www.vauxhall.co.uk/wltp

# VIVARO FUEL ECONOMY/EMISSIONS

	NEDC mpg		WLTP Fuel econom	y mpg (litres/100km)##		
	(litres/100km)#		Combined	Combined	CO <sub>2</sub> (	g/km)##
	Combined	CO₂ (g/km)#	Low	High	High	Low
L1 EDITION DOUBLECAB EURO 6D TEMP (6.2)						
3100 2.0 (120PS) Turbo D S/S	52.3 (5.4)	142	35.3 (8.0)	40.3 (7.0)	211	183
L2 EDITION DOUBLECAB EURO 6D TEMP (6.2)	·		•			
3100 2.0 (120PS) Turbo D S/S	50.4 (5.6)	148	35.3 (8.0)	40.3 (7.0)	211	183
L2 SPORTIVE DOUBLECAB EURO 6D TEMP (6.2)						
3100 2.0 (120PS) Turbo D S/S	50.4 (5.6)	148	35.3 (8.0)	40.3 (7.0)	211	183
3100 2.0 (120PS) Turbo D S/S auto	49.5 (5.7)	149	35.2 (8.0)	39.8 (7.1)	210	186
L2 ELITE DOUBLECAB EURO 6D TEMP (6.2)	·		·			
3100 2.0 (120PS) Turbo D S/S	50.4 (5.6)	148	35.3 (8.0)	40.3 (7.0)	211	183
3100 2.0 (150PS) Turbo D S/S	52.3 (5.4)	143	36.2 (7.8)	41.5 (6.8)	206	180
3100 2.0 (180PS) Turbo D S/S auto	49.5 (5.7)	149	35.3 (8.0)	40.9 (6.9)	209	183

#### S/S = Start/Stop.

For fuel economy and CO<sub>2</sub> two sets of data are provided. All engines are validated to emissions standard Euro 6D Temp (6.2) which uses the newer WLTP cycle. This cycle is intended to be a closer representation to economy achieved in the real world and is included for this transparency. NEDC figures are not from the older cycle but in fact are a derived back-correlation calculation from the WLTP test data. Some systems and protocols such as the 2020 CO<sub>2</sub> target will use this figure, and hence it is included for this, and also to enable comparison to outgoing models.

#Fuel consumption and CO<sub>2</sub> emission data are determined using the Worldwide harmonised Light vehicles Test Procedure (WLTP), and the relevant values are translated back to allow the comparability into NEDC, according to regulations R (EC) No. 715/2007, R (EU) No. 2017/1153 and R (EU) No. 2017/1151. The values do not take into account in particular use and driving conditions, equipment or options and may vary depending on the format of tyres. For more information on official fuel consumption and CO<sub>2</sub> emission values, please read the guidelines at http://vanfueldata.dft.gov.uk/

<sup>##</sup>Fuel consumption and CO<sub>2</sub> emission data are determined according to the WLTP test cycle. Full data relating to WLTP test cycles can be found at: www.vauxhall.co.uk/wltp

SAFETY	Option code	Edition	Dynamic	Sportive	Griffin	Elite	Vivaro-e Dynamic	Vivaro-e Elite	Price (£) exc. VAT	Price (£) inc. VAT
Driver Safety Pack										
<ul> <li>Semi-adaptive cruise control</li> <li>Forward collision alert with Automatic emergency braking and pedestrian detection</li> <li>3.5-inch colour information display</li> <li>Head-up display (Elite models only)</li> <li>If ordered on Dynamic and Sportive models in combination with Multimedia Navi Pro, will also include head-up display.</li> </ul>	B26		0	0		•	0		990.00	1,188.00
Airbag										
Driver and front passengers' airbag: • Front passengers' airbag with deactivation switch		•	•	•	•	•				
<ul> <li>Driver and front passengers' curtain and side-impact airbags, front passenger's airbag with deactivation switch</li> <li>Standard on Doublecab models.</li> </ul>	AYO	0	0	0		0	0	0	150.00	180.00
Stability  Electronic Stability Programme-plus (ESP-plus) with traction control – Works in conjunction with the vehicle's electronic braking and engine systems to keep the vehicle stable in many different situations. ESP monitors a variety of inputs to determine when the vehicle starts to lose traction, it can then immediately respond by varying the brake pressure between up to three wheels and adjust the engine output to help correct the loss of traction and improve stability.		•	•	•	•	•				
Tyre Pressure  • Tyre pressure monitoring system	NNO	0	0	0		0	0	0	50.00	60.00
Braking										
Four-channel Anti-lock Braking System (ABS) – Prevents the vehicle's wheels from locking up under heavy braking by momentarily reducing brake pressure at the appropriate wheel, ensuring that you can maintain control of the steering.										
Emergency brake assist – When emergency braking is detected the vehicle Automatically applies the maximum possible braking assistance.		•	•	•	•	•				
Electronic brakeforce distribution - Automatically apportions the optimum braking force to each wheel.										
Hill start assist - Briefly maintains rear brake pressure to stop the vehicle rolling back on an incline.										

SAFETY CONTINUED	Option code	Edition	Dynamic	Sportive	Griffin	Elite	Vivaro-e Dynamic	Vivaro-e Elite	Price (£) exc. VAT	Price (£) inc. VAT
Bulkhead  • Full-height steel bulkhead without window – Standard on Panel Van.		•	•				•			
• Full-height ABS plastic bulkhead with window – Doublecab only.				•	•	•				
Folding bulkhead with integrated steel-framed mesh – Doublecab only.		•								
• Full-height steel bulkhead with window – Panel Van.	AX9	0	0	0		0	0	0	150.00	180.00
FlexCargo load-through bulkhead - Panel Van only  • Dual front passengers' seat • Load-through bulkhead	ATM	0	0	•	•	•	0	•	425.00	510.00
SECURITY				1						
Features • Electronic engine deadlock immobiliser • Steering column lock • Lockable fuel filler cap • Anti-theft spare wheel cradle		•	•	•	•	•	•	•		
Remote control door locking (features depending on body type)  • Remote control door locking • Two keys with integral remote • Door deadlocks • Selective door locking		•	•	•	•	•	•	•		
Security alarm system • System monitors doors, tailgate, bonnet and the passenger compartment	PS6	0	•	•	•	•	•	•	170.00	204.00
Keyless open and start • Keyless open and start	ATH		0	0		0	0	0	200.00	240.00

DRIVER ASSISTANCE	Option code	Edition	Dynamic	Sportive	Griffin	Elite	Vivaro-e Dynamic	Vivaro-e Elite	Price (£) exc. VAT	Price (£) inc. VAT
Visibility Pack										
• Laminated acoustic windscreen • Rain-sensitive windscreen wipers • Automatic lighting control	_ Y74	0							200.00	240.00
Driver Assistance Pack										
<ul> <li>Lane departure warning • Speed sign recognition with intelligent speed adaptation</li> <li>High beam assist • Driver drowsiness system • White text Instrument panel</li> </ul>	E9A		0	0		•	0		320.00	384.00
Multi-function trip computer  • Trip odometer • Vehicle range based on remaining fuel • Average speed • Average fuel economy  • Instantaneous fuel economy • Driving time		•	•	•	•	•		•		
Parking assistance • Rear parking distance sensors	UD7	0	•	•	•		•		200.00	240.00
• Front and rear parking distance sensors • Side blind spot alert • Front fog lights • Electrically folding door mirrors	UD5	0	0	0		•	0		400.00	480.00
• Panoramic rear-view camera – On Edition models, requires rear parking distance sensors (UD7) and Multimedia audio unit (i05)	UL3	0	0	0		•	0	•	700.00	840.00
Cruise control, speed limiter		•	•	•	•	•	•			
<ul> <li>Instrumentation</li> <li>Speedometer • Rev counter • Fuel gauge with low fuel warning light • Fuel economy gauge</li> <li>Coolant temperature warning light</li> </ul>		•	•	•	•	•				
3.5-inch digital instrument cluster							•			
Electronic parking brake							•	•		
7.4kW single-phase on-board charger with 6m mode-3 7kW cable (added at POE)								•		
11kW three-phase on-board charger with mode-3 22kW cable (added at POE)	K29						0	0	300.00	360.00

<sup>● =</sup> Standard equipment. ○ = Optional at extra cost.

DRIVER ASSISTANCE CONTINUED	Option code	Edition	Dynamic	Sportive	Griffin	Elite	Vivaro-e Dynamic	Vivaro-e Elite	Price (£) exc. VAT	Price (£) inc. VAT
IntelliGrip Pack										
For those drivers who regularly take their vehicle off-road, this pack helps the driver cope with whatever conditions they encounter. IntelliGrip traction control is designed to increase grip in difficult conditions without the additional weight of a conventional four-wheel drive system.	H4H	0	0	0		0	0	0	660.00	792.00
It's an innovative grip control system that provides improved traction on certain terrain and conditions through a combination of optimised torque distribution and limited wheel spin, managed through the electronic stability programme.										
<ul> <li>IntelliGrip: A choice of five selectable modes to suit the driving conditions: ESP on, ESP off, snow, mud, sand</li> <li>Only available when 17-inch wheels are specified for Edition/Dynamic/Sportive models.</li> </ul>										
Worksite Pack										
<ul> <li>Underride protection • Increased ground clearance (+25mm)</li> <li>Not available on 2700 models or 1.5 (120PS) Turbo D models</li> </ul>	HMG	0	0	0					375.00	450.00
COMFORT										
Features										
<ul> <li>Reach and rake-adjustable steering wheel • Facia-mounted gear lever • Floor-mounted handbrake lever</li> <li>Inertia-reel lap and diagonal seatbelts • Height-adjustable outer front seatbelts • Cab headliner – Excludes Doublecab Edition models</li> </ul>		•	•	•	•	•		•		

SEATING	Option code	Edition	Dynamic	Sportive	Griffin	Elite	Vivaro-e Dynamic	Vivaro-e Elite	Price (£) Price (£) exc. VAT inc. VAT
Driver's seat  • Height • Reach • Backrest recline • Lumbar adjustment • Driver's seat armrest • Padded head restraint		•	•	•	•	•	•	•	
Dual front passengers' seat with underseat storage  • Fixed position bench seat and backrest • Height-adjustable padded head restraints		•	•	•	•	•	•	•	
Single front passenger's seat • Reach • Backrest recline • Padded head restraint • Folding backrest • Passenger's seat armrest	AQR		N/C*			N/C	N/C*	N/C	No-cost option
Seat trim  • Curitiba Tritone Grey cloth inert with Carla black vinyl side bolsters – Panel Van.		•	•	•	•	•	•	•	
• Curitiba Tritone Grey cloth – Doublecab.		•		•		•			
REAR SEATING - DOUBLECAB							•		
<ul> <li>Doublecab second-row seating</li> <li>Three-individually contoured rear seats – Not equipped with ISOFIX child seat mountings.</li> <li>Inertia-reel lap and diagonal seatbelts • Folding seat/upper mesh bulkhead • Padded head restraints</li> </ul>		•							
<ul> <li>Three-individually contoured rear seats – Not equipped with ISOFIX child seat mountings.</li> <li>Inertia-reel lap and diagonal seatbelts • Underseat storage • 12-volt accessory socket • Padded head restraints</li> </ul>				•		•		•	

<sup>\*</sup>Special build only, please consult your Retailer for details.

<sup>● =</sup> Standard equipment. N/C = No-cost option.

CABIN STORAGE	Option code	Edition	Dynamic	Sportive	Griffin	Elite	Vivaro-e Dynamic	Vivaro-e Elite	Price (£) exc. VAT	Price (£) inc. VAT
Facia storage  • Upper glovebox • Open lower glovebox with 12v socket and aux-in facility • Lower shelf • A4 storage compartment on top of facia • Open storage compartments in facia • Two drinks holders on top of facia • Storage pocket in front of gear lever		•	•	•	•	•	•	•		
Front door pockets  • Three separate compartments in each door		•	•	•	•	•	•	•		
INFOTAINMENT										
Radio BT  Onboard features:  • AM/FM stereo radio • DAB Digital radio • RDS with Traffic Programme • 20 watts per channel output  • Four speakers (eight on Doublecab models)  Media connections:  • USB connection with iPod control • Bluetooth® A2DP audio streaming (Advanced Audio Distribution Profile)  Mobile phone portal:  • Bluetooth® connectivity • Handsfree calls via steering wheel controls • Vehicle microphone		•								
Multimedia Onboard features: •7-inch colour touchscreen •AM/FM stereo radio with 25 Station presets • DAB Digital radio • RDS with Traffic Programme •20 watts per channel output • Four speakers (eight on Doublecab models)  Media connections: •USB connection with iPod control •Bluetooth® A2DP audio streaming (Advanced Audio Distribution Profile)  Mobile phone portal: •Bluetooth® connectivity • Handsfree calls via steering wheel controls • Vehicle microphone •Phone book access - Contacts/last calls/missed calls etc. are mirrored on the display and are easily navigated using the touchscreen (features dependent on mobile phone) •Bluetooth® connectivity • Handsfree calls via steering wheel controls • Vehicle microphone  Smartphone interface: •Apple CarPlay • Android Auto™ - Smartphone projection that allows operations via voice command, touchscreen and buttons to control apps and music playback.	iO5	0							400.00	480.00

● = Standard equipment. ○ = Optional at extra cost.

INFOTAINMENT CONTINUED	Option code	Edition	Dynamic	Sportive	Griffin	Elite	Vivaro-e Dynamio	Vivaro-e Elite	Price (£) exc. VAT	Price (£) inc. VAT
Multimedia Navi Pro										
Onboard features: • 7-inch colour touchscreen • AM/FM stereo radio with 15 Station presets • DAB Digital radio • RDS with Traffic Programme • 20 watts per channel output • Four speakers (eight on Doublecab models)										
Navigation features: • Satellite navigation system • 3D street level mapping • European coverage • Structured or one-box destination entry • Points-of-interest search • Eco routing • Map updates via USB										
<ul> <li>Wi-fi enabled connected navigation features:</li> <li>Three years subscription to TomTom Live* • On-line navigation services provided by TomTom® include:</li> <li>• TomTom® live traffic updates • Local weather information • Nearby fuel station display</li> <li>• Local address search and contact info for points of interest</li> </ul>										
Media connections:  • USB connection with iPod control • Bluetooth® A2DP audio streaming (Advanced Audio Distribution Profile)	i06		0	0		•	0		250.00	300.00
<ul> <li>Mobile phone portal:</li> <li>Bluetooth® connectivity • Handsfree calls via steering wheel controls • Vehicle microphone</li> <li>Phone book access – Contacts/last calls/missed calls etc. are mirrored on the display and are easily navigated using the touchscreen (features dependent on mobile phone).</li> </ul>										
Smartphone interface:										
<ul> <li>Apple CarPlay</li> <li>Android Auto<sup>™</sup> – Smartphone projection that allows operations via voice command, touchscreen and buttons to control apps and music playback.</li> </ul>										
Vivaro-e shortcut key: Provides dedicated shortcut key for LEV-specific pages: • Energy flow visualization • Energy stats visualization • Deferred charging options • Thermal pre-conditioning • Battery/range check										
Additional features										
Steering column mounted audio controls • Flexible roof-mounted aerial										

<sup>\*</sup>Additional terms and conditions apply to connected services, including customer acceptance of location sharing prior to activation.

INFOTAINMENT CONTINUED	Option code	Edition	Dynami	Sportive	Griffin	Elite	Vivaro-6 Dynami	Vivaro-6 Elite	Price (£) exc. VAT	Price (£) inc. VAT
Vauxhall Connect										
e-Call and b-Call: Help when you need it, 24/7, 365 days a year, that's what you get with new Vauxhall Connect. In an emergency or breakdown, you'll be put in touch with a trained advisor, with just the touch of a button.										
Live navigation and more: You can also access live navigation services, receive regular vehicle diagnostic info plus there's a host of remote convenience features available through the MyVauxhall app.**		•	•	•	•	•	•	•		
<ul> <li>Peace of mind:</li> <li>Emergency call, breakdown call and regular vehicle status and information</li> <li>Convenience: remote functions (e.g. lock/unlock the door)</li> <li>Our additional services for Vivaro-e: trip planning, remote settings or public charging solutions – we keep you going!</li> </ul>										
Smart driving: • Enjoy a relaxed ride thanks to live navigation** and trip management										

<sup>\*\*</sup>Services may require a subscription/fee and are subject to mobile network coverage and availability. Live navigation services are included for 3 years and thereafter are subject to an additional subscription fee.

HEATING AND VENTILATION	Option code	Edition	Dynamic	Sportive	Griffin	Elite	Vivaro-e Dynamic	Vivaro-e Elite	Price (£) exc. VAT	Price (£) inc. VAT
Air conditioning  • Air recirculation facility • Pollen filter • Illuminated controls • Chilled glovebox facility	C60	0	•	•	•	•	•	•	800.00	960.00
Electronic climate control  LCD temperature display • Automatic air direction and fan speed with manual override  Illuminated controls • Pollen filter • Chilled glovebox facility	CJ2		0	0		0	0	0	500.00	600.00
LOAD ACCESS		•								
Side access - Panel Van only  Nearside and offside side-access door:  Nearside sliding side-access door • Offside sliding side-access door • Unglazed		•	•	•	•	•	•	•		
Nearside and offside access  Nearside and offside side-access door with fixed windows - Standard on Doublecab:  • Fixed window to nearside side-access door • Fixed window to offside side-access door	8P9	0	0	0		0	0	0	100.00	120.00
Nearside and offside side-access door with sliding windows – Doublecab only: • Sliding window to nearside side-access door • Sliding window to offside side-access door	5B0	0							650.00	780.00
Handsfree electrically operated sliding side-access doors – Panel Van only.  • Keyless open and start • Auto anti-dazzle rear-view mirror	DFO		0	0		0	0	0	1,125.00	1,350.00
Rear access Rear solid doors: • Twin rear doors • 90°/180° opening		•	•	•	•	•	•	•		
Rear glazed doors: • Glazed rear doors • 90°/180° opening • Heated rear windows with wash/wipe facility	J1X	0	0	0		0	0	0	200.00	240.00
Tailgate: • Glazed tailgate • Heated rear windows with wash/wipe facility	J1U	0	0	0		0	0	0	200.00	240.00

LOAD RESTRAINT	Option code	Edition	Dynamic	Sportive	Griffin	Elite	Vivaro-e Dynamic	Vivaro-e Elite	Price (£) exc. VAT	Price (£) inc. VAT
Load anchorage • Fixed floor-mounted load restraint lashing eyes – Six on L1 and 8 on L2 models.		•	•	•	•	•	•			
Load lining • 9mm untreated wooden load floor – Panel Van only. Not available when tailgate option(s) are specified.	CRJ	0	0	0		0	0	0	180.00	216.00
• 6mm untreated wooden load side and wheel arch lining – Panel Van only. Not available when tailgate option(s) are specified. Includes 9mm wooden load floor (CRJ).	ERK	0	0	0		0	0	0	480.00	576.00
• 9mm coated anti-slip wooden load floor with aluminium rails – Standard on Edition Doublecab models.	CR1	0	0	0		0	0	0	225.00	270.00
• 6mm coated wooden load side and wheel arch lining – Not available on Edition Doublecab models. Includes 9mm coated wooden load floor (CR1).	ERO	0	0	0		0	0	0	625.00	750.00
EXTERIOR LIGHTING										
Standard lighting  • Lights-on audible warning • Reversing lights • Hazard warning lights • Rear fog lights • High-level brake light  • Side-repeat indicators • Daytime running lights – LED on Sportive/Elite models.		•	•	•	•	•	•	•		
Front fog lights			•	•	•	•				
EXTERIOR CONVENIENCE/STYLING				1					,	
Appearance Pack										
<ul> <li>Body-colour front bumper • Body-colour rear bumper (L1 models only) • Body-colour rear corner bumper with black centre section (L2) • Body-colour mirror housings and door handles • Body-colour side-protection mouldings</li> <li>Chrome-effect front grille • LED daytime running lights</li> </ul>				•	•	•				
Windows • Electrically operated front windows with one-touch up/down facility		•	•	•	•	•	•	•		
Door mirrors • Foldable electrically adjustable/heated door mirrors		•	•	•	•	•	•	•		

# NEW VIVARO-E FEATURES

TRANSMISSION	Vivaro-e Dynamic	Vivaro-e Elite
Single-speed electronic drive selector  All-electric single speed drive means there is no need for multiple gears. Instead the e-toggle enables the driver to select from the following:  Park  Reverse  Neutral  Drive  Braking – for increased regenerative braking		
Drive mode selector  The driver can determine the driving style through selecting one of the following modes:  • Power (136PS) – increased performance for use when transporting heavier loads  • Normal (107PS) – optimised performance for normal daily use  • Eco – (80PS) tailored to provide the lowest energy consumption		
Energy recuperation The regenerative braking system works when the van is in motion, energy created by the resistance of the brakes against the drivetrain is converted into DC voltage to partially recharge the battery. The driver can also engage braking mode through the drive selector to increase the level of energy recuperation.  Single foot driving experience The system not only utilises the energy when the brakes are being used, but also engages when the vehicle is coasting, recovering more energy and enabling single foot driving as the brakes Automatically engage when the throttle pedal is released.		


MECHANIC	AL		Option code	Edition	Dynamic	Sportive	Griffin	Elite	Vivaro-e Dynamic	Vivaro-e Elite	Price (£) exc. VAT	Price (£) inc. VAT
Transmission Six-speed manual gearbox: • Front-wheel drive • Transv				•	•	•	•	•				
<b>Eight-speed Automatic tra</b> • Front-wheel drive • Transv												
Replacing the traditional level both elegant and intuitive.	ver, the Automatic transmission sele	ction-mode dial/drive wheel is an innovation solution that is										
By simply twisting the dial,	the following modes can be selected	ed:										
<ul> <li>Park, for when the vehicle is stationary and the wheels are locked</li> <li>Drive, for Automatic forward motion</li> <li>Neutral, for when the vehicle is stationary, wheels are free</li> <li>Reverse, for Automatic backward motion</li> </ul>					•	•		•				
For an extra experience of dynamism, the shift paddles for Automatic transmissions are located behind the steering wheel, offering drivers an extra level of control that is highly ergonomic and intuitive. The shift paddles function in the following way:  • To go up a gear, the driver must pull the left lever towards themselves  • To go down a gear, the driver must pull the left lever towards themselves  – Please note: only consecutive gear changes are possible.												
Steering												
<ul> <li>Hydraulic power-assisted</li> </ul>	rack and pinion system • Energy ab	sorbing steering column										
Turning circles	Kerb-to-kerb							•				
L1/L2	12.4m (40.7ft.)											
Brakes												
Front ventilated disc brakes  • 304mm x 28mm	S:			•	•	•	•	•				
Rear disc brakes: • 290mm x 12mm												
Fuel tank • 70 litres (15.4 gallons) capa	acity			•	•	•	•	•				
			<u> </u>									

 $\blacksquare$  = Standard equipment.  $\triangle$  = See price page for details.

# FEATURES/OPTIONS


MECHANICAL CONTINUED	Option code	Edition	Dynamic	Sportive	Griffin	Elite	Vivaro-e Dynamic	Vivaro-e Elite	Price (£) exc. VAT	Price (£) inc. VAT
AdBlue® tank • 22.5 litres (4.95 gallons) capacity		•	•	•	•	•				
CANbus interface	WRF	0	0	0		0			90.00	108.00
<ul> <li>Tow bar</li> <li>Heavy duty removable towing hook with tool (ball and hook)</li> <li>Not available on Vivaro-e please refer to Accessories page for details of Retailer-fit Tow bars.</li> </ul> VX_VIV_29615	8PI	0	0	0		0			400.00	480.00
Tow bar  • Removable monoblock towing ball with tool (ball)  – Not available on Vivaro-e please refer to Accessories page for details of Retailer-fit Tow bars.  VX_VIV_29614	V76	0	0	0		0			300.00	360.00
• Removable monoblock towing ball without tool  • Not available on Vivaro-e please refer to Accessories page for details of Retailer-fit Tow bars.  VX_VIV_29614	VQ9	0	0	0		0			400.00	480.00

# **EXTERIOR COLOURS**



The colours reproduced may vary slightly from the actual paint colour. As a result they should be used as a guide only. Your Vauxhall Retailer has a comprehensive display of our paint samples.

# SPECIAL COLOURS



Additional lead-time for special paint will be confirmed at order placement (event 25). Consult Retailer for details.

The colours reproduced may vary slightly from the actual paint colour. As a result they should be used as a guide only. Your Vauxhall Retailer has a comprehensive display of our paint samples.

# WHEELS AND TYRES

	Option code	Edition	Dynamic	Sportive	Griffin	Elite	Vivaro-e Dynamic	Vivaro-e Elite	Price (£) exc. VAT	Price (£) inc. VAT
Full-size spare wheel		•	•	•	•	•				
All-season tyres • 215/65 R 17 – Only available when 17-inch wheels and IntelliGrip Pack (H4H) is specified.	Q40	0	0	0		0			200.00	240.00
Tyre inflation kit in lieu of spare wheel	KTi	N/C	N/C	N/C		N/C	N/C	N/C	No-cos	t option
16-inch steel wheels with centre cap • 215/65 R 16 tyres  VX_VIV_29655										
16-inch steel wheels with full-diameter wheel trims • 215/65 R 16 tyres  VX_VIV_29646_RBK	QP9		N/C				N/C		No-cos	t option
17-inch silver alloy wheels • 215/60 R 17 tyres • Locking wheel bolts	RVF		0	0	•	•	0		400.00	480.00

# WHEELS AND TYRES

	Option code	Edition	Dynamic	Sportive	Griffin	Elite	Vivaro-e Dynamic	Vivaro-e Elite	Price (£) exc. VAT	Price (£) inc. VAT
17-inch steel wheels with centre cap • 215/60 R 17 tyres  VX_VIV_29656	RS9	0							120.00	144.00
17-inch steel wheels with full-diameter wheel trims • 215/60 R 17 tyres  VX_VIV_29657	RVE		0	0					200.00	240.00

# NEW VIVARO-E SPECIFICATIONS

#### **DRIVETRAIN**

BATTERY ENERGY KWH	50	75		
location	under load floor – no impact to loading volume			
CO <sub>2</sub> emmissions	0g/km	0g/km		
EV range (WLTP Combined) miles*	143	205		
Maximum power PS/kW	136/100	136/100		
Maximum torque Nm/lb.ft	260/192	260/192		
Maximum speed mph	81	81		
Acceleration 0-62mph seconds	13.1	14.3		
Battery warranty	8 years 100,000 miles/70% capacity			
Service interval	Initial inspection at 12,500 miles/1 year (whichever comes sooner).  Main service at 25,000 miles/2 year (whichever comes sooner)			

Please note, EV range assumes that vehicle has been pre-conditioned prior to journey. This function can be accessed either via MyVauxhall App (standard with all Vivaro-e) or by using the Multimedia Navi Pro infotainment system (standard on Elite and optional on Dynamic).

#### **CHARGING\*\***

Supply	AC C	Current	DC Current		
	Domestic 8amp	Wallbox 32amp Single-phase	Wallbox 16amp Three-phase	Rapid charge <sup>†</sup> 0-80%	
	1.8kWh	7.4kWh	11.kWh <sup>††</sup>	100kWh	
50kWh battery	28h	7h 30m	4h 45m	30m	
75kWh battery	42h	11h 20m	7h	45m	

The Vivaro-e is fitted with a 7.4kW on-board charger as standard together with a mode-3 7kW 6m charging cable. An 11kW on-board charger is available as an extra cost option.

The charging flap's Padlock LED lights up when the cable is correctly plugged in and locked and then acts as a user interface to show the charging status via coloured LED lights:

- White welcome light that helps to light up the area, especially useful in dark conditions
- Flashing green charging in progress
- Solid green charging complete
- Solid blue delayed charging toggled; changes to flashing green when charging commences
- Solid red malfunction

The driver may also choose from two settings:

- Immediate charging (the standard setting) starts charging as soon as the vehicle is docked for charging
- Delayed charging this is especially useful for when cheaper electric rates are desired, e.g. charging at night. Simply enter a charging start time

The Vivaro-e is a battery electric vehicle requiring mains electricity for charging. Range data given has been determined according to WLTP test procedure methodology. The figures shown are intended for comparability purposes only and should only be compared to other cars tested to the same technical standard. The range you achieve under real world driving conditions will depend upon a number of factors, including but not limited to: the accessories fitted (pre and post registration); charging frequency; personal driving style; vehicle payload and route characteristics; variations in weather; heating/air conditioning; pre-conditioning and battery condition. For more information, contact your local Vauxhall Retailer.

\*WLTP figure includes 50% payload. Please note, EV range is achieved in 'normal' mode. 'Power' mode will decrease range and 'Eco' mode will extend range although power, torque and climate control are limited.

†You can obtain 0-80% of the vehicle charge in as low as 32 minutes from a 100kW rapid charging station. Rapid charging stations are widely available across the UK at various locations and their power rating varies, typically from 50kW and sometimes up to 350kW. The charging time may vary according to the type and power of the charging station, the outside temperature at the charging point and the battery temperature.

<sup>††</sup>With optional 11kWh on-board charger.

<sup>\*\*</sup>Provisional data.

# DIESEL ENGINES

Engine	1.5 (100PS) Turbo D Start/Stop BlueInjection	1.5 (120PS) Turbo D Start/Stop BlueInjection	2.0 (120PS) Turbo D Start/Stop BlueInjection
Capacity	1499cc	1499cc	1997cc
Maximum power	100PS (75kW) @ 3500rpm	120PS (88kW) @ 3500rpm	120PS (88kW) @ 3500rpm
Maximum torque	270Nm (184 lb.ft.) @ 1600rpm	300Nm (221 lb.ft.) @ 1750rpm	340Nm (251 lb.ft.) @ 2000rpm
Configuration	4 cylinders, 4 valves per cylinder, double overhead camshafts	4 cylinders, 4 valves per cylinder, double overhead camshafts	4 cylinders, 4 valves per cylinder, double overhead camshafts
Emission compliance	Euro 6D TEMP (6.2)	Euro 6D TEMP (6.2)	Euro 6D TEMP (6.2)
Service interval	25,000 miles or 2 years (whichever occurs sooner)	25,000 miles or 2 years (whichever occurs sooner)	30,000 miles or 2 years (whichever occurs sooner)

Engine	2.0 (150PS) Turbo D Start/Stop BlueInjection	2.0 (180PS) Turbo D Start/Stop BlueInjection
Capacity	1997cc	1997cc
Maximum power	150PS (110kW) @ 3500rpm	180PS (130kW) @ 3500rpm
Maximum torque	370Nm (273 lb.ft.) @ 2000rpm	400Nm (295 lb.ft.) @ 2000rpm
Configuration	4 cylinders, 4 valves per cylinder, double overhead camshafts	4 cylinders, 4 valves per cylinder, double overhead camshafts
Emission compliance	Euro 6D TEMP (6.2)	Euro 6D TEMP (6.2)
Service interval	30,000 miles or 2 years (whichever occurs sooner)	30,000 miles or 2 years (whichever occurs sooner)

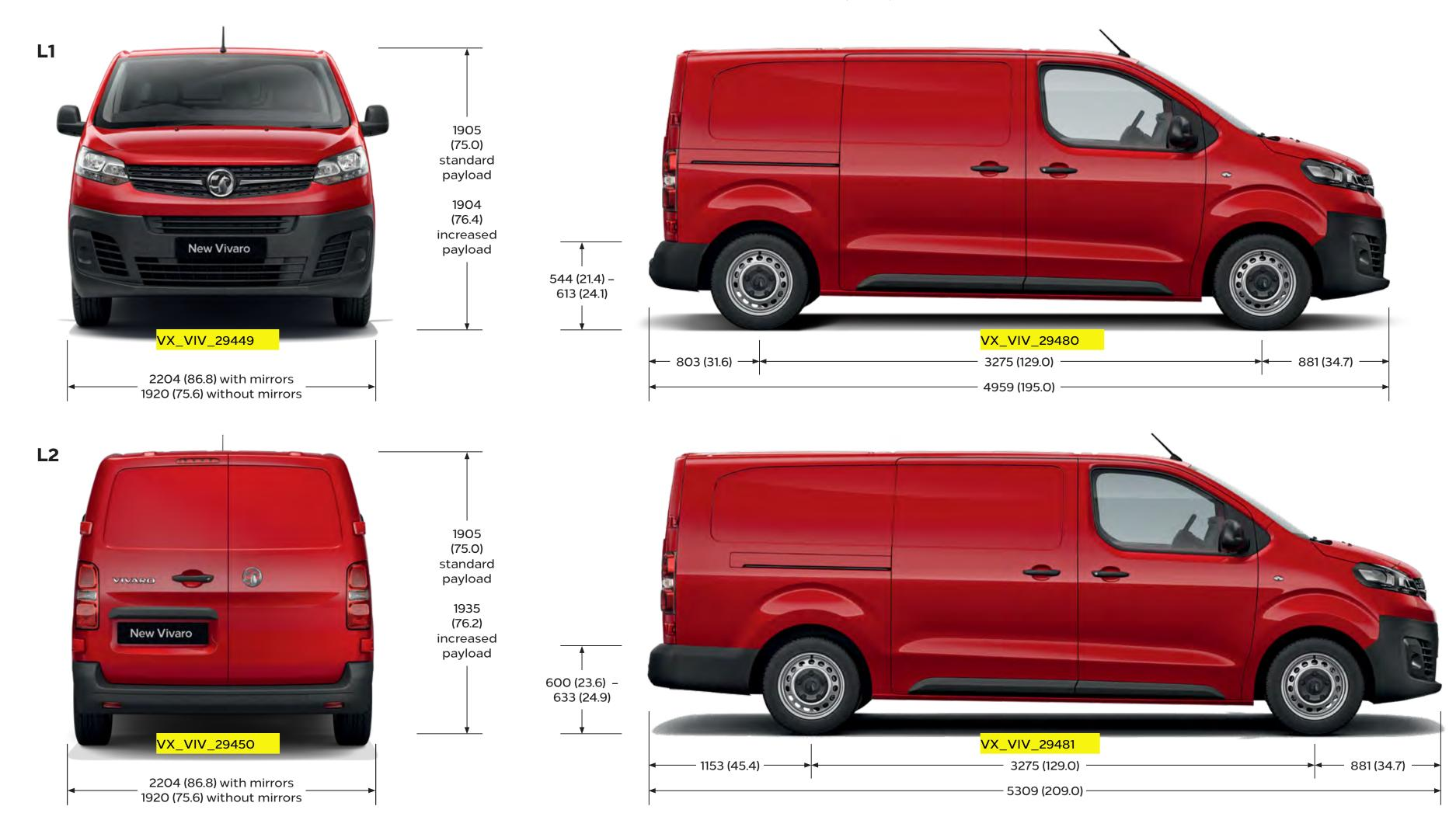
# DIMENSIONS AND CAPACITIES

Loadspace Dimensions	L1	L2
Maximum length at load floor – Panel Van	2512 (98.9)	2862 (112.7)
Mid-height load length – Panel Van	2185 (86.0)	2535 (99.8)
Maximum length with load-through facility maximum length to front footwell – Panel Van	3674 (144.6)	4024 (158.4)
Maximum length at load floor – Doublecab	2017 (79.4)	2365 (93.1)
Mid-height load length behind rear seats – Doublecab	1352 (53.3)	1700 (66.9)
Maximum length at load floor – Doublecab with folding bulkhead (bench seat down)	2018 (79.5)	2367 (93.2)
Maximum length at load floor – Doublecab with folding bulkhead (bench seat folded up)	2029 (79.9)	2376 (93.5)
Maximum width	1636 (64.4)	1636 (64.4)
Width between wheel arches	1258 (49.5)	1258 (49.5)
Maximum height	1397 (55.0)	1397 (55.0)

Loadspace Access	L1	L2
Side door aperture height	1241 (48.8)	1241 (48.8)
Side door aperture width	935 (36.8)	935 (36.8)
Rear door aperture height	1220 (48.0)	1220 (48.0)
Rear door aperture width	1282 (50.5)	1282 (50.5)
Loading height – Maximum	613 (24.1)	633 (24.9)
Loading height – Minimum	544 (21.4)	600 (23.6)
Loadspace Volumes cu.m (cu.ft.)		
Panel Van	5.3 (187.2)	6.1 (215.4)
Panel Van with load-through facility	5.8 (204.8)	6.6 (233.1)
Doublecab	3.2 (113.0)	4.0 (141.3)
Doublecab with folding bulkhead	4.7 (166.0)	5.5 (194.2)

# EXTERIOR DIMENSIONS

All measurements are in mm (inches) unless stated otherwise



Vivaro-e is the same dimensions as Vivaro with following differences only:

- Ground clearance + 20 mm versus diesel models
- Loading sill height @ kerbweight is similar to diesel models
- Loading sill height @ GVW + 20 mm versus diesel models

# ACCESSORIES

SAFETY Total (exc.		
Safety kit (first aid kit, hi-vis vest and		
warning triangle)	£13	
Warning triangle	£8	
First aid kit	£13	
Hi-vis safety vest		
– Adult	£4	
– Child 3-6 years (42cm)	£3	
– Child 7-12 years (52cm)	£3	
Emergency seat belt cutter and ham	mer £16	
Philips ADR620 dash cam	£91	
Front parking sensors	£325	
Rear parking sensors	£339	
Front foglight kit	£460	
Alarm system <sup>1</sup>	£381	
Anti-lift module for alarm system	£120	
VHF volumetric sensor for alarm syst	tem £139	
Fire extinguisher with strap		
– 1kg	£19	
- 2kg	£27	
COMFORT		
Fragrance diffuser	£20	
Fragrance cartridge	£15	
Front wind deflectors	£69	
Cup holder organisers	£7-8	
Smokers pack	£44	
USB Charger – 2 front and 2 rear port	ts £23	
PROTECTION		
All weather rubber front floor mat	£71	
Seat covers		
- Driver seat and single passenger se	eat £146	
Splash guards (set of 2) – Front	£53	
Splash guards (set of 2) – Rear²	£56	
Rear bumper protector <sup>2</sup>	£31	

INTERIOR PROTECTION	Total (exc. VAT)
Wooden floor protection - 2 sliding	g doors
– L1	£288
– L2	£299
– L3	£322
Wooden interior side protection - 2	2 sliding doors
– L1	£324
- L2	£369
– L3	£382
Wooden wheel arch protection	
- L1/L2/L3	£86
Premium wooden floor protection	
- 2 sliding doors	
– L1	£304
- L2	£333
– L3	£371
Premium wooden interior side prot	ection
- 2 sliding doors	
– L1	£376
- L2	£388
– L3	£452
Premium wooden wheel arch prote	ection
- L1/L2/L3	£98
Polypro floor protection - 2 sliding	doors
– L1	£362
- L2	£391
– L3	£429
Polypro Interior side protection - 2	sliding doors
– L1	£376
- L2	£388
– L3	£452
Polypro wheel arch protection	
- L1/L2/L3	£98

TRANSPORT SOLUTIONS Total	I (exc. VAT)
Aluminium roof bar single (2 or 3 needed	£125
Steel roof rack	
– L1	£1,078
– L2	£1,160
– L3	£1,244
Aluminium roof rack	
– L1	£1,522
– L2	£1,693
– L3	£1,792
Rear door aluminium ladder	£271
Roof carriers	
Thule ladder tilt 311	£511
Thule ladder holder 330	£119
Thule ladder roller 335	£55
Thule front load stop system (side profile	es) £130
Thule front load stop system 321 (front)	£83
Thule ratchet tie down strap	£14
Thule fold down load stop 315	£52
Thule square bar adapter	£18
Towing	
Tow bar with removable tow ball <sup>3</sup>	£392
Tow bar with removable swan's neck	
tow ball <sup>3</sup>	£276
Tow bar without tow ball <sup>3</sup>	£276

STYLE	Total (exc. VAT)
5 speed gear lever knob	
– Black chrome/black leather	£63
<ul> <li>Chrome/black leather</li> </ul>	£63
6 speed gear lever knob	
– Satin chrome	£58
ELECTRIC	
Mode 2 emergency charging cable	
(Type G - UK domestic plug)	£487
Mode 3 charging cable	
– 7.4kW	£276
– 11kW	£309
– 22kW	£365
Cable bag	£41
Mode 2 universal charger UK kit (22k)	W) £1,296
Accessories for universal charger	
– Wall bracket	£88
– Bag	£54
– Safety lock	£17
– Adapter type 2	£265
– Adapter type 3c	£298
<ul><li>Adapter (various)</li></ul>	£100

# **GLOSSARY OF TERMS**

#### **Plated weight**

The maximum weight to which a vehicle or an axle may be loaded, determined either by the design of the components or by legislation. All commercial vehicles must carry a manufacturer's 'plate' showing the vehicle and axle gross 'plated weights'. It is an offence to drive a vehicle in a condition where any of these weights are exceeded.

#### **Minimum Mass**

Minimum Mass ('Mass in running order' on Certificate of Conformity and 'Mass in Service' on V5C form) is defined according to European Type Approval and include all fluids, tools and 90% fuel load. It is minimum mass for this variant and does not consider local specification/trim or deletable options (specific to Movano). Weights are also subject to manufacturing tolerances (EU Legislation allows 5% tolerance).

### **Gross Vehicle Weight (GVW)**

The total permissible weight of a vehicle including payload and passengers, as shown on the manufacturer's plate.

#### **Gross Combination Weight (GCW)**

The maximum permissible weight of a vehicle, including payload and passengers, combined with the total weight of any trailer it is towing. The maximum GCW weight limit is quoted on the vehicle plate and must not be exceeded.

#### **Payload**

The total permissible weight that can be carried without exceeding the vehicle's plated weight. Payload do not include driver but do take into consideration specification/trim level:

Weights are also subject to manufacturing tolerances (EU Legislation allows 5% tolerance). Payload does not consider any additional options that a customer may order.

#### **Roof loads**

- Combo roof load should not exceed 100kg including the weight of the roof rack/carrier
- Vivaro roof load should not exceed 170kg including the weight of the roof rack/carrier
- Movano roof load should not exceed 200kg (150kg on H1 models) including the weight of the roof rack/carrier. H3 are not permitted to carry roof loads

### Maximum towing weight

The maximum weight of any trailer and its load which may be towed within the limit of the vehicle's plated Gross Combination Weight (GCW). It is based on the ability of the vehicle – at full GCW – to restart on a 12% gradient, which is approximately 1 in 8.3, at sea level. At altitudes above 1500 metres, the engine output may drop with a corresponding reduction in towing capability. It is the operator's responsibility to ensure that the trailer noseweight does not cause the rear axle plated weight of the towing vehicle to be exceeded.

Always fit Vauxhall towing attachments and accessories available from your Vauxhall Commercial Vehicle Retailer. They are designed specifically for Vauxhall models and carry a 12-month warranty.

### **Light Duty and Heavy Duty cycles**

For a Light Duty cycle (EC regulation 715/2007 with designation 'Euro 6') the emissions of the whole vehicle are evaluated whereas for Heavy Duty cycle (EC regulation 595/2009 with designation 'Euro VI') only the engine is bench tested. The requirement of which cycle is necessary is determined by the reference mass of the vehicle. In the case of Movano, reference mass calculations dictate that:

- N1 FWD and M1 FWD are approved as Light Duty
- N1 RWD, N2 RWD and M2 FWD are approved as Heavy Duty

#### Conversions

With Vivaro a new conversion portal is introduced. This significantly improves the transparency and response of all communication with body-builders, and converters:

### www.converters-and-groupe-psa.com

This website contains complete technical guidelines necessary to convert Vauxhall commercial vehicles – Combo (K9), Vivaro (K0) and Movano (X62). All vital and fundamental information is now located in one place:

- Conversion Guidelines
- Technical Data
- 3D CAD (coming)
- WLTP guidance
- Body shell ordering

Additionally there is a new Q&A service for technical questions, and the new conversion approval process will also be managed through this portal.

Any converter of Vauxhall product should create an account on this portal including those using IVA as approval process. In fact WLTP will make this necessary.

# Commercial Vehicle Categories Differences between M1/N1 and M2/

N2 (Vehicles with GVW above 3500kg)

Category M: Passenger carriers

Category M1: Vehicles designed and constructed for the carriage of passengers and comprising no more than eight seats in addition to the driver's seat.

Category M2: Vehicles designed and constructed for the carriage of passengers, comprising more than eight seats in addition to the driver's seat, and having a maximum mass not exceeding 5 tonnes.

Category N: Goods vehicles

Category N1: Vehicles designed and constructed for the carriage of goods and having a maximum mass not exceeding 3.5 tonnes.

Category N2: Vehicles designed and constructed for the carriage of goods and having a maximum mass exceeding 3.5 tonnes but not exceeding 12 tonnes.

Specific differences, all M2/N2 require the following:

**Speed limiter:** All M2/N2 vehicles are legally required to be speed limited. M2 to 62mph and N2 to 56mph.

# **GLOSSARY OF TERMS**

Driver licence: Commercial vehicles with GVW greater than 3.5 tonnes have different license requirements. For any new drivers C1 category is necessary. Under some circumstances (social purposes for a non-commercial body) it is possible to drive a minibus without a D1 entitlement (Minibus) however eligibility for this exemption should be confirmed with DVSA.

**Driver CPC:** Driver Certificate of Professional Competence mandates 35 hours of periodic training every 5 years to maintain licence (from September 2014).

Tachograph: It is a legal requirement to administer the activities of drivers subject to the EU or AETR drivers' hours rules, and also record the vehicle's speed, distance and time. A Smart Card is required for digital tachograph and these are available from the DVLA. The tachograph of a new vehicle must be calibrated within two weeks of first registration.

Operator's Licence: This may also be required to ensure that vehicles are kept safe and in good condition at all times. Specifically for M2, PSV (public service vehicle) operator's licence is required. Exemptions in some circumstances may be permitted but this should always be confirmed with DVSA.

MOT Testing: M2/N2 must be tested each year, and vehicle presented with a completed Certificate of Conformity (CoC). This is available from Vauxhall (regdata@gm.com) or from converter in case of second-stage conversion.

#### **Conversions - WLTP**

There is a mandatory CO<sub>2</sub> target that comes into effect in 2020. There are specific targets for both cars and light commercial vehicles. With respect to LCVs, Vauxhall will be responsible for the CO<sub>2</sub> of complete converted vehicle, and defined Maxi-Pollutant Values must be respected. These values are:

- Mass in Running Order (kg)
- Frontal Surface (m²)
- Rolling Resistance Coefficient of tyres (kg/t)
- Air Inlet Surface to cool the engine (dm²)

Conversion Guidelines; Maxi-Pollutant Values and links to CO<sub>2</sub> calculator can all be found on the converter portal at www.converters-and-groupe-psa.com

Second-stage conversions based on a Euro 6D TEMP engine cannot be registered unless they have passed the CO<sub>2</sub> calculator. If Maxi-Pollutant values are not followed, then CO<sub>2</sub> calculation will fail and converted vehicle cannot be registered. It would be necessary then to change the conversion.

# FURTHER INFORMATION

# Vauxhall on-the-road recommended retail prices (RRP)

To eliminate uncertainty about hidden costs incurred when buying a new commercial vehicle, Vauxhall publishes on-the-road prices and these are shown in the pricing tables within this price guide. The prices shown are manufacturer's recommended retail prices (RRP) unless otherwise stated, exclusive of VAT (currently at a rate of 20% which may be payable). These prices include the recommended cost of number plates, delivery to a Vauxhall Retailer of £583.33 (£700.00 including VAT), 12 months' Government Vehicle Excise Duty\* and the DVLA new vehicle first registration fee of £55.00\*.

Please note: The RRP does not include fuel supplied by the Retailer, motor insurance or any other goods or services supplied by agreement between the Retailer and customer.

### **Price protection for all Vauxhalls**

Order a new Vauxhall for build in the current model year (as confirmed by your Retailer) for delivery no more than three months in advance and the price you are quoted is the price you pay. This is irrespective of any subsequent price rises between placing your order and delivery of your new commercial vehicle, but you must take delivery as soon as the commercial vehicle is available. Vauxhall Motors Limited is not liable for price adjustments caused by Government changes in the rate of VAT (currently 20%), Vehicle Excise Duty, DVLA new vehicle first registration fee or by any other applicable legislation or regulations.

#### In the event of an accident...

Vauxhall Accident Management helps keep you mobile following an accident. Benefits include vehicle recovery, Vauxhall-approved repairs and contacting your insurer. For more details, visit www.vauxhall.co.uk/AccidentManagement

### **Vehicle Excise Duty**

The amount of Vehicle Excise Duty (road fund licence) payable on new commercial vehicles varies depending on gross vehicle weight (GVW) and European standard emissions compliance, as shown below\*.

Up to 3500kg GVW	£275.00
Over 3500kg GVW	£165.00

<sup>\*</sup>Correct at time of publication.

#### **Customer Care Commitment**

For added peace of mind, Vauxhall has an innovative Customer Care Commitment\*\* that offers the following:

- Three-year vehicle warranty consisting of a oneyear/unlimited mileage manufacturer's warranty and a second and third year manufacturer's warranty with a 60,000 miles (Combo) and 100,000 miles (Vivaro and Movano) limitation
- Vauxhall Assistance for 12 months from first registration
- Five years' body panel anti-perforation warranty
- \*\*Warranty is only on vehicles sourced from Vauxhall Motors Limited. Terms and conditions apply – please see your Vauxhall Retailer for details.

#### **Vauxhall Assistance**

Vauxhall Assistance is provided automatically with every new Vauxhall for 12 months from first registration and covers everything from accident assistance, roadside recovery and 'at home' service to flat tyres. For even more peace of mind, on Vivaro-e models the cover is extended† to 8 years or 100,000 miles, whichever comes first. Even more reason for you to stay calm and let us take care of everything should the need arise. With Vauxhall Assistance help is literally just a free†† phone call away, 24 hours a day, 365 days a year

<sup>†</sup>Terms and conditions apply. Please click here for full terms and conditions. <sup>††</sup>Mobile phone users will be charged at their standard tariff

### **Vauxhall Extended Warranty**

For complete peace of mind Vauxhall offers an extended warranty that can be purchased on an annual basis following the expiry of the original new vehicle warranty. It covers most mechanical and electrical components. Terms and conditions apply, for further details please contact your local Vauxhall Retailer.

#### Protecting the environment

Our products are increasingly winning environmental awards, both through the use of more recycled materials and by becoming cleaner and more efficient. For information on Vauxhall's efforts to achieve an environmentally sustainable future, including information on Design for Recycling, take-back of End-of-Life Vehicles (ELVs), and the recycling of ELVs, see www.vauxhall.co.uk/recycling

#### **Van Business Centres**

Keeping your van on the road. We know how important your van is to you, that's why we're geared up to minimise your downtime.

Our nationwide Van Business Centres provide fast, convenient value for money servicing, repairs and MOTs.

- All work is carried out by Vauxhall trained technicians using only genuine parts
- No appointments are required for diagnosis and we offer a 'while you wait' service

We have all the expertise required and will spare no effort to get you back in business as soon as possible.

### Vauxhall Service Plan

Vauxhall Retailers offer a great service for owners of all Vauxhall vehicles. Value for money, regular offers and free check-ups, combined with the peace of mind that comes from using Vauxhall-trained technicians and genuine parts, help keep your vehicle in peak condition at all times. Every Vauxhall Retailer supports our customer promise:

#### We are Vauxhall experts

- Fully Vauxhall-trained technicians
- We use Vauxhall approved diagnostic equipment and specialist tools
- Full access to Vauxhall repair databases and technical centres

#### We are transparent

 Our invoicing will clearly set out the work at the price agreed with no hidden extras

### We are never beaten on price

 We will match any written like for like service/ repair quote from a local<sup>‡</sup> competitor using genuine repair methods and parts

#### We are convenient

- Flexible booking times to suit you
- 'One-stop shop' for every type of Vauxhall service
- While you wait facility on stocked tyres, batteries and exhausts
- Free courtesy vehicle or local collection with annual services and warranty work

#### We are thorough

- 25 point safety check with any workshop visit
- No obligation advice on essential and nonessential work
- Free check for safety enhancements and upgrades to your vehicle and software
- Free 'Wash and Vac' with every annual service
- Free fitting of wipers and external bulbs with annual services
- <sup>‡</sup>A radius of five miles/20 minutes from your Vauxhall Retailer.

#### For more product information

For further information on the Vauxhall range or location of your nearest Vauxhall Retailer please call **0345 600 1500**. Alternatively, details can be found on our website at www.vauxhall.co.uk

For more information call **0345** 600 1500

Discover the full Vauxhall range at vauxhall.co.uk

Join us online

The invoice price, including delivery to Retailer, factory-fitted options, accessories fitted by the Retailer and number plates, is subject to VAT. Some feature descriptions in this guide may refer to, and some illustrations may show, optional equipment not included in the standard delivery. The information contained in this guide was accurate at the time of publication. We reserve the right to make changes in design and equipment. Please note that Vauxhall Retailers are not the agents of Vauxhall Motors Limited and are not authorised to bind Vauxhall Motors Limited by any specific or implied undertaking or representation. It is advisable to ensure that your motor insurance policy provides adequate cover for additional fitted options and accessories. The colours in this guide are only approximate actual colours. Illustrated optional equipment is available at extra charge. Availability, technical features and equipment provided on our vehicles can vary by model. For precise information on the equipment provided on our vehicles, please contact your local Vauxhall Retailer.





# **Contents** To find the information you want use the links below to navigate around the guide:

Choose Your Body Variant	Fuel Economy and Emissions	Movano-e Specifications
Range Highlights	Options	Glossary of Terms
Models	Exterior Colours	Further Information
Prices and Weights	Wheels and Tyres	

# **Choose Your Body Variant**

## Panel Van – L2 models





L2 H1 F3500

L2 H2 F3500

## Panel Van - L3 models







L3 H2 F3500

L3 H2 F3500/F3500 Heavy

L3 H3 F3500

## Panel Van - L4 models







L4 H2 F3500

L4 H2 F3500 Heavy/F4000 Heavy

L4 H3 F3500 Heavy

**Crew Cab** 

## **Chassis Cab**







L2 H1 F3500 L3 H1 F3500 L3 H1 F3500

# New Movano Range Highlights

## **Edition**

#### Standard features include:

- Radio
- AM/FM/DAB digital radio
- Bluetooth®
- USB connection
- Roof mounted aerial
- Vauxhall Connect
- 15-inch steel wheels with centre caps (3500 models)
- 16-inch steel wheels with centre caps (3500 Heavy/4000 models)
- Full-size spare wheel
- Side-repeat indicators
- Steering wheel mounted controls
- Steering column adjustable for reach
- Electrically adjustable/heated door mirrors with twin lenses
- Manually foldable door mirrors
- Electrically operated front windows
- Nearside sliding side-access door
- Twin unglazed rear doors
- Driver's airbag
- Electronic stability programme
- Hill start assist
- Full-height steel bulkhead
- Daytime running lights
- Remote control central deadlocking
- Six-way adjustable driver's seat
- Dual passenger's bench seat
- Seatbelt unfastened warning
- Two cupholders/phone storage
- 12-volt accessory socket in cabin

# New Movano-e Dynamic/Dynamic

### **Features over Edition models:**

- Satellite Navigation system
- 5-inch colour touchscreen
- USB charger
- Air conditioning
- Lumbar adjustment for driver's seat
- Driver's seat armrest
- Electronic cruise control with speed limiter
- Rear parking distance sensors
- Remote control security alarm system
- Full-diameter wheel covers
- Glovebox including air-conditioning cooling functionality
- Document holder

## **Edition Chassis/Chassis Crew Cab**


Chassis Cab and Chassis Crew Cab models provide the perfect base for the forthcoming factory-backed conversions due to be announced in Q4: Tipper, Dropside, Luton Van and Curtainsider. They also provide an excellent base for a wide variety of specialist body conversions

### **Chassis Crew Cabs additionally feature:**

 Four passenger rear bench seat with underseat storage

**Please note:** Movano-e Dynamic models do not include Vauxhall Connect.

# New Movano-e Dynamic



## Dynamic OTR from £55,998.33\*

### Infotainment:

- Satellite Navigation system
- 5-inch colour touchscreen
- AM/FM/DAB digital radio
- Bluetooth®
- USB connection/charger
- Roof mounted aerial

### Interior convenience/styling:

- Air conditioning
- Six-way driver's seat with lumbar adjustment
- Driver's seat armrest
- Dual passenger's bench seat
- Glovebox including air-conditioning cooling functionality
- Document holder
- Electronic cruise control
- Speed limiter
- Steering wheel mounted controls
- Steering column adjustable for reach
- 12-volt accessory socket in cabin

## **Exterior convenience/styling:**

- Rear parking distance sensors
- Electrically adjustable/heated door mirrors with twin lenses
- Manually foldable door mirrors
- Electrically operated front windows
- Nearside sliding side-access door
- Twin unglazed rear doors
- 16-inch steel wheels with full-diameter wheel covers
- Full-size spare wheel
- Side-repeat indicators

### Safety/security:

- Remote control security alarm system
- Driver's airbag
- Electronic stability programme
- Hill start assist
- Full-height steel bulkhead
- Daytime running lights
- Remote control central deadlocking
- Seatbelt unfastened warning

<sup>\*</sup>Price shown is after allowing for PiVG (Plug-in Van Grant) and excludes VAT.

# New Movano Edition



# Edition OTR from £31,668.33\*

### **Infotainment:**

- Radio
- AM/FM/DAB digital radio
- Bluetooth®
- USB connection
- Roof mounted aerial
- Vauxhall Connect

### Interior convenience/styling:

- Six-way adjustable driver's seat
- Dual passenger's bench seat
- Electronic cruise control
- Steering wheel mounted controls
- Steering column adjustable for reach
- Two cupholders/phone storage
- 12-volt accessory sockets in cabin/load area

## **Exterior convenience/styling:**

- Electrically adjustable/heated door mirrors with twin lenses
- Manually foldable door mirrors
- Electrically operated front windows
- Nearside sliding side-access door
- Twin unglazed rear doors
- 15-inch steel wheels with centre caps (3500 models)
- 16-inch steel wheels with centre caps (3500 Heavy/4000 models)
- Full-size spare wheel
- Side-repeat indicators

### Safety/security:

- Driver's airbag
- Electronic stability programme
- Hill start assist
- Full-height steel bulkhead
- Daytime running lights
- Remote control central deadlocking
- Seatbelt unfastened warning


# **Chassis Crew Cab**

OTR from £28,738.33\*

## **Chassis Crew Cabs additionally feature:**

 Four passenger rear bench seat with underseat storage

# New Movano Dynamic



# **Dynamic OTR from £33,498.33\***

### Infotainment:

- Satellite Navigation system
- 5-inch colour touchscreen
- AM/FM/DAB digital radio
- Bluetooth®
- USB connection/charger
- Roof mounted aerial
- Vauxhall Connect

## Interior convenience/styling:

- Air conditioning
- Six-way driver's seat with lumbar adjustment
- Driver's seat armrest
- Dual passenger's bench seat
- Glovebox including air-conditioning cooling functionality
- Document holder
- Electronic cruise control
- Speed limiter
- Steering wheel mounted controls
- Steering column adjustable for reach
- Two cupholders/phone storage
- 12-volt accessory sockets in cabin/load area

## **Exterior convenience/styling:**

- Rear parking distance sensors
- Electrically adjustable/heated door mirrors with twin lenses
- Manually foldable door mirrors
- Electrically operated front windows
- Nearside sliding side-access door
- Twin unglazed rear doors
- 15-inch steel wheels with full-diameter wheel covers (3500 models)
- 16-inch steel wheels with full-diameter wheel covers (3500 Heavy/4000 models)
- Full-size spare wheel
- Side-repeat indicators

### **Safety/security:**

- Remote control security alarm system
- Driver's airbag
- Electronic stability programme
- Hill start assist
- Full-height steel bulkhead
- Daytime running lights
- Remote control central deadlocking
- Seatbelt unfastened warning

# New Movano-e Panel Van Prices/Weights (Provisional data)

	Madal/	VCDC/	Minimum	Maximum	Gross Vehicle	Plated w	eights (kg)	Price (£) exc. VAT	On-the-road RRP before PiVG (£) exc. VAT	On-the-road
	Model/ Pack Code	VCPS/ Trim Code	Minimum Mass (kg)*	indicative payload (kg)*	Weights (GVW) (kg)	Front axle	Rear axle			RRP after PiVG (£) exc. VAT
L3 H2 FWD Dynamic Panel Van										
3500 90kW (120PS) auto Heavy – 70kWh battery	XG05 9DQ1	IM5L G02	2760	740	3500	2100	2400	61,085.00	61,998.33	55,998.33
L4 H2 FWD Dynamic Panel Van										
3500 90kW (120PS) auto Heavy – 70kWh battery	XG05 9DQ1	IM7K G02	2855	1150	3500	2100	2400	61,985.00	62,898.33	56,898.33

Please note: On-the-road recommended retail prices (RRP) include number plates and delivery to Retailer of £583.33 exc. VAT (£700.00 inc. VAT) and new vehicle first registration fee of £55.00 (correct at time of publication). Excludes fuel and insurance. Price has been calculated using manufacturer estimates and includes an OZEV grant of up to £6,000.00 which has been deducted from the price of the vehicle (OZEV Grant not available in the Isle of Man). New Movano-e is expected to be a qualifying model for this grant subject to acceptance by OZEV. Please check with your Retailer for latest status. The grant is a government incentive and is subject to withdrawal prior to delivery of your vehicle. Retailers may be required to place a deposit when placing your order with your supplying Retailer. In the event of a price change, deposit refunds will be governed by your supplying Retailer.

\*For definitions please refer to Glossary of Terms. Gross plated weights (including axle weights) quoted on the vehicle plate are to UK plated weight specification and must never be exceeded.

Movano-e is not covered by our Price Protection Guarantee. See 'Further Information' page for details.

# New Movano Panel Van Prices/Weights (Provisional data)

	N	Vanc.		Maximum	Gross Vehicle	Plated we	eights (kg)	Towing	Plated Gross	D: (6)	On-the-road
	Model/ Pack Code	VCPS/ Trim Code	Minimum Mass (kg)*	Ainimum indicative	Weights (GVW) (kg)	Front axle	Rear axle	weights (kg) Braked	Combination Weights (GCW) (kg)	Price (£) exc. VAT	RRP (£) exc. VAT
L2 H1 FWD Edition Panel Van Euro 6D (6.3)									'		
3500 2.2 (140PS) Turbo D	XA05 PQ61	IM3F G01	2133	1570	3500	1870	2000	2500	6000	30,755.00	31,668.33
L2 H2 FWD Edition Panel Van Euro 6D (6.3)											
3500 2.2 (140PS) Turbo D S/S	XA05 PQ61	IM3K G01	2138	1545	3500	1870	2000	2500	6000	31,555.00	32,468.33
L2 H2 FWD Dynamic Panel Van Euro 6D (6.3)											
3500 2.2 (140PS) Turbo D S/S	XA05 PQ61	IM3K G02	2138	1545	3500	1870	2000	2500	6000	32,585.00	33,498.33
L3 H2 FWD Edition Panel Van Euro 6D (6.3)											
3500 2.2 (140PS) Turbo D S/S	XA05 PQ61	IM5K G01	2188	1495	3500	1870	2000	2500	6000	32,355.00	33,268.33
3500 2.2 (140PS) Turbo D S/S Heavy	XA05 PQ61	IM5L G01	2228	1455	3500	2100	2400	3000	6500	32,655.00	33,568.33
L3 H2 FWD Dynamic Panel Van Euro 6D (6.3)											
3500 2.2 (140PS) Turbo D S/S	XA05 PQ61	IM5K G02	2188	1495	3500	1870	2000	2500	6000	33,385.00	34,298.33
3500 2.2 (140PS) Turbo D S/S Heavy	XA05 PQ61	IM5L G02	2228	1455	3500	2100	2400	3000	6500	33,685.00	34,598.33
3500 2.2 (165PS) Turbo D S/S	XA05 PR61	IM5K G02	2188	1495	3500	1870	2000	2500	6000	34,295.00	35,208.33
L3 H3 FWD Edition Panel Van Euro 6D (6.3)											
3500 2.2 (140PS) Turbo D S/S	XA05 PQ61	IM5N G01	2213	1470	3500	1870	2000	2500	6000	33,155.00	34,068.33
L3 H3 FWD Dynamic Panel Van Euro 6D (6.3)											
3500 2.2 (140PS) Turbo D S/S	XA05 PQ61	IM5N G02	2213	1470	3500	1870	2000	2500	6000	34,185.00	35,098.33
L4 H2 FWD Dynamic Panel Van Euro 6D (6.3)											
3500 2.2 (140PS) Turbo D S/S Heavy	XA05 PQ61	IM7L G02	2273	1410	3500	2100	2400	3000	6500	34,485.00	35,398.33
4000 2.2 (140PS) Turbo D S/S Heavy	XA05 PQ61	IM7M G02	2273	1910	4000	2100	2400	2500	6500	35,845.00	36,648.33
L4 H3 FWD Dynamic Panel Van Euro 6D (6.3)											
3500 2.2 (140PS) Turbo D S/S Heavy	XA05 PQ61	IM7o G02	2303	1380	3500	2100	2400	3000	6500	35,285.00	36,198.33

# New Movano Chassis/Crew Cab Prices/Weights (Provisional data)

	Madal/	VCDC/	Minimo	Maximum	Gross Vehicle	Plated w	eights (kg)	Towing weights (kg) Braked	Plated Gross Combination	Price (£)	On-the-road
	Model/ Pack Code	VCPS/ Trim Code	Minimum Mass (kg)*	m indicative Weight	Weights (GVW) (kg)	Front axle	Rear axle		Weights (GCW) (kg)	exc. VAT	RRP (£) exc. VAT
L2 H1 FWD Edition Chassis Cab Euro 6D (6.3)											
3500 2.2 (140PS) Turbo D S/S	XA03 PQ61	IM4F G01	1710	1790	3500	1850	2000	2500	6000	27,825.00	28,738.33
L3 H1 FWD Edition Chassis Cab Euro 6D (6.3)											
3500 2.2 (140PS) Turbo D S/S	XA03 PQ61	IM6F G01	1730	1770	3500	1850	2000	2500	6000	28,425.00	29,338.33
L3 H1 FWD Edition Crew Cab Euro 6D (6.3)											
3500 2.2 (140PS) Turbo D S/S	XA43 PQ61	IM6X G01	1945	1555	3500	1850	2000	2500	6000	29,675.00	30,588.33

# Fuel Economy and Emissions (Provisional data)

	WLTP Fuel economy	WLTP Fuel economy mpg (litres/100km)#		
	Combined Low	Combined High	NEDC CO₂ (g/km)##	
L2 H1 FWD Edition Panel Van Euro 6D (6.3)				
3500 2.2 (140PS) Turbo D	25.4 (11.1)	34.4 (8.2)	153	
L2 H2 FWD Edition Panel Van Euro 6D (6.3)				
3500 2.2 (140PS) Turbo D S/S	25.4 (11.1)	34.4 (8.2)	159	
L2 H2 FWD Dynamic Panel Van Euro 6D (6.3)				
3500 2.2 (140PS) Turbo D S/S	25.4 (11.1)	34.4 (8.2)	159	
L3 H2 FWD Edition Panel Van Euro 6D (6.3)				
3500 2.2 (140PS) Turbo D S/S	25.4 (11.1)	34.4 (8.2)	162	
3500 2.2 (140PS) Turbo D S/S Heavy	25.4 (11.1)	34.4 (8.2)	169	
L3 H2 FWD Dynamic Panel Van Euro 6D (6.3)				
3500 2.2 (140PS) Turbo D S/S	25.4 (11.1)	34.4 (8.2)	162	
3500 2.2 (140PS) Turbo D S/S Heavy	25.4 (11.1)	34.4 (8.2)	169	
3500 2.2 (165PS) Turbo D S/S	25.4 (11.1)	34.4 (8.2)	tba	
L3 H3 FWD Edition Panel Van Euro 6D (6.3)				
3500 2.2 (140PS) Turbo D S/S	25.4 (11.1)	34.4 (8.2)	169	
L3 H3 FWD Dynamic Panel Van Euro 6D (6.3)				
3500 2.2 (140PS) Turbo D S/S	25.4 (11.1)	34.4 (8.2)	169	
L4 H2 FWD Dynamic Panel Van Euro 6D (6.3)				
3500 2.2 (140PS) Turbo D S/S Heavy	25.4 (11.1)	34.4 (8.2)	166	
4000 2.2 (140PS) Turbo D S/S Heavy	25.4 (11.1)	34.4 (8.2)	166	
L4 H3 FWD Dynamic Panel Van Euro 6D (6.3)				
3500 2.2 (140PS) Turbo D S/S Heavy	25.4 (11.1)	34.4 (8.2)	175	

S/S = Start/Stop.

<sup>#</sup>Fuel consumption and CO<sub>2</sub> emission data are determined according to the WLTP test cycle. Full data relating to WLTP test cycles can be found at: www.vauxhall.co.uk/wltp

<sup>##</sup>Fuel consumption data and CO<sub>2</sub> emission data are determined using the Worldwide harmonized Light vehicles Test Procedure (WLTP), and the relevant values are translated back to allow the comparability into NEDC, according to regulations R (EC) No. 715/2007 R (EU) No. 2017/1153 and R (EU) No. 2017/1151. The values do not take into account in particular use and driving conditions, equipment or options and may vary depending on the format of tyres.

# Fuel Economy and Emissions (Provisional data)

	WLTP Fuel economy		
	Combined Low	Combined High	CO₂ (g/km)#
L2 H1 FWD Edition Chassis Cab Euro 6D (6.3)	·		
3500 2.2 (140PS) Turbo D S/S	19.2 (14.8)	30.6 (9.2)	287 – 278
L3 H1 FWD Edition Chassis Cab Euro 6D (6.3)			
3500 2.2 (140PS) Turbo D S/S	19.2 (14.8)	30.6 (9.2)	387 – 264
L3 H1 FWD Edition Crew Cab Euro 6D (6.3)			
3500 2.2 (140PS) Turbo D S/S	19.2 (14.8)	30.6 (9.2)	292 – 287

# Options

**Model Specific Features/Options** 

**Electric model** 

	Option code*	Dynamic	Edition	Dynamic
Option Packs				
Detection Pack - Blind spot detection/Rear traffic alert	UDQ	£200		£200
Road Assist Pack – Automatic emergency city braking/Lane keep assist/ High beam assist/Traffic sign recognition	XAIP	£850		£850
Safety Pack - Passenger airbag/Lane keep assist/Automatic emergency city braking	XAIN			tba
City Pack – Electrically adjustable, heated and power folding door mirrors/ Rear parking distance sensors/Rear-view camera (3.5t only)	XAIQ			£750
Safety and Security	·			
Driver and passenger airbag – Double passenger airbag (120I) with bench seat/ Single passenger airbag (60I) with single seat option	AK5	£180	£180	£180
Driver and front passengers' curtain and side-impact airbags	AJ7	£500		£500
Additional foldable key	ECB	tba	tba	tba
Speed limiter (choice of three: 56mph (90km/h), 62mph (100km/h) or 76mph (120km/h))  – Factory fitted speed-limiters which cannot be adjusted by driver	KYJ/KYK/KYS		£70	£70
Security alarm system	PS6	•	£200	•

# Options

Model Specific Features/Options

Electric model

	Option code*	Dynamic	Edition	Dynamic
Facia, instruments and controls				
Electronic smart tachograph	TGF		£450	
Electronic smart tachograph	TQF	£450		£450
Interior				
Air conditioning for cab area (including glovebox)	C60		£700	
Overhead storage compartment	ВКР	£75		£75
Infotainment				
Satellite navigation system: Touchscreen/Digital radio/CD/MP3 player/Bluetooth®	U1T		£700	
Mechanical				
Fuel tank – 90-litre (3.5t only)	NDK		tba	tba
Generator – 220A	KW5		tba	tba
CANbus interface box	WRF	£140	£140	£140
Exterior				
Mudflaps – front and rear	Q8H	£80		£80
Rear parking distance sensors	UD7		£250	
Rear parking distance sensors and rear-view camera	UCI	£350		£350

# Options

**Model Specific Features/Options** 

**Electric model** 

	Option code*	Dynamic	Edition	Dynamic		
Load area	'					
Sliding window for standard full-height steel bulkhead	AX9	£60	£60	£60		
Offside sliding side-access door	BSJ	£350	£350	£350		
Glazing to offside side-access sliding door	BSA	£370	£370	£370		
Glazing to nearside side-access sliding door	BSB	£60	£60	£60		
LED illuminated load area	8G8	tba	tba	tba		
Wooden load floor covering	B68	£160	£160	£160		
Wooden load floor covering and side panels	ERK		tba	tba		
Glazed rear doors with heated rear windows and internal rear-view mirror	J1X	£250	£250	£250		
Unglazed rear doors (270° opening)	EB2	£250		£250		
Towing	•					
Fixed tow bar	8P1			tba		
Detachable tow bar	VQ9			tba		
	-	<del></del>				

# **Exterior Colours**

## Icy White (10U)\*



Solid Rock Grey (GGL)\*
Solid paint



Mineral White (tba)\*
Solid paint



Quartz Silver (G4i)\*\*

Two-coat metallic paint **£650** 



Thunder Grey (GJD)\*\*



# Wheels and Tyres

		Electric model		
	Option code	Dynamic	Edition	Dynamic
<ul> <li>15-inch steel wheels with centre caps (3500 models)</li> <li>215/70 R 15 tyres</li> <li>Full-size steel spare wheel</li> </ul>			•	
<ul> <li>16-inch steel wheels with centre caps (3500 Heavy models)</li> <li>215/75 R 16 tyres</li> <li>Full-size steel spare wheel</li> </ul>			•	
<ul> <li>15-inch steel wheels with full-diameter wheel trims (3500 models)</li> <li>215/70 R 15 tyres</li> <li>Full-size steel spare wheel</li> </ul>				•
<ul> <li>16-inch steel wheels with full-diameter wheel trims (3500 Heavy/4000 models)</li> <li>215/75 R 16 tyres</li> <li>Full-size steel spare wheel</li> </ul>		•		•
Emergency tyre inflation kit (in lieu of spare wheel)	tba	No-cost	No-cost	No-cost

# New Movano-e Specifications\*

# Single-speed electronic drive selector


As the motor is an all-electric single-speed drive unit, there is no need for multiple gears. Instead, the driver selects from the facia-mounted buttons the following:


- **D**: Drive
- N: Neutral
- **R**: Reverse

Digital display shown in rear-view mirror:

- Charge level of the drive battery in percentage
- The current (A), voltage (V) level on the drive battery
- 'Go green' on display screen at the start-up

Drivetrain	Movano-e	
CO <sub>2</sub> emissions	0g/km	
Maximum power kW/PS	90/120	
Maximum torque Nm/lb. ft.	350/258	
Maximum speed mph	75	
Transmission	Automatic electric drive with fixed gear ratio	
Service interval	tba	
Kerbweight	2750kg	
Maximum payload	1150kg	





The Movano-e is a battery electric vehicle requiring mains electricity for charging. Range data given has been determined according to WLTP test procedure methodology. The figures shown are intended for comparability purposes only and should only be compared to other vehicles tested to the same technical standard. The range you achieve under real world driving conditions will depend upon a number of factors, including but not limited to: the accessories fitted (pre and post registration); charging frequency; personal driving style; vehicle load and route characteristics; variations in weather; heating/air conditioning; pre-conditioning; pre-conditioning and battery condition. For more information, contact your local Vauxhall Retailer.

# New Movano-e Specifications\*

# Charging

Movano-e comes fitted with an 7.4kW on-board charger and mode 3 cable. An 22kW on-board charger will be available as an extra-cost option, timings to be advised.

Please note, EV range assumes that vehicle has been pre-conditioned prior to journey. This function can be accessed either via MyVauxhall App standard with all Movano-e models.

Charging			
Supply	AC Current	DC Current	
	Wallbox 32amp Single-phase	Wallbox 16amp Three-phase	Rapid charge** 0-80%
	7.4kWh	22kWh <sup>†</sup>	50kWh
70kWh battery	12h	9h	1h

Battery	7.4kW on-board charger	
Battery energy kWh	70	
EV range (WLTP high)	130 miles	
Battery consumption (Combined low/high)	tba	
Battery warranty	8 years/100,000 miles/70% capacity	



The Movano-e is a battery electric vehicle requiring mains electricity for charging. Range data given has been determined according to WLTP test procedure methodology. The figures shown are intended for comparability purposes only and should only be compared to other vehicles tested to the same technical standard. The range you achieve under real world driving conditions will depend upon a number of factors, including but not limited to: the accessories fitted (pre and post registration); charging frequency; personal driving style; vehicle load and route characteristics; variations in weather; heating/air conditioning; pre-conditioning and battery condition. For more information, contact your local Vauxhall Retailer.

\*Provisional data. \*\*Rapid charging stations are widely available across the UK at various locations and their power rating varies, typically from 50kW. The charging time may vary according to the type and power of the charging station, the outside temperature at the charging point and the battery temperature. †With optional 22kWh on-board charger.

# **Glossary of Terms**

### **Plated weight**

The maximum weight to which a vehicle or an axle may be loaded, determined either by the design of the components or by legislation. All commercial vehicles must carry a manufacturer's 'plate' showing the vehicle and axle gross 'plated weights'. It is an offence to drive a vehicle in a condition where any of these weights are exceeded.

#### **Minimum Mass**

Minimum Mass ('Mass in running order' on Certificate of Conformity and 'Mass in Service' on V5C form) is defined according to European Type Approval and include all fluids, tools and 90% fuel load. It is minimum mass for this variant and does not consider local specification/trim or deletable options (specific to Movano). Weights are also subject to manufacturing tolerances (EU Legislation allows 5% tolerance).

### **Gross Vehicle Weight (GVW)**

The total permissible weight of a vehicle including payload and passengers, as shown on the manufacturer's plate.

### **Gross Combination Weight (GCW)**

The maximum permissible weight of a vehicle, including payload and passengers, combined with the total weight of any trailer it is towing. The maximum GCW weight limit is quoted on the vehicle plate and must not be exceeded.

#### **Payload**

The total permissible weight that can be carried without exceeding the vehicle's plated weight. Payload do not include driver but do take into consideration specification/trim level:

Weights are also subject to manufacturing tolerances (EU Legislation allows 5% tolerance). Payload does not consider any additional options that a customer may order.

#### **Roof loads**

 Movano roof load should not exceed 150kg including the weight of the roof rack/carrier.

### Maximum towing weight

The maximum weight of any trailer and its load which may be towed within the limit of the vehicle's plated Gross Combination Weight (GCW). It is based on the ability of the vehicle – at full GCW – to restart on a 12% gradient, which is approximately 1 in 8.3, at sea level. At altitudes above 1500 metres, the engine output may drop with a corresponding reduction in towing capability. It is the operator's responsibility to ensure that the trailer noseweight does not cause the rear axle plated weight of the towing vehicle to be exceeded.

Always fit Vauxhall towing attachments and accessories available from your Vauxhall Commercial Vehicle Retailer. They are designed specifically for Vauxhall models and carry a 12-month warranty.

#### **Conversions**

A new conversion portal has been introduced. This significantly improves the transparency and response of all communication with body-builders, and converters: **converters-and-groupe-psa.com** 

This website contains complete technical guidelines necessary to convert Vauxhall commercial vehicles – Combo (K9), Vivaro (K0) and Movano (X62). All vital and fundamental information is now located in one place:

- Conversion Guidelines
- Technical Data
- 3D CAD (coming)
- WLTP guidance
- Body shell ordering

Additionally there is a new Q&A service for technical questions, and the new conversion approval process will also be managed through this portal.

Any converter of Vauxhall product should create an account on this portal including those using IVA as approval process. In fact WLTP will make this necessary. Commercial Vehicle Categories
Differences between M1/N1 and M2/
N2 (Vehicles with GVW above 3500kg)

Category M: Passenger carriers

Category M1: Vehicles designed and constructed for the carriage of passengers and comprising no more than eight seats in addition to the driver's seat.

Category M2: Vehicles designed and constructed for the carriage of passengers, comprising more than eight seats in addition to the driver's seat, and having a maximum mass not exceeding 5 tonnes.

Category N: Goods vehicles

Category N1: Vehicles designed and constructed for the carriage of goods and having a maximum mass not exceeding 3.5 tonnes.

Category N2: Vehicles designed and constructed for the carriage of goods and having a maximum mass exceeding 3.5 tonnes but not exceeding 12 tonnes.

Specific differences, all M2/N2 require the following:

**Speed limiter:** All M2/N2 vehicles are legally required to be speed limited. M2 to 62mph and N2 to 56mph.

# **Glossary of Terms**

Driver licence: Commercial vehicles with GVW greater than 3.5 tonnes have different license requirements. For any new drivers C1 category is necessary. Under some circumstances (social purposes for a non-commercial body) it is possible to drive a minibus without a D1 entitlement (Minibus) however eligibility for this exemption should be confirmed with DVSA.

**Driver CPC:** Driver Certificate of Professional Competence mandates 35 hours of periodic training every 5 years to maintain licence (from September 2014).

Tachograph: It is a legal requirement to administer the activities of drivers subject to the EU or AETR drivers' hours rules, and also record the vehicle's speed, distance and time. A Smart Card is required for digital tachograph and these are available from the DVLA. The tachograph of a new vehicle must be calibrated within two weeks of first registration.

Operator's Licence: This may also be required to ensure that vehicles are kept safe and in good condition at all times. Specifically for M2, PSV (public service vehicle) operator's licence is required. Exemptions in some circumstances may be permitted but this should always be confirmed with DVSA.

MOT Testing: M2/N2 must be tested each year, and vehicle presented with a completed Certificate of Conformity (CoC). This is available from Vauxhall (regdata@gm.com) or from converter in case of second-stage conversion.

#### **Conversions – WLTP**

There is a mandatory  $CO_2$  target that comes into effect in 2020. There are specific targets for both cars and light commercial vehicles. With respect to LCVs, Vauxhall will be responsible for the  $CO_2$  of complete converted vehicle, and defined Maxi-Pollutant Values must be respected.

These values are:

- Mass in Running Order (kg)
- Frontal Surface (m²)
- Rolling Resistance Coefficient of tyres (kg/t)
- Air Inlet Surface to cool the engine (dm²)

Conversion Guidelines; Maxi-Pollutant Values and links to CO<sub>2</sub> calculator can all be found on the converter portal at converters-and-groupe-psa.com

Second-stage conversions based on a Euro 6D TEMP engine cannot be registered unless they have passed the CO<sub>2</sub> calculator. If Maxi-Pollutant values are not followed, then CO<sub>2</sub> calculation will fail and converted vehicle cannot be registered. It would be necessary then to change the conversion.

### **Further Information**

### Vauxhall on-the-road recommended retail prices (RRP)

To eliminate uncertainty about hidden costs incurred when buying a new commercial vehicle, Vauxhall publishes on-the-road prices and these are shown in the pricing tables within this price guide. The prices shown are manufacturer's recommended retail prices (RRP) unless otherwise stated, exclusive of VAT (currently at a rate of 20% which may be payable). These prices include the recommended cost of number plates, delivery to a Vauxhall Retailer of £583.33 (£700.00 including VAT), 12 months' Government Vehicle Excise Duty\* and the DVLA new vehicle first registration fee of £55.00\*.

Please note: The RRP does not include fuel supplied by the Retailer, motor insurance or any other goods or services supplied by agreement between the Retailer and customer.

#### **Price protection**

Order a new Vauxhall for build in the current model year (as confirmed by your Retailer) for delivery no more than three months in advance and the price you are quoted is the price you pay. This is irrespective of any subsequent price rises between placing your order and delivery of your new car, but you must take delivery as soon as the car is available.

Please note: Price protection does not apply to electric/hybrid models. Vauxhall Motors Limited is not liable for price adjustments caused by Government changes in the rate of VAT (currently 20%), Vehicle Excise Duty, DVLA new vehicle first registration fee or by any other applicable legislation or regulations.

#### In the event of an accident...

Vauxhall Accident Management helps keep you mobile following an accident. Benefits include vehicle recovery, Vauxhall-approved repairs and contacting your insurer. For more details, visit vauxhall.co.uk/AccidentManagement

### **Vehicle Excise Duty**

The amount of Vehicle Excise Duty (road fund licence) payable on new commercial vehicles varies depending on gross vehicle weight (GVW) and European standard emissions compliance, as shown below\*.

Up to 3500kg GVW	£275.00
Over 3500kg GVW	£165.00

<sup>\*</sup>Correct at time of publication.

#### **Customer Care Commitment**

For added peace of mind, Vauxhall has an innovative Customer Care Commitment\*\* that offers the following:

- Three-year vehicle warranty consisting of a oneyear/unlimited mileage manufacturer's warranty and a second and third year manufacturer's warranty with a 100,000 miles limitation
- Vauxhall Assistance for 12 months from first registration
- Five years' body panel anti-perforation warranty

#### **Vauxhall Assistance**

Vauxhall Assistance is provided Automatically with every new Vauxhall Commercial Vehicle for 12 months from first registration and covers everything from accidents, mechanical breakdown to flat tyres. With Vauxhall Assistance help is literally just a free<sup>†</sup> phone call away, 24 hours a day, 365 days a year!

<sup>†</sup>Mobile phone users will be charged at their standard tariff.

### **Vauxhall Extended Warranty**

For complete peace of mind Vauxhall offers an extended warranty that can be purchased on an annual basis following the expiry of the original new vehicle warranty. It covers most mechanical

and electrical components. Terms and conditions apply, for further details please contact your local Vauxhall Retailer.

#### **Protecting the environment**

Our products are increasingly winning environmental awards, both through the use of more recycled materials and by becoming cleaner and more efficient. For information on Vauxhall's efforts to achieve an environmentally sustainable future, including information on Design for Recycling, take-back of End-of-Life Vehicles (ELVs), and the recycling of ELVs, see vauxhall.co.uk/recycling

### **Van Business Centres**

Keeping your van on the road. We know how important your van is to you, that's why we're geared up to minimise your downtime.

Our nationwide Van Business Centres provide fast, convenient value for money servicing, repairs and MOTs.

- All work is carried out by Vauxhall trained technicians using only genuine parts
- No appointments are required for diagnosis and we offer a 'while you wait' service

We have all the expertise required and will spare no effort to get you back in business as soon as possible.

#### Vauxhall Service Plan

Vauxhall Retailers offer a great service for owners of all Vauxhall vehicles. Value for money, regular offers and free check-ups, combined with the peace of mind that comes from using Vauxhall-trained technicians and genuine parts, help keep your vehicle in peak condition at all times. Every Vauxhall Retailer supports our customer promise:

#### We are Vauxhall experts

- Fully Vauxhall-trained technicians
- We use Vauxhall approved diagnostic equipment and specialist tools
- Full access to Vauxhall repair databases and technical centres

### We are transparent

 Our invoicing will clearly set out the work at the price agreed with no hidden extras

#### We are never beaten on price

 We will match any written like for like service/ repair quote from a local<sup>††</sup> competitor using genuine repair methods and parts

#### We are convenient

- Flexible booking times to suit you
- 'One-stop shop' for every type of Vauxhall service
- While you wait facility on stocked tyres, batteries and exhausts
- Free courtesy vehicle or local collection with annual services and warranty work

#### We are thorough

- 25 point safety check with any workshop visit
- No obligation advice on essential and nonessential work
- Free check for safety enhancements and upgrades to your vehicle and software
- Free 'Wash and Vac' with every annual service
- Free fitting of wipers and external bulbs with annual services

<sup>††</sup>A radius of five miles/20 minutes from your Vauxhall Retailer.

#### For more product information

For further information on the Vauxhall range or location of your nearest Vauxhall Retailer please call **0345 600 1500**. Alternatively, details can be found on our website at **vauxhall.co.uk** 

<sup>\*\*</sup>Warranty is only on vehicles sourced from Vauxhall Motors Limited. Terms and conditions apply – please see your Vauxhall Retailer for details.

For more information call **0345** 600 1500

Discover the full Vauxhall range at vauxhall.co.uk

Join us online

The invoice price, including delivery to Retailer, factory-fitted options, accessories fitted by the Retailer and number plates, is subject to VAT. Some feature descriptions in this guide may refer to, and some illustrations may show, optional equipment not included in the standard delivery. The information contained in this guide was accurate at the time of publication. We reserve the right to make changes in design and equipment. Please note that Vauxhall Retailers are not the agents of Vauxhall Motors Limited and are not authorised to bind Vauxhall Motors Limited by any specific or implied undertaking or representation. It is advisable to ensure that your motor insurance policy provides adequate cover for additional fitted options and accessories. The colours in this guide are only approximate actual colours. Illustrated optional equipment is available at extra charge. Availability, technical features and equipment provided on our vehicles can vary by model. For precise information on the equipment provided on our vehicles, please contact your local Vauxhall Retailer.



# Price and Specification Guide 7 July 2021 | Model Year 2021B



CONTENTS To find the information you want use the links below to navigate around the guide:

Range Highlights	Exterior Colours	Accessories
Prices and Weights	Wheels and Tyres	Glossary of Terms
Fuel Economy and Emissions	Specifications	Further Information
Features and Options	Dimensions and Capacities	

### MOVANO RANGE HIGHLIGHTS



### **EDITION PANEL VAN**

#### Standard features include:

#### Infotainment:

- AM/FM/DAB digital radio CD/MP3 Player
- Bluetooth® connectivity
- USB audio connection with iPod control
- Two 15-watt speakers
- RDS with Traffic Programme

### Safety/security:

- Driver's airbag
- Height-adjustable outer front seatbelts
- Nearside blind spot/junction mirror (in front passenger sunvisor)
- Wide-angle mirror on driver's side
- Electronic stability programme with traction control
- Side wind assist
- Anti-lock braking system
- Full-height steel bulkhead
- Electronic engine deadlock immobiliser
- Remote control central door deadlocking with selective door locking
- Automatic lighting control with tunnel detection
- Internal lockable cargo doors
- Under-floor spare wheel storage Wind down only when rear doors opened

### Interior convenience/styling:

- Height-adjustable steering wheel
- Adjustable driver's seat with armrest
- Dual front passengers' bench seat
- 12-volt accessory socket
- Overhead storage shelf and 11L lidded glovebox
- Floor-mounted, load-securing eyes

#### **Exterior convenience/styling:**

- Rain-sensitive windscreen wipers
- Electrically operated front windows
- Foldable electrically adjustable/ heated mirrors
- Easy access nearside sliding side-access door
- Unglazed rear doors

#### Mechanical:

- 80-litre fuel tank
- 26-litre AdBlue® tank
- 95Ah maintenance-free battery (105Ah on Tecshift models)
- 185A alternator



### **EDITION DOUBLECAB**

#### **Features over Edition Panel Van:**

- Fixed windows to standard nearside sliding side-access door and opposite body panel
- Dual front passengers' multi-function office bench seat, featuring flat-folding backrest with twin drinks holders, flat work surface, swivelling tray and underseat storage
- Four-individually contoured rear seats
- Inertia-reel lap and diagonal seatbelts
- Padded head restraints
- Full-length tray under rear seat cushion
- Full-height ABS plastic bulkhead with window



### CHASSIS/CREW/ PLATFORM CAB MODELS

Chassis Cab, Crew Cab and Platform Cab models provide the perfect base for one of three factory-built conversions: Tipper, Dropside or Box Van. They also provide an excellent base for a wide variety of specialist body conversions.

### Chassis/Crew Cab:

- Box section chassis rails
- Wide top sections with built-in mounting points
- Rear under-run bar (4500 models only)
- Crew Cab models additionally feature a four passenger rear bench seat with underseat storage

#### **Platform Cab:**

Ideal for those conversions requiring a low floor and walk-through access from the cab.

### MOVANO PANEL VAN PRICES/WEIGHTS

			<b>N</b> 4		Plated we	eights (kg)		District Course		
	Pack Code	Minimum Mass (kg)*	Maximum indicative payload (kg)*	Gross Vehicle Weights (GVW) (kg)	Front axle	Rear axle	Towing weights (kg) Braked	Plated Gross Combination Weights (GCW) (kg)	Price (£) exc. VAT	On-the-road RRP (£) exc. VAT
L1 H1 FWD EDITION PANEL VAN EURO 6D	TEMP									
2800 2.3 (135PS) Turbo D	5D05 QJIB	1880	920	2800	1550	1650	2500	5300	29,285.00	30,198.33
3300 2.3 (135PS) Turbo D	5D05 QJIC	1880	1420	3300	1650	1900	2500	5800	30,535.00	31,448.33
3500 2.3 (135PS) Turbo D	5D05 QJID	1880	1620	3500	1850	2100	2500	6000	31,185.00	32,098.33
L1 H2 FWD EDITION PANEL VAN EURO 6D	TEMP									
2800 2.3 (135PS) Turbo D	5D05 QJIE	1902	898	2800	1550	1650	2500	5300	29,885.00	30,798.33
3300 2.3 (135PS) Turbo D	5D05 QJIF	1902	1398	3300	1650	1900	2500	5800	31,135.00	32,048.33
3500 2.3 (135PS) Turbo D	5D05 QJIG	1902	1598	3500	1850	2100	2500	6000	31,785.00	32,698.33
3500 2.3 (150PS) Turbo D S/S	5D05 Q96G	1902	1598	3500	1850	2100	2500	6000	32,895.00	33,808.33
L1 H2 FWD EDITION PANEL VAN EURO VIC	d									
3500 2.3 (145PS) Turbo D S/S**	5D05 QXIG	1880	1620	3500	1850	2100	2500	6000	32,295.00	33,208.33
L2 H2 FWD EDITION PANEL VAN EURO 6D	TEMP									
3300 2.3 (135PS) Turbo D	5D05 QJIH	1971	1329	3300	1700	1900	2500	5800	32,490.00	33,403.33
3500 2.3 (135PS) Turbo D	5D05 QJIJ	1971	1529	3500	1850	2100	2500	6000	33,140.00	34,053.33
3500 2.3 (135PS) Turbo D**	5D05 QMIJ	1971	1529	3500	1850	2100	2500	6000	33,140.00	34,053.33
3500 2.3 (150PS) Turbo D S/S	5D05 Q96J	1971	1529	3500	1850	2100	2500	6000	34,250.00	35,163.33
3500 2.3 (180PS) Turbo D S/S Tecshift	5D05 QBFJ	1974	1526	3500	1850	2100	2500	6000	36,375.00	37,288.33

#### S/S = Start/Stop.

Please note: On-the-road recommended retail prices (RRP) include number plates and delivery to Retailer of £583.33, 12 months' Vehicle Excise Duty and new vehicle first registration fee of £55.00. Excludes fuel and insurance.

Gross plated weights (including axle weights) quoted on the vehicle plate are to UK plated weight specification and must never be exceeded. Unbraked towing weight 750kg – all models.

\*For definitions please refer to Glossary of Terms. \*\*Special build only (refer to Glossary of Terms), contact your Retailer for details.

## MOVANO PANEL VAN PRICES/WEIGHTS

					Plated we	eights (kg)				
	Pack Code	Minimum Mass (kg)*	Maximum indicative payload (kg)*	Gross Vehicle Weights (GVW) (kg)	Front axle	Rear axle	Towing weights (kg) Braked	Plated Gross Combination Weights (GCW) (kg)	Price (£) exc. VAT	On-the-road RRP (£) exc. VAT
L2 H3 FWD EDITION PANEL VAN EURO 6D	TEMP									
3500 2.3 (135PS) Turbo D	5D05 QJIK	2000	1500	3500	1850	2100	2500	6000	33,840.00	34,753.33
3500 2.3 (150PS) Turbo D S/S	5D05 Q96K	2000	1500	3500	1850	2100	2500	6000	34,950.00	35,863.33
L3 H2 FWD EDITION PANEL VAN EURO 6D	TEMP									
3500 2.3 (135PS) Turbo D	5D05 QJIL	2069	1431	3500	1850	2100	2500	6000	33,840.00	34,753.33
3500 2.3 (135PS) Turbo D**	5D05 QMIL	2069	1431	3500	1850	2100	2500	6000	33,840.00	34,753.33
3500 2.3 (150PS) Turbo D S/S	5D05 Q96L	2069	1431	3500	1850	2100	2500	6000	34,950.00	35,863.33
L3 H3 FWD EDITION PANEL VAN EURO 6D	TEMP									
3500 2.3 (135PS) Turbo D	5D05 QJIQ	2076	1424	3500	1850	2100	2500	6000	34,540.00	35,453.33
3500 2.3 (150PS) Turbo D S/S	5D05 Q96Q	2076	1424	3500	1850	2100	2500	6000	35,650.00	36,563.33
L3 H2 RWD EDITION PANEL VAN EURO VId										
3500 2.3 (130PS) Turbo D	5D05 QWIM	2297	1203	3500	1850	2300	2500	6000	35,140.00	36,053.33
3500 DRW 2.3 (130PS) Turbo D	5D05 QWIN	2352	1148	3500	1850	2800	3000	6500	35,740.00	36,653.33
4500 DRW 2.3 (130PS) Turbo D Tacho	5D05 QWIP	2352	2148	4500	1850	3200	3000	7500	37,395.00	38,198.33
L3 H3 RWD EDITION PANEL VAN EURO VId										
3500 2.3 (130PS) Turbo D	5D05 QWIR	2315	1185	3500	1850	2300	2500	6000	35,840.00	36,753.33
3500 DRW 2.3 (130PS) Turbo D	5D05 QWIS	2375	1125	3500	1850	2800	3000	6500	36,440.00	37,353.33

Please note: On-the-road recommended retail prices (RRP) include number plates and delivery to Retailer of £583.33, 12 months' Vehicle Excise Duty and new vehicle first registration fee of £55.00. Excludes fuel and insurance. Gross plated weights (including axle weights) quoted on the vehicle plate are to UK plated weight specification and must never be exceeded. Unbraked towing weight 750kg – all models.

S/S = Start/Stop. DRW = Dual Rear Wheels.

<sup>\*</sup>For definitions please refer to Glossary of Terms. \*\*Special build only (refer to Glossary of Terms), contact your Retailer for details.

### MOVANO PANEL VAN PRICES/WEIGHTS

					Plated we	eights (kg)				
	Pack Code	Minimum Mass (kg)*	Maximum indicative payload (kg)*	Gross Vehicle Weights (GVW) (kg)	Front axle	Rear axle	Towing weights (kg) Braked	Plated Gross Combination Weights (GCW) (kg)	Price (£) exc. VAT	On-the-road RRP (£) exc. VAT
L4 H2 RWD EDITION PANEL VAN EURO VId										
3500 2.3 (130PS) Turbo D	5D05 QWIY	2296	1204	3500	1850	2300	2500	6000	36,040.00	36,953.33
3500 DRW 2.3 (130PS) Turbo D	5D05 QWIU	2392	1108	3500	1850	2800	3000	6500	36,640.00	37,553.33
4500 DRW 2.3 (165PS) Turbo D S/S Tacho	5D05 QYIV	2392	2108	4500	1850	3200	3000	7500	40,655.00	41,458.33
L4 H3 RWD EDITION PANEL VAN EURO VId										
3500 2.3 (130PS) Turbo D	5D05 QWIZ	2343	1157	3500	1850	2300	2500	6000	36,740.00	37,653.33
3500 2.3 (145PS) Turbo D S/S	5D05 QXIZ	2343	1157	3500	1850	2300	2500	6000	37,850.00	38,763.33
3500 DRW 2.3 (130PS) Turbo D	5D05 QWIW	2463	1037	3500	1850	2800	3000	6500	37,340.00	38,253.33
4500 DRW 2.3 (165PS) Turbo D S/S Tacho	5D05 QYIX	2463	2037	4500	1850	3200	3000	7500	41,355.00	42,158.33

### MOVANO DOUBLECAB PRICES/WEIGHTS

		Plated weights (kg)										
	Pack Code	Minimum Mass (kg)*	Maximum indicative payload (kg)*	Gross Vehicle Weights (GVW) (kg)	Front axle	Rear axle	Towing weights (kg) Braked	Plated Gross Combination Weights (GCW) (kg)	Price (£) exc. VAT	On-the-road RRP (£) exc. VAT		
L2 H2 FWD EDITION DOUBLECAB EURO 6	D TEMP											
3500 2.3 (135PS) Turbo D	5DC5 QJIJ	2167	1333	3500	1850	2100	2500	6000	34,790.00	35,703.33		
L3 H2 FWD EDITION DOUBLECAB EURO 6	D TEMP											
3500 2.3 (135PS) Turbo D	5DC5 QJIL	2262	1238	3500	1850	2100	2500	6000	35,490.00	36,403.33		

### MOVANO CHASSIS CAB PRICES/WEIGHTS

					Plated we	eights (kg)				
	Pack Code	Minimum Mass (kg)*	Maximum indicative payload (kg)*	Gross Vehicle Weights (GVW) (kg)	Front axle	Rear axle	Towing weights (kg) Braked	Plated Gross Combination Weights (GCW) (kg)	Price (£) exc. VAT	On-the-road RRF (£) exc. VAT
L2 H1 FWD CHASSIS CAB EURO 6D TEMP										
3500 2.3 (135PS) Turbo D	5D03 QMIE	1765	1735	3500	1850	2100	2500	6000	31,440.00	32,353.33
L3 H1 FWD CHASSIS CAB EURO 6D TEMP										
3500 2.3 (135PS) Turbo D	5D03 QMIL	1786	1714	3500	1850	2100	2500	6000	31,940.00	32,853.33
3500 2.3 (150PS) Turbo D S/S	5D03 QZIL	1786	1714	3500	1850	2100	2500	6000	33,050.00	33,963.33
L2 H1 RWD CHASSIS CAB EURO 6D TEMP										
3500 2.3 (130PS) Turbo D	5D03 QWIF	1878	1622	3500	1850	2300	2500	6000	32,740.00	33,653.33
3500 DRW 2.3 (130PS) Turbo D	5D03 QWIG	2058	1442	3500	1850	2800	3500	7000	33,355.00	34,268.33
4500 DRW 2.3 (165PS) Turbo D S/S Tacho	5D03 QYIH	2058	2442	4500	1850	3200	3000	7500	37,370.00	38,173.33
L3 H1 RWD CHASSIS CAB EURO VId										
3500 2.3 (130PS) Turbo D	5D03 QWIM	1928	1572	3500	1850	2300	2500	6000	33,240.00	34,153.33
3500 2.3 (145PS) Turbo D S/S	5D03 QXIM	1928	1572	3500	1850	2300	2500	6000	34,350.00	35,263.33
3500 DRW 2.3 (130PS) Turbo D	5D03 QWIN	2069	1431	3500	1850	2800	3500	7000	33,840.00	34,753.33
4500 DRW 2.3 (165PS) Turbo D S/S Tacho	5D03 QYIP	2069	2431	4500	1850	3200	3000	7500	37,855.00	38,658.33
L4 H1 RWD CHASSIS CAB EURO VId										
3500 DRW 2.3 (130PS) Turbo D	5D03 QWIU	2074	1426	3500	1850	2800	3500	7000	34,540.00	35,453.33
3500 DRW 2.3 (145PS) Turbo D S/S	5D03 QXIU	2074	1426	3500	1850	2800	3500	7000	35,650.00	36,563.33
4500 DRW 2.3 (165PS) Turbo D S/S Tacho	5D03 QYIV	2074	2426	4500	1850	3200	3000	7500	38,555.00	39,358.33

S/S = Start/Stop. DRW = Dual Rear Wheels.

Please note: On-the-road recommended retail prices (RRP) include number plates and delivery to Retailer of £583.33, 12 months' Vehicle Excise Duty and new vehicle first registration fee of £55.00. Excludes fuel and insurance.

All conversions must follow 'Vauxhall Converter Requirements' including recommended dimensional data, detailed within Part 1, available at: www.converters-and-groupe-psa.com. The weight of any fitted conversion body will have to be deducted from these figures to establish actual payload and is subject to correct weight distribution. Variations from the recommended dimensions or weights may affect the vehicle's overall centre of gravity and stability. From 29 April 2013 conversion of N1 vehicles was affected by changes to type approval – for further information refer to the VCA website (N2 vehicles were affected from 29 October 2014). For further information please contact conversions@vauxhall.co.uk

Gross plated weights (including axle weights) quoted on the vehicle plate are to UK plated weight specification and must never be exceeded. Unbraked towing weight 750kg - all models.

### MOVANO CREW CAB PRICES/WEIGHTS

					Plated we	eights (kg)				
	Pack Code	Minimum Mass (kg)*	Maximum indicative payload (kg)*	Gross Vehicle Weights (GVW) (kg)	Front axle	Rear axle	Towing weights (kg) Braked	Plated Gross Combination Weights (GCW) (kg)	Price (£) exc. VAT	On-the-road RRP (£) exc. VAT
L2 H1 FWD CREW CAB EURO 6D TEMP	·									
3500 2.3 (135PS) Turbo D	5D43 QMIE	1949	1551	3500	1850	2100	2500	6000	32,340.00	33,253.33
L3 H1 FWD CREW CAB EURO 6D TEMP										
3500 2.3 (135PS) Turbo D	5D43 QMIL	1958	1542	3500	1850	2100	2500	6000	32,840.00	33,753.33
L3 H1 RWD CREW CAB EURO VId	·									
3500 2.3 (130PS) Turbo D	5D43 QWIM	2099	1401	3500	1850	2300	2500	6000	34,140.00	35,053.33
3500 DRW 2.3 (130PS) Turbo D	5D43 QWIN	2224	1276	3500	1850	2800	3500	7000	34,740.00	35,653.33
L4 H1 RWD CREW CAB EURO VId	·									
3500 2.3 (130PS) Turbo D	5D43 QWIU	2273	1227	3500	1850	2800	3500	7000	35,440.00	36,353.33

DRW = Dual Rear Wheels.

Please note: On-the-road recommended retail prices (RRP) include number plates and delivery to Retailer of £583.33, 12 months' Vehicle Excise Duty and new vehicle first registration fee of £55.00. Excludes fuel and insurance.

All conversions must follow 'Vauxhall Convertor Requirements' including recommended dimensional data, detailed within Part 1, available at: www.converters-and-groupe-psa.com. The weight of any fitted conversion body will have to be deducted from these figures to establish actual payload and is subject to correct weight distribution. Variations from the recommended dimensions or weights may affect the vehicle's overall centre of gravity and stability. From 29 April 2013 conversion of N1 vehicles was affected by changes to type approval – for further information refer to the VCA website (N2 vehicles were affected from 29 October 2014). For further information please contact conversions@vauxhall.co.uk

Gross plated weights (including axle weights) quoted on the vehicle plate are to UK plated weight specification and must never be exceeded. Unbraked towing weight 750kg - all models.

### MOVANO PLATFORM CAB PRICES/WEIGHTS

		Plated weights (kg)											
	Pack Code	Minimum Mass (kg)*	Maximum indicative payload (kg)*	Gross Vehicle Weights (GVW) (kg)	Front axle	Rear axle	Towing weights (kg) Braked	Plated Gross Combination Weights (GCW) (kg)	Price (£) exc. VAT	On-the-road RRP (£) exc. VAT			
L3 H1 FWD PLATFORM CAB EURO 6D TEMP													
3500 2.3 (135PS) Turbo D	5D32 QMIL	1679	1821	3500	1850	2100	2500	6000	31,940.00	32,853.33			
3500 2.3 (150PS) Turbo D S/S	5D32 QZIL	1679	1821	3500	1850	2100	2500	6000	33,050.00	33,963.33			
L3 H2 FWD PLATFORM CAB EURO 6D TEMP													
3500 2.3 (150PS) Turbo D S/S	5D32 QZIP	1698	1802	3500	1850	2100	2500	6000	33,650.00	34,563.33			

S/S = Start/Stop.

Please note: On-the-road recommended retail prices (RRP) include number plates and delivery to Retailer of £583.33, 12 months' Vehicle Excise Duty and new vehicle first registration fee of £55.00. Excludes fuel and insurance.

All conversions must follow 'Vauxhall Convertor Requirements' including recommended dimensional data, detailed within Part 1, available at: www.converters-and-groupe-psa.com. The weight of any fitted conversion body will have to be deducted from these figures to establish actual payload and is subject to correct weight distribution. Variations from the recommended dimensions or weights may affect the vehicle's overall centre of gravity and stability. From 29 April 2013 conversion of N1 vehicles was affected by changes to type approval – for further information refer to the VCA website (N2 vehicles were affected from 29 October 2014). For further information please contact conversions@vauxhall.co.uk

Gross plated weights (including axle weights) quoted on the vehicle plate are to UK plated weight specification and must never be exceeded. Unbraked towing weight 750kg - all models.

### MOVANO TIPPER PRICES/WEIGHTS

					Plated we	eights (kg)				
	Pack Code	Minimum Mass (kg)*	Maximum indicative payload (kg)*	Gross Vehicle Weights (GVW) (kg)	Front axle	Rear axle	Towing weights (kg) Braked	Plated Gross Combination Weights (GCW) (kg)	Price (£) exc. VAT	On-the-road RRP (£) exc. VAT
L2 H1 FWD CHASSIS CAB TIPPER EURO 6D	TEMP									
3500 2.3 (135PS) Turbo D	5DT1 QMIE	2262	1238	3500	1850	2100	2500	6000	38,340.00	39,253.33
L2 H1 RWD CHASSIS CAB TIPPER EURO VI	d									
3500 DRW 2.3 (130PS) Turbo D	5DT1 QWIG	2544	956	3500	1850	2800	3500	7000	40,255.00	41,168.33
3500 DRW 2.3 (145PS) Turbo D S/S	5DT1 QXIG	2544	956	3500	1850	2800	3500	7000	41,365.00	42,278.33
L3 H1 RWD CHASSIS CAB TIPPER EURO VI	d									
3500 DRW 2.3 (130PS) Turbo D	5DT1 QWIN	2658	842	3500	1850	2800	3500	7000	40,740.00	41,653.33
L3 H1 FWD CREW CAB TIPPER EURO VId (6	5-seater)									
3500 2.3 (145PS) Turbo D S/S	5DTC QXIL	2446	1054	3500	1850	2100	2500	6000	40,850.00	41,763.33

Please note: On-the-road recommended retail prices (RRP) include number plates and delivery to Retailer of £583.33, 12 months' Vehicle Excise Duty and new vehicle first registration fee of £55.00. Excludes fuel and insurance. Gross plated weights (including axle weights) quoted on the vehicle plate are to UK plated weight specification and must never be exceeded. Unbraked towing weight 750kg – all models.

\*For definitions please refer to Glossary of Terms.

### MOVANO DROPSIDE PRICES/WEIGHTS

					Plated we	eights (kg)				
	Pack Code	Minimum Mass (kg)*	Maximum indicative payload (kg)*	Gross Vehicle Weights (GVW) (kg)	Front axle	Rear axle	Towing weights (kg) Braked	Plated Gross Combination Weights (GCW) (kg)	Price (£) exc. VAT	On-the-road RRP (£) exc. <b>VA</b> T
L2 H1 FWD CHASSIS CAB DROPSIDE EUR	O 6D TEMP									
3500 2.3 (135PS) Turbo D	5DD1 QMIE	2077	1423	3500	1850	2100	2500	6000	33,390.00	34,303.33
L3 H1 FWD CHASSIS CAB DROPSIDE EUR	O 6D TEMP									
3500 2.3 (135PS) Turbo D	5DD1 QMIL	2151	1349	3500	1850	2100	2500	6000	34,390.00	35,303.33
L2 H1 RWD CHASSIS CAB DROPSIDE EUR	O VId									
3500 2.3 (130PS) Turbo D	5DD1 QWIF	2288	1212	3500	1850	2300	2500	6000	34,690.00	35,603.33
3500 DRW 2.3 (130PS) Turbo D	5DD1 QWIG	2391	1109	3500	1850	2800	3500	7000	35,305.00	36,218.33
L3 H1 RWD CHASSIS CAB DROPSIDE EUR	O VId									
3500 DRW 2.3 (145PS) Turbo D S/S	5DD1 QXIN	2442	1058	3500	1850	2800	3500	7000	37,400.00	38,313.33
L4 H1 RWD CHASSIS CAB DROPSIDE EUR	O VId									
3500 DRW 2.3 (145PS) Turbo D S/S	5DD1 QXIU	2483	1017	3500	1850	2800	3500	7000	38,100.00	39,013.33
L3 H1 FWD CREW CAB DROPSIDE EURO 6	5D TEMP									
3500 2.3 (135PS) Turbo D	5DDC QMIL	2271	1229	3500	1850	2100	2500	6000	34,790.00	35,703.33
L4 H1 RWD CREW CAB DROPSIDE EURO V	∕ld									
3500 2.3 (130PS) Turbo D	5DDC QWIV	2623	877	3500	1850	2800	3500	7000	37,890.00	38,803.33

Please note: On-the-road recommended retail prices (RRP) include number plates and delivery to Retailer of £583.33, 12 months' Vehicle Excise Duty and new vehicle first registration fee of £55.00. Excludes fuel and insurance. Gross plated weights (including axle weights) quoted on the vehicle plate are to UK plated weight specification and must never be exceeded. Unbraked towing weight 750kg – all models.

S/S = Start/Stop. DRW = Dual Rear Wheels.

### MOVANO BOX VAN PRICES/WEIGHTS

		Plated weights (kg)											
	Pack Code	Minimum Mass (kg)*	Maximum indicative payload (kg)*	Gross Vehicle Weights (GVW) (kg)	Front axle	Rear axle	Towing weights (kg) Braked	Plated Gross Combination Weights (GCW) (kg)	Price (£) exc. VAT	On-the-road RRP (£) exc. VAT			
L3 H1 FWD CHASSIS CAB BOX VAN 20 cu.m EU	RO VId		,										
3500 2.3 (145PS) Turbo D S/S	5DB1 QXIL	2367	1133	3500	1850	2100	2500	6000	38,730.00	39,643.33			

	NEDC mpg		WLTP Fuel econom	y mpg (litres/100km)##		
	(litres/100km)#		Combined	Cambinad	CO <sub>2</sub> (	g/km)##
	Combined	CO <sub>2</sub> (g/km)#	Combined Low	Combined High	High	Low
L1 H1 FWD EDITION PANEL VAN EURO 6D TEMP	•		•			
2800 2.3 (135PS) Turbo D	41.6 (6.8)	181	30.4 (9.3)	32.1 (8.8)	243	231
3300 2.3 (135PS) Turbo D	41.6 (6.8)	180	30.1 (9.4)	31.4 (9.0)	248	236
3500 2.3 (135PS) Turbo D	41.6 (6.8)	180	29.7 (9.5)	31.0 (9.1)	250	238
3500 2.3 (150PS) Turbo D S/S	47.0 (6.0)	158	27.4 (10.3)	30.7 (9.2)	270	241
L1 H2 FWD EDITION PANEL VAN EURO 6D TEMP	•					
2800 2.3 (135PS) Turbo D	39.2 (7.2)	191	29.7 (9.5)	30.1 (9.1)	250	238
3300 2.3 (135PS) Turbo D	39.2 (7.2)	190	29.1 (9.7)	30.7 (9.2)	263	25
3500 2.3 (135PS) Turbo D	39.2 (7.2)	190	28.8 (9.8)	30.4 (9.3)	265	253
3500 2.3 (150PS) Turbo D S/S	46.3 (6.1)	161	29.4 (9.6)	30.7 (9.2)	270	247
L2 H2 FWD EDITION PANEL VAN EURO 6D TEMP						
3300 2.3 (135PS) Turbo D	39.2 (7.2)	191	29.1 (9.7)	30.4 (9.3)	256	244
3500 2.3 (135PS) Turbo D	39.2 (7.2)	191	28.8 (9.8)	30.4 (9.3)	258	246
3500 2.3 (150PS) Turbo D S/S	46.3 (6.1)	162	29.1 (9.7)	30.7 (9.2)	254	243
3500 2.3 (180PS) Turbo D S/S Tecshift	38.2 (7.4)	194	28.2 (10.0)	29.7 (9.5)	262	250
L2 H3 FWD EDITION PANEL VAN EURO 6D TEMP			•			
3500 2.3 (135PS) Turbo D	37.7 (7.5)	198	28.0 (10.1)	29.4 (9.6)	264	253
3500 2.3 (150PS) Turbo D S/S	45.6 (6.2)	164	28.5 (9.9)	29.7 (9.5)	261	249
3500 2.3 (180PS) Turbo D S/S Tecshift	37.6 (7.5)	198	26.9 (10.5)	28.5 (9.9)	275	259

#### S/S = Start/Stop.

For fuel economy and CO<sub>2</sub> two sets of data are provided. All engines are validated to emissions standard Euro 6D Temp (6.2) which uses the newer WLTP cycle. This cycle is intended to be a closer representation to economy achieved in the real world and is included for this transparency. NEDC figures are not from the older cycle but in fact are a derived back-correlation calculation from the WLTP test data. Some systems and protocols such as the 2020 CO<sub>2</sub> target will use this figure, and hence it is included for this, and also to enable comparison to outgoing models.

<sup>##</sup>Fuel consumption and CO<sub>2</sub> emission data are determined according to the WLTP test cycle. Full data relating to WLTP test cycles can be found at: www.vauxhall.co.uk/wltp

	NEDC mpg		WLTP Fuel econom	y mpg (litres/100km)##		
	(litres/100km)#		Combined	Combined	CO <sub>2</sub> (9	g/km)##
	Combined	CO <sub>2</sub> (g/km)#	Combined Low	High	High	Low
L3 H2 FWD EDITION PANEL VAN EURO 6D TEMP	•					
3500 2.3 (135PS) Turbo D	38.2 (7.4)	196	28.5 (9.9)	30.1 (9.4)	260	248
3500 2.3 (150PS) Turbo D S/S	45.6 (6.2)	163	28.8 (9.3)	30.4 (9.8)	256	245
L3 H3 FWD EDITION PANEL VAN EURO 6D TEMP	<u> </u>					
3500 2.3 (135PS) Turbo D	36.7 (7.7)	203	28.0 (10.1)	29.1 (9.7)	265	255
3500 2.3 (150PS) Turbo D S/S	44.8 (6.3)	165	28.2 (10.0)	29.4 (9.6)	263	252
L3 H2 RWD EDITION PANEL VAN EURO VId	<u> </u>					
3500 2.3 (130PS) Turbo D	32.9 (8.6)	224	21.1 (13.4)	21.1 (13.4)	350	350
3500 DRW 2.3 (130PS) Turbo D	32.9 (8.6)	224	21.1 (13.4)	21.1 (13.4)	350	350
4500 DRW 2.3 (130PS) Turbo D	32.9 (8.6)	224	21.1 (13.4)	21.1 (13.4)	350	350
L3 H3 RWD EDITION PANEL VAN EURO VId	<u> </u>					
3500 2.3 (130PS) Turbo D	32.9 (8.6)	224	21.1 (13.4)	21.1 (13.4)	350	350
3500 DRW 2.3 (130PS) Turbo D	32.9 (8.6)	224	21.1 (13.4)	21.1 (13.4)	350	350
L4 H2 RWD EDITION PANEL VAN EURO VId	·					
3500 2.3 (130PS) Turbo D	32.9 (8.6)	224	21.1 (13.4)	21.1 (13.4)	350	350
3500 DRW 2.3 (130PS) Turbo D	32.9 (8.6)	224	21.1 (13.4)	21.1 (13.4)	350	350
4500 DRW 2.3 (165PS) Turbo D S/S	34.9 (8.1)	211	20.3 (13.9)	20.3 (13.9)	365	365

S/S = Start/Stop. DRW = Dual Rear Wheels.

For fuel economy and CO<sub>2</sub> two sets of data are provided. All engines are validated to emissions standard Euro 6D Temp (6.2) which uses the newer WLTP cycle. This cycle is intended to be a closer representation to economy achieved in the real world and is included for this transparency. NEDC figures are not from the older cycle but in fact are a derived back-correlation calculation from the WLTP test data. Some systems and protocols such as the 2020 CO<sub>2</sub> target will use this figure, and hence it is included for this, and also to enable comparison to outgoing models.

<sup>##</sup>Fuel consumption and CO<sub>2</sub> emission data are determined according to the WLTP test cycle. Full data relating to WLTP test cycles can be found at: www.vauxhall.co.uk/wltp

	NEDC mpg		WLTP Fuel economy	y mpg (litres/100km)##		
	(litres/100km)#		Compleined		CO <sub>2</sub> (	g/km)##
	Combined	CO₂ (g/km)#	Combined Low	Combined High	High	Low
L4 H3 RWD EDITION PANEL VAN EURO VId	•		•			
3500 2.3 (130PS) Turbo D	32.9 (8.6)	224	21.1 (13.4)	21.1 (13.4)	350	350
3500 2.3 (145PS) Turbo D S/S	38.7 (7.3)	191	20.3 (13.9)	20.3 (13.9)	365	365
3500 DRW 2.3 (130PS) Turbo D	32.9 (8.6)	224	21.1 (13.4)	21.1 (13.4)	350	350
4500 DRW 2.3 (165PS) Turbo D S/S	34.9 (8.1)	211	20.3 (13.9)	20.3 (13.9)	365	365
L2 H2 FWD EDITION DOUBLECAB EURO 6D TEMP						
3500 2.3 (135PS) Turbo D	36.7 (7.7)	202	28.8 (9.8)	29.7 (9.5)	259	251
L3 H2 FWD EDITION DOUBLECAB EURO 6D TEMP						,
3500 2.3 (135PS) Turbo D	36.7 (7.7)	204	28.5 (9.9)	29.4 (9.6)	259	253
L2 H1 FWD CHASSIS CAB EURO 6D TEMP						
3500 2.3 (135PS) Turbo D	39.2 (7.2)	191	22.8 (12.4)	22.8 (12.4)	327	327
L3 H1 FWD CHASSIS CAB EURO 6D TEMP						
3500 2.3 (135PS) Turbo D	39.2 (7.2)	191	22.8 (12.4)	22.8 (12.4)	327	327
3500 2.3 (150PS) Turbo D S/S	42.8 (6.6)	175	23.0 (12.3)	22.9 (12.3)	323	323
L2 H1 RWD CHASSIS CAB EURO 6D TEMP						
3500 2.3 (130PS) Turbo D	39.2 (7.2)	224	21.1 (13.4)	21.1 (13.4)	350	350
3500 DRW 2.3 (130PS) Turbo D	39.2 (7.2)	224	21.1 (13.4)	21.1 (13.4)	350	35C
4500 DRW 2.3 (165PS) Turbo D S/S	34.9 (8.1)	211	20.3 (13.9)	20.3 (13.9)	365	365

S/S = Start/Stop. DRW = Dual Rear Wheels.

For fuel economy and CO<sub>2</sub> two sets of data are provided. All engines are validated to emissions standard Euro 6D Temp (6.2) which uses the newer WLTP cycle. This cycle is intended to be a closer representation to economy achieved in the real world and is included for this transparency. NEDC figures are not from the older cycle but in fact are a derived back-correlation calculation from the WLTP test data. Some systems and protocols such as the 2020 CO<sub>2</sub> target will use this figure, and hence it is included for this, and also to enable comparison to outgoing models.

<sup>##</sup>Fuel consumption and CO<sub>2</sub> emission data are determined according to the WLTP test cycle. Full data relating to WLTP test cycles can be found at: www.vauxhall.co.uk/wltp

	NEDC mpg		WLTP Fuel economy	y mpg (litres/100km)##		
	(litres/100km)#		Combined	Combined	CO <sub>2</sub> (	g/km)##
	Combined	CO₂ (g/km)#	Combined Low	High	High	Low
L3 H1 RWD CHASSIS CAB EURO VId	•		•			
3500 2.3 (130PS) Turbo D	32.9 (8.6)	224	21.1 (13.4)	21.1 (13.4)	350	350
3500 2.3 (145PS) Turbo D S/S	38.7 (7.3)	191	20.8 (13.6)	20.8 (13.6)	256	256
3500 DRW 2.3 (130PS) Turbo D	32.9 (8.6)	224	21.1 (13.4)	21.1 (13.4)	350	350
4500 DRW 2.3 (165PS) Turbo D S/S	34.9 (8.1)	211	20.3 (13.9)	20.3 (13.9)	365	365
L4 H1 RWD CHASSIS CAB EURO VId						
3500 DRW 2.3 (130PS) Turbo D	32.9 (8.6)	224	21.1 (13.4)	21.1 (13.4)	350	350
3500 DRW 2.3 (145PS) Turbo D S/S	38.7 (7.3)	191	20.8 (13.6)	20.8 (13.6)	256	256
4500 DRW 2.3 (165PS) Turbo D S/S	34.9 (8.1)	211	20.3 (13.9)	20.3 (13.9)	365	365
L2 H1 FWD CREW CAB EURO 6D TEMP						
3500 2.3 (135PS) Turbo D	39.2 (7.2)	191	22.8 (12.4)	22.8 (12.4)	327	327
L3 H1 FWD CREW CAB EURO 6D TEMP						
3500 2.3 (135PS) Turbo D	39.2 (7.2)	191	22.8 (12.4)	22.8 (12.4)	327	327
L3 H1 RWD CREW CAB EURO VId						
3500 2.3 (130PS) Turbo D	39.2 (7.2)	224	21.1 (13.4)	21.1 (13.4)	350	350
3500 DRW 2.3 (130PS) Turbo D	39.2 (7.2)	224	21.1 (13.4)	21.1 (13.4)	350	35C
L4 H1 RWD CREW CAB EURO VId						
3500 DRW 2.3 (130PS) Turbo D	39.2 (7.2)	224	21.1 (13.4)	21.1 (13.4)	350	350

S/S = Start/Stop. DRW = Dual Rear Wheels.

For fuel economy and CO<sub>2</sub> two sets of data are provided. All engines are validated to emissions standard Euro 6D Temp (6.2) which uses the newer WLTP cycle. This cycle is intended to be a closer representation to economy achieved in the real world and is included for this transparency. NEDC figures are not from the older cycle but in fact are a derived back-correlation calculation from the WLTP test data. Some systems and protocols such as the 2020 CO<sub>2</sub> target will use this figure, and hence it is included for this, and also to enable comparison to outgoing models.

<sup>##</sup>Fuel consumption and CO<sub>2</sub> emission data are determined according to the WLTP test cycle. Full data relating to WLTP test cycles can be found at: www.vauxhall.co.uk/wltp

	NEDC mpg		WLTP Fuel econom	y mpg (litres/100km)##		
	(litres/100km)#				CO <sub>2</sub> (	g/km)##
	Combined	CO₂ (g/km)#	Combined Low	Combined High	High	Low
L3 H1 FWD PLATFORM CAB EURO 6D TEMP						
3500 2.3 (135PS) Turbo D	39.2 (7.2)	191	22.8 (12.4)	22.8 (12.4)	327	327
3500 2.3 (150PS) Turbo D S/S	42.8 (6.6)	175	23.0 (12.3)	23.0 (12.3)	323	323
L3 H2 FWD PLATFORM CAB EURO 6D TEMP						
3500 2.3 (150PS) Turbo D S/S	42.8 (6.6)	175	23.0 (12.3)	23.0 (12.3)	323	323
L2 H1 FWD CHASSIS CAB TIPPER EURO 6D TEMP						
3500 2.3 (135PS) Turbo D	39.2 (7.2)	191	22.8 (12.4)	22.8 (12.4)	327	327
L2 H1 RWD CHASSIS CAB TIPPER EURO VId						
3500 DRW 2.3 (130PS) Turbo D	32.9 (8.6)	224	_	_	-	_
3500 DRW 2.3 (145PS) Turbo D S/S	38.7 (7.3)	191	_	_	-	_
L3 H1 RWD CHASSIS CAB TIPPER EURO VId						
3500 DRW 2.3 (130PS) Turbo D	32.9 (8.6)	224	_	_	_	_
L3 H1 FWD CREW CAB TIPPER EURO 6D TEMP (6-seater)						
3500 2.3 (150PS) Turbo D S/S	38.7 (7.3)	191	_	_	-	_
L2 H1 FWD CHASSIS CAB DROPSIDE EURO 6D TEMP						
3500 2.3 (135PS) Turbo D	39.2 (7.2)	191	22.8 (12.4)	22.8 (12.4)	327	327
L3 H1 FWD CHASSIS CAB DROPSIDE EURO 6D TEMP						
3500 2.3 (135PS) Turbo D	39.2 (7.2)	191	22.8 (12.4)	22.8 (12.4)	327	327
			-			

S/S = Start/Stop. DRW = Dual Rear Wheels.

For fuel economy and CO<sub>2</sub> two sets of data are provided. All engines are validated to emissions standard Euro 6D Temp (6.2) which uses the newer WLTP cycle. This cycle is intended to be a closer representation to economy achieved in the real world and is included for this transparency. NEDC figures are not from the older cycle but in fact are a derived back-correlation calculation from the WLTP test data. Some systems and protocols such as the 2020 CO<sub>2</sub> target will use this figure, and hence it is included for this, and also to enable comparison to outgoing models.

<sup>##</sup>Fuel consumption and CO<sub>2</sub> emission data are determined according to the WLTP test cycle. Full data relating to WLTP test cycles can be found at: www.vauxhall.co.uk/wltp

	NEDC mpg		WLTP Fuel econom	y mpg (litres/100km)##		
	(litres/100km)#		Combined	Combined	CO <sub>2</sub> (	g/km)##
	Combined	CO <sub>2</sub> (g/km)#	Low	High	High	Low
L2 H1 RWD CHASSIS CAB DROPSIDE EURO VId						
3500 2.3 (130PS) Turbo D	32.9 (8.6)	224	21.1 (13.4)	21.1 (13.4)	350	350
3500 DRW 2.3 (130PS) Turbo D	32.9 (8.6)	224	21.1 (13.4)	21.1 (13.4)	350	350
L3 H1 RWD CHASSIS CAB DROPSIDE EURO VId						
3500 DRW 2.3 (145PS) Turbo D S/S	38.7 (7.3)	191	20.8 (13.6)	20.8 (13.6)	256	256
L4 H1 RWD CHASSIS CAB DROPSIDE EURO VId						
3500 DRW 2.3 (145PS) Turbo D S/S	38.7 (7.3)	191	20.8 (13.6)	20.8 (13.6)	256	256
L3 H1 FWD CREW CAB DROPSIDE EURO 6D TEMP						
3500 2.3 (135PS) Turbo D	39.2 (7.2)	191	22.8 (12.4)	22.8 (12.4)	327	327
L4 H1 RWD CREW CAB DROPSIDE EURO VId	<u> </u>					
3500 2.3 (130PS) Turbo D	tba	tba	_	_	_	_
L3 H1 FWD CHASSIS CAB BOX VAN 20 cu.m EURO VId			·			
3500 DRW 2.3 (145PS) Turbo D	38.7 (7.3)	191	22.1 (12.8)	22.1 (12.8)	336	336
			*			

S/S = Start/Stop. DRW = Dual Rear Wheels.

For fuel economy and CO<sub>2</sub> two sets of data are provided. All engines are validated to emissions standard Euro 6D Temp (6.2) which uses the newer WLTP cycle. This cycle is intended to be a closer representation to economy achieved in the real world and is included for this transparency. NEDC figures are not from the older cycle but in fact are a derived back-correlation calculation from the WLTP test data. Some systems and protocols such as the 2020 CO<sub>2</sub> target will use this figure, and hence it is included for this, and also to enable comparison to outgoing models.

<sup>##</sup>Fuel consumption and CO<sub>2</sub> emission data are determined according to the WLTP test cycle. Full data relating to WLTP test cycles can be found at: www.vauxhall.co.uk/wltp

SAFETY	Option code	Edition	Price (£) exc. VAT	Price (£) inc. VAT
Driver/passenger airbags				
• Driver's airbag				
• Front passengers' airbag with deactivation switch – Not available with Convenience Pack option.	AK5	0	260.00	312.00
Stability				
• Electronic Stability Programme-plus (ESP-plus) with traction control and side wind assist – Works in conjunction with the vehicle's electronic braking and engine systems to keep the vehicle stable in many different situations. ESP monitors a variety of inputs to determine when the vehicle starts to lose traction, it can then immediately respond by varying the brake pressure between up to three wheels and adjust the engine output to help correct the loss of traction and improve stability.		•		
Braking				
<ul> <li>Four-channel Anti-lock Braking System (ABS) - Prevents the vehicle's wheels from locking up under heavy braking by momentarily reducing brake pressure at the appropriate wheel, ensuring that you can maintain control of the steering.</li> <li>Emergency brake assist - When emergency braking is detected the vehicle Automatically applies the maximum possible braking assistance.</li> <li>Electronic brakeforce distribution - Automatically apportions the optimum braking force to each wheel.</li> <li>Hill start assist - Briefly maintains rear brake pressure to stop the vehicle rolling back on an incline.</li> </ul>		•		
Advanced emergency brake assist  - Standard on RWD DRW 4500 models.		•		
Advanced Safety Assist Pack	XiFJ	0	550.00	660.00
• High beam headlight assist • Lane departure warning • Side blind spot alert				
Bulkhead	4.1/6		125.00	100.00
• Full-height steel bulkhead without window – Standard on Panel Van/optional on Platform Cab models.	AX6	0	135.00	162.00
• Full-height ABS plastic bulkhead with window – Doublecab only.		•		
• Full-height steel bulkhead with window – Standard on Chassis/Crew Cab models. Optional on Panel Van/Platform Cab models.	AX9	0	50.00	60.00

SECURITY	Option code	Edition	Price (£) exc. VAT	Price (£) inc. VAT
Standard security features • Electronic engine deadlock immobiliser • Steering column lock • Secure fuel filler flap		•		
<ul> <li>Internal lockable rear and sliding side-access doors</li> <li>Under-floor spare wheel storage</li> <li>Wind down only when rear doors opened. Standard on Panel Van/Doublecab.</li> </ul>		•		
Remote control door locking (features depending on body type)  • Selective door locking • Two keys with integral remote • Door deadlocks		•		
• Third key with integral remote	K69	0	60.00	72.00
Security alarm system • Engine compartment protection • Ultrasonic detectors in load area • Siren • Thatcham Category 1 approved (TCL1–101/1103) – Not available on Platform Cab models.	UA6	0	370.00	444.00

HEATING AND VENTILATION	Option code	Edition	Price (£) exc. VAT	Price (£) inc. VAT
Cab heating • Four-speed fan • Illuminated controls • Four adjustable facia vents • Windscreen demist vents • Side window demist vents		•		
Air conditioning  • Air recirculation facility • Pollen filter • Illuminated controls • Chilled glovebox facility	C60	0	700.00	840.00
CABIN STORAGE	•			
Accessory sockets  • 12-volt accessory socket beside gear lever		•		
Facia storage  • Driver's coin, ticket and card holder • Driver's oddments storage • Lidded glovebox (11–litre capacity)  • Central drinks holder • Front passenger semi-covered document tray		•		
Front door pockets • Large door pocket with capacity for a 2-litre drink bottle • Oddments pocket		•		
Additional storage  • Overhead storage shelf		•		

Please note: The air conditioning in vehicles with N1, N2 or M2 type approval relies upon fluorinated greenhouse gases (R134a) for its functioning. The front system contains a quantity of overall 580g of R 134a, which corresponds to a CO<sub>2</sub> equivalent of 0.83 tons. The front and rear system in versions with up to 9-seats contains a quantity of overall 1,700g of R 134a, which corresponds to a CO<sub>2</sub> equivalent of 2.43 tons. The global warming potential amounts to 1430. Information acc. to R (EU) No. 517/2014.

COMFORT AND SEATING	Option code	Edition	Price (£) exc. VAT	Price (£) inc. VAT
Comfort  • Height-adjustable steering wheel • Facia-mounted gear lever • Floor-mounted handbrake lever • Pulse cloth seat trim • Vinyl floor covering • Inertia-reel lap and diagonal seatbelts • Height-adjustable outer front seatbelts		•		
Vinyl seat trim  • Grey vinyl seat trim – Not available on Doublecab models or with Convenience Pack/air-suspended driver's seat options/ dual front passengers' multi-function office bench seat.	TAVX	0	50.00	60.00
Driver's seat • Height • Reach • Backrest recline • Height-adjustable padded head restraint • Driver's seat armrest		•		
'Comfort' driver's seat  • Lumbar adjustment • Height • Reach • Backrest recline  • Height-adjustable padded head restraint • Centre fold-away armrest  – Not available on L4 R3500 DRW Dropside models.	B21	0	135.00	162.00
Dual front passengers' bench seat (standard on Panel Van models)  • Fixed position bench seat and backrest  • Height-adjustable outer front padded head restraint  • Fixed centre seat padded head restraint  - Not available on L3 H1 F3500 Crew Cab Tipper models.		•		
<ul> <li>Dual front passengers' multi-function office bench seat (standard on Doublecab models)</li> <li>Dual front passengers' bench seat</li> <li>Centre seat features flat-folding backrest with twin drinks holders, flat work surface and swivelling tray</li> <li>Underseat storage</li> <li>Not available on L3 H1 F3500 Crew Cab Tipper models.</li> </ul>		•		

COMFORT AND SEATING CONTINUED	Option code	Edition	Price (£) exc. VAT	Price (£) inc. VAT
Single front passenger's seat (standard on L3H1 F3500 Crew Cab Tipper models)  • Reach • Backrest recline • Height-adjustable padded head restraint  – Not available with Convenience Pack option.	AE1	0	60.00	72.00
Convenience Pack (Panel Van)				
<ul> <li>'Comfort' driver's seat with armrest and lumbar support</li> <li>Multi-function office bench seat with folding seat back on centre passenger seat including swivelling work tray and tilt forward seat cushions with underseat storage</li> <li>Retractable A4 facia document clip • 'One-touch down' facility for driver's electrically operated window</li> <li>Bulkhead soundproofing</li> <li>Not available when single front passenger's seat, front passengers' airbag or vinyl seat trim are specified.</li> </ul>	XHIA	0	450.00	540.00
Doublecab rear seating • Four-individually contoured rear seats • Inertia-reel lap and diagonal seatbelts • Padded head restraints • Integrated storage nets and cup holders • Full-length tray under rear seat cushion		•		

DRIVER ASSISTANCE	Option code	Edition	Price (£) exc. VAT	Price (£) inc. VAT
Windscreen wipers  • Rain-sensitive windscreen wipers • Electric screenwash		•		
Parking assistance • Surround rear vision – Panel Van/Doublecab models.	5J6	0	850.00	1,020.00
• Front and rear parking distance sensors – Not available on Chassis/Crew/Platform Cab models or derivatives.	UD5	0	300.00	360.00
• Rear-view camera • Front and rear parking distance sensors – Not available on Chassis/Crew/Platform Cab models or derivatives.	UE5	0	450.00	540.00
• Rear parking distance sensors – Not available on Chassis/Crew/Platform Cab models or derivatives.	UD7	0	275.00	330.00
Nearside blind spot/junction mirror located in front passenger sunvisor		•		
Cruise control, speed limiter and multi-function trip computer  • Cruise control • Trip odometer • Vehicle range based on remaining fuel • Average speed  • Average fuel economy • Instantaneous fuel economy • Driving time	K34	0	260.00	312.00
Speed limiter – These are factory-fitted speed limiters that cannot be adjusted by driver.  • Choice of three speeds: 56mph/62mph/68mph – 56mph speed limiter standard on RWD DRW 4500 models.	KYJ (56mph) KYK (62mph) KYL (68mph)	0	85.00	102.00

DRIVER INFORMATION	Option code	Edition	Price (£) exc. VAT	Price (£) inc. VAT
Instrumentation				
<ul><li>Speedometer • Rev counter • Digital fuel gauge with low fuel warning light</li><li>Coolant temperature gauge with warning light</li></ul>				
ECO features				
• Shift-up indicator (manual models) – Indicates when to change gear for optimum fuel economy				
Driver information display				
<ul> <li>Monochrome display located in instrument cluster</li> <li>Odometer</li> <li>Service-due indicator</li> <li>Displays trip computer data (when fitted)</li> </ul>				
Central facia display				
<ul> <li>Audio information</li> <li>Digital clock with Automatic RDS time adjustment</li> <li>Outside air temperature with ice warning function</li> <li>Additional features and location dependent on infotainment unit (see Infotainment for details)</li> </ul>				
Warning indicators				
• Low oil level, low brake fluid, brake pad wear, battery, fuel filter, low AdBlue® level, seatbelt warning and doors open				
Smart digital tachograph				
• CANbus interface • Odometer display is changed from miles to kilometres				
- Standard on RWD DRW 4500 models.				
<ul> <li>Important: The digital tachograph must be specified at time of ordering as it cannot be fitted retrospectively.</li> <li>Option price does not include calibration which must be carried out at an approved tachograph centre within</li> </ul>	TGF	0	535.00	642.00
14 days of the vehicle's registration. Please note: The legislation regarding the use of tachographs is complex				0.2.00
and operators should seek independent advice or speak to the Commercial Vehicle specialist at your Vauxhall				
Retailer to ensure compliance. Alternatively your local DVLA office will also be able to provide clarification of				
the relevant legislation.				

INFOTAINMENT	Option code	Edition	Price (£) exc. VAT	Price (£) inc. VAT
CD 16 BT USB Onboard features:				
• DAB digital radio • AM/FM stereo radio with 18-station presets • CD/MP3 CD player • High-level display • RDS with Traffic Programme • Two 15-watt speakers Media connections:		•		
<ul> <li>USB connection with iPod control • Aux-in socket • Bluetooth® audio streaming (A2DP Profile)</li> <li>Mobile phone portal:</li> <li>• Bluetooth® connectivity • Vehicle microphone • Phone book access - Contacts/last calls/missed calls etc. (features dependent on mobile phone)</li> </ul>				
Multimedia Navi Pro				
Onboard features: • 7-inch colour touchscreen • AM/FM stereo radio with 15 Station presets • DAB Digital radio • RDS with Traffic Programme • 20 watts per channel output • Four speakers (eight on Doublecab models)				
Navigation features: • Satellite navigation system • 3D street level mapping • European coverage • Structured or one-box destination entry • Points-of-interest search • Eco routing • Map updates via USB				
Wi-fi enabled connected navigation features: • Local weather information • Nearby fuel station display • Local address search and contact info for points of interest	10R		760.00	912.00
Media connections: • USB connection with iPod control • Bluetooth® A2DP audio streaming (Advanced Audio Distribution Profile)	IOK		700.00	312.00
<ul> <li>Mobile phone portal:</li> <li>Bluetooth® connectivity • Handsfree calls via steering wheel controls • Vehicle microphone</li> <li>Phone book access – Contacts/last calls/missed calls etc. are mirrored on the display and are easily navigated using the touchscreen (features dependent on mobile phone).</li> </ul>				
Smartphone interface: • Apple CarPlay • Android Auto™ – Smartphone projection that allows operations via voice command, touchscreen and buttons to control apps and music playback.				
• Steering column mounted audio controls • Flexible roof-mounted aerial		•		

LOAD ACCESS	Option code	Edition	Price (£) exc. VAT	Price (£) inc. VAT
Nearside access Nearside side-access door: • Nearside sliding side-access door • Unglazed - Standard on Panel Van.		•		
Nearside side-access door with fixed windows:  • Fixed window to standard nearside sliding side-access door (£200)  • Fixed window to opposite offside body panel (£165)  - Standard on Doublecab.		•	365.00	438.00
Nearside side–access door with sliding windows:  • Sliding window to standard nearside sliding side-access door (£335)  • Sliding window to opposite offside body panel (£335)			670.00	804.00
Offside access Offside side-access door: • Offside sliding side-access door • Unglazed - Panel Van only.		•	310.00	372.00
Offside side-access door with fixed windows:  • Fixed window to standard nearside sliding side-access door (£200)  • Offside side-access door (£310)  • Fixed window to offside side-access door (£165)		•	675.00	810.00
Offside side-access door with sliding windows:  • Sliding window to standard nearside sliding side-access door (£335)  • Offside side-access door (£310)  • Sliding window to offside side-access door (£335)		<b>A</b>	980.00	1,176.00

LOAD ACCESS CONTINUED	Option code	Edition	Price (£) exc. VAT	Price (£) inc. VAT
Rear access Rear solid doors: • Twin rear doors • 90°/180° opening		•		
• Twin rear doors • 270° opening – Not available on L1 models	7U4	0	285.00	342.00
Rear glazed doors: • Glazed rear doors • 90°/180° opening	J1X	0	110.00	132.00
Heated rear windows – Only available with glazed rear doors.	C49	0	110.00	132.00
<ul> <li>Glazed Pack</li> <li>Fixed window to standard nearside side-access door • Fixed window to opposite offside body panel</li> <li>Rear glazed doors • Rear glazed side panels</li> </ul>	A10	0	430.00	516.00

LOAD RESTRAINT	Option code	Edition	Price (£) exc. VAT	Price (£) inc. VAT
Load anchorage  • Fixed floor-mounted load restraint lashing eyes (L1 models x 6, L2/L3 models x 8, L4 models x 10)  • Nearside/offside rear door column load restraint lashing eyes		•		
Load lining  • Full-height plywood load lining  • Plywood wheel arch protection  – Not available with glazed side-access door(s). Only available with resin-coated plywood load floor covering.	N20	L1 H1 () L1 H2 () L2 () L3 () L4 ()	590.00 600.00 615.00 630.00 780.00	708.00 720.00 738.00 756.00 936.00
• Resin-coated plywood load floor covering – Panel Van only.	B68	L1/L2 ()	330.00 370.00	396.00 444.00
Illuminated load area		•		

EXTERIOR CONVENIENCE/STYLING	Option code	Edition	Price (£) exc. VAT	Price (£) inc. VAT
Exterior features • Integral steps in front bumper • Laminated windscreen • Body side-protection mouldings		•		
• Front and rear mudflaps	Q8H	0	80.00	96.00
• Rear bumper with integral step – Standard on RWD/RWD DRW Panel Van/Doublecab models. Optional on FWD Panel Van/Doublecab models.	VF6	0	260.00	312.00
Windows • Electrically operated front windows		•		
Door mirrors  • Foldable electrically adjustable/heated door mirrors  • Wide-angle mirror on driver's side • Integrated side-repeat indicators		•		
Extendable door mirrors (Chassis, Crew and Platform Cab)  • Long arm exterior mirrors – Long arm exterior mirrors should be applied to any vehicle with an overall width of 2.17 to 2.35 metres.	DBE	0	85.00	102.00
Paint finish  • Special paint – Restrictions apply, please consult your Retailer for details.		0	At ext	ra cost
EXTERIOR LIGHTING	1			
Standard lighting  • Automatic lighting control with tunnel detection • Lights-on audible warning • Manual headlight beam levelling • Twin reversing lights  • Hazard warning lights • Rear fog lights • Centre rear brake light (excluding Chassis/Crew/Platform Cab models or derivatives)  • Side-repeater in exterior mirrors		•		
• Front fog lights – Standard on 4500 models.	T3U	0	105.00	126.00

MECHANICAL				Option code	Edition	Price (£) exc. VAT	F
Transmission Six-speed manual gearbox: FWD models: • Transverse engir RWD/RWD DRW models: • Long	•				•		
Tecshift six-speed transmission:		e clutch and gears	lection to the standard six speed transmission.				
<ul> <li>the vehicle can be driven by an</li> <li>Electronic gear selection – Tecs</li> <li>Automatic or manual.</li> <li>Automatic mode – The driver selection</li> </ul>	'Automatic-only' driving shift also controls gear selects forward or reverse change gear sequentially	licence holder. election, leaving the gear and Tecshift by by pushing the le	ning that there is no clutch pedal and driver with two gear-shifting options.  oes everything else, just like an Automatic gearbox.  er forward (higher gear) or pulling it backwards (lower gear).  n manual mode		0	See pri	ce pa
Steering							,
<ul> <li>Power-assisted rack and pinior</li> </ul>	system • Turns lock-to-	·lock: 3.7					
Turning circles	Kerb-to-kerb	Wall-to-wall					
FWD L1	12.0m (39.3ft.)	12.5m (41.0ft.)					
FWD/RWD/RWD DRW L2	13.6m (44.6ft.)	14.1m (46.2ft.)					
FWD L3	15.7m (51.5ft.)	16.2m (53.1ft.)					
RWD/RWD DRW L3	13.6m (44.6ft.)	14.1m (46.2ft.)					
RWD/RWD DRW L4	15.7m (51.5ft.)	16.2m (53.1ft.)					
Brakes							
Front ventilated disc brakes: • FWD/RWD/RWD DRW: 302mr	m x 28mm				•		
Rear disc brakes: • FWD/RWD: 305mm x 12mm • F	RWD DRW: 305mm x 181	mm					

MECHANICAL CONTINUED	Option code	Edition	Price (£) exc. VAT	Price (£) inc. VAT
Fuel tank • 80 litres (17.6 gallons) capacity		•		
• 105 litres (23.1 gallons) capacity – Not available on Core Conversions (excluding L3 Box)	NH7	0	110.00	132.00
AdBlue® tank • 26 litres (5.7 gallons) capacity		•		
<ul> <li>Towing</li> <li>Tow bar with 13-pin electrics (does not suit trailers with LED lights)</li> <li>Trailer stability programme</li> <li>Unless specific exemptions apply, vehicles operated with a trailer, where the combined weight of the vehicle, trailer and payload exceeds 3500kg, require a digital tachograph. For trailers with LED lights use genuine</li> <li>Vauxhall Accessory tow bars which also include trailer stability programme. Not available on Aluminium</li> <li>Tipper L4 H1 RWD Crew Cab DRW models.</li> </ul>	VR2/VTO	0	385.00	462.00
Electrical • 95Ah maintenance-free battery (105Ah on Tecshift models) • 185A alternator		•		
• Second battery – Requires six-pin electrical connector. Not available with single passenger seat options, spare wheel or Convenience Pack on FWD models.	ОВС	0	485.00	582.00
CANbus interface Allows the vehicle's electrical systems to integrate with additional equipment – Standard on RWD DRW 4500 models.	KC6	0	135.00	162.00
Six-pin electrical connector for conversions  - Standard on Dropside/Tipper.	KPD	0	60.00	72.00


## FEATURES/OPTIONS

MECHANICAL CONTINUED	Option code	Edition	Price (£) exc. VAT	Price (£) inc. VAT
Front suspension  • MacPherson type • Independent double wishbones • Coil springs • Telescopic dampers		•		
Rear suspension  • Tubular axle • Telescopic dampers • Variable rate leaf springs  FWD models: • Single leaf springs • Single rear wheels  RWD models: • Double leaf springs • Single rear wheels  RWD DRW models: • Triple leaf springs • Twin rear wheels		•		
Body Conversion Pack A (Chassis Cab)  • Extended wiring loom • Six-pin connector for conversions • 16-pin connector for cab-based conversions	_ XZCM	0	95.00	114.00
Body Conversion Pack B (Crew and Platform Cab)  • Extended wiring loom • Six-pin connector for conversions	XZCN	0	60.00	72.00

## FEATURES/OPTIONS

ADDITIONAL FEATURES	Option code	Edition	Price (£) exc. VAT	Price (£) inc. VAT
Tipper Tipper assembly: • Five-stage chrome-plated underfloor ram • Sliding and internal self-lubricating components made of reinforced nylon and Teflon • Anti-vibration Teflon plates on a secondary frame				
Tipper deck:  • Steel platform, powder coated in dark grey • Integrated cabin protection and ladder rack  • 400mm anodised aluminium removable side and rear alloy panels with recessed hinges  • Top and bottom hinged rear panel • Recessed side and tailboard operating levers  • Removable rear posts • Galvanised fixing bolts • Automatically releasing rear panel during the rear tipping phase  • Frame and cross-members in edged galvanised sheet		•		
<ul> <li>Electrics:</li> <li>Audible warning during operation</li> <li>Fused power supply with isolator switch</li> <li>Electro/hydraulic power pack</li> <li>Side lights where required</li> <li>Remote control on wander lead located behind driver's seat</li> </ul>				
<ul> <li>Exterior:</li> <li>Additional half-height tool box on L3 Chassis Cab Tipper models (2100 x 650 x 750mm)</li> <li>Side-protection under-run bars – 4500 models only.</li> </ul>				
Load restraint: • Eight integrated load lashing points conforming to DIN 75410 standards				
Dropside				
<ul> <li>Exterior:</li> <li>Plywood load floor with non-slip resin surface coating • Integrated cabin protection and ladder rack</li> <li>400mm anodised aluminium removable side and rear alloy panels with recessed hinges • Removable rear posts</li> <li>Integrated load lashing rings conforming to DIN 75410 standards • Rear mudguards • Galvanised fixing bolts</li> <li>Side lights where required • Frame and cross-members in edged galvanised sheet • Side-protection under-run bars – 4500 models only.</li> </ul>		•		
Box Van				
<ul> <li>Interior/exterior:</li> <li>Polyester lightweight box with smooth external appearance • Aluminium frame • Long arm exterior mirrors</li> <li>18mm plywood covered anti-slip floor • Twin rear 270° opening aluminium doors • Folding rear step fitted to offside</li> </ul>		•		
Rear roller shutter door	D5W	0	760.00	912.00

### **EXTERIOR COLOURS**



The colours reproduced may vary slightly from the actual paint colour. As a result they should be used as a guide only. Your Vauxhall Retailer has a comprehensive display of our paint samples. On Cab and Conversion variants the colours illustrated apply to the vehicle cab only.

● = Standard equipment. ○ = Optional at extra cost.

## WHEELS AND TYRES

	Option code	Edition	Price (£) exc. VAT	Price (£) inc. VAT
FWD 2800/3300 models				
<ul> <li>6.5J x 16-inch steel wheels</li> <li>215/65 R 16 tyres</li> <li>Full-size spare wheel</li> <li>Wheel centre covers</li> </ul>		•		
FWD 3500 models				
<ul> <li>6.5J x 16-inch steel wheels</li> <li>225/65 R 16 tyres</li> <li>Full-size spare wheel</li> <li>Wheel centre covers</li> </ul>		•		
RWD 3500 models				
<ul> <li>7J x 16-inch steel wheels</li> <li>235/65 R 16 tyres</li> <li>Full-size spare wheel</li> <li>Wheel centre covers</li> </ul>		•		
RWD DRW 3500/4500 models				
<ul> <li>5.5J x 16-inch steel wheels</li> <li>195/75 R 16 tyres</li> <li>Twin rear wheels</li> <li>Full-size spare wheel</li> </ul>		•		
All-season tyres - Continental Vanco Four Season 2	NDK		20000	422.00
FWD models only: 225/65 R 16 – Not available on FWD 2800 models.	NRK	0	360.00	432.00
Full-diameter wheel covers  – Not available on RWD DRW models.	QP9	0	60.00	72.00
Tyre inflation kit in lieu of spare wheel - Not available on RWD/RWD DRW models.	WTC	N/C	No-cos	t option

### DIESEL ENGINES

Engine (Front-wheel drive models)	2.3 (135PS) Turbo D BlueInjection	2.3 (150PS) Turbo D BlueInjection with S/S	2.3 (180PS) Turbo D BlueInjection with S/S
Capacity	2298cc	2298cc	2298cc
Maximum power	135PS (99kW) @ 3500rpm	150PS (110kW) @ 3500rpm	180PS (132kW) @ 3500rpm
Maximum torque	360Nm (266 lb.ft.) @ 1600rpm	385Nm (284 lb.ft.) @ 1750rpm	400Nm (295 lb.ft.) @ 1500-2750rpm
Configuration	4 cylinders, 4 valves per cylinder, double overhead camshafts	4 cylinders, 4 valves per cylinder, double overhead camshafts	4 cylinders, 4 valves per cylinder, double overhead camshafts
Fuel/induction system	Twin variable geometry turbochargers with intercoolers. Common rail fuel injection	Twin variable geometry turbochargers with intercoolers. Common rail fuel injection	Twin variable geometry turbochargers with intercoolers. Common rail fuel injection
Emission compliance	Euro 6D TEMP	Euro 6D TEMP	Euro 6D TEMP
WLTP fuel economy range – mpg (I/100km)	26.9 (10.5) – 31.4 (9.0)	27.4 (10.3) – 32.2 (8.8)	26.9 (10.5) – 31.4 (9.0)
WLTP CO <sub>2</sub> emission range – g/km	276 – 236	270 – 230	277 – 235
Service interval	25,000 miles or two years (whichever occurs sooner)	25,000 miles or two years (whichever occurs sooner)	25,000 miles or two years (whichever occurs sooner

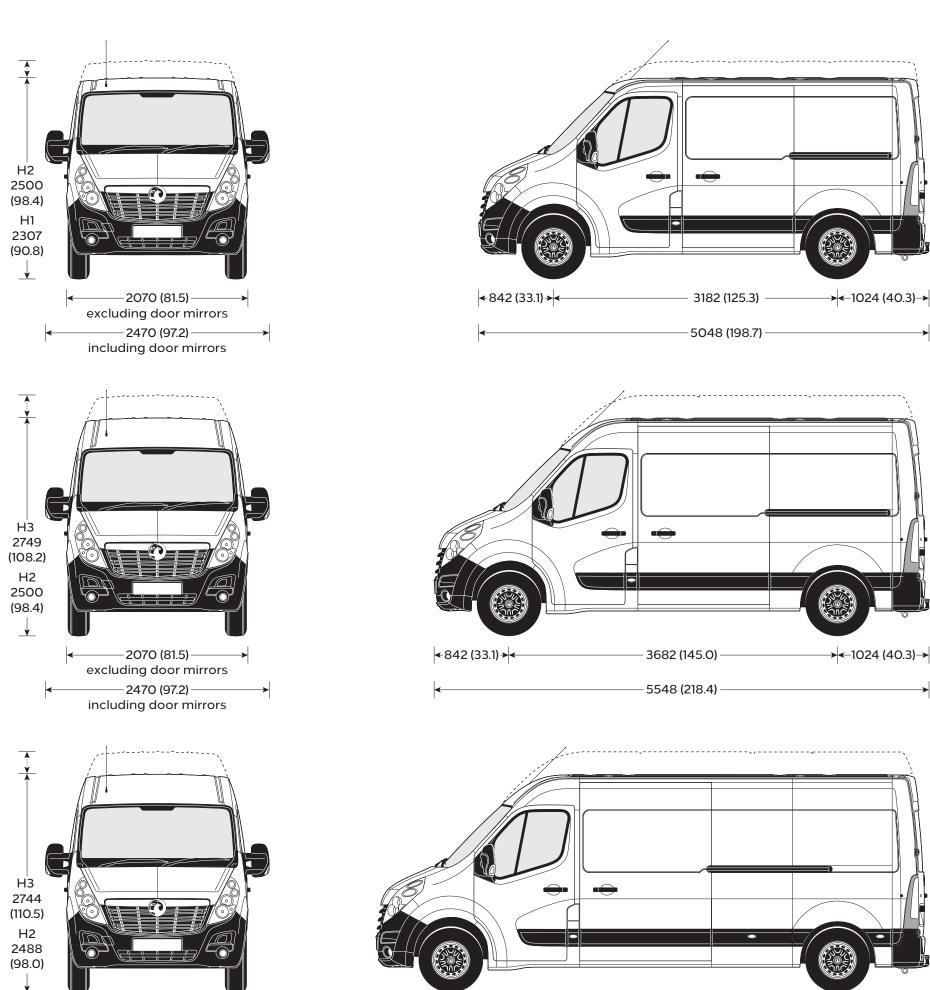
Engine (Rear-wheel drive models*)	2.3 (130PS) Turbo D BlueInjection	2.3 (145PS) Turbo D BlueInjection with S/S	2.3 (165PS) Turbo D BlueInjection with S/S
Capacity	2298cc	2298cc	2298cc
Maximum power	130PS (96kW) @ 3500rpm	145PS (107kW) @ 3500rpm	165PS (120kW) @ 3500rpm
Maximum torque	330Nm (243 lb.ft.) @ 1500rpm	360Nm (266 lb.ft.) @ 1500rpm	380Nm (266 lb.ft.) @ 2000rpm
Configuration	4 cylinders, 4 valves per cylinder, double overhead camshafts	4 cylinders, 4 valves per cylinder, double overhead camshafts	4 cylinders, 4 valves per cylinder, double overhead camshafts
Fuel/induction system	Twin variable geometry turbochargers with intercoolers. Common rail fuel injection	Twin variable geometry turbochargers with intercoolers. Common rail fuel injection	Twin variable geometry turbochargers with intercoolers. Common rail fuel injection
Emission compliance	EuroVId	EuroVId	EuroVId
Service interval	25,000 miles or two years (whichever occurs sooner)	25,000 miles or two years (whichever occurs sooner)	25,000 miles or two years (whichever occurs soone

S/S = Start/Stop. \*RWD heavy-duty engines have no requirement to comply with WLTP legislation.

Vehicles with BlueInjection technology will need regular AdBlue® top-ups also between servicing requirements. An indicator integrated into the on-board computer will warn you when you need to top up. More information under www.vauxhall.co.uk/adblue In accordance with regulations R (EC) No. 715/2007 and R (EC) No. 692/2008 (in the versions respectively applicable).

# MOVANO FWD PANEL VAN SPECIFICATIONS

<b>Loadspace Dimensions</b>			L1	L	2	L3
Maximum length			2583 (101.7)	3083	(121.4)	3733 (147.0)
Maximum width			1765 (69.5)	1765 (	69.5)	1765 (69.5)
Width between wheel a	rches		1380 (54.3)	1380 (	(54.3)	1380 (54.3)
Maximum height – H1			1700 (66.9)	_	•	_
Maximum height – H2			1894 (74.6)	1894 (	(74.6)	1894 (74.6)
Maximum height – H3			_	2144 (	84.4)	2144 (84.4)
Loadspace Access						
Side door aperture heig	ht – H1		1581 (62.2)	_	•	_
Side door aperture heig	ht - H2/H3		1780 (70.1)	1780	(70.1)	1780 (70.1)
Side door aperture widt	h		1050 (41.3)	1270 (	50.0)	1270 (50.0)
Rear door aperture heig	ht – H1		1627 (64.0)	_	-	_
Rear door aperture heig	ht - H2/H3		1820 (71.7)	1820	(71.7)	1820 (71.7)
Rear door aperture widt	h		1577 (62.1)	1577 (	(62.1)	1577 (62.1)
Loading height (unlader	n)		563 (22.2)	562 (	22.1)	557 (21.9)
	L1 H1	L1 H2	L2 H2	L2 H3	L3 H2	L3 H3
Loadspace Volumes cu.	m (cu.ft.)					
Panel Van – Maximum	7.8 (275)	8.6 (304)	10.8 (381)	12.3 (434)	13.0 (459)	14.8 (523)
Panel Van – VDA	7.0 (247)	_	9.4 (322)	_	11.3 (399)	_



**←**842 (33.1) **→←** 

— 2070 (81.5) —

excluding door mirrors
——— 2470 (97.2)———

including door mirrors

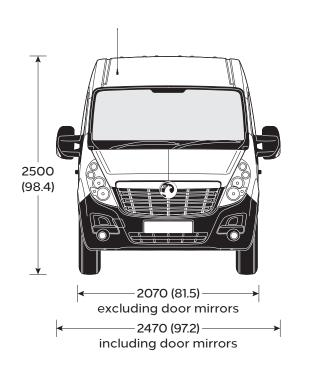
→**←**1024 (40.3)→

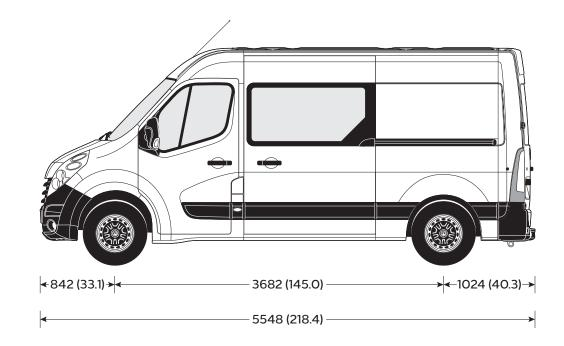
4332 (170.6)

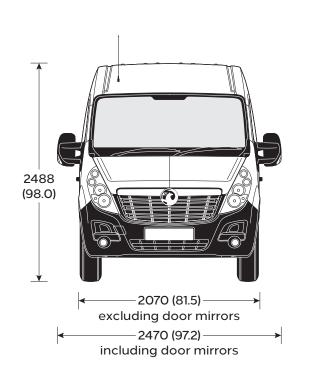
-6198 (244.0) —

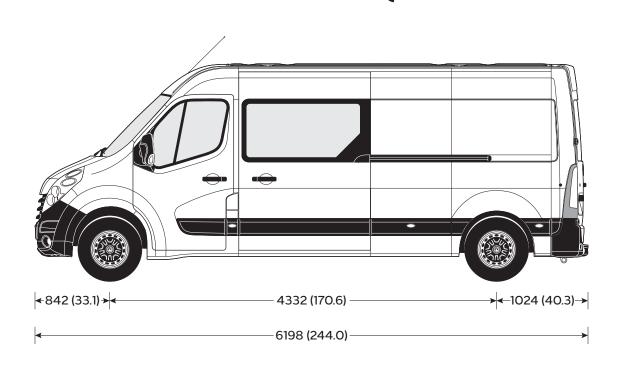
### MOVANO FWD DOUBLECAB SPECIFICATIONS

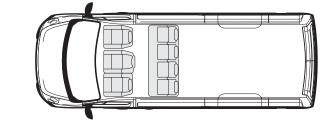
Loadspace Dimensions	L2	L3
Maximum length at load floor	2175 (85.6)	2825 (111.2)
Maximum length behind rear seats	1990 (78.3)	2640 (103.9)
Maximum width	1765 (69.5)	1765 (69.5)
Width between wheel arches	1380 (54.3)	1380 (54.3)
Maximum height	1894 (74.6)	1894 (74.6)
Loadspace Access		
Side door aperture height	1780 (70.1)	1780 (70.1)
Side door aperture width	1270 (50.0)	1270 (50.0)
Rear door aperture height	1820 (71.7)	1820 (71.7)
Rear door aperture width	1577 (62.1)	1577 (62.1)
Loading height (unladen)	562 (22.1)	557 (21.9)
Loadspace Volumes cu.m (cu.ft.)		
Doublecab	6.9 (244)	9.0 (318)





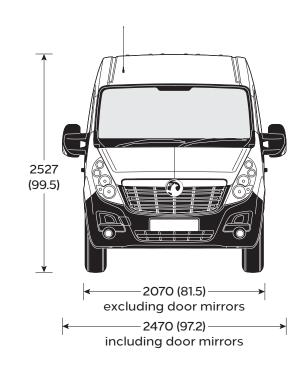


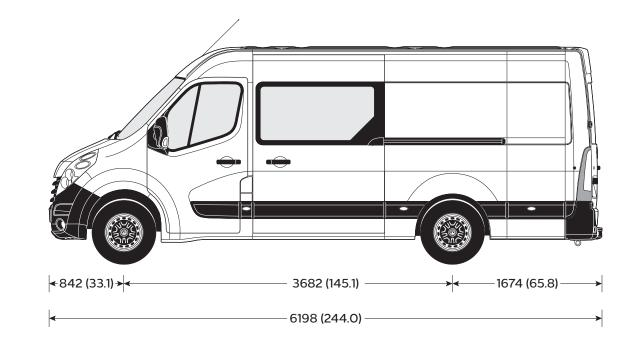




### MOVANO RWD DOUBLECAB SPECIFICATIONS

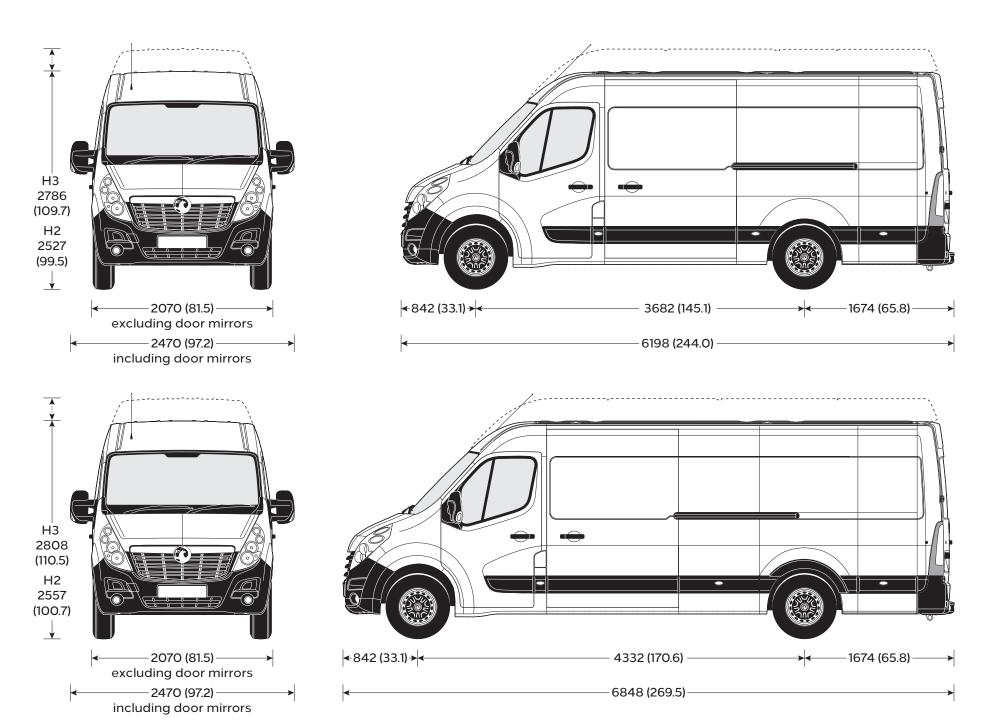
Loadspace Dimensions	L3
Maximum length at load floor	2825 (111.2)
Maximum length behind rear seats	2640 (103.9)
Maximum width	1765 (69.5)
Width between wheel arches	1380 (54.3)
Maximum height	1798 (70.8)
Loadspace Access	
Side door aperture height	1684 (66.3)
Side door aperture width	1270 (50.0)
Rear door aperture height	1724 (67.9)
Rear door aperture width	1577 (62.1)
Loading heights (unladen)	674 (26.5) – 696 (27.4)
Loadspace Volumes cu.m (cu.ft.)	
Doublecab	8.4 (297)





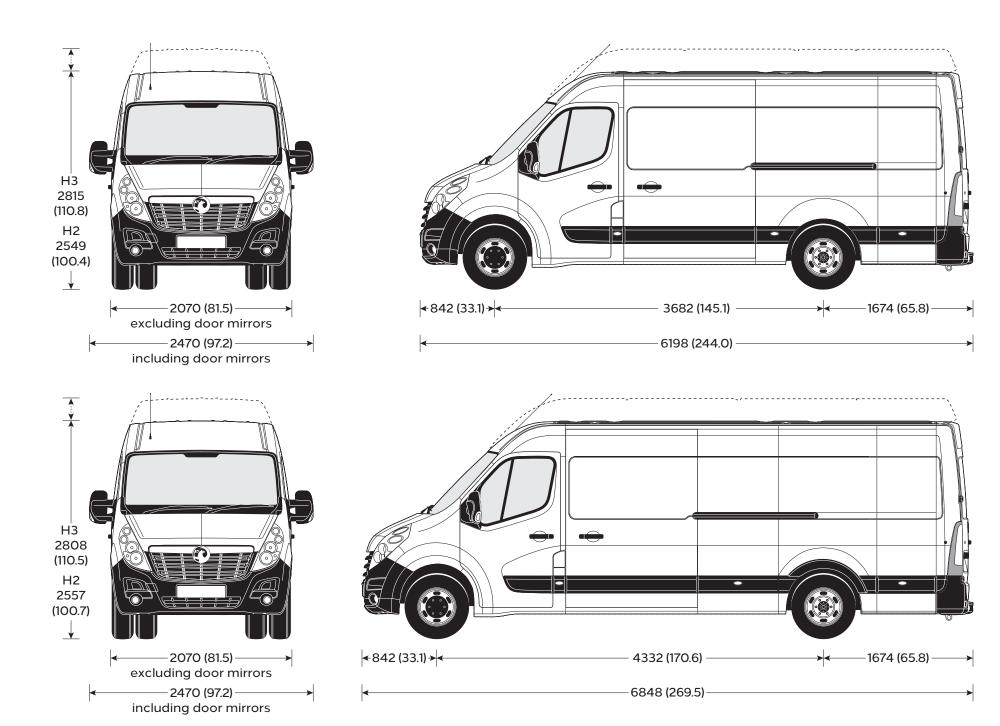
### MOVANO RWD PANEL VAN SPECIFICATIONS

Loadspace Dimensions		L3		
Maximum length		3733 (147.0)	438	33 (172.6)
Maximum width		1765 (69.5)	176	65 (69.5)
Width between wheel arches		1380 (54.3)	138	30 (54.3)
Maximum height – H2		1798 (70.8)	179	98 (70.8)
Maximum height – H3		2048 (80.6)	20	48 (80.6)
Loadspace Access			,	
Side door aperture height		1684 (66.3)	1684 (66.3)	
Side door aperture width		1270 (50.0)	1270 (50.0)	
Rear door aperture height		1724 (67.9)	17:	24 (67.9)
Rear door aperture width		1577 (62.1)	15	77 (62.1)
Loading heights (unladen)	69	6 (27.4) – 724 (2	28.5) 71	7 (28.2)
	L3 H2	L3 H3	L4 H2	L4 H3
Loadspace Volumes cu.m (cu.ft.)				
Panel Van – Maximum	12.4 (438)	14.2 (501)	14.9 (526)	17.0 (600)
Panel Van – VDA	10.9 (385)	12.2 (431)	12.9 (456)	14.1 (498)



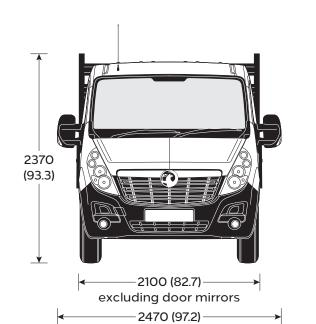
### MOVANO RWD DRW PANEL VAN SPECIFICATIONS

Loadspace Dimensions		L3		L4
Maximum length		3733 (147.0)	43	83 (172.6)
Maximum width		1765 (69.5)	17	65 (69.5)
Width between wheel arches		1080 (42.5)	10	80 (42.5)
Maximum height – H2		1798 (70.8)	179	98 (70.8)
Maximum height – H3		2048 (80.6)	20	48 (80.6)
Loadspace Access				
Side door aperture height		1684 (66.3)	16	84 (66.3)
Side door aperture width		1270 (50.0)	12	70 (50.0)
Rear door aperture height		1724 (67.9)	17	24 (67.9)
Rear door aperture width		1577 (62.1)	15	77 (62.1)
Loading heights	72	3 (28.4) – 724 (2	28.5) 7	17 (28.2)
	L3 H2	L3 H3	L4 H2	L4 H3
Loadspace Volumes cu.m (cu.ft.)				
Panel Van – Maximum	12.4 (438)	14.2 (501)	14.9 (526)	17.0 (600)
Panel Van – VDA	10.7 (378)	12.0 (424)	12.7 (448)	13.9 (491)

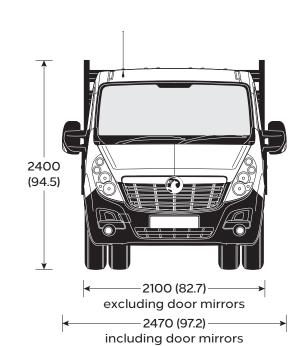


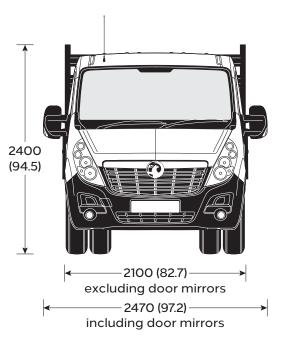
### MOVANO TIPPER SPECIFICATIONS

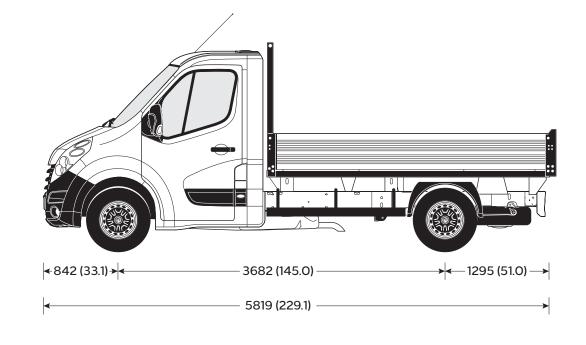
Loadspace Dimensions	L2 FWD	L2 RWD DRW	L3 RWD DRW
Maximum length	3205 (126.2)	3205 (126.2)	3105 (122.2)
Maximum width	2040 (80.3)	2040 (80.3)	2040 (80.3)
Body side height	400 (15.7)	400 (15.7)	400 (15.7)
Loading height (unladen)	1090 (42.9)	1090 (42.9)	1090 (42.9)
Load area sq.m (sq.ft.)	6.5 (69.4)	6.5 (69.4)	6.3 (68.2)

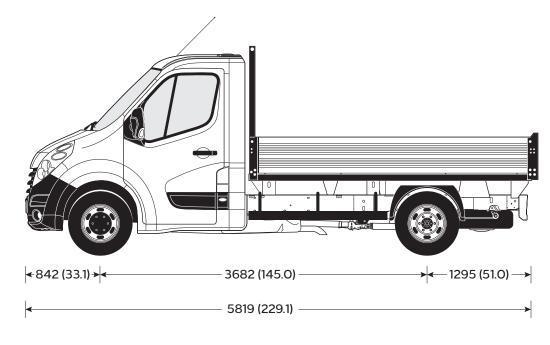


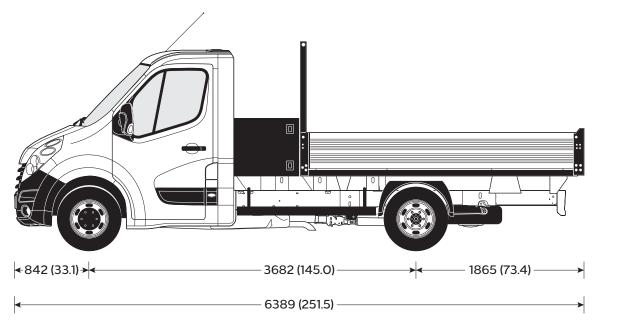
including door mirrors





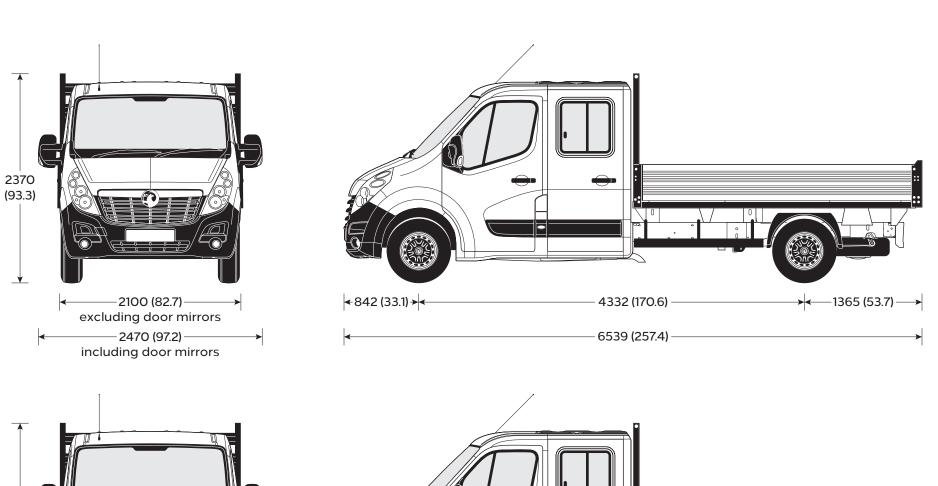






### MOVANO CREW CAB TIPPER SPECIFICATIONS

Loadspace Dimensions	L3 FWD	L3 RWD DRW
Maximum length	3205 (126.2)	3105 (122.2)
Maximum width	2040 (80.3)	2040 (80.3)
Body side height	400 (15.7)	400 (15.7)
Loading height (unladen)	1090 (42.9)	1090 (42.9)
Load area sq.m (sq.ft.)	6.5 (69.4)	6.3 (68.2)



- 3682 (145.0) -

-6438 (253.4)-

- 1914 (75.3) -

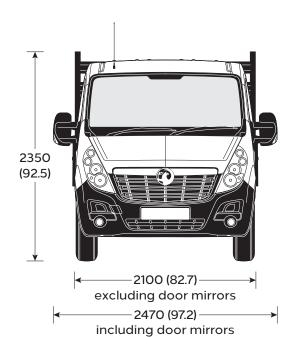
**←**842 (33.1) **→←** 

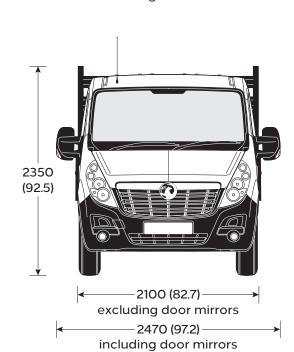
excluding door mirrors

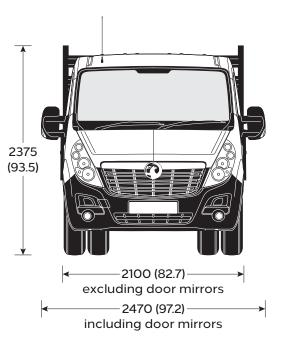
including door mirrors

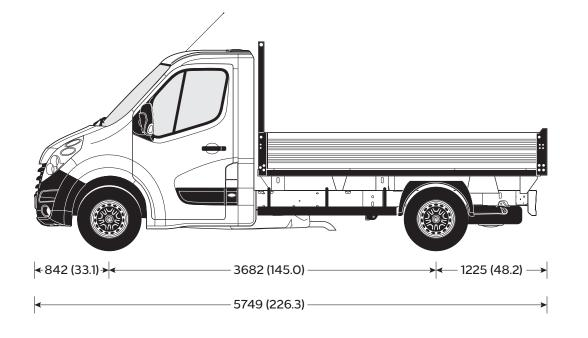
### MOVANO DROPSIDE SPECIFICATIONS

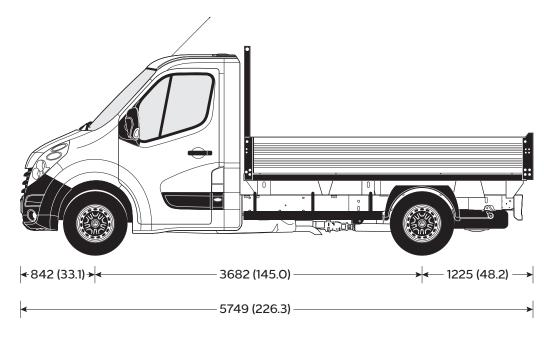
Loadspace Dimensions	L2 FWD	L2 RWD	L2 RWD DRW
Maximum length	3170 (124.8)	3170 (124.8)	3170 (124.8)
Maximum width	2040 (80.3)	2040 (80.3)	2040 (80.3)
Body side height	400 (15.7)	400 (15.7)	400 (15.7)
Loading height (unladen)	1026 (40.4)	1026 (40.4)	1026 (40.4)
Load area sq.m (sq.ft.)	6.5 (70.0)	6.5 (70.0)	6.5 (70.0)

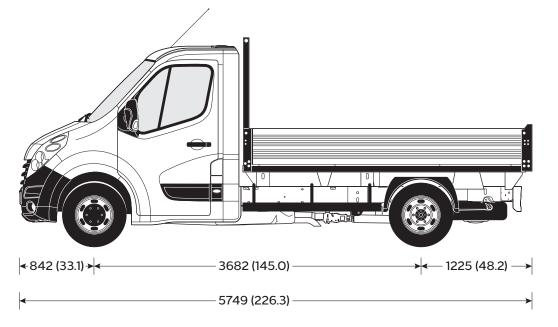






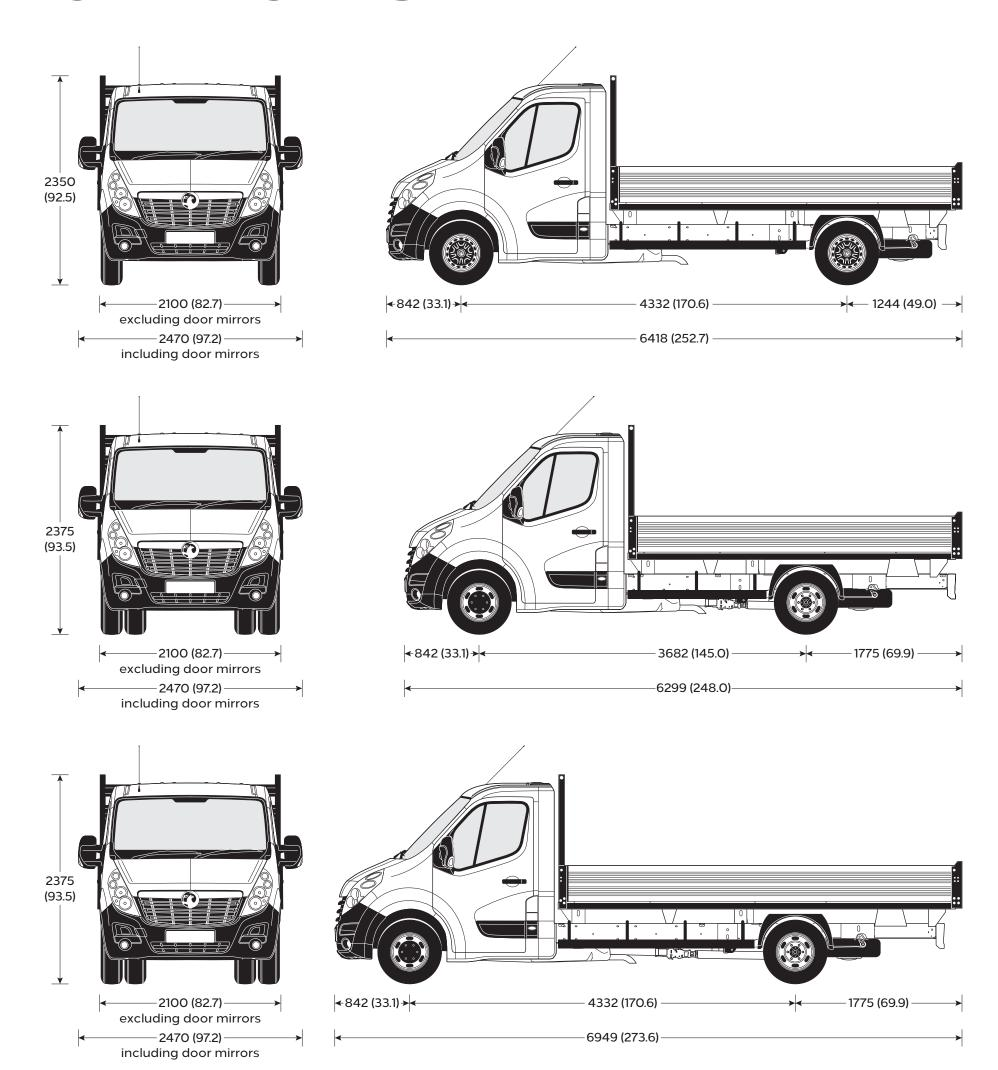






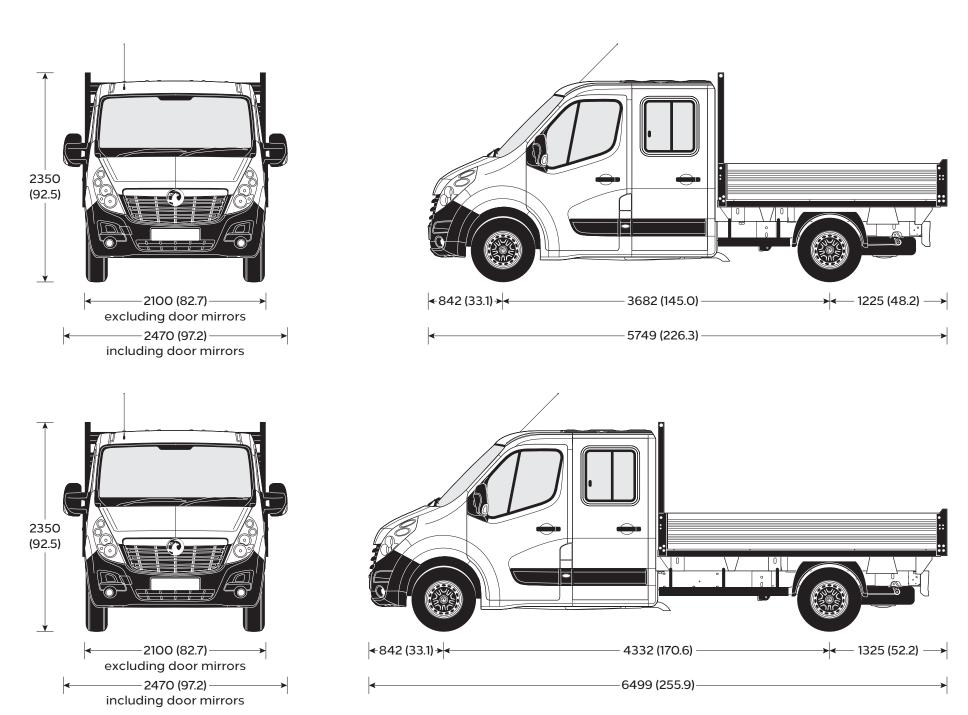
### MOVANO DROPSIDE SPECIFICATIONS

<b>Loadspace Dimensions</b>	L3 FWD	L3 RWD DRW	L4 RWD DRW
Maximum length	3900 (153.5)	3700 (145.7)	4470 (176.0)
Maximum width	2040 (80.3)	2040 (80.3)	2040 (80.3)
Body side height	400 (15.7)	400 (15.7)	400 (15.7)
Loading height (unladen)	1026 (40.4)	1026 (40.4)	1026 (40.4)
Load area sq.m (sq.ft.)	7.8 (83.9)	7.6 (81.8)	8.9 (95.8)



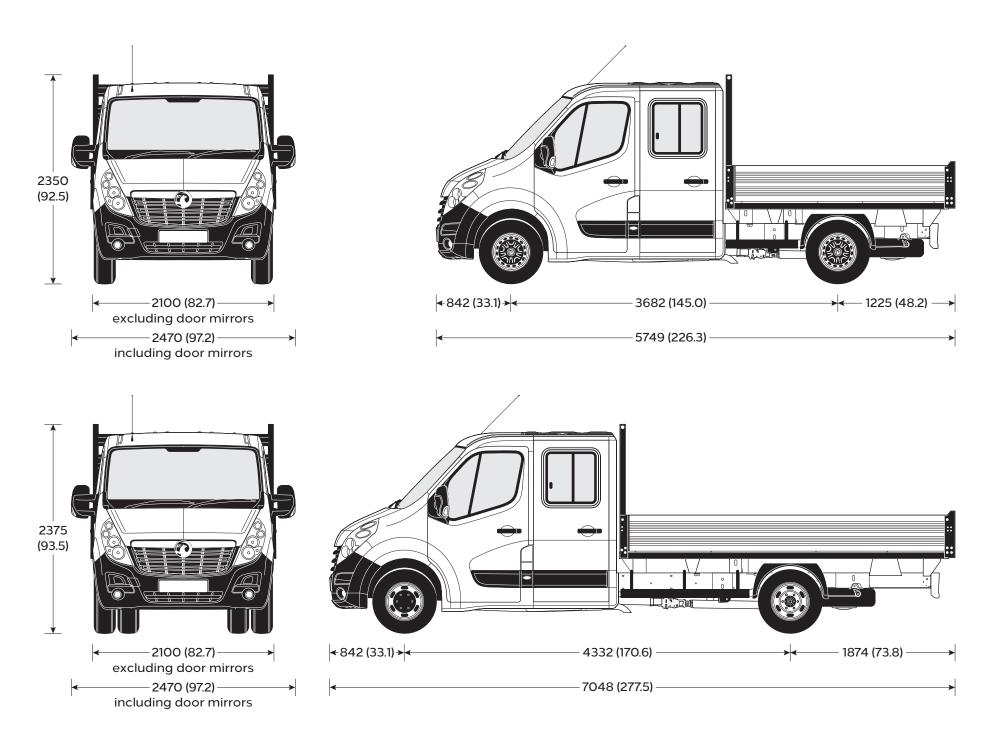
### MOVANO DROPSIDE CREW CAB SPECIFICATIONS

Loadspace Dimensions	L2 FWD	L3 FWD
Maximum length	2501 (98.5)	3170 (124.8)
Maximum width	2040 (80.3)	2040 (80.3)
Body side height	400 (15.7)	400 (15.7)
Loading height (unladen)	1026 (40.4)	1026 (40.4)
Load area sq.m (sq.ft.)	4.9 (52.7)	6.5 (70.0)



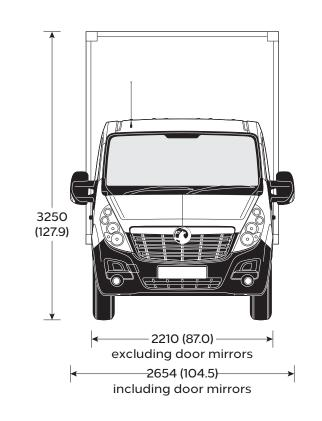
### MOVANO DROPSIDE CREW CAB SPECIFICATIONS

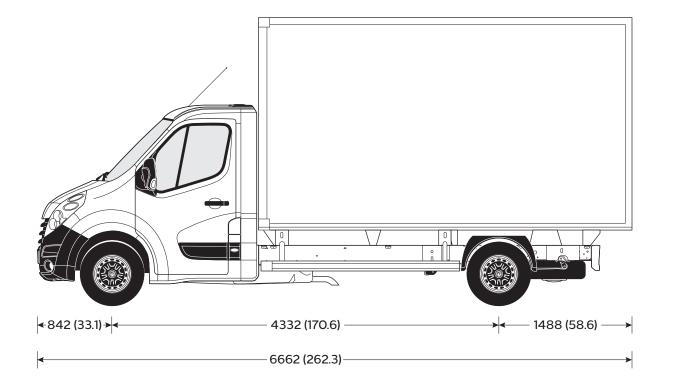
Loadspace Dimensions	L2 RWD	L4 RWD DRW
Maximum length	2501 (98.5)	3702 (145.7)
Maximum width	2040 (80.3)	2040 (80.3)
Body side height	400 (15.7)	400 (15.7)
Loading height (unladen)	1026 (40.4)	1026 (40.4)
Load area sq.m (sq.ft.)	4.9 (52.7)	7.6 (81.8)



### MOVANO BOX VAN SPECIFICATIONS

Loadspace Dimensions	L3 20cu.m FWD
Maximum internal length	4100 (161.4)
Maximum internal width	2150 (84.6)
Maximum internal height	2200 (86.6)
Loading height (unladen)	1050 (41.3)
Loadspace Volumes cu.m (cu.ft.)	
VDA method	19.4 (685.1)





# MOVANO CHASSIS CAB SPECIFICATIONS

Movano chassis cab models feature rugged box section chassis rails, featuring wide top sections with built-in mounting points. The bolted rear under-run bar on 4.5T variants provides additional in-built safety, as well as ample margins for additional bodywork while retaining outstanding payloads.

**←**842 (33.1) **→ ←** 3682 (145.0) **→**← 1119 (44.1) → excluding door mirrors 5643 (222.2) - 2470 (97.2) including door mirrors **←**842 (33.1) → **←** 3682 (145.0) **>≺** 1119 (44.1) excluding door mirrors 5643 (222.2) including door mirrors -2070 (81.5) <del>-</del> **←**842 (33.1) **→←** 4332 (170.6) →**←** 1119 (44.1) excluding door mirrors

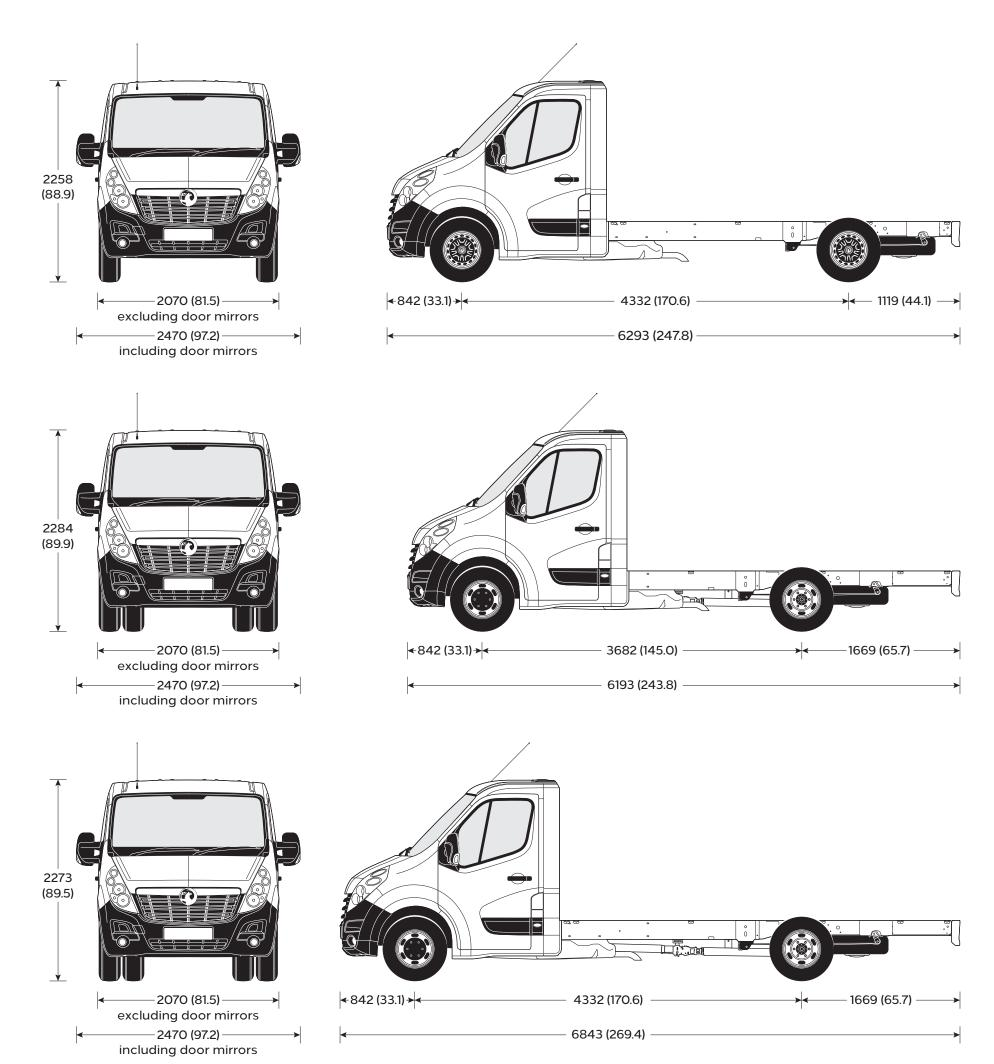
2470 (97.2) including door mirrors

6293 (247.8)

All conversions must follow 'Vauxhall Convertor Requirements' including recommended dimensional data, detailed within Part 1, available at: www.converters-and-groupe-psa.com. The weight of any fitted conversion body will have to be deducted from these figures to establish actual payload and is subject to correct weight distribution. Variations from the recommended dimensions or weights may affect the vehicle's overall centre of gravity and stability. From 29 April 2013 conversion of N1 vehicles was affected by changes to type approval – for further information refer to the VCA website (N2 vehicles were affected from 29 October 2014). For further information please contact conversions@vauxhall.co.uk

### MOVANO CHASSIS CAB SPECIFICATIONS

Movano chassis cab models feature rugged box section chassis rails, featuring wide top sections with built-in mounting points. The bolted rear under-run bar on 4.5T variants provides additional in-built safety, as well as ample margins for additional bodywork while retaining outstanding payloads.



All conversions must follow 'Vauxhall Convertor Requirements' including recommended dimensional data, detailed within Part 1, available at: www.converters-and-groupe-psa.com. The weight of any fitted conversion body will have to be deducted from these figures to establish actual payload and is subject to correct weight distribution. Variations from the recommended dimensions or weights may affect the vehicle's overall centre of gravity and stability. From 29 April 2013 conversion of N1 vehicles was affected by changes to type approval – for further information refer to the VCA website (N2 vehicles were affected from 29 October 2014). For further information please contact conversions@vauxhall.co.uk

### MOVANO CHASSIS CREW CAB SPECIFICATIONS

Crew cab models provide the same choice of body configurations and GVWs as our chassis cab variants but introduce an added dose of versatility by providing extra accommodation for four additional crew members.

← 842(33.1) → ← 3682 (145.0) -2070 (81.5) -**→** 1119 (44.1) → excluding door mirrors 5643 (222.2) - 2470 (97.2) including door mirrors 3682 (145.0) **>≺** 1119 (44.1) excluding door mirrors 5643 (222.2) including door mirrors -2070 (81.5) <del>-</del> **←**842 (33.1) **→←** 4332 (170.6) →**←** 1119 (44.1) excluding door mirrors

2470 (97.2) including door mirrors

6293 (247.8)

All conversions must follow 'Vauxhall Convertor Requirements' including recommended dimensional data, detailed within Part 1, available at: www.converters-and-groupe-psa.com. The weight of any fitted conversion body will have to be deducted from these figures to establish actual payload and is subject to correct weight distribution. Variations from the recommended dimensions or weights may affect the vehicle's overall centre of gravity and stability. From 29 April 2013 conversion of N1 vehicles was affected by changes to type approval – for further information refer to the VCA website (N2 vehicles were affected from 29 October 2014). For further information please contact conversions@vauxhall.co.uk

### MOVANO CHASSIS CREW CAB SPECIFICATIONS

Crew cab models provide the same choice of body configurations and GVWs as our chassis cab variants but introduce an added dose of versatility by providing extra accommodation for four additional crew members.

**←**842 (33.1) → **←** 4332 (170.6) -2070 (81.5) -**→**← 1119 (44.1) → excluding door mirrors 6293 (247.8) - 2470 (97.2) including door mirrors **←**842 (33.1) → **←** 3682 (145.0) -1669 (65.7)excluding door mirrors 6193 (243.8) including door mirrors -1669 (65.7)--2070 (81.5) <del>-</del> **←**842 (33.1) → **←** 4332 (170.6) excluding door mirrors

6843 (269.4)

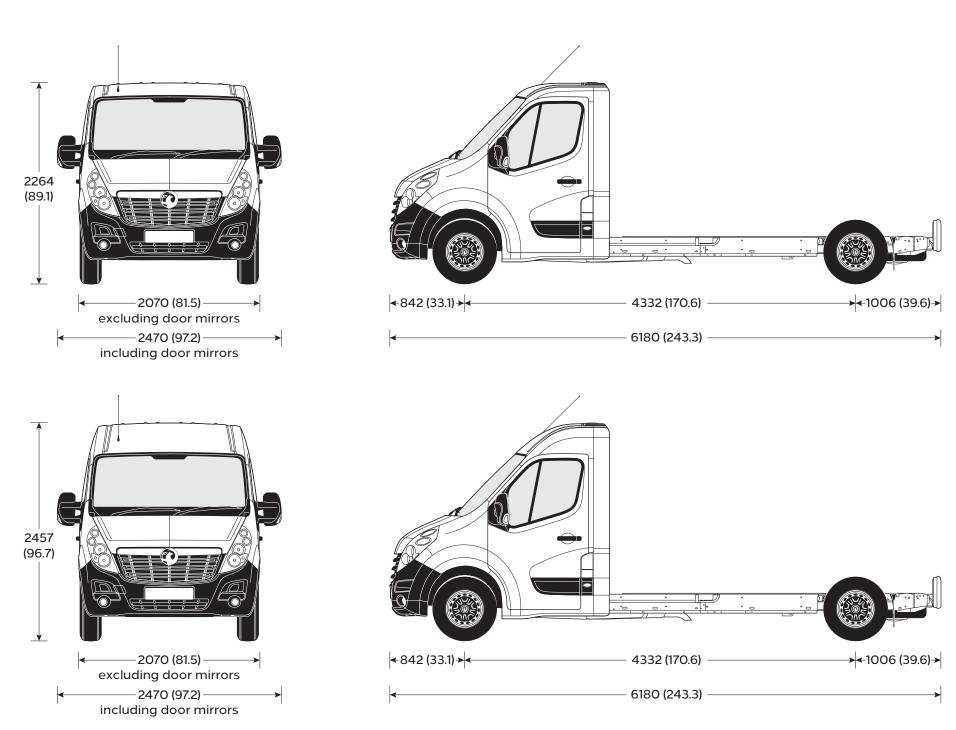
- 2470 (97.2) -

including door mirrors

All conversions must follow 'Vauxhall Convertor Requirements' including recommended dimensional data, detailed within Part 1, available at: www.converters-and-groupe-psa.com. The weight of any fitted conversion body will have to be deducted from these figures to establish actual payload and is subject to correct weight distribution. Variations from the recommended dimensions or weights may affect the vehicle's overall centre of gravity and stability. From 29 April 2013 conversion of N1 vehicles was affected by changes to type approval – for further information refer to the VCA website (N2 vehicles were affected from 29 October 2014). For further information please contact conversions@vauxhall.co.uk

### MOVANO PLATFORM CAB SPECIFICATIONS

Platform cabs are ideal for those conversions requiring a low floor and walk-through access from the cab. The interface panel makes for easy integration of the cab with the conversion body, while an extended-length wiring loom is available to power the rear lights or extended conversions.



All conversions must follow 'Vauxhall Convertor Requirements' including recommended dimensional data, detailed within Part 1, available at: www.converters-and-groupe-psa.com. The weight of any fitted conversion body will have to be deducted from these figures to establish actual payload and is subject to correct weight distribution. Variations from the recommended dimensions or weights may affect the vehicle's overall centre of gravity and stability. From 29 April 2013 conversion of N1 vehicles was affected by changes to type approval – for further information refer to the VCA website (N2 vehicles were affected from 29 October 2014). For further information please contact conversions@vauxhall.co.uk

### ACCESSORIES

SAFETY	Total (exc. VAT)
Safety kit (first aid kit, hi-vis vest and	
warning triangle)	£13
Warning triangle	£8
First aid kit	£13
Hi-vis safety vest	
- Adult	£4
– Child 3-6 years (42cm)	£3
– Child 7-12 years (52cm)	£3
Emergency seat belt cutter and ham	nmer £16
Philips ADR620 dash cam	£91
Fire extinguisher with strap	
– 1kg	£19
- 2kg	£26
Spare bulb kit (H7)	£45
COMFORT	
Smokers pack	£39
Coat hanger	£55
Fragrance diffuser	£20
Fragrance cartridge	£15
PROTECTION	
Rear window grille	
– H1	£192
Side sliding door (right) window grille	<del>5</del>
– L1	£158
Side sliding door (right) window grille	<del>)</del>
– L2/L3/L4	£167
Carpet front floor mat	£52
Mudflaps (pair)	
– front	£59
– rear RWD single wheels	£63
– rear RWD twin wheels	£53
– rear FWD	£45
Load compartment net	£79

TRANSPORT SOLUTIONS	Total (exc. VAT)
Base carrier (set of 2 bars)	
– H1	£286
– H2	£288
Aluminium roof rack tray (including	g roller)
– L1 H1	£1,027
– L1 H2	£1,027
– L2 H2	£1,152
– L3 H2	£1,143
– L4 H2	£819
Roof rack tray steel walkway	
– L1	£277
- L2	£320
– L3	£331
– L4	£351
Roof rack tray black steel walkway	,
– L4	£261
Roof carrier ladder	
– H1	£273
– H2	£292
Roof carriers	
Thule ladder tilt 311	£511
Thule ladder holder 330	£119
Thule ladder roller 335	£55
Thule front load stop system (side	profiles) £130
Thule front load stop system 321 (f	ront) £83
Thule ratchet tie down strap	£14
Thule fold down load stop 315	£52
Thule square bar adapter	£17

### **GLOSSARY OF TERMS**

#### **Plated weight**

The maximum weight to which a vehicle or an axle may be loaded, determined either by the design of the components or by legislation. All commercial vehicles must carry a manufacturer's 'plate' showing the vehicle and axle gross 'plated weights'. It is an offence to drive a vehicle in a condition where any of these weights are exceeded.

#### **Minimum Mass**

Minimum Mass ('Mass in running order' on Certificate of Conformity and 'Mass in Service' on V5C form) is defined according to European Type Approval and include all fluids, tools and 90% fuel load. It is minimum mass for this variant and does not consider local specification/trim or deletable options (specific to Movano). Weights are also subject to manufacturing tolerances (EU Legislation allows 5% tolerance).

#### **Gross Vehicle Weight (GVW)**

The total permissible weight of a vehicle including payload and passengers, as shown on the manufacturer's plate.

#### **Gross Combination Weight (GCW)**

The maximum permissible weight of a vehicle, including payload and passengers, combined with the total weight of any trailer it is towing. The maximum GCW weight limit is quoted on the vehicle plate and must not be exceeded.

#### **Payload**

The total permissible weight that can be carried without exceeding the vehicle's plated weight. Payload do not include driver but do take into consideration specification/trim level:

Weights are also subject to manufacturing tolerances (EU Legislation allows 5% tolerance). Payload does not consider any additional options that a customer may order.

#### Roof loads

- Combo roof load should not exceed 100kg including the weight of the roof rack/carrier
- Vivaro roof load should not exceed 170kg including the weight of the roof rack/carrier
- Movano roof load should not exceed 200kg (150kg on H1 models) including the weight of the roof rack/carrier. H3 are not permitted to carry roof loads

#### Maximum towing weight

The maximum weight of any trailer and its load which may be towed within the limit of the vehicle's plated Gross Combination Weight (GCW). It is based on the ability of the vehicle – at full GCW – to restart on a 12% gradient, which is approximately 1 in 8.3, at sea level. At altitudes above 1500 metres, the engine output may drop with a corresponding reduction in towing capability. It is the operator's responsibility to ensure that the trailer noseweight does not cause the rear axle plated weight of the towing vehicle to be exceeded.

Always fit Vauxhall towing attachments and accessories available from your Vauxhall Commercial Vehicle Retailer. They are designed specifically for Vauxhall models and carry a 12-month warranty.

#### **Light Duty and Heavy Duty cycles**

For a Light Duty cycle (EC regulation 715/2007 with designation 'Euro 6') the emissions of the whole vehicle are evaluated whereas for Heavy Duty cycle (EC regulation 595/2009 with designation 'Euro VI') only the engine is bench tested. The requirement of which cycle is necessary is determined by the reference mass of the vehicle. In the case of Movano, reference mass calculations dictate that:

- N1 FWD and M1 FWD are approved as Light Duty
- N1 RWD, N2 RWD and M2 FWD are approved as Heavy Duty

#### Conversions

With Vivaro a new conversion portal is introduced. This significantly improves the transparency and response of all communication with body-builders, and converters:

#### www.converters-and-groupe-psa.com

This website contains complete technical guidelines necessary to convert Vauxhall commercial vehicles – Combo (K9), Vivaro (K0) and Movano (X62). All vital and fundamental information is now located in one place:

- Conversion Guidelines
- Technical Data
- 3D CAD (coming)
- WLTP guidance
- Body shell ordering

Additionally there is a new Q&A service for technical questions, and the new conversion approval process will also be managed through this portal.

Any converter of Vauxhall product should create an account on this portal including those using IVA as approval process. In fact WLTP will make this necessary.

### Commercial Vehicle Categories Differences between M1/N1 and M2/

N2 (Vehicles with GVW above 3500kg)

Category M: Passenger carriers

Category M1: Vehicles designed and constructed for the carriage of passengers and comprising no more than eight seats in addition to the driver's seat.

Category M2: Vehicles designed and constructed for the carriage of passengers, comprising more than eight seats in addition to the driver's seat, and having a maximum mass not exceeding 5 tonnes.

Category N: Goods vehicles

Category N1: Vehicles designed and constructed for the carriage of goods and having a maximum mass not exceeding 3.5 tonnes.

Category N2: Vehicles designed and constructed for the carriage of goods and having a maximum mass exceeding 3.5 tonnes but not exceeding 12 tonnes.

Specific differences, all M2/N2 require the following:

**Speed limiter:** All M2/N2 vehicles are legally required to be speed limited. M2 to 62mph and N2 to 56mph.

### **GLOSSARY OF TERMS**

Driver licence: Commercial vehicles with GVW greater than 3.5 tonnes have different license requirements. For any new drivers C1 category is necessary. Under some circumstances (social purposes for a non-commercial body) it is possible to drive a minibus without a D1 entitlement (Minibus) however eligibility for this exemption should be confirmed with DVSA.

**Driver CPC:** Driver Certificate of Professional Competence mandates 35 hours of periodic training every 5 years to maintain licence (from September 2014).

Tachograph: It is a legal requirement to administer the activities of drivers subject to the EU or AETR drivers' hours rules, and also record the vehicle's speed, distance and time. A Smart Card is required for digital tachograph and these are available from the DVLA. The tachograph of a new vehicle must be calibrated within two weeks of first registration.

Operator's Licence: This may also be required to ensure that vehicles are kept safe and in good condition at all times. Specifically for M2, PSV (public service vehicle) operator's licence is required. Exemptions in some circumstances may be permitted but this should always be confirmed with DVSA.

MOT Testing: M2/N2 must be tested each year, and vehicle presented with a completed Certificate of Conformity (CoC). This is available from Vauxhall (regdata@gm.com) or from converter in case of second-stage conversion.

#### **Conversions - WLTP**

There is a mandatory CO<sub>2</sub> target that comes into effect in 2020. There are specific targets for both cars and light commercial vehicles. With respect to LCVs, Vauxhall will be responsible for the CO<sub>2</sub> of complete converted vehicle, and defined Maxi-Pollutant Values must be respected. These values are:

- Mass in Running Order (kg)
- Frontal Surface (m²)
- Rolling Resistance Coefficient of tyres (kg/t)
- Air Inlet Surface to cool the engine (dm²)

Conversion Guidelines; Maxi-Pollutant Values and links to CO<sub>2</sub> calculator can all be found on the converter portal at www.converters-and-groupe-psa.com

Second-stage conversions based on a Euro 6D TEMP engine cannot be registered unless they have passed the CO<sub>2</sub> calculator. If Maxi-Pollutant values are not followed, then CO<sub>2</sub> calculation will fail and converted vehicle cannot be registered. It would be necessary then to change the conversion.

Process change: All vehicles with heavy duty engines to be ordered with WLTP (QYI/QXI/QWI)

- If RM>2610kg, CoC will reflect NEDC automatically
- In case of incomplete versions, at 2nd stage approval NEDC to be assumed if RM >2610kg

#### Movano engine selection

	Euro 6D Temp Road Load Matrix (RLM) FWD only	Euro 6D Temp Default Road Load FWD only	Euro VID WLTP RWD or FWD
	_	_	XYEP
Low – Manual	QJI 135	QMI 135	QWI 130
Middle – Manual	Q96 150	QZI 150	QXI 145
High – Manual	QVI 180	QUI 180	QYI 165
High – MTA	QBF 180	QFF 180	N/A
Minimum Reference Mass	_	_	2380
Maximum Reference Mass	2610	2840	2610
Maximum Front Area	No change allowed	7.48m²	8.23m <sup>2</sup>
Minimum air-intake area	0.155m <sup>2</sup>	0.155m <sup>2</sup>	0.155m <sup>2</sup>
Rolling Resistance	6.68 Kg/t	6.68 Kg/t	6.68 Kg/t

### FURTHER INFORMATION

### Vauxhall on-the-road recommended retail prices (RRP)

To eliminate uncertainty about hidden costs incurred when buying a new commercial vehicle, Vauxhall publishes on-the-road prices and these are shown in the pricing tables within this price guide. The prices shown are manufacturer's recommended retail prices (RRP) unless otherwise stated, exclusive of VAT (currently at a rate of 20% which may be payable). These prices include the recommended cost of number plates, delivery to a Vauxhall Retailer of £583.33 (£700.00 including VAT), 12 months' Government Vehicle Excise Duty\* and the DVLA new vehicle first registration fee of £55.00\*.

Please note: The RRP does not include fuel supplied by the Retailer, motor insurance or any other goods or services supplied by agreement between the Retailer and customer.

#### **Price protection for all Vauxhalls**

Order a new Vauxhall for build in the current model year (as confirmed by your Retailer) for delivery no more than three months in advance and the price you are quoted is the price you pay. This is irrespective of any subsequent price rises between placing your order and delivery of your new commercial vehicle, but you must take delivery as soon as the commercial vehicle is available. Vauxhall Motors Limited is not liable for price adjustments caused by Government changes in the rate of VAT (currently 20%), Vehicle Excise Duty, DVLA new vehicle first registration fee or by any other applicable legislation or regulations.

#### In the event of an accident...

Vauxhall Accident Management helps keep you mobile following an accident. Benefits include vehicle recovery, Vauxhall-approved repairs and contacting your insurer. For more details, visit www.vauxhall.co.uk/AccidentManagement

#### **Vehicle Excise Duty**

The amount of Vehicle Excise Duty (road fund licence) payable on new commercial vehicles varies depending on gross vehicle weight (GVW) and European standard emissions compliance, as shown below\*.

Up to 3500kg GVW	£275.00
Over 3500kg GVW	£165.00

<sup>\*</sup>Correct at time of publication.

#### **Customer Care Commitment**

For added peace of mind, Vauxhall has an innovative Customer Care Commitment\*\* that offers the following:

- Three-year vehicle warranty consisting of a oneyear/unlimited mileage manufacturer's warranty and a second and third year manufacturer's warranty with a 60,000 miles (Combo) and 100,000 miles (Vivaro and Movano) limitation
- Vauxhall Assistance for 12 months from first registration
- Five years' body panel anti-perforation warranty
- \*\*Warranty is only on vehicles sourced from Vauxhall Motors Limited. Terms and conditions apply – please see your Vauxhall Retailer for details.

#### **Vauxhall Assistance**

Vauxhall Assistance is provided Automatically with every new Vauxhall Commercial Vehicle for 12 months from first registration and covers everything from accidents, mechanical breakdown to flat tyres. With Vauxhall Assistance help is literally just a free<sup>†</sup> phone call away, 24 hours a day, 365 days a year!

<sup>†</sup>Mobile phone users will be charged at their standard tariff.

#### **Vauxhall Extended Warranty**

For complete peace of mind Vauxhall offers an extended warranty that can be purchased on an annual basis following the expiry of the original new vehicle warranty. It covers most mechanical

and electrical components. Terms and conditions apply, for further details please contact your local Vauxhall Retailer.

#### **Protecting the environment**

Our products are increasingly winning environmental awards, both through the use of more recycled materials and by becoming cleaner and more efficient. For information on Vauxhall's efforts to achieve an environmentally sustainable future, including information on Design for Recycling, take-back of End-of-Life Vehicles (ELVs), and the recycling of ELVs, see www.vauxhall.co.uk/recycling

#### **Van Business Centres**

Keeping your van on the road. We know how important your van is to you, that's why we're geared up to minimise your downtime.

Our nationwide Van Business Centres provide fast, convenient value for money servicing, repairs and MOTs.

- All work is carried out by Vauxhall trained technicians using only genuine parts
- No appointments are required for diagnosis and we offer a 'while you wait' service

We have all the expertise required and will spare no effort to get you back in business as soon as possible.

#### Vauxhall Service Plan

Vauxhall Retailers offer a great service for owners of all Vauxhall vehicles. Value for money, regular offers and free check-ups, combined with the peace of mind that comes from using Vauxhall-trained technicians and genuine parts, help keep your vehicle in peak condition at all times. Every Vauxhall Retailer supports our customer promise:

#### We are Vauxhall experts

- Fully Vauxhall-trained technicians
- We use Vauxhall approved diagnostic equipment and specialist tools
- Full access to Vauxhall repair databases and technical centres

#### We are transparent

 Our invoicing will clearly set out the work at the price agreed with no hidden extras

#### We are never beaten on price

 We will match any written like for like service/ repair quote from a local<sup>††</sup> competitor using genuine repair methods and parts

#### We are convenient

- Flexible booking times to suit you
- 'One-stop shop' for every type of Vauxhall service
- While you wait facility on stocked tyres, batteries and exhausts
- Free courtesy vehicle or local collection with annual services and warranty work

#### We are thorough

- 25 point safety check with any workshop visit
- No obligation advice on essential and nonessential work
- Free check for safety enhancements and upgrades to your vehicle and software
- Free 'Wash and Vac' with every annual service
- Free fitting of wipers and external bulbs with annual services
- <sup>††</sup>A radius of five miles/20 minutes from your Vauxhall Retailer.

#### For more product information

For further information on the Vauxhall range or location of your nearest Vauxhall Retailer please call **0345 600 1500**. Alternatively, details can be found on our website at www.vauxhall.co.uk

For more information call **0345** 600 1500

Discover the full Vauxhall range at vauxhall.co.uk

Join us online

The invoice price, including delivery to Retailer, factory-fitted options, accessories fitted by the Retailer and number plates, is subject to VAT. Some feature descriptions in this guide may refer to, and some illustrations may show, optional equipment not included in the standard delivery. The information contained in this guide was accurate at the time of publication. We reserve the right to make changes in design and equipment. Please note that Vauxhall Retailers are not the agents of Vauxhall Motors Limited and are not authorised to bind Vauxhall Motors Limited by any specific or implied undertaking or representation. It is advisable to ensure that your motor insurance policy provides adequate cover for additional fitted options and accessories. The colours in this guide are only approximate actual colours. Illustrated optional equipment is available at extra charge. Availability, technical features and equipment provided on our vehicles can vary by model. For precise information on the equipment provided on our vehicles, please contact your local Vauxhall Retailer.

