

E LCV Range

CONTENTS To find the information you want use the links below to navigate around the guide:

N A			Λ		
IVI	H		Δ	\mathbf{H}	$\left(\ \ \right)$

Range Highlights >

Models >

Prices, Weights,

Fuel Economy and Emissions >

Features/Options >

Exterior Colours >

Wheels and Tyres >

Specifications >

Dimensions >

Accessories >

NEW VIVARO

Range Highlights >

Models >

Prices, Weights,

Fuel Economy and Emissions >

Features/Options >

Exterior Colours >

Wheels and Tyres >

Specifications >

Dimensions >

Accessories >

NEW MOVANO

Range Highlights >

Prices, Weights,

Fuel Economy and Emissions >

Features/Options >

Exterior Colours >

Wheels and Tyres >

Specifications >

Dimensions >

Accessories >

GLOSSARY OF TERMS >

FURTHER INFORMATION >

COMBO CARGO RANGE HIGHLIGHTS



EDITION

OTR from £18,483.33*

Standard features include:

Infotainment:

- AM/FM/DAB digital radio, Bluetooth® audio streaming, Bluetooth® mobile phone portal, USB audio connection with 3.5-inch display
- Vauxhall Connect

Interior convenience/styling:

• Steering column adjustable for reach and rake

Exterior convenience/styling:

- Electrically adjustable/heated door mirrors
- Electrically operated front windows
- Nearside sliding side-access door L1 models
- Nearside and offside sliding side-access doors
 L2 models
- Twin solid rear doors
- Emergency tyre inflation kit
- Side-protection mouldings

Safety/security:

- Driver's airbag
- Anti-lock braking system
- Hill start assist
- Full-height steel bulkhead
- Daytime running lights
- Automatic lighting control
- Remote control central deadlocking
- Keyless entry and start standard on Automatic models
- Engine deadlock immobiliser
- Electronically protected audio equipment



DYNAMIC

OTR from £19,483.33*

Features over Edition:

Interior convenience/styling:

- Steering wheel mounted audio controls
- Air conditioning
- Driver's top-lidded glovebox
- Height-adjustable driver's seat
- Four-way adjustable passenger's seat
- Driver's seat with manual lumbar adjustment
- Electronic cruise control

Exterior convenience/styling:

Rear parking distance sensors

Security:

• Remote control security alarm system

4x4 (Edition) models** additionally feature:

- Selectable 4x4 drive system with viscous-coupling
- ECO front-wheel drive mode
- Increased ground clearance 185mm
- Underbody protection for engine, gearbox and fuel tank



SPORTIVE OTR from £20,558.33*

Features over Edition:

Infotainment:

- Multimedia audio system
- 8-inch colour touchscreen

Interior convenience/styling:

- Steering wheel mounted audio controls
- Air conditioning
- Driver's top-lidded glovebox
- Height-adjustable driver's seat
- Four-way adjustable passenger's seat
- Driver's seat with manual lumbar adjustment
- Electronic cruise control

Exterior convenience/styling:

- Rear parking distance sensors
- Body-colour front and rear bumpers
- Metallic paint
- 16-inch steel wheels with full-diameter wheel trims
- Front fog lights
- FlexCargo Pack

Security:

• Remote control security alarm system

Crew Van (Edition and Sportive) models additionally feature:

- Two-position moveable ladder frame bulkhead
- Three-seat second-row bench
- Lap and diagonal inertia-reel seatbelts
- Nearside and offside sliding side-access doors



ELITE

OTR from £22,683.33*

Features over Sportive:

Infotainment:

- Multimedia Navi Pro
- Satellite navigation system

Interior convenience/styling:

- Sight and Light Pack
- Vinyl load floor covering
- Surround rear vision

Exterior convenience/styling:

- Body-colour side-protection mouldings
- Body-colour door handles
- Body-colour sliding side-access door rail cover
- 16-inch alloy wheels
- Front and rear parking distance sensors
- Tyre pressure monitoring system

^{*}OTR price excluding VAT.

^{**}For specific warranty details see Combo 4x4 prices page.



VX_COMV_29785



L1 PANEL VAN ON-THE-ROAD PRICES			
EURO 6D (6.3)	OTR RRP exc. VA T	CO ₂ (g/km)	Insurance Group
Petrol			
2000 1.2 (110PS) Turbo Start/Stop	£18,533.33	123	29A
EURO 6D TEMP (6.2)			
Diesel			
2000 1.5 (75PS) Turbo D	£18,483.33	109	30A
2000 1.5 (100PS) Turbo D	£19,008.33	107	30A
2300 1.5 (75PS) Turbo D	£18,833.33	109	30A
2300 1.5 (100PS) Turbo D	£19,358.33	108	30A
2300 1.5 (130PS) Turbo D Start/Stop	£20,008.33	117	31A
2300 1.5 (130PS) Turbo D Start/Stop Automatic	£21,958.33	114	32A
2300 1.5 (130PS) Turbo D Start/Stop 4x4*	£36,163.33	144	tba
L2 PANEL VAN ON-THE-ROAD PRICES			
EURO 6D TEMP (6.2)			
Diesel			
2300 1.5 (100PS) Turbo D	£20,558.33	108	30A
2300 1.5 (130PS) Turbo D Start/Stop Automatic	£23,158.33	114	30A
2300 1.5 (130PS) Turbo D Start/Stop 4x4*	£37,363.33	144	tba

Please note: On-the-road recommended retail prices (RRP) include number plates and delivery to Retailer of £583.33, 12 months' Vehicle Excise Duty (£265.00) and new vehicle first registration fee of £55.00. Excludes fuel and insurance.

FEATURES

Infotainment:

- AM/FM/DAB digital radio
- Bluetooth® audio streaming
- Bluetooth® mobile phone portal
- USB audio connection
- Four speakers
- Vauxhall Connect

Interior convenience/styling:

- Steering column adjustable for reach and rake
- Full-width overhead storage shelf
- Four-way adjustable driver's seat
- Front passenger's seat with underseat storage

Exterior convenience/styling:

- Electrically adjustable/heated door mirrors
- Electrically operated front windows with one-touch facility
- Nearside sliding side-access door
- Twin solid rear doors
- Emergency tyre inflation kit
- Side-protection mouldings
- 15-inch steel wheels with centre caps (2000 models)
- 16-inch steel wheels with centre caps (2300 models)

- Driver's airbag
- Height-adjustable front lap and diagonal inertia-reel seatbelts
- Electronic stability programme with traction control
- Anti-lock braking system
- Full-height steel bulkhead
- Hill start assist
- Daytime running lights
- Remote control central deadlocking
- Keyless entry and start standard on Automatic models
- Engine deadlock immobiliser
- Electronically protected audio equipment

^{*}For specific warranty details see Combo 4x4 prices page.

DYNAMIC



L1 PANEL VAN ON-THE-ROAD PRICES			
EURO 6D TEMP (6.2)	OTR RRP exc. VAT	CO ₂ (g/km)	Insurance Group
Diesel			
2000 1.5 (75PS) Turbo D	£19,483.33	109	tba
2000 1.5 (100PS) Turbo D	£20,008.33	107	tba
2300 1.5 (75PS) Turbo D	£19,833.33	109	tba
L2 PANEL VAN ON-THE-ROAD PRICES	,		
EURO 6D TEMP (6.2)			
Diesel			
2300 1.5 (100PS) Turbo D	£21,558.33	117	tba

Please note: On-the-road recommended retail prices (RRP) include number plates and delivery to Retailer of £583.33, 12 months' Vehicle Excise Duty (£265.00) and new vehicle first registration fee of £55.00. Excludes fuel and insurance.

FEATURES

Infotainment:

- AM/FM/DAB digital radio
- Bluetooth® audio streaming
- Bluetooth® mobile phone portal
- USB audio connection
- Four speakers
- Vauxhall Connect

Interior convenience/styling:

- Steering column adjustable for reach and rake
- Full-width overhead storage shelf
- Steering wheel mounted audio controls
- Air conditioning
- Driver's top-lidded glovebox
- Electronic cruise control
- Steering wheel mounted audio controls
- Six-way adjustable driver's seat with manual lumbar adjustment and armrest
- Four-way adjustable front passenger's seat with underseat storage

Exterior convenience/styling:

- Electrically adjustable/heated door mirrors
- Electrically operated front windows with one-touch facility
- Nearside sliding side-access door
- Twin solid rear doors
- Rear parking distance sensors
- Emergency tyre inflation kit
- Side-protection mouldings
- 15-inch steel wheels with centre caps (2000 models)
- 16-inch steel wheels with centre caps (2300 models)

- Driver's airbag
- Height-adjustable front lap and diagonal inertia-reel seatbelts
- Electronic stability programme with traction control
- Anti-lock braking system
- Full-height steel bulkhead
- Hill start assist
- Daytime running lights
- Remote control central deadlocking
- Keyless entry and start standard on Automatic models
- Engine deadlock immobiliser
- Electronically protected audio equipment
- Remote control security alarm system

SPORTIVE



L1 PANEL VAN ON-THE-ROAD PRICES			
EURO 6D TEMP (6.2)	OTR RRP exc. VAT	CO ₂ (g/km)	Insurance Group
Diesel			
2000 1.5 (75PS) Turbo D	£20,558.33	109	tba
2000 1.5 (100PS) Turbo D	£21,083.33	106	30E
2000 1.5 (130PS) Turbo D Start/Stop Automatic	£23,123.33	114	30E
2300 1.5 (100PS) Turbo D	£21,433.33	108	28E
2300 1.5 (130PS) Turbo D Start/Stop	£22,083.33	117	tba
L2 PANEL VAN ON-THE-ROAD PRICES			
EURO 6D TEMP (6.2)			
Diesel			
2300 1.5 (100PS) Turbo D	£22,633.33	108	29A

Please note: On-the-road recommended retail prices (RRP) include number plates and delivery to Retailer of £583.33, 12 months' Vehicle Excise Duty (£265.00) and new vehicle first registration fee of £55.00. Excludes fuel and insurance.

FEATURES

Infotainment:

- Multimedia audio system
- 8-inch colour touchscreen
- AM/FM/DAB digital radio
- Bluetooth® audio streaming
- Bluetooth® mobile phone portal
- USB audio connection
- Four speakers
- Vauxhall Connect

Interior convenience/styling:

- Air conditioning
- Driver's top-lidded glovebox
- Six-way adjustable driver's seat with manual lumbar adjustment and armrest
- Four-way adjustable front passenger's seat
- Full-width overhead storage shelf
- Electronic cruise control
- Steering wheel mounted audio controls
- Steering column adjustable for reach and rake
- FlexCargo Manual models only
- Dual front passengers' fixed bench seat
- Fold-flat centre seat backrest with table
- Two-way foldable outer seat
- Load-through bulkhead
- Electric parking brake

Exterior convenience/styling:

- Electrically adjustable/heated door mirrors
- Electrically operated front windows with one-touch facility
- Front fog lights
- Nearside sliding side-access door
- Rear parking distance sensors
- Body-colour front and rear bumpers
- Twin solid rear doors
- Metallic paint
- 16-inch steel wheels with full-diameter wheel trims
- Emergency tyre inflation kit

- Driver's airbag
- Height-adjustable front lap and diagonal inertia-reel seatbelts
- Electronic stability programme with traction control
- Anti-lock braking system
- Full-height steel bulkhead
- Hill start assist
- Daytime running lights
- Remote control central deadlocking
- Remote control security alarm system
- Keyless entry and start standard on Automatic models
- Engine deadlock immobiliser
- Electronically protected audio equipment

ELITE



L1 PANEL VAN ON-THE-ROAD PRICES			
EURO 6D TEMP (6.2)	OTR RRP exc. VAT	CO ₂ (g/km)	Insurance Group
Diesel			
2000 1.5 (100PS) Turbo D	£22,683.33	106	29A
L2 PANEL VAN ON-THE-ROAD PRICES			
EURO 6D TEMP (6.2)			
Diesel			
2300 1.5 (100PS) Turbo D	£24,233.33	108	30A

Please note: On-the-road recommended retail prices (RRP) include number plates and delivery to Retailer of £583.33, 12 months' Vehicle Excise Duty (£265.00) and new vehicle first registration fee of £55.00. Excludes fuel and insurance.

FEATURES

Infotainment:

- Multimedia Navi Pro
- Fully integrated European sat nav system
- 8-inch colour touchscreen
- Voice control
- AM/FM/DAB digital radio
- Bluetooth® audio streaming
- Bluetooth® mobile phone portal
- USB audio connection
- Second USB charging connection
- Four speakers
- Vauxhall Connect

Interior convenience/styling:

- Air conditioning Driver's top-lidded glovebox
- Six-way adjustable driver's seat with manual lumbar adjustment and armrest
- Four-way adjustable front passenger's seat
- Full-width overhead storage shelf
- Electronic cruise control
- Steering wheel mounted audio controls
- Steering column adjustable for reach and rake
- Sight and Light Pack
- Vinyl load floor covering
- Surround rear vision
- FlexCargo
- Dual front passengers' fixed bench seat
- Fold-flat centre seat backrest with table
- Two-way foldable outer seat
- Load-through bulkhead
- Electric parking brake

Exterior convenience/styling:

- Electrically adjustable/heated door mirrors
- Electrically operated front windows with one-touch facility
- Nearside sliding side-access door
- Rear parking distance sensors
- Black door mirrors
- Body-colour side-protection mouldings
- Body-colour door handles
- Body-colour sliding side-access door rail cover
- Body-colour front and rear bumpers
- Front fog lights
- Twin solid rear doors
- Metallic paint
- 16-inch alloy wheels
- Front and rear parking distance sensors
- Tyre pressure monitoring system

- Driver's airbag
- Height-adjustable front lap and diagonal inertia-reel seatbelts
- Electronic stability programme with traction control
- Anti-lock braking system
- Daytime running lights
- Full-height steel bulkhead
- Hill start assist
- Remote control central deadlocking
- Remote control security alarm system
- Engine deadlock immobiliser
- Electronically protected audio equipment

CREW VAN



L2 CREW VAN EDITION ON-TH	IE-ROAD PRICES		
EURO 6D TEMP (6.2)	OTR RRP exc. VA T	CO ₂ (g/km)	Insurance Group
Diesel			
2300 1.5 (100PS) Turbo D	£21,558.33	111	30A
L2 CREW VAN SPORTIVE ON-	THE-ROAD PRICES		
EURO 6D TEMP (6.2)			
Diesel			
2300 1.5 (100PS) Turbo D	£23.123.33	111	29E

Please note: On-the-road recommended retail prices (RRP) include number plates and delivery to Retailer of £583.33, 12 months' Vehicle Excise Duty (£265.00) and new vehicle first registration fee of £55.00. Excludes fuel and insurance.

The Combo Crew Van is classified as a Commercial Vehicle (Category N). It is not pre-approved for VAT reclaimable status and it is advisable that customers consult their local HMRC Office or visit www.hmrc.gov.uk for further details

FEATURES

Infotainment:

- AM/FM/DAB digital radio
- Bluetooth® audio streaming
- Bluetooth® mobile phone portal
- USB audio connection
- Four speakers
- Vauxhall Connect

Interior convenience/styling:

- Steering column adjustable for reach and rake
- Full-width overhead storage shelf
- Four-way adjustable driver's seat
- Four-way adjustable, folding front passenger's seat
- Three-seat second-row bench
- Vinyl load floor covering

Exterior convenience/styling:

- Electrically adjustable/heated door mirrors
- Electrically operated front windows with one-touch facility
- Nearside and offside sliding side-access doors
- Twin solid rear doors
- Emergency tyre inflation kit
- Side-protection mouldings
- 16-inch steel wheels with centre caps

Safety/security:

- Driver's airbag
- Height-adjustable front lap and diagonal inertia-reel seatbelts
- Rear lap and diagonal seatbelts
- Electronic stability programme with traction control
- Anti-lock braking system
- Two-position moveable ladder frame bulkhead
- Hill start assist
- Daytime running lights
- Remote control central deadlocking
- Engine deadlock immobiliser
- Electronically protected audio equipment

SPORTIVE MODELS ADDITIONALLY FEATURE

Infotainment:

Multimedia audio system

- 8-inch colour touchscreen

Security:

• Remote control security alarm system

Interior convenience/styling:

- Steering wheel mounted audio controls
- Air conditioning
- Driver's top-lidded glovebox
- Height-adjustable driver's seat
- Manual lumbar adjustment
- Electronic cruise control

Exterior convenience/styling:

- Rear parking distance sensors
- Body-colour front and rear bumpers
- Metallic paint
- 16-inch steel wheels with full-diameter wheel trims

COMBO CARGO PANEL VAN PRICES/WEIGHTS

			Maximum		Plated we	eights (kg)		Distant Cyana		
	Pack Code	Minimum Mass (kg)*	indicative payload (kg)*	Gross Vehicle Weights (GVW) (kg)	Front axle	Rear axle	Towing weights (kg) Braked	Plated Gross Combination Weights (GCW) (kg)	Price (£) exc. VAT	On-the-road RRP (£) exc. VAT
L1 EDITION PANEL VAN EURO 6D (6.3)										
2000 1.2 (110PS) Start/Stop	DF05 EQ6W	1209	731	1940	1110	1075	1200	3140	17,630.00	18,533.33
L1 EDITION PANEL VAN EURO 6D TEMP (6.2)										
2000 1.5 (75PS) Turbo D	DF05 HF5W	1320	650	1970	1110	1075	1230	3200	17,580.00	18,483.33
2000 1.5 (100PS) Turbo D	DF05 HH5W	1320	665	1985	1200	1075	1350	3335	18,105.00	19,008.33
2300 1.5 (75PS) Turbo D	DF05 HF5Z	1320	1000	2320	1200	1400	880	3200	17,930.00	18,833.33
2300 1.5 (100PS) Turbo D	DF05 HH5Z	1347	998	2345	1200	1400	1000	3345	18,455.00	19,358.33
2300 1.5 (130PS) Turbo D Start/Stop	DF05 HG6Z	1368	1002	2370	1200	1400	1200	3500	19,105.00	20,008.33
2300 1.5 (130PS) Turbo D Start/Stop Automatic	DF05 HD8Z	1380	1000	2380	1200	1400	1000	3500	21,055.00	21,958.33
L1 DYNAMIC PANEL VAN EURO 6D TEMP (6.2)										
2000 1.5 (75PS) Turbo D	DF05 HF5Y	1320	650	1970	1110	1075	1230	3200	18,580.00	19,483.33
2000 1.5 (100PS) Turbo D	DF05 HH5Y	1320	665	1985	1200	1075	1350	3335	19,105.00	20,008.33
2300 1.5 (75PS) Turbo D	DF05 HF5X	1320	1000	2320	1200	1400	880	3200	18,930.00	19,833.33
L1 SPORTIVE PANEL VAN EURO 6D TEMP (6.2)										
2000 1.5 (75PS) Turbo D	DL05 HF5W	1320	650	1970	1110	1075	1230	3200	19,655.00	20,558.33
2000 1.5 (100PS) Turbo D	DL05 HH5W	1320	665	1985	1200	1075	1350	3335	20,180.00	21,083.33
2000 1.5 (130PS) Turbo D Start/Stop Automatic	DL05 HD8W	1376	654	2030	1200	1075	1350	3380	22,220.00	23,123.33
2300 1.5 (100PS) Turbo D	DL05 HH5Z	1347	998	2345	1200	1400	1000	3345	20,530.00	21,433.33
2300 1.5 (130PS) Turbo D Start/Stop	DL05 HG6Z	1347	998	2345	1200	1400	1000	3345	21,180.00	22,083.33

Please note: On-the-road recommended retail prices (RRP) include number plates and delivery to Retailer of £583.33, 12 months' Vehicle Excise Duty (£265.00) and new vehicle first registration fee of £55.00. Excludes fuel and insurance. Vauxhall Motors Limited reserves the right to change, amend or withdraw sales allowances and/or amend pricing at any point in time in anticipation of any tariffs, duties taxes or other costs that Vauxhall Motors believes may increase its cost of importation and/or supply of vehicles after the 31st December 2020.

All Combo Vans include BlueInjection. Vehicles with BlueInjection technology will need regular AdBlue® top-ups also between servicing requirements. An indicator integrated into the on-board computer will warn you when you need to top up. More information under www.vauxhall.co.uk/adblue. In accordance with regulations R (EC) No. 715/2007 and R (EC) No. 692/2008 (in the versions respectively applicable).

Gross plated weights (including axle weights) quoted on the vehicle plate are to UK plated weight specification and must never be exceeded. Unbraked towing weight 600kg - all models.

COMBO CARGO PANEL VAN PRICES/WEIGHTS

					Plated we	eights (kg)				
	Pack Code	Minimum Mass (kg)*	Maximum indicative payload (kg)*	Gross Vehicle Weights (GVW) (kg)	Front axle	Rear axle	Towing weights (kg) Braked	Plated Gross Combination Weights (GCW) (kg)	Price (£) exc. VAT	On-the-road RRP (£) exc. VAT
L1 ELITE PANEL VAN EURO 6D TEMP (6.2)										
2000 1.5 (100PS) Turbo D	DL05 HH5Y	1320	665	1985	1200	1075	1350	3335	21,780.00	22,683.33
L2 EDITION PANEL VAN EURO 6D TEMP (6.2)										'
2300 1.5 (100PS) Turbo D	DF05 HH51	1402	953	2355	1200	1400	1000	3355	19,655.00	20,558.33
2300 1.5 (130PS) Turbo D Start/Stop Automatic	DF05 HD81	1430	950	2380	1200	1400	1000	3380	22,255.00	23,158.33
L2 DYNAMIC PANEL VAN EURO 6D TEMP (6.2)			'							'
2300 1.5 (100PS) Turbo D	DF05 HH5X	1402	953	2355	1200	1400	1000	3355	20,655.00	21,558.33
L2 SPORTIVE PANEL VAN EURO 6D TEMP (6.2)			,							
2300 1.5 (100PS) Turbo D	DL05 HH51	1402	953	2355	1200	1400	1000	3355	21,730.00	22,633.33
L2 ELITE PANEL VAN EURO 6D TEMP (6.2)										
2300 1.5 (100PS) Turbo D	DL05 HH5X	1402	953	2355	1200	1400	1000	3355	23,330.00	24,233.33

Please note: On-the-road recommended retail prices (RRP) include number plates and delivery to Retailer of £583.33, 12 months' Vehicle Excise Duty (£265.00) and new vehicle first registration fee of £55.00. Excludes fuel and insurance. Vauxhall Motors Limited reserves the right to change, amend or withdraw sales allowances and/or amend pricing at any point in time in anticipation of any tariffs, duties taxes or other costs that Vauxhall Motors believes may increase its cost of importation and/or supply of vehicles after the 31st December 2020.

All Combo Vans include BlueInjection. Vehicles with BlueInjection technology will need regular AdBlue® top-ups also between servicing requirements. An indicator integrated into the on-board computer will warn you when you need to top up. More information under www.vauxhall.co.uk/adblue. In accordance with regulations R (EC) No. 715/2007 and R (EC) No. 692/2008 (in the versions respectively applicable).

Gross plated weights (including axle weights) quoted on the vehicle plate are to UK plated weight specification and must never be exceeded. Unbraked towing weight 600kg - all models.

COMBO CARGO CREW VAN PRICES/WEIGHTS

					Plated w	eights (kg)				
	Pack Code	Minimum Mass (kg)*	Maximum indicative payload (kg)*	Gross Vehicle Weights (GVW) (kg)	Front axle	Rear axle	Towing weights (kg) Braked	Plated Gross Combination Weights (GCW) (kg)	Price (£) exc. VAT	On-the-road RRP (£) exc. VAT
L2 EDITION CREW VAN EURO 6D TEMP (6.	.2)									_
2300 1.5 (100PS) Turbo D	DMC5 HH51	1475	900	2375	1200	1400	1050	3425	20,655.00	21,558.33
L2 SPORTIVE CREW VAN EURO 6D TEMP	(6.2)									
2300 1.5 (100PS) Turbo D	DMC5 HH5X	1475	900	2375	1200	1400	1050	3425	22,220.00	23,123.33

Please note: On-the-road recommended retail prices (RRP) include number plates and delivery to Retailer of £583.33, 12 months' Vehicle Excise Duty (£265.00) and new vehicle first registration fee of £55.00. Excludes fuel and insurance. Vauxhall Motors Limited reserves the right to change, amend or withdraw sales allowances and/or amend pricing at any point in time in anticipation of any tariffs, duties taxes or other costs that Vauxhall Motors believes may increase its cost of importation and/or supply of vehicles after the 31st December 2020.

VAT reclaimable status requires a minimum 1-tonne payload for Crew Vans in accordance with HMRC guidance. Crew Vans with a payload of less than 1-tonne may be eligible for VAT reclaimable status, subject to further HMRC assessment. Customers are advised to consult their local HMRC office or visit https://www.gov.uk/government/organisations/hm-revenue-customs for further details in relation to VAT reclaimable status. Payload calculations should take into consideration local UK Specification and Trim Level. Ordered options may also impact payload.

All Combo Vans include BlueInjection. Vehicles with BlueInjection technology will need regular AdBlue® top-ups also between servicing requirements. An indicator integrated into the on-board computer will warn you when you need to top up. More information under www.vauxhall.co.uk/adblue. In accordance with regulations R (EC) No. 715/2007 and R (EC) No. 692/2008 (in the versions respectively applicable).

Gross plated weights (including axle weights) quoted on the vehicle plate are to UK plated weight specification and must never be exceeded. Unbraked towing weight 600kg - all models.

COMBO CARGO 4X4 PRICES/WEIGHTS

					Plated we	eights (kg)				
	Pack Code	Minimum Mass (kg)*	Maximum indicative payload (kg)*	Gross Vehicle Weights (GVW) (kg)	Front axle	Rear axle	Towing weights (kg) Braked	Plated Gross Combination Weights (GCW) (kg)	Price (£) exc. VAT	On-the-road RRP (£) exc. VAT
L1 EDITION PANEL VAN EURO 6D TEMP (6.2)			'							
2300 1.5 (130PS) Turbo D Start/Stop 4x4	DF05 HG6Y	1478	892	2370	1200	1400	1200	3500	35,260.00	36,163.33
L2 EDITION PANEL VAN EURO 6D TEMP (6.2)										
2300 1.5 (130PS) Turbo D Start/Stop 4x4	DF05 HG6X	1532	848	2380	1200	1400	1200	3500	36,460.00	37,363.33

Combo 4x4

Combo 4x4 is an approved 3rd party conversion that is included in this guide for ease of ordering:

- Converter warranty is 3 years/60k miles and is equivalent to base vehicle
- Oil servicing transfer box/rear axle 16k miles or 2 years

For Aftersales/Warranty information

Contact: assistance@dangel.com or +33 3 89 38 98 89

Please note: On-the-road recommended retail prices (RRP) include number plates and delivery to Retailer of £583.33, 12 months' Vehicle Excise Duty (£265.00) and new vehicle first registration fee of £55.00. Excludes fuel and insurance. Vauxhall Motors Limited reserves the right to change, amend or withdraw sales allowances and/or amend pricing at any point in time in anticipation of any tariffs, duties taxes or other costs that Vauxhall Motors believes may increase its cost of importation and/or supply of vehicles after the 31st December 2020.

All Combo Vans include BlueInjection. Vehicles with BlueInjection technology will need regular AdBlue® top-ups also between servicing requirements. An indicator integrated into the on-board computer will warn you when you need to top up. More information under www.vauxhall.co.uk/adblue. In accordance with regulations R (EC) No. 715/2007 and R (EC) No. 692/2008 (in the versions respectively applicable).

Gross plated weights (including axle weights) quoted on the vehicle plate are to UK plated weight specification and must never be exceeded. Unbraked towing weight 600kg - all models.

COMBO CARGO FUEL ECONOMY/EMISSIONS

	NEDC F	uel economy mpg (litres	/100km)#		WLTP Fuel economy mpg (litres/100km)##				
					Combined	Combined	CO ₂ (g/km)##	
	Urban	Extra-urban	Combined	CO₂ (g/km)#	Low	High	High	Low	
L1 EDITION PANEL VAN EURO 6D (6.3)	·							•	
2000 1.2 (110PS) Turbo Start/Stop	44.8 (6.3)	57.6 (4.9)	52.3 (5.4)	123	44.0 (6.4)	51.0 (5.5)	160	145	
L1 EDITION PANEL VAN EURO 6D TEMP (6.2)	·			•					
2000 1.5 (75PS) Turbo D	62.7 (4.5)	72.4 (3.9)	68.8 (4.1)	109	49.5 (5.7)	53.3 (5.3)	150	139	
2000 1.5 (100PS) Turbo D	65.6 (4.3)	72.4 (3.9)	68.8 (4.1)	107	46.3 (6.1)	54.3 (5.2)	160	137	
2300 1.5 (75PS) Turbo D	62.7 (4.5)	72.4 (3.9)	68.8 (4.1)	109	49.5 (5.7)	53.3 (5.3)	150	139	
2300 1.5 (100PS) Turbo D	64.2 (4.4)	72.4 (3.9)	68.8 (4.1)	108	46.3 (6.1)	54.3 (5.2)	160	137	
2300 1.5 (130PS) Turbo D Start/Stop	55.3 (5.1)	70.6 (4.0)	64.2 (4.4)	117	44.1 (6.4)	50.4 (5.6)	168	146	
2300 1.5 (130PS) Turbo D Start/Stop Automatic	61.4 (4.6)	68.6 (4.1)	65.6 (4.3)	114	42.8 (6.6)	48.7 (5.8)	173	152	
2300 1.5 (130PS) Turbo D Start/Stop 4x4	46.6 (6.1)	55.2 (5.1)	51.7 (5.5)	144	-	41.3 (6.8)	179	_	
L1 DYNAMIC PANEL VAN EURO 6D TEMP (6.2)									
2000 1.5 (75PS) Turbo D	62.7 (4.5)	72.4 (3.9)	68.8 (4.1)	109	49.5 (5.7)	53.3 (5.3)	150	139	
2000 1.5 (100PS) Turbo D	65.6 (4.3)	72.4 (3.9)	68.8 (4.1)	107	46.3 (6.1)	54.3 (5.2)	160	137	
2300 1.5 (75PS) Turbo D	62.7 (4.5)	72.4 (3.9)	68.8 (4.1)	109	49.5 (5.7)	53.3 (5.3)	150	139	

For fuel economy and CO₂ two sets of data are provided. All engines are validated to emissions standard Euro 6D Temp (6.2) which uses the newer WLTP cycle. This cycle is intended to be a closer representation to economy achieved in the real world and is included for this transparency. NEDC figures are not from the older cycle but in fact are a derived back-correlation calculation from the WLTP test data. Some systems and protocols such as the 2020 CO₂ target will use this figure, and hence it is included for this, and also to enable comparison to outgoing models.

#Fuel consumption and CO₂ emission data are determined using the Worldwide harmonised Light vehicles Test Procedure (WLTP), and the relevant values are translated back to allow the comparability into NEDC, according to regulations R (EC) No. 715/2007, R (EU) No. 2017/1153 and R (EU) No. 2017/1151. The values do not take into account in particular use and driving conditions, equipment or options and may vary depending on the format of tyres. For more information on official fuel consumption and CO₂ emission values, please read the guidelines at http://vanfueldata.dft.gov.uk/

^{##}Fuel consumption and CO₂ emission data are determined according to the WLTP test cycle. Full data relating to WLTP test cycles can be found at: www.vauxhall.co.uk/wltp

COMBO CARGO FUEL ECONOMY/EMISSIONS

	NEDC F	uel economy mpg (litres	s/100km)#		WLTP Fuel econom	#		
					Combined	Combined High		g/km)##
	Urban	Extra-urban	Combined	CO ₂ (g/km)#			High	Low
L1 SPORTIVE PANEL VAN EURO 6D TEMP (6.2)								
2000 1.5 (75PS) Turbo D	62.7 (4.5)	72.4 (3.9)	68.8 (4.1)	109	49.5 (5.7)	53.3 (5.3)	150	139
2000 1.5 (100PS) Turbo D	65.6 (4.3)	74.3 (3.8)	70.6 (4.0)	106	46.3 (6.1)	54.3 (5.2)	160	137
2000 1.5 (130PS) Turbo D Start/Stop Automatic	61.4 (4.6)	68.6 (4.1)	65.6 (4.3)	114	42.8 (6.6)	48.7 (5.8)	173	152
2300 1.5 (100PS) Turbo D	64.2 (4.4)	72.4 (3.9)	68.8 (4.1)	108	46.3 (6.1)	54.3 (5.2)	160	137
2300 1.5 (130PS) Turbo D Start/Stop	55.3 (5.1)	70.6 (4.0)	64.2 (4.4)	117	44.1 (6.4)	50.4 (5.6)	168	146
L1 ELITE PANEL VAN EURO 6D TEMP (6.2)								
2000 1.5 (100PS) Turbo D	65.5 (4.3)	74.3 (3.8)	70.6 (4.0)	106	46.3 (6.1)	54.3 (5.2)	160	137

For fuel economy and CO₂ two sets of data are provided. All engines are validated to emissions standard Euro 6D Temp (6.2) which uses the newer WLTP cycle. This cycle is intended to be a closer representation to economy achieved in the real world and is included for this transparency. NEDC figures are not from the older cycle but in fact are a derived back-correlation calculation from the WLTP test data. Some systems and protocols such as the 2020 CO₂ target will use this figure, and hence it is included for this, and also to enable comparison to outgoing models.

#Fuel consumption and CO₂ emission data are determined using the Worldwide harmonised Light vehicles Test Procedure (WLTP), and the relevant values are translated back to allow the comparability into NEDC, according to regulations R (EC) No. 715/2007, R (EU) No. 2017/1153 and R (EU) No. 2017/1151. The values do not take into account in particular use and driving conditions, equipment or options and may vary depending on the format of tyres. For more information on official fuel consumption and CO₂ emission values, please read the guidelines at http://vanfueldata.dft.gov.uk/

^{##}Fuel consumption and CO₂ emission data are determined according to the WLTP test cycle. Full data relating to WLTP test cycles can be found at: www.vauxhall.co.uk/wltp

COMBO CARGO FUEL ECONOMY/EMISSIONS

	NEDC F	uel economy mpg (litres		WLTP Fuel economy mpg (litres/100km				
					Combined	Combined	CO ₂	(g/km)##
	Urban	Extra-urban	Combined	CO ₂ (g/km)#	Low	High	High	Low
L2 EDITION PANEL VAN EURO 6D TEMP (6.2)	·							
2300 1.5 (100PS) Turbo D	64.2 (4.4)	72.4 (3.9)	68.8 (4.1)	108	46.3 (6.1)	54.3 (5.2)	160	137
2300 1.5 (130PS) Turbo D Start/Stop Automatic	61.4 (4.6)	68.6 (4.1)	65.6 (4.3)	114	42.8 (6.6)	48.7 (5.8)	173	152
2300 1.5 (130PS) Turbo D Start/Stop 4x4	46.6 (6.1)	55.2 (5.1)	51.7 (5.5)	144	_	41.3 (6.8)	179	_
L2 DYNAMIC PANEL VAN EURO 6D TEMP (6.2)								
2300 1.5 (100PS) Turbo D	64.2 (4.4)	72.4 (3.9)	68.8 (4.1)	108	46.3 (6.1)	54.3 (5.2)	160	137
L2 SPORTIVE PANEL VAN EURO 6D TEMP (6.2)								
2300 1.5 (100PS) Turbo D	64.2 (4.4)	72.4 (3.9)	68.8 (4.1)	108	46.3 (6.1)	54.3 (5.2)	160	137
L2 LIMITED EDITION NAV PANEL VAN EURO 6D TEMP (6.2)							
2300 1.5 (100PS) Turbo D	64.2 (4.4)	72.4 (3.9)	68.8 (4.1)	108	46.3 (6.1)	54.3 (5.2)	160	137
L2 EDITION CREW VAN EURO 6D TEMP (6.2)								
2300 1.5 (100PS) Turbo D	62.7 (4.5)	70.6 (4.0)	67.2 (4.2)	111	46.3 (6.1)	54.3 (5.2)	160	137
L2 SPORTIVE CREW VAN EURO 6D TEMP (6.2)						-		,
2300 1.5 (100PS) Turbo D	62.7 (4.5)	70.6 (4.0)	67.2 (4.2)	111	46.3 (6.1)	54.3 (5.2)	160	137

For fuel economy and CO₂ two sets of data are provided. All engines are validated to emissions standard Euro 6D Temp (6.2) which uses the newer WLTP cycle. This cycle is intended to be a closer representation to economy achieved in the real world and is included for this transparency. NEDC figures are not from the older cycle but in fact are a derived back-correlation calculation from the WLTP test data. Some systems and protocols such as the 2020 CO₂ target will use this figure, and hence it is included for this, and also to enable comparison to outgoing models.

#Fuel consumption and CO₂ emission data are determined using the Worldwide harmonised Light vehicles Test Procedure (WLTP), and the relevant values are translated back to allow the comparability into NEDC, according to regulations R (EC) No. 715/2007, R (EU) No. 2017/1153 and R (EU) No. 2017/1151. The values do not take into account in particular use and driving conditions, equipment or options and may vary depending on the format of tyres. For more information on official fuel consumption and CO₂ emission values, please read the guidelines at http://vanfueldata.dft.gov.uk/

^{##}Fuel consumption and CO₂ emission data are determined according to the WLTP test cycle. Full data relating to WLTP test cycles can be found at: www.vauxhall.co.uk/wltp

DRIVER ASSISTANCE	Option code	Edition	Dynamic	Sportive	Elite	Price (£) exc. VAT	Price (£) inc. VAT
Parking brake • Floor-mounted handbrake lever – Sportive automatic models only.		•	•	•			
• Electronic parking brake – Standard on Sportive manual models only.				•	•		
Electronic cruise control with speed limiter	K33	0	•	•	•	150.00	180.00
Adaptive Cruise Control with speed limiter and intelligent speed adaptation – Diesel manual models. Only available in conjunction with Winter and Safety Pack.	K38			0		250.00	300.00
Parking sensors • Rear parking distance sensors • Audible warning	UD7	0	•	•	•	200.00	240.00
• Front and rear parking distance sensors – Not available on Crew Van.	UD5		0	0	•	400.00	480.00
Surround rear vision – Only available with front fog lights and front/rear parking distance sensors. Not available on Crew Van.	UL3		0	0	•	500.00	600.00
Rear view camera for Park assistance – Only available with front fog lights and front/rear parking distance sensors. Not available on Crew Van.	UVC	0	0	0		250.00	300.00
Sight and Light Pack							
 High beam assist • Rain-sensitive windscreen wipers • 3.5-inch colour information display – Includes driver drowsiness indicator. Automatic anti-dazzle rear-view mirror – Included when glazed rear doors are ordered. Standard on Automatic models. 	CWX			0	•	175.00	210.00

DRIVER ASSISTANCE CONTINUED	Option code	Edition	Dynamic	Sportive	Elite	Price (£) exc. VAT	Price (£) inc. VAT
Head-up display • Navigation directions • Speedometer • Rev counter • Set speed of cruise control and speed limiter • Forward collision alert – Only available in conjunction with optional audio units.	UV6			0	0	300.00	360.00
Construction Pack with IntelliGrip	_						
Improved protection and grip with engine sump guard/shield and Michelin Latitude Tour Mud and Snow tyres. IntelliGrip traction control is designed to increase grip in difficult conditions without the additional weight of a conventional four-wheel drive system. It's an innovative grip control system that provides improved traction on certain terrain and conditions through a combination of optimised torque distribution and limited wheel spin, managed through the electronic stability programme.	HMG (includes PS4)	0	0			930.00	1,116.00
 Underride protection • 215/65 R16 tyres • Increased chassis height (+30mm) IntelliGrip: A choice of five selectable modes to suit the driving conditions: ESP on, ESP off, snow, mud, sand Not available on 4x4 models. 							

SAFETY	Option code	Edition	Dynamic	Sportive	Elite	Price (£) exc. VAT	Price (£) inc. VAT
Driver/passenger airbags • Driver's airbag		•	•	•	•		
• Driver and front passenger's airbag – Standard on Automatic models.	AK5	0	0	0	0	120.00	144.00
• Driver and front passenger's side-impact airbags	AJ7	0	0	0	0	390.00	468.00
• Driver and front passenger's side-impact and curtain airbags – Not available on Crew Van.	AKB	0	0	0	0	490.00	588.00
 Seatbelts Height-adjustable lap and diagonal inertia-reel front seatbelts • Three lap and diagonal inertia-reel rear seatbelts (Crew Van) Front body-lock diagonal seatbelt pretensioner system – Tightens the seatbelt during the early stages of a frontal impact. Drivers and front passenger's lap belt pretensioner system Front seatbelt force limiters – Reduces potential upper body injuries during a frontal impact. Anti-submarining ramps in front seats – Help prevent occupants sliding underneath the lap belt during a collision. 		•	•	•	•		
Child safety • Deactivation switch for front passenger's front and side-impact airbags (when specified) – Permits the safe use of a child seat in the front passenger seat.							
Driver/passenger safety • Energy-absorbing steering column • Side-impact protection beams • Reinforced passenger safety cell • Deformation zones front and rear		•	•	•	•		
 Braking and stability Electronic stability programme • Anti-lock braking system • Corner stability control • Traction control • Hill start assist Engine drag torque control – Improves directional stability by preventing the driven wheels from locking on slippery surfaces under the influence of engine braking. • Emergency brake assist • Electronic brakeforce distribution 		•	•	•	•		
Tyre pressure • Deflation detection system	NNO	0	0	0	•	185.00	222.00
Overload indicator Prevents risk of overloading. Avoids risk of a fine for exceeding the load limit. – Not available on 4x4 or Crew Van models.	J89	0	0	0	0	260.00	312.00

lacktriangle = Standard equipment. \bigcirc = Optional at extra cost. \square = Only available when passenger's airbag options are specified.

SAFETY CONTINUED	Option code	Edition	Dynamic	Sportive	Elite	Price (£) exc. VAT	Price (£) inc. VAT
Bulkhead • Full-height steel bulkhead – Sportive and Elite models include load-through facility.		•	•	•	•		
Full-height steel bulkhead with window – Panel V an.	AX9	0	0			175.00	210.00
Two-position moveable ladder frame bulkhead – Crew Van.		•		•			
Safety Pack - Standard on Automatic models. Requires electronic cruise control or adaptive cruise control with speed limiter and intelligent speed adaptation. Not available on 4x4 models.							
Front camera system A range of class-leading driver assistance and safety features are controlled by the front camera system.							
Lane keep assist with lane departure warning							
If the driver has not actively steered or signalled, the lane departure warning system provides gentle steering correction and warns when the vehicle moves outside of lane markings at speeds above 40mph.							
• Warning light in instrument cluster • Audible warning • Facia on/off switch							
Speed sign recognition							
Detects and then displays speed limits, reducing uncertainty and the risk of speeding.	B26	0	0	0	0	684.00	820.80
Driver drowsiness system The system monitors driving time and driving behaviour to help prevent accidents caused by tiredness.							
Forward collision alert							
The system operates Automatically from 3mph and gives an audible warning as well as a visual warning when approaching another vehicle too quickly.							
Automatic emergency braking with pedestrian detection							
The system works Automatically in conjunction with forward collision alert, at speeds between 3mph and 70mph, and detects both vehicles and pedestrians. If no avoiding action is taken by the driver, at speeds below 19mph the system Automatically slows the vehicle to a full stop with emergency braking of 0.9g. At speeds from 19mph to 70mph it brakes Automatically to reduce speed by a maximum of 30mph – to reduce speed even further the driver must brake him/herself. The operational speed range of the system depends on the detected obstacle (mobile target: from 3 to 53mph; fixed target: from 3 to 70mph; pedestrian: from 3 to 37mph). Vauxhall driver assistance systems are intended to support the driver within the system-imminent limitations. The driver remains responsible for the driving task.							

SECURITY	Option code	Edition	Dynamic	Sportive	Elite	Price (£) exc. VAT	Price (£) inc. VAT
Standard security features							
 Electronically protected audio equipment • Engine deadlock immobiliser Visible Vehicle Identification Number (VIN) • Locking wheel bolts for alloy wheels (where fitted) 		•	•	•	•		
Remote control central locking							
Operates on all doors and fuel filler flap		•	•	•	•		
 Driver's internal central locking activation switch Two folding keys, each with integral remote control function 							
Remote control security alarm system							
• Remote control – Operates in conjunction with central locking.							
 Bonnet protection – Prevents access to the engine bay. Visible security LED on facia 							
• Visible security LED on facia • Load area protection – Monitors the load compartment preventing access.	PS6	0				150.00	180.00
• Door protection – Monitors the position of all doors.							
• Ultrasonic intrusion sensor • Power alarm sounder							
• Vehicle theft attempt and diagnostic indication – Shows in the display any attempt to enter or steal the vehicle during driver absence.							

DRIVER INFORMATION	Option code	Edition	Dynamic	Sportive	Elite	Price (£) Price (£) exc. VAT inc. VAT
Instrumentation • Speedometer • Rev counter • Fuel gauge with low fuel level warning light • Water temperature gauge with warning light • Shift-up indication light (manual models only) – Indicates when to change gear for optimum fuel economy.		•	•	•	•	
Driver information display Centrally located in instrument cluster. • Displays trip computer data • Total mileage • Service-due indicator		•	•	•	•	
Multi-function trip computer Displayed on driver information display. • Trip mileage • Vehicle range based on remaining fuel • Average speed • Average fuel economy • Instantaneous fuel economy		•	•	•	•	
Central facia display Format dependent on infotainment unit. • Audio information • Digital clock with Automatic RDS time adjustment • Outside air temperature with ice warning function • Additional features dependent on infotainment unit – See infotainment for details.		•	•	•	•	

SEATING AND COMFORT	Option code	Edition	Dynamic	Sportive	Price (£) Price (£) exc. VAT inc. VAT
Adjustable steering column • Reach and rake-adjustable steering column		•	•	•	
Driver's seat 4-way adjustable. • Reach • Backrest recline		•			
Driver's seat 6-way adjustable. • Height • Reach • Manual lumbar adjustment • Armrest	A2V	0	•	•	• 125.00 15 0.00
Front passenger's seat 4-way adjustable. • Reach • Backrest recline • Manual lumbar adjustment			•	•	
Front passenger's seat • Fixed • Underseat storage		•			
Front passenger's seat – Crew Van models. 4-way adjustable and foldable. • Reach • Backrest recline		•		•	
Second-row – Crew Van models. • Three-person layout • 60/40 split-folding rear seat • Fold and tumble facility • Height-adjustable and removable head restraints		•		•	
Seat trim • Mistral Grey with Curitiba fabric seat trim inserts		•	•	•	

SEATING AND COMFORT CONTINUED	Option code	Edition	Dynami	Sportiv	Elite	Price (£) exc. VAT	Price (£) inc. VAT
FlexCargo Pack							
Panel Van. • Dual front passengers' fixed bench seat • Fold-flat centre seat backrest with table • Two-way foldable outer seat • Load-through bulkhead • Electric parking brake • 'Seatbelt unfastened' audible warning and warning light – Manual models only. Includes 6-way adjustable driver's seat on Edition models.	AYW	0	0	•	•	612.00	734.44
FlexCargo Glazed Pack							
Panel Van. • Dual front passengers' fixed bench seat • Fold-flat centre seat backrest with table • Two-way foldable outer seat • Load-through glazed bulkhead • Electric parking brake • 'Seatbelt unfastened' audible warning and warning light - Manual models only. Available only when glazed rear door option is specified. Includes 6-way adjustable driver's seat on Edition models.	AYV	0	0			690.00	828.00

HEATING AND VENTILATION	Option code	Edition	Dynamic	Sportive	Elite	Price (£) exc. VAT	Price (£) inc. VAT
Cab heating • Six-speed fan • Illuminated controls • Four adjustable facia vents		•	•	•	•		
• Windscreen demist vents • Side window demist vents							
Air conditioning							
 Air recirculation facility Cabin particulate filter – Removes dust, airborne particles and pollen. 	C60	0	•	•	•	600.00	720.00
Electronic climate control including air conditioning							
 Dual-zone control - allowing different temperature settings for driver and front passenger. Advanced predictive logic control system using sun sensors Partial air recirculation - faster warm up/cool down. Cabin particulate filter - removes dust, airborne particles and pollen. Automatic air direction and fan speed with manual override • LCD temperature display Illuminated controls Only available when the Sight and Light Pack is specified. 	CJ2			0	0	200.00	240.00
INTERIOR CONVENIENCE AND STORAGE							
Mirrors							
 Dipping rear-view mirror – When glazed bulkhead and rear doors are specified. Driver's and front passenger's sunvisors Vanity mirror on rear of driver's sunvisor 		•	•	•	•		
Front compartments							
 Two facia-mounted drinks holders Two drinks holders in centre console Large open storage pocket behind infotainment screen Small open storage compartment behind gear lever Two large and two small open door pockets 		•	•	•	•		
 Open storage compartment below glovebox Full-width overhead storage shelf with ambient lighting 							

LOAD AREA	Option code	Edition	Dynamic	Sportive	Elite	Price (£) exc. VAT	Price (£) inc. VAT
Load floor covering – Panel Van only.	CRJ	0	0	0	0	180.00	216.00
 Plywood load floor covering Vinyl load floor covering – Standard on Crew Van models. 	CDV					60.00	72.00
	CRK	0	0	0		60.00	72.00
Illuminated load area				•			
Fixed floor-mounted load restraint lashing eyes – Six.		•	•	•	•		
LED illuminated load area – Panel Van only.	8G8	0	0	0	0	200.00	240.00
Side access - Unglazed.							
• Nearside sliding side-access door – L1 models.							
Nearside and offside sliding side-access doors – Standard on L2 and Crew Van models.	CVM	0	0	0	0	220.00	264.00
Side access – Glazed. Panel Van only.							
 Fixed window in nearside sliding side-access door Fixed window in opposite panel L1 models. 	BSB	0	0	0	0	320.00	384.00
Side access – Glazed. Panel Van only.							
 Offside sliding side-access door Fixed window in nearside sliding side-access door Fixed window in offside sliding side-access door L1 models. 	BSA	0	0	0	0	540.00	648.00
Side access - Glazed. Panel Van only.							
 Fixed window in nearside sliding side-access door Fixed window in offside sliding side-access door L2 models. 	BSB	0	0	0	0	320.00	384.00
Rear access - Unglazed.							
• Twin solid rear doors							
Rear access – Glazed.	J1X	0	0	0	0	160.00	192.00
• Twin glazed rear doors – Only available with glazed bulkhead options.						100.00	132.00

INFOTAINMENT	Option code	Edition	Dynamic	Sportive	Elite	Price (£) exc. VAT	Price (£) inc. VAT
Radio Onboard features: • AM/FM stereo radio • DAB Digital radio • RDS with Traffic Programme • 20 watts per channel output • Four speakers Media connections: • USB connection with iPod control • Bluetooth® A2DP audio streaming (Advanced Audio Distribution Profile) Mobile phone portal: • Bluetooth® connectivity • Handsfree calls via steering wheel controls • Vehicle microphone		•	•				
Multimedia Onboard features: • 8-inch colour touchscreen • AM/FM stereo radio with 25 station presets • DAB Digital radio • RDS with Traffic Programme • 20 watts per channel output • Four speakers Media connections: • USB connection with iPod control • Bluetooth® A2DP audio streaming (Advanced Audio Distribution Profile) Mobile phone portal: • Bluetooth® connectivity • Handsfree calls via steering wheel controls • Vehicle microphone	iO5	0	0			400.00	480.00
 Phone book access – Contacts/last calls/missed calls etc. are mirrored on the display and are easily navigated using the touchscreen (features dependent on mobile phone). Smartphone interface: Apple CarPlay™ Android Auto™ – Smartphone projection that allows operations via voice command, touchscreen and buttons to control apps and music playback. 							

INFOTAINMENT CONTINUED	Option code	Edition	Dynamic	Sportive	Elite	Price (£) exc. VAT	Price (£) inc. VAT
Multimedia Navi Pro – Requires electronic cruise control or adaptive cruise control with speed limiter and intelligent speed adaptation. Onboard features: • 8-inch colour touchscreen • AM/FM stereo radio with 25 station presets • DAB Digital radio • RDS with Traffic Programme • 20 watts per channel output • Four speakers Navigation features: • Satellite navigation system • 3D street level mapping • European coverage • Structured or one-box destination entry							
• Points-of-interest search • Eco routing • Map updates via USB							
Media connections: • USB connection with iPod control • Bluetooth® A2DP audio streaming (Advanced Audio Distribution Profile)	106	0	0	0	•	700.00	840.00
 Mobile phone portal: Bluetooth® connectivity • Handsfree calls via steering wheel controls • Vehicle microphone Phone book access – Contacts/last calls/missed calls etc. are mirrored on the display and are easily navigated using the touchscreen (features dependent on mobile phone). 							
Smartphone interface: • Apple CarPlay™ • Android Auto™ – Smartphone projection that allows operations via voice command, touchscreen and buttons to control apps and music playback.							
Steering wheel mounted audio controls – Standard on Automatic Edition models.			•	•	•		
 12-volt electrical accessory socket – Centre console. 12-volt electrical accessory socket – Passenger side. USB charging point in glovebox USB charging/infotainment points – Infotainment unit and rear of centre console. 		•	•	•	•		
230-volt electrical accessory socket – In lieu of passenger side 12-volt electrical accessory socket.	KI5			0	0	100.00	120.00
Wireless charger for mobile devices – Inductive wireless charging facility in lower facia.	K4C			0	0	80.00	96.00
Vauxhall Connect		•	•	•	•		

Option code	Edition	Dynamic	Sportive	Elite	Price (£) exc. VAT	Price (£) inc. VAT
	•	•	•	•		
			•	•		
				•		
	•	•	•	•		
	•	•	•	•		
T3U	0	0	•	•	125.00	150.00
VTO	0	0	0	0	210.00	252.00
E2R			0	0	125.00	150.00
XZSW	0		0		3,166.67	3,800.00
	T3U VTO E2R	code T3U VTO E2R	Code	T3U O O O O E2R O	code u 0 0 <	T3U O O O 125.00 E2R O O 125.00

COMBO CARGO EXTERIOR COLOURS

					Edition	Dynam	Sportiv	Elite	Price (£) exc. VAT	Price (£) inc. VAT
Solid		Onyx Black (G7R)	VX_COL_White_Jade_G2o	Jade White (G2O)		•	•	•		
Two-coat	VX_COL_MoonstoneGrey_G4o	Moonstone Grey metallic (G40)	VX_COL_QuartzSilver_G4i	Quartz Silver metallic (G4I)	0	0	N/C	N/C	475.00	570.00

COMBO CARGO WHEELS AND TYRES

		Option code	Edition	Dynamic	Sportive	Elite	Price (£) Price (£) exc. VAT inc. VAT
	15-inch steel spare wheel • 185/65 R 15 tyres • In lieu of emergency tyre inflation kit (2000 models)	RU3	N/C	N/C			No-cost option
	16-inch steel spare wheel • 205/60 R 16 tyres • In lieu of emergency tyre inflation kit (2300/Sportive/Elite models)	RU9	N/C	N/C	N/C	N/C	No-cost option
VX_COM_28907 VX_COM_28612_RRY	15-inch steel wheels with centre caps (2000 models) 185/65 R 15 tyres Emergency tyre inflation kit (in lieu of spare wheel) 16-inch steel wheels with centre caps (2300 models) 205/60 R 16 tyres Emergency tyre inflation kit (in lieu of spare wheel) 16-inch steel wheels with full-diameter wheel trims (2300 models) 205/60 R 16 tyres Emergency tyre inflation kit (in lieu of spare wheel)						
VX_COM_28555_RRZ	16-inch alloy wheels • 205/60 R 16 tyres • Emergency tyre inflation kit (in lieu of spare wheel)					•	

COMBO CARGO 4X4 WHEELS AND TYRES

	Option code	Editio	Sport	Price (£) exc. VAT	Price (£) inc. VAT
16-inch steel wheels with centre caps • 215/65 R 16 worksite tyres • Emergency tyre inflation kit (in lieu of spare wheel) VX_COM_28907					

COMBO CARGO SPECIFICATIONS

Transmission

- Front-wheel drive
- Five-speed manual gearbox 1.5 (75/100PS)
 Turbo D models
- Six-speed manual gearbox 1.5 (130PS)
 Turbo D/1.2 (110PS) Turbo models
- Eight-speed Automatic transmission
 available on 1.5 (130PS) Turbo D models

Replacing the traditional lever, the Automatic transmission selection-mode dial/drive wheel is an innovative solution that is both elegant and intuitive. By simply twisting the dial, the following modes can be selected:

- Park, for when the vehicle is stationary and the wheels are locked
- Drive, for Automatic forward motion
- Neutral, for when the vehicle is stationary, wheels are free
- Reverse, for Automatic backward motion

For an extra experience of dynamism, the shift paddles for Automatic transmissions are located behind the steering wheel, offering drivers an extra level of control that is highly ergonomic and intuitive. The shift paddles function in the following way:

- To go up a gear, the driver must pull the right lever towards themselves
- To go down a gear, the driver must pull the left lever towards themselves*

Steering

- Speed-sensitive electric power-assisted system
- Turning circle (kerb-to-kerb) 11.0m (36 ft) L1 models, 11.8m (38.7 ft) L2 models

Suspension

Front: Independent. MacPherson struts with gas-pressure dampers and linear-rate coil springs. Anti-roll bar

Rear: Torsion beam with gas-pressure dampers and constant-rate coil springs (variable-rate on 2300 models)

Roof Loads

 Combo roof load should not exceed 100kg including the weight of the roof rack/carrier

Fuel Tank Capacity

- 61 litres (13.0 gallons) Petrol models
- 50 litres (10.9 gallons) Diesel models

AdBlue® Tank Capacity

• 17 Litres (3.7 gallons)

^{*}Please note: Only consecutive gear changes are possible.

COMBO CARGO PETROL ENGINE

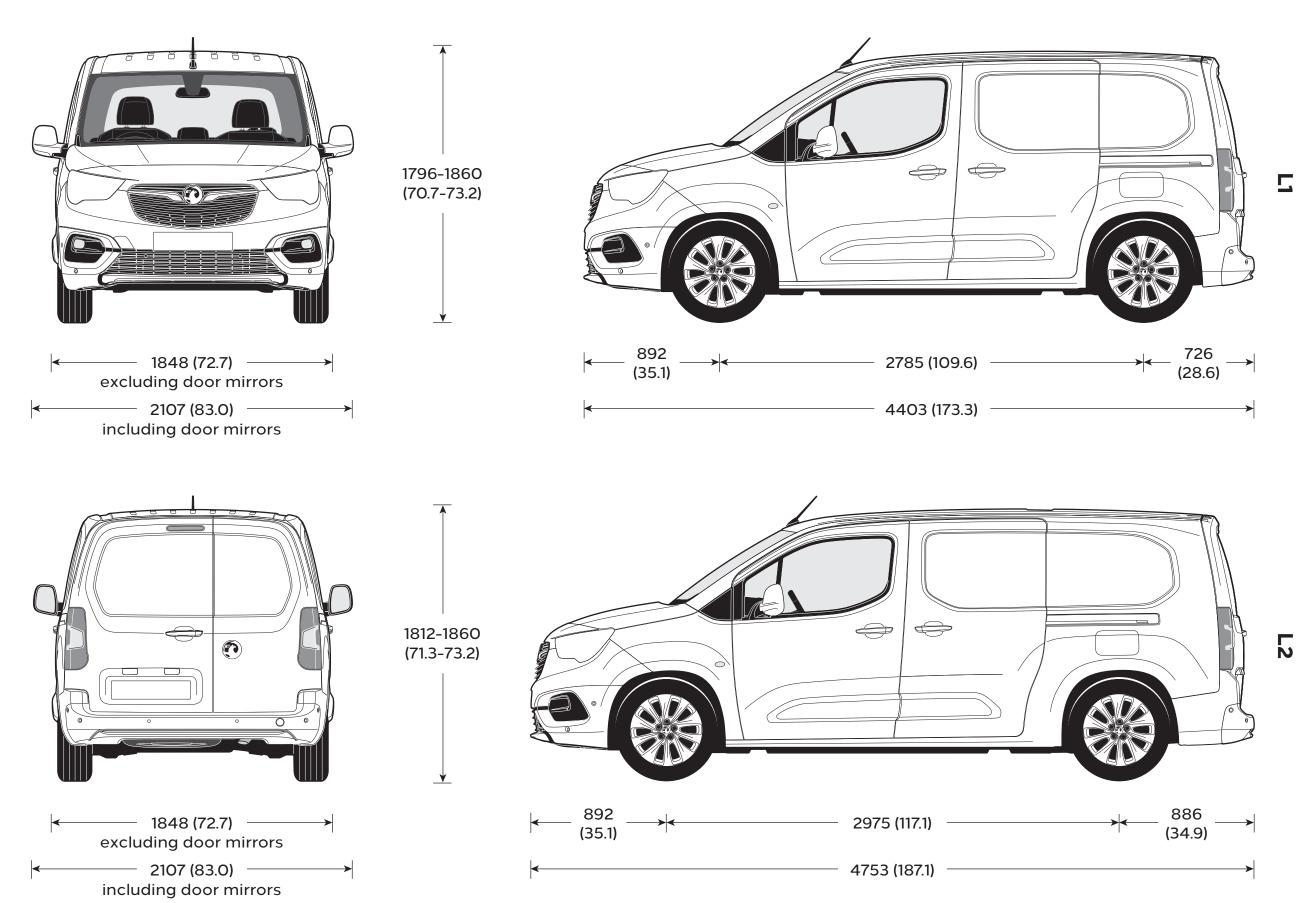
Engine	1.2 (110PS) Turbo Start/Stop
Capacity	1199cc
Maximum power	110PS (81kW) @ 5500rpm
Maximum torque	205Nm (151 lb.ft.) @ 1750rpm
Configuration	3 cylinders, 4 valves per cylinder, double overhead camshafts
Fuel/induction system	Turbocharger. Variable Valve Timing. Direct fuel injection
Emission compliance	Euro 6D
Service interval	12,500 miles or 1 year (whichever occurs sooner)

COMBO CARGO DIESEL ENGINES

Engine	1.5 (75PS) Turbo D BlueInjection	1.5 (100PS) Turbo D BlueInjection	1.5 (130PS) Turbo D Start/Stop BlueInjection
Capacity	1499cc	1499cc	1499cc
Maximum power	75PS (55kW) @ 3500rpm	100PS (75kW) @ 3500rpm	130PS (96kW) @ 3750rpm
Maximum torque	230Nm (170 lb.ft.) @ 1750rpm	250Nm (184 lb.ft.) @ 1750rpm	300Nm (221 lb.ft.)
Configuration	4 cylinders, 4 valves per cylinder, double overhead camshafts	4 cylinders, 4 valves per cylinder, double overhead camshafts	4 cylinders, 4 valves per cylinder, double overhead camshafts
Fuel/induction system	Turbocharger with intercooler. Common rail fuel injection	Variable-nozzle turbocharger with electric switching. Common rail direct injection	Variable-nozzle turbocharger with electric switching. Common rail direct injection
Emission compliance	Euro 6d-TEMP with Diesel Particulate Filter	Euro 6d-TEMP with Diesel Particulate Filter	Euro 6d-TEMP with Diesel Particulate Filter
Service interval	25,000 miles or 2 years (whichever occurs sooner)	25,000 miles or 2 years (whichever occurs sooner)	25,000 miles or 2 years (whichever occurs sooner)

COMBO CARGO DIMENSIONS

	Pane	Panel Van		
Loadspace Dimensions	L1	L2	L2	
Load length	1527 (60.1) – 1817 (71.5)	1877 (73.9) – 2167 (85.3)	1051 (41.4) – 2110 (83.1)	
Load length – With 'load through'	3090 (121.7)	3440 (135.4)	3050 (120.1)	
Maximum load height	1236 (48.7)	1243 (48.9)	1243 (48.9)	
Load width – With nearside side-access door	1630 (64.2)	_	_	
Load width – With nearside and offside side-access doors	1527 (60.1)	1527 (60.1)	1527 (60.1)	
Maximum width between wheel arches	1229 (48.4)	1229 (48.4)	1229 (48.4)	
Loading height	548 (21.6) – 610 (24.0)	548 (21.6) – 610 (24.0)	620 (24.4)	
Maximum rear door aperture width	1241 (48.9)	1241 (48.9)	1241 (48.9)	
Maximum rear door aperture height	1196 (47.1)	1196 (47.1)	1196 (47.1)	
Maximum side-access aperture width	675 (26.6)	675 (26.6)	759 (29.9)	
Maximum side-access aperture height	1072 (42.2)	1072 (42.2)	1072 (42.2)	
Loadspace Volumes cu.m (cu.ft.)				
Panel Van	3.3 (116.5)	3.9 (137.7)	_	
Panel Van – With 'load through'	3.8 (134.2)	4.4 (155.4)	-	
Crew Van – With seats folded	_	_	4.0 (141.2)	
Crew Van – With seats up (to top of seats)	_	_	1.8 (63.6)	
Crew Van – With seats up (to roof)	_	_	3.5 (123.6)	



NEW COMBO CARGO ACCESSORIES

CAFETY	
	otal (exc. VAT)
Safety kit (first aid kit, hi-vis vest and	0.15
warning triangle)	£13
Warning triangle	£7
First aid kit	£12
Hi-vis safety vest – Adult	£3
Emergency seat belt cutter and hamn	
Philips ADR620 dash cam	£90
PRACTICAL	
Spare bulb kit	£56
Stretch tow rope – 3 tonne	£28
Smokers pack	£32
PROTECTION	
Carpet mats (set of 2 – front)	£44
Rubber mats (set of 2 – front)	£41
Front parking sensors	£383
Rear parking sensors	£365
Rear window grilles	£143
Splash guards (rear)	£55
Wooden floor protection	
– Except sliding Door – L1	£218
Wooden floor protection - L2	£212
Wooden side panels	
– Except sliding door – L1	£385
Wooden side panels	_
– For sliding door – L1	£385
Wooden side panels	C 41 C
- For sliding door - L2	£416
Plastic floor protection	case
- Except sliding door - L1	£238
Plastic floor protection – L2 Plastic side panels	£300
- Except sliding door - L1	£578
Plastic side panels – For sliding door – I	
Tidatic side pullers – For sliding door –	

TRANSPORT SYSTEMS	Total exc. VAT)
Roof base carrier¹ (set of 2 bars) for	vehicles
without roof rails	£146
Roof base carrier (set of 2 bars) for v	vehicles
with roof rails ¹	£173
Additional roof base carrier (1 bar)	£80
Aluminium roof rack (without roof ra	ails)
– L1	£668
– L2	£720
Steel roof rack (without roof rails)	
– L1	£545
– L2	£623
Roof Carriers	
Thule ladder tilt 311	£498
Thule ladder holder 330	£116
Thule ladder roller 335	£75
Thule front load stop system (side p	rofiles) £168
Thule front load stop system 321 (fro	
Thule ratchet tie down strap	£25
Thule fold down load stop 315	£50
Thule square bar adapter	£37
Roof carriers (requires base carrier)	
Bike roof carrier – Thule FreeRide 53	
Bike roof carrier – Thule Expert 298	£109
Surfboard roof carrier – Thule 833	£68
Ski roof carrier (up to 4 pairs) – Thule	
Ski roof carrier (up to 6 pairs) – Thule	e 7326 £210

Total (exc. VAT)
carrier)
£205
£312
£357
£410
from £441

Please note: Prices shown are fully fitted and painted, where applicable and exclude VAT. Please check with your local Vauxhall Retailer for details. It is advisable to ensure your insurance policy is adequate to cover additional fitted accessories. Prices correct at time of publication.

NEW VIVARO RANGE HIGHLIGHTS



EDITION OTR from £24,378.33*

Standard features include:

- Electronic stability programme
- Traction control
- ABS with electronic brakeforce distribution
- Hill start assist
- Driver and front passengers' airbag
- Remote control central deadlocking
- Selective door locking
- Full-height steel bulkhead (Panel Van only)
- Six-way adjustable driver's seat with lumbar adjustment and armrest
- Dual front passengers' bench seat with underseat storage
- Multi-function trip computer
- Cruise control with speed limiter
- Vauxhall Connect box
- Digital radio/AM/FM stereo radio
- Bluetooth® connectivity
- Steering wheel mounted audio and phone controls
- Facia-mounted drinks holders
- Nearside and offside sliding side-access doors
- Twin solid rear doors
- Electrically operated front windows with one-touch facility
- Electrically adjustable/heated door mirrors
- 16-inch steel wheels
- Steel spare wheel



DYNAMIC OTR from £25,468.33*

Features over Edition:

- Remote control security alarm system
- Driver drowsiness alert (based on driving time)
- Cab soundproofing
- Multimedia infotainment unit
- 7-inch colour touchscreen
- Air conditioning
- Laminated acoustic windscreen
- Front fog lights
- Rear parking distance sensors
- Rain-sensitive windscreen wipers
- Automatic lighting control
- Front cornering lights
- 16-inch steel wheels with full-diameter wheel trims



SPORTIVE OTR from £26,628.33*

Features over Edition:

- FlexCargo load-through bulkhead (Panel Van only)
- Remote control security alarm system
- Driver drowsiness alert (based on driving time)
- Fold-flat centre seat backrest providing flat work surface
- Cab soundproofing
- Multimedia infotainment unit
- 7-inch colour touchscreen
- Air conditioning
- Laminated acoustic windscreen
- Body-colour front bumpers
- Body-colour rear bumpers (L1)
- Body-colour rear corner bumper with black centre section (L2)
- Chrome-effect front grille
- Front fog lights
- Rear parking distance sensors
- Rain-sensitive windscreen wipers
- Automatic lighting control
- LED daytime running lights
- Front cornering lights
- 16-inch steel wheels with full-diameter wheel trims
- Two-coat metallic paint



ELITE OTR from £30,468.33*

Features over Sportive:

- Multimedia Navi Pro satellite navigation system
- Lane departure warning
- Speed sign recognition with intelligent speed adaptation
- Side blind spot alert
- Semi-adaptive cruise control
- Forward collision alert with Automatic emergency braking and pedestrian detection
- 3.5-inch colour information display
- Head-up display
- Panoramic rear-view camera
- Electrically folding door mirrors
- Front and rear parking distance sensors
- 17-inch silver alloy wheels

NEW VIVARO-E RANGE HIGHLIGHTS



DYNAMIC

Standard features include:

- Automatic transmission with e-toggle shift
- Electric parking brake
- Electronic stability programme
- Traction control
- ABS with electronic brakeforce distribution
- Hill start assist
- Driver and front passengers' airbag
- Remote control central deadlocking
- Selective door locking
- Full-height steel bulkhead (Panel Van only)
- Six-way adjustable driver's seat with lumbar adjustment and armrest
- Dual front passengers' bench seat with underseat storage
- Multi-function trip computer
- 3.5-inch digital instrument cluster
- Cruise control with speed limiter
- Vauxhall Connect box
- Multimedia infotainment unit
- 7-inch colour touchscreen

• Digital radio/AM/FM stereo radio

- Bluetooth® connectivity
- Steering wheel mounted audio and phone controls
- Nearside and offside sliding side-access doors
- Twin solid rear doors
- Electrically operated front windows with one-touch facility
- Electrically adjustable/heated door mirrors
- Remote control security alarm system
- Driver drowsiness alert (based on driving time)
- Cab soundproofing
- Laminated acoustic windscreen
- Front fog lights
- Rear parking distance sensors
- Rain-sensitive windscreen wipers
- Automatic lighting control
- Front cornering lights
- 16-inch steel wheels with full-diameter wheel trims
- Steel spare wheel



ELITE

Features over Dynamic:

- FlexCargo load-through bulkhead (Panel Van only)
- Fold-flat centre seat backrest providing flat work surface
- Multimedia Navi Pro satellite navigation system
- 7-inch colour touchscreen
- 3.5-inch colour information display
- Head-up display
- Panoramic rear-view camera
- Body-colour front bumpers
- Body-colour rear bumpers (L1)
- Body-colour rear corner bumper with black centre section (L2)
- Chrome-effect front grille
- Front fog lights
- Rear parking distance sensors
- Rain-sensitive windscreen wipers
- Automatic lighting control
- LED daytime running lights
- Lane departure warning

OTR from £43,328.33*

- Speed sign recognition with intelligent speed adaptation
- Side blind spot alert
- Semi-adaptive cruise control
- Forward collision alert with Automatic emergency braking and pedestrian detection
- Electrically folding door mirrors
- Front and rear parking distance sensors
- 17-inch silver alloy wheels
- Two-coat metallic paint

VIVARO EDITION

VX_VIV_31097



L1 PANEL VAN ON-THE-ROAD PRICES		
	OTR RRP exc. VA T	Insurance Group
2700 1.5 (100PS) Turbo D S/S	£24,378.33	35A
2900 1.5 (100PS) Turbo D S/S	£24,878.33	36A
3100 2.0 (120PS) Turbo D S/S	£25,578.33	40A
L2 PANEL VAN ON-THE-ROAD PRICES		
2900 1.5 (100PS) Turbo D S/S	£25,278.33	37A
3100 2.0 (120PS) Turbo D S/S	£26,478.33	40A
L1 DOUBLECAB ON-THE-ROAD PRICES		
3100 2.0 (120PS) Turbo D S/S	£28,108.33	40A
L2 DOUBLECAB ON-THE-ROAD PRICES		
3100 2.0 (120PS) Turbo D S/S	£29,008.33	39A

Please note: On-the-road recommended retail prices (RRP) include number plates and delivery to Retailer of £583.33, 12 months' Vehicle Excise Duty (£265.00) and new vehicle first registration fee of £55.00. Excludes fuel and insurance. S/S = Start/Stop.

FEATURES

Infotainment:

- AM/FM/DAB digital radio
- Bluetooth® audio streaming
- Bluetooth® mobile phone portal
- USB audio connection

Interior convenience/styling:

- Multi-function trip computer
- Cruise control with speed limiter
- Vauxhall Connect box
- Steering column mounted audio and phone controls
- Six-way adjustable driver's seat with lumbar adjustment and armrest
- Dual front passengers' bench seat with underseat storage
- Three-individually contoured rear seats
- Doublecab models

Please note: Doublecab rear seating is not equipped with ISOFIX child seat mountings.

Exterior convenience/styling:

- Electrically adjustable/heated door mirrors
- Electrically operated front windows
- Nearside and offside sliding side-access doors
- Twin solid rear doors
- Side-protection mouldings

- Driver and front passengers' airbags
- Driver and front passengers' curtain and side-impact airbags – Doublecab models
- Height-adjustable front lap and diagonal inertia-reel seatbelts
- Electronic stability programme with traction control
- Anti-lock braking system
- Full-height steel bulkhead Panel Van
- Folding bulkhead with integrated steel-framed mesh
- Doublecab models
- Hill start assist
- Daytime running lights
- Remote control central deadlocking
- Selective door locking
- Electronic engine deadlock immobiliser

VIVARO DYNAMIC



L1 PANEL VAN ON-THE-ROAD PRICES

	OTR RRP exc. VA T	Insurance Group
2700 1.5 (100PS) Turbo D S/S	£25,468.33	34E
2700 1.5 (120PS) Turbo D S/S	£26,168.33	35E
2900 1.5 (100PS) Turbo D S/S	£25,968.33	35E
3100 2.0 (120PS) Turbo D S/S	£26,668.33	39E
L2 PANEL VAN ON-THE-ROAD PRICES		
2900 1.5 (100PS) Turbo D S/S	£26,368.33	36E
3100 2.0 (120PS) Turbo D S/S	£27,568.33	39E
3100 2.0 (120PS) Turbo D S/S Automatic	£29,368.33	40E

Please note: On-the-road recommended retail prices (RRP) include number plates and delivery to Retailer of £583.33, 12 months' Vehicle Excise Duty (£265.00) and new vehicle first registration fee of £55.00. Excludes fuel and insurance. S/S = Start/Stop.

FEATURES

Infotainment:

- Multimedia audio system
- 7-inch colour touchscreen
- AM/FM/DAB digital radio
- Bluetooth® audio streaming
- Bluetooth® mobile phone portal
- Apple CarPlay™/Android Auto™
- USB audio connection

Interior convenience/styling:

- Air conditioning
- Multi-function trip computer
- Cruise control with speed limiter
- Vauxhall Connect box
- Steering column mounted audio and phone controls
- Six-way adjustable driver's seat with lumbar adjustment and armrest
- Dual front passengers' bench seat with underseat storage

Exterior convenience/styling:

- Rear parking distance sensors
- Laminated acoustic windscreen
- Front fog lights
- Front cornering light
- High beam assist
- Daytime running lights
- Rain-sensitive windscreen wipers
- Electrically adjustable/heated door mirrors
- Electrically operated front windows
- Nearside and offside sliding side-access doors
- Twin solid rear doors
- Side-protection mouldings
- 16-inch steel wheels with full-diameter wheel trims

- Driver and front passengers' airbags
- Height-adjustable front lap and diagonal inertia-reel seatbelts
- Electronic stability programme with traction control
- Anti-lock braking system
- Full-height steel bulkhead
- Hill start assist
- Remote control central deadlocking
- Selective door locking
- Electronic engine deadlock immobiliser
- Remote control security alarm system

VIVARO SPORTIVE



L1 PANEL VAN ON-THE-ROAD PRICES		
	OTR RRP exc. VA T	Insurance Group
2700 1.5 (100PS) Turbo D S/S	£26,628.33	35E
2700 1.5 (120PS) Turbo D S/S	£27,328.33	36E
3100 2.0 (120PS) Turbo D S/S	£27,828.33	39E
L2 PANEL VAN ON-THE-ROAD PRICES		
2900 1.5 (100PS) Turbo D S/S	£27,528.33	36E
3100 2.0 (120PS) Turbo D S/S	£28,728.33	39E
3100 2.0 (120PS) Turbo D S/S Automatic	£30,528.33	40E
3100 2.0 (150PS) Turbo D S/S	£29,828.33	40E
L2 DOUBLECAB ON-THE-ROAD PRICES		
3100 2.0 (120PS) Turbo D S/S	£30,728.33	38E
3100 2.0 (120PS) Turbo D S/S Automatic	£32,528.33	39E

Please note: On-the-road recommended retail prices (RRP) include number plates and delivery to Retailer of £583.33, 12 months' Vehicle Excise Duty (£265.00) and new vehicle first registration fee of £55.00. Excludes fuel and insurance. S/S = Start/Stop.

FEATURES

Infotainment:

- Multimedia audio system
- 7-inch colour touchscreen
- AM/FM/DAB digital radio
- Bluetooth® audio streaming
- Bluetooth® mobile phone portal
- Apple CarPlay™/Android Auto™
- Bluetooth® mobile phone portal
- USB audio connection

Interior convenience/styling:

- Air conditioning
- FlexCargo load-through bulkhead
- Multi-function trip computer
- Cruise control with speed limiter
- Vauxhall Connect box
- Steering column mounted audio and phone controls
- Six-way adjustable driver's seat with lumbar adjustment and armrest
- Dual front passengers' bench seat with underseat storage
- Three-individually contoured rear seats
- Doublecab models

Please note: Doublecab rear seating is not equipped with ISOFIX child seat mountings.

Exterior convenience/styling:

- Rear parking distance sensors
- Laminated acoustic windscreen
- Body-colour front bumpers
- Body-colour rear bumpers (L1)
- Body-colour rear corner bumper with black centre section (L2)
- Body-colour side-protection mouldings
- Body-colour door handles and mirror housings
- Chrome-effect front grille
- Front fog lights
- Front cornering light
- High beam assist
- LED daytime running lights
- Rain-sensitive windscreen wipers
- Electrically adjustable/heated door mirrors
- Electrically operated front windows
- Nearside and offside sliding side-access doors
- Twin solid rear doors
- Side-protection mouldings
- 16-inch steel wheels with full-diameter wheel trims

- Driver and front passengers' airbags
- Driver and front passengers' curtain and side-impact airbags – Doublecab models
- Height-adjustable front lap and diagonal inertia-reel seatbelts
- Electronic stability programme with traction control
- Anti-lock braking system
- Full-height steel bulkhead Panel Van
- Full-height ABS plastic bulkhead with window
- Doublecab only
- Hill start assist
- Remote control central deadlocking
- Selective door locking
- Electronic engine deadlock immobiliser
- Remote control security alarm system

VIVARO ELITE



L1 PANEL VAN ON-THE-ROAD PRICES

EIFAILE VAILON-IIIE-NOAD I NICES		
	OTR RRP exc. VA T	Insurance Group
3100 2.0 (120PS) Turbo D S/S	£30,468.33	40E
3100 2.0 (180PS) Turbo D S/S Automatic	£33,968.33	42E
L2 PANEL VAN ON-THE-ROAD PRICES		
3100 2.0 (120PS) Turbo D S/S	£31,368.33	40E
3100 2.0 (150PS) Turbo D S/S	£32,468.33	41E
3100 2.0 (180PS) Turbo D S/S Automatic	£34,868.33	42E
L2 DOUBLECAB ON-THE-ROAD PRICES		
3100 2.0 (120PS) Turbo D S/S	£33,368.33	39E
3100 2.0 (150PS) Turbo D S/S	£34,468.33	40E
3100 2.0 (180PS) Turbo D S/S Automatic	£36,868.33	42E

Please note: On-the-road recommended retail prices (RRP) include number plates and delivery to Retailer of £583.33, 12 months' Vehicle Excise Duty (£265.00) and new vehicle first registration fee of £55.00. Excludes fuel and insurance. S/S = Start/Stop.

FEATURES

Infotainment:

- Multimedia Navi Pro
- Fully integrated European sat nav system
- 7-inch colour touchscreen
- Voice control
- AM/FM/DAB digital radio
- Bluetooth® audio streaming
- Bluetooth® mobile phone portal
- USB audio connection
- Second USB charging connection
- Four speakers

Interior convenience/styling:

- Air conditioning
- FlexCargo load-through bulkhead
- Multi-function trip computer
- Cruise control with speed limiter
- Vauxhall Connect box
- Steering column mounted audio and phone controls
- Six-way adjustable driver's seat with lumbar adjustment and armrest
- Dual front passengers' bench seat with underseat storage
- Three-individually contoured rear seats
- Doublecab models

Please note: Doublecab rear seating is not equipped with ISOFIX child seat mountings.

Exterior convenience/styling:

- Front and rear parking distance sensors
- Heat-reflective/acoustic windscreen
- Body-colour front bumpers
- Body-colour rear bumpers (L1)
- Body-colour rear corner bumper with black centre section (L2)
- Chrome-effect front grille
- Front fog lights
- Front cornering light
- Rain-sensitive windscreen wipers
- Electrically adjustable/heated door mirrors

Exterior convenience/styling continued:

- Electrically folding door mirrors
- Electrically operated front windows with one-touch facility
- Nearside and offside sliding side-access doors
- Twin solid rear doors
- Side-protection mouldings
- 17-inch silver alloy wheels

- Lane departure warning
- Speed sign recognition with intelligent speed adaptation
- Side blind spot alert
- Semi-adaptive cruise control
- Forward collision alert with Automatic emergency braking and pedestrian detection
- 3.5-inch colour information display
- Head-up display
- Panoramic rear-view camera
- Driver drowsiness system
- Driver and front passengers' airbags
- Driver and front passengers' curtain and side-impact airbags – Doublecab model
- Height-adjustable front lap and diagonal inertia-reel seatbelts
- Electronic stability programme with traction control
- Anti-lock braking system
- Full-height steel bulkhead
- Full-height ABS plastic bulkhead with window
- Doublecab models
- Hill start assist
- Daytime running lights
- Remote control central deadlocking
- Selective door locking
- Electronic engine deadlock immobiliser
- Remote control security alarm system

VIVARO-E DYNAMIC



L1 PANEL VAN ON-THE-ROAD PRICES

	OTR RRP exc. VA T	Insurance Group
3100 100kw (136PS) Automatic – 50kWh battery	£35,028.33	38E
3100 100kw (136PS) Automatic – 75kWh battery	£39,528.33	40E
L2 PANEL VAN ON-THE-ROAD PRICES		
3100 100kw (136PS) Automatic – 50kWh battery	£36,178.33	38E
3100 100kw (136PS) Automatic – 75kWh battery	£40,678.33	41E

Please note: On-the-road recommended retail prices (RRP) include number plates and delivery to Retailer of £583.33 and new vehicle first registration fee of £55.00. Excludes fuel and insurance.

FEATURES

Infotainment:

- Multimedia audio system
- 7-inch colour touchscreen
- 3.5-inch digital instrument cluster
- AM/FM/DAB digital radio
- Bluetooth® audio streaming
- Bluetooth® mobile phone portal
- Apple CarPlay™/Android Auto™
- USB audio connection

Interior convenience/styling:

- Automatic transmission with e-toggle shift
- Electric parking brake
- Air conditioning
- Multi-function trip computer
- Cruise control with speed limiter
- Vauxhall Connect box
- Steering column mounted audio and phone controls
- Six-way adjustable driver's seat with lumbar adjustment and armrest
- Dual front passengers' bench seat with underseat storage

Exterior convenience/styling:

- Rear parking distance sensors
- Laminated acoustic windscreen
- Front fog lights
- Front cornering light
- High beam assist
- Daytime running lights
- Rain-sensitive windscreen wipers
- Electrically adjustable/heated door mirrors
- Electrically operated front windows
- Nearside and offside sliding side-access doors
- Twin solid rear doors
- Side-protection mouldings
- 16-inch steel wheels with full-diameter wheel trims

- Driver and front passengers' airbags
- Height-adjustable front lap and diagonal inertia-reel seatbelts
- Electronic stability programme with traction control
- Anti-lock braking system
- Full-height steel bulkhead
- Hill start assist
- Remote control central deadlocking
- Selective door locking
- Electronic engine deadlock immobiliser
- Remote control security alarm system

VIVARO-E ELITE



L1 PANEL VAN ON-THE-ROAD PRICES		
	OTR RRP exc. VA T	Insurance Group
3100 100kw (136PS) Automatic – 75kWh battery	£43,328.33	41E
L2 PANEL VAN ON-THE-ROAD PRICES		
3100 100kw (136PS) Automatic – 75kWh battery	£44,478.33	41E
L2 DOUBLECAB ON-THE-ROAD PRICES		
3100 100kw (136PS) Automatic – 75kWh battery	£46,478.33	42E

Please note: On-the-road recommended retail prices (RRP) include number plates and delivery to Retailer of £583.33, 12 months' Vehicle Excise Duty (£265.00) and new vehicle first registration fee of £55.00. Excludes fuel and insurance.

FEATURES

Infotainment:

- Multimedia Navi Pro
- Fully integrated European sat nav system
- 7-inch colour touchscreen
- 3.5-inch digital instrument cluster
- Voice control
- AM/FM/DAB digital radio
- Bluetooth® audio streaming
- Bluetooth® mobile phone portal
- USB audio connection
- Second USB charging connection
- Four speakers

Interior convenience/styling:

- Automatic transmission with e-toggle shift
- Electric parking brake
- Air conditioning
- FlexCargo load-through bulkhead
- Multi-function trip computer
- Cruise control with speed limiter
- Vauxhall Connect box
- Steering column mounted audio and phone controls
- Six-way adjustable driver's seat with lumbar adjustment and armrest
- Dual front passengers' bench seat with underseat storage
- Three-individually contoured rear seats
- Doublecab models

Please note: Doublecab rear seating is not equipped with ISOFIX child seat mountings.

Exterior convenience/styling:

- Front and rear parking distance sensors
- Heat-reflective/acoustic windscreen
- Body-colour front bumpers
- Body-colour rear bumpers (L1)
- Body-colour rear corner bumper with black centre section (L2)
- Chrome-effect front grille
- Front fog lights

- Front cornering light
- Rain-sensitive windscreen wipers
- Electrically adjustable/heated door mirrors

Exterior convenience/styling continued:

- Electrically folding door mirrors
- Electrically operated front windows with one-touch facility
- Nearside and offside sliding side-access doors
- Twin solid rear doors
- Side-protection mouldings
- 17-inch silver alloy wheels

- Lane departure warning
- Speed sign recognition with intelligent speed adaptation
- Side blind spot alert
- Semi-adaptive cruise control
- Forward collision alert with Automatic emergency braking and pedestrian detection
- Head-up display
- Panoramic rear-view camera
- Driver drowsiness system
- Driver and front passengers' airbags
- Driver and front passengers' curtain and side-impact airbags – Doublecab model
- Height-adjustable front lap and diagonal inertia-reel seatbelts
- Electronic stability programme with traction control
- Anti-lock braking system
- Full-height steel bulkhead
- Full-height ABS plastic bulkhead with window
- Doublecab models
- Hill start assist
- Daytime running lights
- Remote control central deadlocking
- Selective door locking
- Electronic engine deadlock immobiliser
- Remote control security alarm system

NEW VIVARO PANEL VAN PRICES/WEIGHTS

					Plated we	eights (kg)				
	Pack Code	Minimum Mass (kg)*	Maximum indicative payload (kg)*	Gross Vehicle Weights (GVW) (kg)	Front axle	Rear axle	Towing weights (kg) Braked	Plated Gross Combination Weights (GCW) (kg)	Price (£) exc. VAT	On-the-road RRF (£) exc. VAT
L1 EDITION PANEL VAN EURO 6D TEMP (6.2)						'				
2700 1.5 (100PS) Turbo D S/S	8C05 i1LW	1660	975	2635	1500	1500	1400	4035	23,475.00	24,378.33
2900 1.5 (100PS) Turbo D S/S	8C05 i1LZ	1660	1170	2830	1500	1800	1400	4230	23,975.00	24,878.33
3100 2.0 (120PS) Turbo D S/S	8C05 MKPW	1642	1458	3100	1500	1800	2500	5000	24,675.00	25,578.33
L1 DYNAMIC PANEL VAN EURO 6D TEMP (6.2)										
2700 1.5 (100PS) Turbo D S/S	8D05 i1LW	1660	975	2635	1500	1500	1400	4035	24,565.00	25,468.33
2700 1.5 (120PS) Turbo D S/S	8D05 iNLW	1581	1079	2660	1500	1500	1800	4460	25,265.00	26,168.33
2900 1.5 (100PS) Turbo D S/S	8D05 i1LZ	1660	1170	2830	1500	1800	1400	4230	25,065.00	25,968.33
3100 2.0 (120PS) Turbo D S/S	8D05 MKPW	1642	1458	3100	1500	1800	2500	5000	25,765.00	26,668.33
L1 SPORTIVE PANEL VAN EURO 6D TEMP (6.2)										
2700 1.5 (100PS) Turbo D S/S	8D05 i1LY	1660	975	2635	1500	1500	1400	4035	25,725.00	26,628.33
2700 1.5 (120PS) Turbo D S/S	8D05 iNLY	1581	1079	2660	1500	1500	1800	4460	26,425.00	27,328.33
3100 2.0 (120PS) Turbo D S/S	8D05 MKPY	1642	1458	3100	1500	1800	2500	5000	26,925.00	27,828.33
L1 ELITE PANEL VAN EURO 6D TEMP (6.2)										
3100 2.0 (120PS) Turbo D S/S	8E05 MKPW	1642	1458	3100	1500	1800	2500	5000	29,565.00	30, 468.33
3100 2.0 (180PS) Turbo D S/S Automatic	8E05 MG8W	1682	1418	3100	1500	1800	2500	4900	33,065.00	33,968.33

S/S = Start/Stop.

Please note: On-the-road recommended retail prices (RRP) include number plates and delivery to Retailer of £583.33 exc. VAT (£700.00 inc. VAT), 12 months' Vehicle Excise Duty (£265.00) and new vehicle first registration fee of £55.00 (correct at time of publication). Excludes fuel and insurance. Vauxhall Motors Limited reserves the right to change, amend or withdraw sales allowances and/or amend pricing at any point in time in anticipation of any tariffs, duties taxes or other costs that Vauxhall Motors believes may increase its cost of importation and/or supply of vehicles after the 31st December 2020.

All Vivaro models include BlueInjection. Vehicles with BlueInjection technology will need regular AdBlue® top-ups also between servicing requirements. An indicator integrated into the on-board computer will warn you when you need to top up. More information under www.vauxhall.co.uk/blueinjection. In accordance with regulations R (EC) No. 715/2007 and R (EC) No. 692/2008 (in the versions respectively applicable).

Gross plated weights (including axle weights) quoted on the vehicle plate are to UK plated weight specification and must never be exceeded. Unbraked towing weight 750kg - all models.

*Minimum Mass for standard vehicles include coolant, oil and 90% full fuel tank. They will vary according to the vehicle specification (including trim, options and accessories) with a corresponding variation in payload.

NEW VIVARO PANEL VAN PRICES/WEIGHTS

					Plated we	eights (kg)				
	Pack Code	Minimum Mass (kg)*	Maximum indicative payload (kg)*	Gross Vehicle Weights (GVW) (kg)	Front axle	Rear axle	Towing weights (kg) Braked	Plated Gross Combination Weights (GCW) (kg)	Price (£) exc. VAT	On-the-road RRP (£) exc. VAT
L2 EDITION PANEL VAN EURO 6D TEMP (6.2)	•					,				
2900 1.5 (100PS) Turbo D S/S	8C05 i1L1	1770	1060	2830	1500	1800	1400	4230	24,375.00	25,278.33
3100 2.0 (120PS) Turbo D S/S	8C05 MKP1	1685	1415	3100	1500	1800	2500	5000	25,575.00	26,478.33
L2 DYNAMIC PANEL VAN EURO 6D TEMP (6.2)						'				
2900 1.5 (100PS) Turbo D S/S	8D05 i1L1	1770	1060	2830	1500	1800	1400	4230	25,465.00	26,368.33
3100 2.0 (120PS) Turbo D S/S	8D05 MKP1	1685	1415	3100	1500	1800	2500	5000	26,665.00	27,568.33
3100 2.0 (120PS) Turbo D S/S Automatic	8D05 MH81	1695	1405	3100	1500	1800	1800	4900	28,465.00	29,368.33
L2 SPORTIVE PANEL VAN EURO 6D TEMP (6.2)						'				
2900 1.5 (100PS) Turbo D S/S	8D05 i1LX	1770	1060	2830	1500	1800	1400	4230	26,625.00	27,528.33
3100 2.0 (120PS) Turbo D S/S	8D05 MKPX	1685	1415	3100	1500	1800	2500	5000	27,825.00	28,728.33
3100 2.0 (120PS) Turbo D S/S Automatic	8D05 MH8X	1695	1405	3100	1500	1800	1800	4900	29,625.00	30,528.33
3100 2.0 (150PS) Turbo D S/S	8D05 MLPX	1685	1415	3100	1500	1800	2500	5000	28,925.00	29,828.33
L2 ELITE PANEL VAN EURO 6D TEMP (6.2)										
3100 2.0 (120PS) Turbo D S/S	8E05 MKP1	1685	1415	3100	1500	1800	2500	5000	30,465.00	31,368.33
3100 2.0 (150PS) Turbo D S/S	8E05 MLP1	1685	1415	3100	1500	1800	2500	5000	31,565.00	32,468.33
3100 2.0 (180PS) Turbo D S/S Automatic	8E05 MG81	1650	1450	3100	1500	1800	2000	4900	33,965.00	34,868.33

S/S = Start/Stop.

Please note: On-the-road recommended retail prices (RRP) include number plates and delivery to Retailer of £583.33 exc. VAT (£700.00 inc. VAT), 12 months' Vehicle Excise Duty (£265.00) and new vehicle first registration fee of £55.00 (correct at time of publication). Excludes fuel and insurance. Vauxhall Motors Limited reserves the right to change, amend or withdraw sales allowances and/or amend pricing at any point in time in anticipation of any tariffs, duties taxes or other costs that Vauxhall Motors believes may increase its cost of importation and/or supply of vehicles after the 31st December 2020.

All Vivaro models include BlueInjection. Vehicles with BlueInjection technology will need regular AdBlue® top-ups also between servicing requirements. An indicator integrated into the on-board computer will warn you when you need to top up. More information under www.vauxhall.co.uk/blueinjection. In accordance with regulations R (EC) No. 715/2007 and R (EC) No. 692/2008 (in the versions respectively applicable).

Gross plated weights (including axle weights) quoted on the vehicle plate are to UK plated weight specification and must never be exceeded. Unbraked towing weight 750kg - all models.

*Minimum Mass for standard vehicles include coolant, oil and 90% full fuel tank. They will vary according to the vehicle specification (including trim, options and accessories) with a corresponding variation in payload.

NEW VIVARO DOUBLECAB PRICES/WEIGHTS

					Plated we	eights (kg)				
	Pack Code	Minimum Mass (kg)*	Maximum indicative payload (kg)*	Gross Vehicle Weights (GVW) (kg)	Front axle	Rear axle	Towing weights (kg) Braked	Plated Gross Combination Weights (GCW) (kg)	Price (£) exc. VAT	On-the-road RRP (£) exc. VAT
L1 EDITION DOUBLECAB EURO 6D TEMP (6.2)										
3100 2.0 (120PS) Turbo D S/S	8CF5 MKPW	1752	1308	3060	1500	1800	2500	5000	27,205.00	28,108.33
L2 EDITION DOUBLECAB EURO 6D TEMP (6.2)										
3100 2.0 (120PS) Turbo D S/S	8CF5 MKP1	1770	1170	2940	1500	1800	2500	5000	28,105.00	29,008.33
L2 SPORTIVE DOUBLECAB EURO 6D TEMP (6.2)									
3100 2.0 (120PS) Turbo D S/S	8DC5 MKPX	1770	1170	2940	1500	1800	2500	5000	29,825.00	30,728.33
3100 2.0 (120PS) Turbo D S/S Automatic	8DC5 MH8X	1805	1215	3020	1500	1800	1800	4820	31,625.00	32,528.33
L2 ELITE DOUBLECAB EURO 6D TEMP (6.2)										
3100 2.0 (120PS) Turbo D S/S	8EC5 MKP1	1770	1170	2940	1500	1800	2500	5000	32,465.00	33,368.33
3100 2.0 (150PS) Turbo D S/S	8EC5 MLP1	1695	1245	2940	1500	1800	2500	5000	33,565.00	34,468.33
3100 2.0 (180PS) Turbo D S/S Automatic	8EC5 MG81	1741	1259	3000	1500	1800	2000	4900	35,965.00	36,868.33

S/S = Start/Stop.

Please note: On-the-road recommended retail prices (RRP) include number plates and delivery to Retailer of £583.33 exc. VAT (£700.00 inc. VAT), 12 months' Vehicle Excise Duty (£265.00) and new vehicle first registration fee of £55.00 (correct at time of publication). Excludes fuel and insurance. Vauxhall Motors Limited reserves the right to change, amend or withdraw sales allowances and/or supply of vehicles after the 31st December 2020.

All Vivaro models include BlueInjection. Vehicles with BlueInjection technology will need regular AdBlue® top-ups also between servicing requirements. An indicator integrated into the on-board computer will warn you when you need to top up. More information under www.vauxhall.co.uk/blueinjection. In accordance with regulations R (EC) No. 715/2007 and R (EC) No. 692/2008 (in the versions respectively applicable).

Gross plated weights (including axle weights) quoted on the vehicle plate are to UK plated weight specification and must never be exceeded. Unbraked towing weight 750kg - all models.

*Minimum Mass for standard vehicles include coolant, oil and 90% full fuel tank. They will vary according to the vehicle specification (including trim, options and accessories) with a corresponding variation in payload.

NEW VIVARO-E PANEL VAN PRICES/WEIGHTS

					Plated we	eights (kg)				
	Pack Code	Minimum Mass (kg)*	Maximum indicative payload (kg)*	Gross Vehicle Weights (GVW) (kg)	Front axle	Rear axle	Towing weights (kg) Braked	Plated Gross Combination Weights (GCW) (kg)	Price (£) exc. VAT	On-the-road RRP (£) exc. VAT
L1 DYNAMIC PANEL VAN										
3100 100kw (136PS) Automatic – 50kWh battery	8G05 9CQW	1874	1226	3100	1500	1800	1000	4100	34,390.00	35,028.33
3100 100kw (136PS) Automatic – 75kWh battery	8G05 9DQW	2100	1000	3100	1500	1800	1000	4100	38,890.00	39,528.33
L2 DYNAMIC PANEL VAN										
3100 100kw (136PS) Automatic – 50kWh battery	8G05 9CQ1	1902	1198	3100	1500	1800	1000	4100	35,540.00	36,178.33
3100 100kw (136PS) Automatic – 75kWh battery	8G05 9DQ1	2053	1002	3055	1500	1500	1000	4055	40,040.00	40,678.33
L1 ELITE PANEL VAN										
3100 100kw (136PS) Automatic – 75kWh battery	8H05 9DQW	2100	1000	3100	1500	1800	1000	4100	42,690.00	43,328.33
L2 ELITE PANEL VAN										
3100 100kw (136PS) Automatic – 75kWh battery	8H05 9DQ1	2053	1002	3055	1500	1800	1000	4055	43,840.00	44,478.33
L2 ELITE DOUBLECAB										
3100 100kw (136PS) Automatic – 75kWh battery**	8HC5 9DQ1	2113	987	3100	1500	1800	1000	4100	45,840.00	46,478.33

Please note: On-the-road recommended retail prices (RRP) include number plates and delivery to Retailer of £583.33 exc. VAT (£700.00 inc. VAT) and new vehicle first registration fee of £55.00 (correct at time of publication). Excludes fuel and insurance. Vauxhall Motors Limited reserves the right to change, amend or withdraw sales allowances and/or amend pricing at any point in time in anticipation of any tariffs, duties taxes or other costs that Vauxhall Motors believes may increase its cost of importation and/or supply of vehicles after the 31st December 2020.

Gross plated weights (including axle weights) quoted on the vehicle plate are to UK plated weight specification and must never be exceeded. Unbraked towing weight 750kg – all models.

^{*}Minimum Mass for standard vehicles will vary according to the vehicle specification (including trim, options and accessories) with a corresponding variation in payload.

^{**}VAT reclaimable status requires a minimum 1-tonne payload for Doublecabs in accordance with HMRC guidance. Doublecabs with a payload of less than 1-tonne may be eligible for VAT reclaimable status, subject to further HMRC assessment. Customers are advised to consult their local HMRC office or visit https://www.gov.uk/government/organisations/hm-revenue-customs for further details in relation to VAT reclaimable status. Payload calculations should take into consideration local UK Specification and Trim Level. Ordered options may also impact payload.

NEW VIVARO FUEL ECONOMY/EMISSIONS

	NEDC F	uel economy mpg (litres	s/100km)#					
					Combined	Combined	CO ₂ (g/km)##
	Urban	Extra-urban	Combined	CO₂ (g/km)#	Low	High	High	Low
L1 EDITION PANEL VAN EURO 6D TEMP (6.2)				·				
2700 1.5 (100PS) Turbo D S/S	52.3 (5.4)	60.1 (4.7)	57.6 (4.9)	130	38.1 (7.4)	44.8 (6.3)	194	165
2900 1.5 (100PS) Turbo D S/S	52.3 (5.4)	60.1 (4.7)	56.5 (5.0)	131	38.1 (7.4)	44.8 (6.3)	194	165
3100 2.0 (120PS) Turbo D S/S	46.3 (6.1)	57.6 (4.9)	52.3 (5.4)	142	35.3 (8.0)	40.3 (7.0)	211	183
L1 DYNAMIC PANEL VAN EURO 6D TEMP (6.2)								
2700 1.5 (100PS) Turbo D S/S	52.3 (5.4)	60.1 (4.7)	57.6 (4.9)	130	38.1 (7.4)	44.8 (6.3)	194	165
2700 1.5 (120PS) Turbo D S/S	56.5 (5.0)	61.4 (4.6)	60.1 (4.7)	125	36.5 (7.7)	39.9 (7.1)	177	159
2900 1.5 (100PS) Turbo D S/S	52.3 (5.4)	60.1 (4.7)	56.5 (5.0)	131	38.1 (7.4)	44.8 (6.3)	194	165
3100 2.0 (120PS) Turbo D S/S	46.3 (6.1)	57.6 (4.9)	52.3 (5.4)	142	35.3 (8.0)	40.3 (7.0)	211	183
L1 SPORTIVE PANEL VAN EURO 6D TEMP (6.2)				•				
2700 1.5 (100PS) Turbo D S/S	52.3 (5.4)	60.1 (4.7)	57.6 (4.9)	130	38.1 (7.4)	44.8 (6.3)	194	165
2700 1.5 (120PS) Turbo D S/S	56.5 (5.0)	61.4 (4.6)	60.1 (4.7)	125	36.5 (7.7)	39.9 (7.1)	177	159
3100 2.0 (120PS) Turbo D S/S	46.3 (6.1)	57.6 (4.9)	52.3 (5.4)	142	35.3 (8.0)	40.3 (7.0)	211	183
L1 ELITE PANEL VAN EURO 6D TEMP (6.2)				·				
3100 2.0 (120PS) Turbo D S/S	46.3 (6.1)	57.6 (4.9)	52.3 (5.4)	142	35.3 (8.0)	40.3 (7.0)	211	183
3100 2.0 (180PS) Turbo D S/S Automatic	45.5 (6.2)	55.3 (5.1)	51.3 (5.5)	145	35.3 (8.0)	40.9 (6.9)	209	183

S/S = Start/Stop.

For fuel economy and CO₂ two sets of data are provided. All engines are validated to emissions standard Euro 6D Temp (6.2) which uses the newer WLTP cycle. This cycle is intended to be a closer representation to economy achieved in the real world and is included for this transparency. NEDC figures are not from the older cycle but in fact are a derived back-correlation calculation from the WLTP test data. Some systems and protocols such as the 2020 CO₂ target will use this figure, and hence it is included for this, and also to enable comparison to outgoing models.

#Fuel consumption and CO₂ emission data are determined using the Worldwide harmonised Light vehicles Test Procedure (WLTP), and the relevant values are translated back to allow the comparability into NEDC, according to regulations R (EC) No. 715/2007, R (EU) No. 2017/1153 and R (EU) No. 2017/1151. The values do not take into account in particular use and driving conditions, equipment or options and may vary depending on the format of tyres. For more information on official fuel consumption and CO₂ emission values, please read the guidelines at http://vanfueldata.dft.gov.uk/

^{##}Fuel consumption and CO₂ emission data are determined according to the WLTP test cycle. Full data relating to WLTP test cycles can be found at: www.vauxhall.co.uk/wltp

NEW VIVARO FUEL ECONOMY/EMISSIONS

	NEDC F	uel economy mpg (litres	s/100km)#						
					Combined Combined				
	Urban	Extra-urban	Combined	CO₂ (g/km)#	Low	High	High	Low	
L2 EDITION PANEL VAN EURO 6D TEMP (6.2)	·								
2900 1.5 (100PS) Turbo D S/S	50.4 (5.6)	57.6 (4.9)	55.3 (5.1)	135	38.1 (7.4)	44.8 (6.3)	194	165	
3100 2.0 (120PS) Turbo D S/S	44.1 (6.4)	54.3 (5.2)	50.4 (5.6)	148	35.3 (8.0)	40.3 (7.0)	211	183	
L2 DYNAMIC PANEL VAN EURO 6D TEMP (6.2)								'	
2900 1.5 (100PS) Turbo D S/S	50.4 (5.6)	57.6 (4.9)	55.3 (5.1)	135	38.1 (7.4)	44.8 (6.3)	194	165	
3100 2.0 (120PS) Turbo D S/S	44.1 (6.4)	54.3 (5.2)	50.4 (5.6)	148	35.3 (8.0)	40.3 (7.0)	211	183	
3100 2.0 (120PS) Turbo D S/S Automatic	46.3 (6.1)	54.3 (5.2)	51.3 (5.5)	146	35.2 (8.0)	39.8 (7.1)	210	186	
L2 SPORTIVE PANEL VAN EURO 6D TEMP (6.2)								,	
2900 1.5 (100PS) Turbo D S/S	50.4 (5.6)	57.6 (4.9)	55.3 (5.1)	135	38.1 (7.4)	44.8 (6.3)	194	165	
3100 2.0 (120PS) Turbo D S/S	44.1 (6.4)	54.3 (5.2)	50.4 (5.6)	148	35.3 (8.0)	40.3 (7.0)	211	183	
3100 2.0 (120PS) Turbo D S/S Automatic	46.3 (6.1)	54.3 (5.2)	51.3 (5.5)	146	35.2 (8.0)	39.8 (7.1)	210	186	
3100 2.0 (150PS) Turbo D S/S	45.5 (6.2)	54.3 (5.2)	50.4 (5.6)	147	36.2 (7.8)	41.5 (6.8)	206	180	
L2 ELITE PANEL VAN EURO 6D TEMP (6.2)									
3100 2.0 (120PS) Turbo D S/S	44.1 (6.4)	54.3 (5.2)	50.4 (5.6)	148	35.3 (8.0)	40.3 (7.0)	211	183	
3100 2.0 (150PS) Turbo D S/S	45.5 (6.2)	54.3 (5.2)	50.4 (5.6)	147	36.2 (7.8)	41.5 (6.8)	206	180	
3100 2.0 (180PS) Turbo D S/S Automatic	45.5 (6.2)	54.3 (5.2)	50.4 (5.6)	147	35.3 (8.0)	40.9 (6.9)	209	183	

S/S = Start/Stop.

For fuel economy and CO₂ two sets of data are provided. All engines are validated to emissions standard Euro 6D Temp (6.2) which uses the newer WLTP cycle. This cycle is intended to be a closer representation to economy achieved in the real world and is included for this transparency. NEDC figures are not from the older cycle but in fact are a derived back-correlation calculation from the WLTP test data. Some systems and protocols such as the 2020 CO₂ target will use this figure, and hence it is included for this, and also to enable comparison to outgoing models.

#Fuel consumption and CO₂ emission data are determined using the Worldwide harmonised Light vehicles Test Procedure (WLTP), and the relevant values are translated back to allow the comparability into NEDC, according to regulations R (EC) No. 715/2007, R (EU) No. 2017/1153 and R (EU) No. 2017/1151. The values do not take into account in particular use and driving conditions, equipment or options and may vary depending on the format of tyres. For more information on official fuel consumption and CO₂ emission values, please read the guidelines at http://vanfueldata.dft.gov.uk/

^{##}Fuel consumption and CO₂ emission data are determined according to the WLTP test cycle. Full data relating to WLTP test cycles can be found at: www.vauxhall.co.uk/wltp

NEW VIVARO FUEL ECONOMY/EMISSIONS

	NEDC F	uel economy mpg (litres	s/100km)#		35.3 (8.0) 40.3 (7.0) 48 35.3 (8.0) 40.3 (7.0) 48 35.3 (8.0) 40.3 (7.0) 49 35.2 (8.0) 39.8 (7.1) 48 35.3 (8.0) 40.3 (7.0) 48 35.3 (8.0) 40.3 (7.0) 48 35.3 (8.0) 40.3 (7.0)			
					Combined	Combined	CO ₂ (g/km)##
	Urban	Extra-urban	Combined	CO₂ (g/km)#			High	Low
L1 EDITION DOUBLECAB EURO 6D TEMP (6.2)				•				
3100 2.0 (120PS) Turbo D S/S	44.1 (6.4)	55.3 (5.1)	50.4 (5.6)	148	35.3 (8.0)	40.3 (7.0)	211	183
L2 EDITION DOUBLECAB EURO 6D TEMP (6.2)	<u>'</u>			,				
3100 2.0 (120PS) Turbo D S/S	44.1 (6.4)	54.3 (5.2)	50.4 (5.6)	148	35.3 (8.0)	40.3 (7.0)	211	183
L2 SPORTIVE DOUBLECAB EURO 6D TEMP (6.2)	·			·				
3100 2.0 (120PS) Turbo D S/S	44.1 (6.4)	54.3 (5.2)	50.4 (5.6)	148	35.3 (8.0)	40.3 (7.0)	211	183
3100 2.0 (120PS) Turbo D S/S Automatic	44.8 (6.3)	53.3 (5.3)	49.5 (5.7)	149	35.2 (8.0)	39.8 (7.1)	210	186
L2 ELITE DOUBLECAB EURO 6D TEMP (6.2)	·			·				
3100 2.0 (120PS) Turbo D S/S	44.1 (6.4)	54.3 (5.2)	50.4 (5.6)	148	35.3 (8.0)	40.3 (7.0)	211	183
3100 2.0 (150PS) Turbo D S/S	48.7 (5.8)	55.3 (5.1)	52.3 (5.4)	143	36.2 (7.8)	41.5 (6.8)	206	180
3100 2.0 (180PS) Turbo D S/S Automatic	44.8 (6.3)	53.3 (5.3)	49.5 (5.7)	149	35.3 (8.0)	40.9 (6.9)	209	183

S/S = Start/Stop.

For fuel economy and CO₂ two sets of data are provided. All engines are validated to emissions standard Euro 6D Temp (6.2) which uses the newer WLTP cycle. This cycle is intended to be a closer representation to economy achieved in the real world and is included for this transparency. NEDC figures are not from the older cycle but in fact are a derived back-correlation calculation from the WLTP test data. Some systems and protocols such as the 2020 CO₂ target will use this figure, and hence it is included for this, and also to enable comparison to outgoing models.

#Fuel consumption and CO₂ emission data are determined using the Worldwide harmonised Light vehicles Test Procedure (WLTP), and the relevant values are translated back to allow the comparability into NEDC, according to regulations R (EC) No. 715/2007, R (EU) No. 2017/1153 and R (EU) No. 2017/1151. The values do not take into account in particular use and driving conditions, equipment or options and may vary depending on the format of tyres. For more information on official fuel consumption and CO₂ emission values, please read the guidelines at http://vanfueldata.dft.gov.uk/

^{##}Fuel consumption and CO₂ emission data are determined according to the WLTP test cycle. Full data relating to WLTP test cycles can be found at: www.vauxhall.co.uk/wltp

SAFETY	Option code	Edition	Dynami	Sportive	Elite	Vivaro- Dynami	Vivaro-	Price (£) exc. VAT	Price (£) inc. VAT
Driver Safety Pack									
 Semi-adaptive cruise control Forward collision alert with Automatic emergency braking and pedestrian detection 3.5-inch colour information display Head-up display (Elite models only) If ordered on Dynamic and Sportive models in combination with Multimedia Navi Pro, will also include head-up display. 	B26		0	0	•	0		990.00	1,188.00
Airbag Driver and front passengers' airbag:				•	•				
• Front passengers' airbag with deactivation switch									
 Driver and front passengers' curtain and side-impact airbags, front passenger's airbag with deactivation switch Standard on Doublecab models. 	AYO	0	0	0	0	0	0	150.00	180.00
Stability Electronic Stability Programme–plus (ESP–plus) with traction control – Works in conjunction with the vehicle's electronic braking and engine systems to keep the vehicle stable in many different situations. ESP monitors a variety of inputs to determine when the vehicle starts to lose traction, it can then immediately respond by varying the brake pressure between up to three wheels and adjust the engine output to help correct the loss of traction and improve stability.		•	•	•	•				
Tyre pressure	UJO				0		0	50.00	60.00
• Tyre pressure monitoring system – Not available when the Worksite Pack option is specified.	030	0	0					50.00	60.00
Braking									
Four-channel Anti-lock Braking System (ABS) – Prevents the vehicle's wheels from locking up under heavy braking by momentarily reducing brake pressure at the appropriate wheel, ensuring that you can maintain control of the steering.									
Emergency brake assist - When emergency braking is detected the vehicle Automatically applies the maximum possible braking assistance.		•	•	•	•		•		
Electronic brakeforce distribution - Automatically apportions the optimum braking force to each wheel.									
Hill start assist - Briefly maintains rear brake pressure to stop the vehicle rolling back on an incline.									

SAFETY CONTINUED	Option code	Edition	Dynamic	Sportive	Elite	Vivaro-e Dynamic	Vivaro-e Elite	Price (£) exc. VAT	Price (£) inc. VAT
Bulkhead		•	•						
• Full-height steel bulkhead without window – Standard on Panel V an.									
• Full-height ABS plastic bulkhead with window – Doublecab only.				•	•				
Folding bulkhead with integrated steel-framed mesh – Doublecab only.		•							
• Full-height steel bulkhead with window – Panel Van.	AX9	0	0	0	0	0	0	150.00	180.00
FlexCargo load-through bulkhead - Panel Van only • Dual front passengers' seat • Load-through bulkhead	ATM	0	0	•	•	0	•	425.00	510.00
Worksite Pack									
 Underride protection • Increased ground clearance (+25mm) Not available on 2700 models or 1.5 (120PS) Turbo D models. 	HMG	0	0	0				375.00	450.00
SECURITY									
Features • Electronic engine deadlock immobiliser • Steering column lock • Lockable fuel filler cap • Anti-theft spare wheel cradle		•	•	•	•	•	•		
Remote control door locking (features depending on body type) • Remote control door locking • Two keys with integral remote • Door deadlocks • Selective door locking		•	•	•	•	•			
Security alarm system • System monitors doors, tailgate, bonnet and the passenger compartment	PS6	0	•	•	•	•	•	170.00	204.00
Keyless open and start • Keyless open and start	ATH		0	0	0	0	0	200.00	240.00

DRIVER ASSISTANCE	Option code	Edition	Dynamic	Sportive	Elite	Vivaro-e Dynamic	Vivaro-e Elite	Price (£) exc. VAT	Price (£) inc. VAT
Visibility Pack	Y74	0						200.00	240.00
• Laminated acoustic windscreen • Rain-sensitive windscreen wipers • Automatic lighting control								200.00	240.00
Driver Assistance Pack									
 Lane keep assist with lane departure warning Speed sign recognition with intelligent speed adaptation High beam assist Driver drowsiness system White text Instrument panel 	E9A		0	0	•	0		320.00	384.00
Multi-function trip computer • Trip odometer • Vehicle range based on remaining fuel • Average speed • Average fuel economy • Instantaneous fuel economy • Driving time		•	•	•	•	•	•		
Parking assistance • Rear parking distance sensors	UD7	0	•	•		•		200.00	240.00
• Front and rear parking distance sensors • Side blind spot alert • Front fog lights • Electrically folding door mirrors	UD5	0	0	0	•	0	•	400.00	480.00
Panoramic rear-view camera – requires UD5 on Edition/Dynamic/Sportive models.	UL3	0	0	0	•	0	•	700.00	840.00
Cruise control, speed limiter	K34	•	•	•	•	•	•		
Instrumentation • Speedometer • Rev counter • Fuel gauge with low fuel warning light • Fuel economy gauge • Coolant temperature warning light		•	•	•	•				
3.5-inch digital instrument cluster						•	•		
Electric parking brake						•	•		
7.4kW single-phase on-board charger with 6m mode 3 7kW cable (fitted at POE)						•	•		
11kW three-phase on-board charger with three-phase 22kW cable (fitted at POE)						0	0	300.00	360.00

COMFORT	Option code	Edition	Dynamic	Sportive	Elite	Vivaro-e Dynamic	Vivaro-e Elite	Price (£) Price (£) exc. VAT
Comfort • Reach and rake-adjustable steering wheel • Facia-mounted gear lever • Floor-mounted handbrake lever • Inertia-reel lap and diagonal seatbelts • Height-adjustable outer front seatbelts • Cab headliner – Excludes Doublecab Edition models.		•	•	•	•			
SEATING								
Driver's seat • Height • Reach • Backrest recline • Lumbar adjustment • Driver's seat armrest • Padded head restraint		•	•	•	•	•	•	
Dual front passengers' seat with underseat storage • Fixed position bench seat and backrest • Height-adjustable front padded head restraints		•	•	•	•	•	•	
Single front passenger's seat • Reach • Backrest recline • Padded head restraint – Includes 4-way adjustable driver's seat in lieu of 6-way adjustable.	AE1	N/C						No-cost option
• Reach • Backrest recline • Padded head restraint • Folding backrest • Passenger's seat armrest	AQR		N/C	N/C	N/C	N/C	N/C	No-cost option
Seat trim • Curitiba Tritone Grey cloth inert with Carla black vinyl side bolsters – Panel Van.		•	•	•	•	•	•	
Curitiba Tritone Grey cloth – Doublecab.		•		•	•			
REAR SEATING - DOUBLECAB								
 Doublecab second-row seating Three-individually contoured rear seats – Not equipped with ISOFIX child seat mountings. Inertia-reel lap and diagonal seatbelts • Folding seat/upper mesh bulkhead • Padded head restraints 		•						
 Three-individually contoured rear seats – Not equipped with ISOFIX child seat mountings. Inertia-reel lap and diagonal seatbelts • Underseat storage • 12-volt accessory socket • Padded head restraints 				•	•	•	•	

CABIN STORAGE	Option code	Edition	Dynami	Sportiv	Elite	Vivaro- Dynami	Vivaro- Elite	Price (£) exc. VAT	Price (£) inc. VAT
Facia storage • Upper glovebox • Open lower glovebox with 12v socket and aux-in facility • Lower shelf • A4 storage compartment on top of facia • Open storage compartments in facia • Two drinks holders on top of facia • Storage pocket in front of gear lever		•	•	•	•	•	•		
Front door pockets • Three separate compartments in each door		•	•	•	•	•	•		
INFOTAINMENT									
 Radio BT Onboard features: AM/FM stereo radio • DAB Digital radio • RDS with Traffic Programme • 20 watts per channel output • Four speakers (eight on Doublecab models) Media connections: USB connection with iPod control • Bluetooth® A2DP audio streaming (Advanced Audio Distribution Profile) Mobile phone portal: Bluetooth® connectivity • Handsfree calls via steering wheel controls • Vehicle microphone 		•							
Multimedia Onboard features: • 7-inch colour touchscreen • AM/FM stereo radio with 25 Station presets • DAB Digital radio • RDS with Traffic Programme • 20 watts per channel output • Four speakers (eight on Doublecab models) Media connections: • USB connection with iPod control • Bluetooth® A2DP audio streaming (Advanced Audio Distribution Profile) Mobile phone portal: • Bluetooth® connectivity • Handsfree calls via steering wheel controls • Vehicle microphone • Phone book access - Contacts/last calls/missed calls etc. are mirrored on the display and are easily navigated using the touchscreen (features dependent on mobile phone) • Bluetooth® connectivity • Handsfree calls via steering wheel controls • Vehicle microphone Smartphone interface: • Apple CarPlay™ • Android Auto™ - Smartphone projection that allows operations via voice command, touchscreen and buttons to control apps and music playback.	iO5	0						400.00	480.00

● = Standard equipment. ○ = Optional at extra cost.

INFOTAINMENT CONTINUED	Option code	Edition	Dynamic	Sportive	Elite	Vivaro-e Dynamic	Vivaro-e Elite	Price (£) exc. VAT	Price (£) inc. VAT
Multimedia Navi Pro Onboard features: •7-inch colour touchscreen •AM/FM stereo radio with 15 Station presets •DAB Digital radio •RDS with Traffic Programme •20 watts per channel output •Four speakers (eight on Doublecab models) Navigation features: •Satellite navigation system •3D street level mapping •European coverage •Structured or one-box destination entry •Points-of-interest search •Eco routing •Map updates via USB Wi-fi enabled connected navigation features: •Three years subscription to TomTom Live* •On-line navigation services provided by TomTom® include: •TomTom® live traffic updates •Local weather information •Nearby fuel station display •Local address search and contact info for points of interest Media connections: •USB connection with iPod control •Bluetooth® A2DP audio streaming (Advanced Audio Distribution Profile) Mobile phone portal: •Bluetooth® connectivity •Handsfree calls via steering wheel controls •Vehicle microphone	iO6		0	0	•	0		200.00	240.00
 Phone book access – Contacts/last calls/missed calls etc. are mirrored on the display and are easily navigated using the touchscreen (features dependent on mobile phone). Smartphone interface: Apple CarPlay™ Android Auto™ – Smartphone projection that allows operations via voice command, touchscreen and buttons to control apps and music playback. Additional features 									
Steering column mounted audio controls • Flexible roof-mounted aerial		•	•	•	•				
Vauxhall Connect		•							

^{*}Additional terms and conditions apply to connected services, including customer acceptance of location sharing prior to activation.

INFOTAINMENT CONTINUED	Option code	Edition	Dynami	Sportive	Elite	Vivaro- Dynami	Vivaro-e	Price (£) exc. VAT	Price (£) inc. VAT
e-Call and b-Call: Help when you need it, 24/7, 365 days a year, that's what you get with new Vauxhall Connect. In an emergency or breakdown, you'll be put in touch with a trained advisor, with just the touch of a button. Live navigation and more: You can also access live navigation services, receive regular vehicle diagnostic info plus there's a host of remote convenience features available through the MyVauxhall app.**									
 Peace of mind: Emergency call, breakdown call and regular vehicle status and information Convenience: remote functions (e.g. lock/unlock the door) Our additional services for Vivaro-e: trip planning, remote settings or public charging solutions – we keep you going! 		•			•				
Smart driving: • Enjoy a relaxed ride thanks to live navigation** and trip management									

^{**}Services may require a subscription/fee and are subject to mobile network coverage and availability. Live navigation services are included for 3 years and thereafter are subject to an additional subscription fee.

HEATING AND VENTILATION	Option code	Edition	Dynamic	Sportive	Elite	Vivaro-e Dynamic	Vivaro-e Elite	Price (£) exc. VAT	Price (£) inc. VAT
Air conditioning • Air recirculation facility • Pollen filter • Illuminated controls • Chilled glovebox facility	C60	0	•	•	•	•		800.00	960.00
Electronic climate control • LCD temperature display • Automatic air direction and fan speed with manual override • Illuminated controls • Pollen filter • Chilled glovebox facility	CJ2		0	0	0	0	0	500.00	600.00
LOAD ACCESS									
Side access - Panel Van only Nearside and offside side-access door: • Nearside sliding side-access door • Offside sliding side-access door • Unglazed		•	•	•	•	•	•		
Nearside and offside access Nearside and offside side-access door with fixed windows - Standard on Doublecab: • Fixed window to nearside side-access door • Fixed window to offside side-access door	8P9	0	0	0	0	0	0	100.00	120.00
Nearside and offside side-access door with sliding windows - Doublecab only: • Sliding window to nearside side-access door • Sliding window to offside side-access door	5B0	0						650.00	780.00
Handsfree electrically operated sliding side-access doors – Panel Van only. • Keyless open and start • Auto anti-dazzle rear-view mirror	DFO		0	0	0	0	0	1,125.00	1,350.00
Rear access Rear solid doors: • Twin rear doors • 90°/180° opening		•	•	•	•	•	•		
Rear glazed doors: • Glazed rear doors • 90°/180° opening • Heated rear windows with wash/wipe facility	J1X	0	0	0	0	0	0	200.00	240.00
Tailgate: • Glazed tailgate • Heated rear windows with wash/wipe facility	J1U	0	0	0	0	0	0	200.00	240.00

Option code	Edition	Dynam	Sportiv	Elite	Vivaro Dynam	Vivaro Elite	Price (£) exc. VAT	Price (£) inc. VAT
	•	•	•	•	•			
CRJ	0	0	0	0	0	0	180.00	216.00
ERK	0	0	0	0	0	0	300.00	360.00
CR1	0	0	0	0	0	0	225.00	270.00
ERO	0	0	0	0	0	0	400.00	480.00
	•	•	•	•	•	•		
		•	•	•		•		
			•	•				
	•	•	•	•	•			
		•		•				
	code CRJ ERK CR1	code CRJ CRJ O ERK O CR1 O	code CRJ O O ERK O O CR1 O O	Option code CRJ CRJ O CRI CRI O O O CRI O O O	Option code CRJ O O O O O ERK O O O O O CR1 O O O O	Option code Image: Code code code code code code code code c	Option code Image: Code code code code code code code code c	Option code III IVA IVA Price (£) exc. VAT CRJ O O O O 180.00 ERK O O O O 300.00 CR1 O O O O 400.00

MECHANICAL			Option code	Edition	Dynam	Sportiv	Elite	Vivaro- Dynam	Vivaro- Elite	Price (£) exc. VAT	Price (£) inc. VAT
Transmission Six-speed manual gearbox: • Front-wheel drive • Transverse eng	gine/gearbox			•	•	•	•				
• Front-wheel drive • Transverse end Replacing the traditional lever, the A elegant and intuitive.	gine/gearbox	n-mode dial/drive wheel is an innovation solution that is both									
 By simply twisting the dial, the followard, for when the vehicle is station. Drive, for Automatic forward motion. Neutral, for when the vehicle is state. Reverse, for Automatic backward remaining the followard remaining the dial, the followar	nary and the wheels are locked on Itionary, wheels are free			•	•	•	•				
	is highly ergonomic and intuit all the right lever towards them pull the left lever towards ther										
• Hydraulic power-assisted rack and	l pinion system • Energy absor	oing steering column									
Turning circles	Kerb-to-kerb										
L1/L2	12.4m (40.7ft.)										
Brakes Front ventilated disc brakes: • 304mm x 28mm				•	•	•	•				
Rear disc brakes: • 290mm x 12mm											
Fuel tank • 70 litres (15.4 gallons) capacity				•	•	•	•				

 \blacksquare = Standard equipment. \triangle = See price page for details.

MECHANICAL CONTINUED	Option code	Edition	Dynam	Sportiv	Elite	Vivaro- Dynam	Vivaro- Elite	Price (£) exc. VAT	Price (£) inc. VAT
AdBlue® tank • 22.5 litres (4.95 gallons) capacity		•	•	•	•				
CANbus interface	WRF	0	0	0	0			90.00	108.00
Tow bar (Retailer-fit for Vivaro-e) • Heavy duty removable towing hook with tool (ball and hook) • Provision for tow bar • Towing connector VX_VIV_29615	8PI	0	0	0	0	0	0	400.00	480.00
Tow bar (Retailer-fit for Vivaro-e) • Removable monoblock towing ball with tool (ball) • Provision for tow bar • Towing connector	V76	0	0	0	0	0	0	300.00	360.00
Tow bar (Retailer-fit for Vivaro-e) • Removable monoblock towing ball without tool • Provision for tow bar • Towing connector VX_VIV_29614	VQ9	0	0	0	0	0	0	400.00	480.00

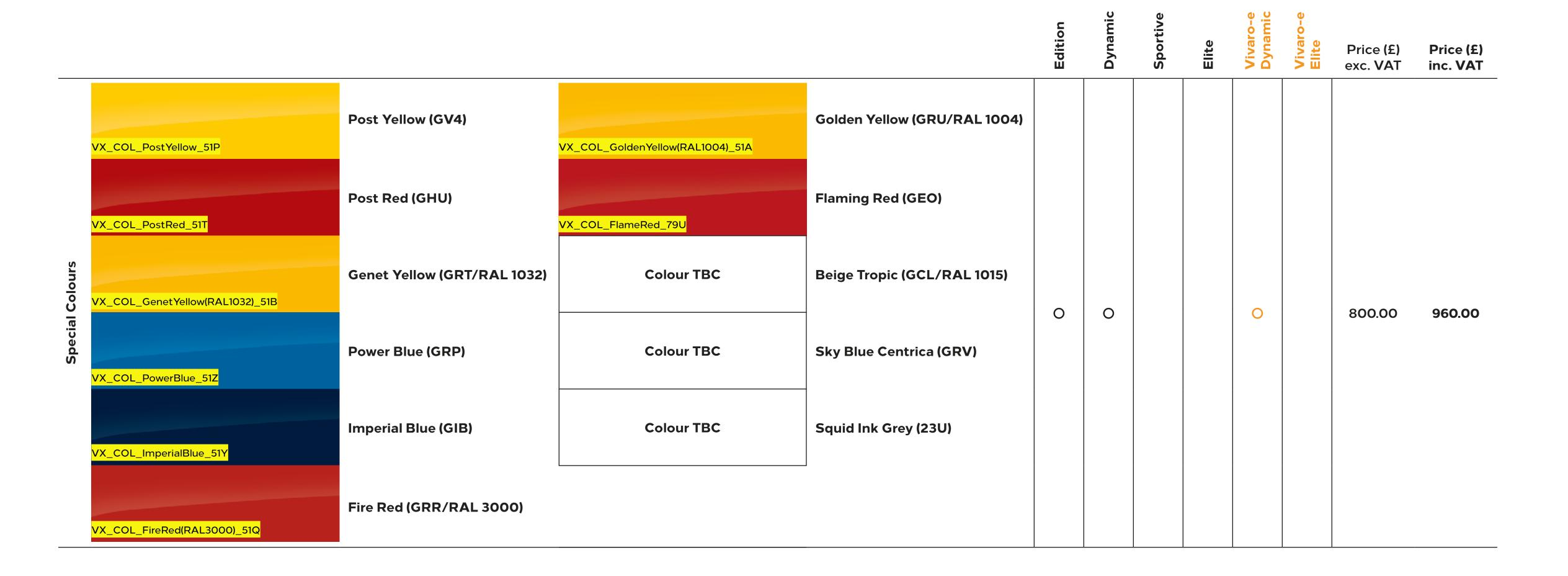
NEW VIVARO-E SPECIFICATIONS

TRANSMISSION	Vivaro-6 Dynami	Vivaro-e Elite
Single-speed electronic drive selector All-electric single speed drive means there is no need for multiple gears. Instead the e-toggle enables the driver to select from the following: Park Reverse Neutral Drive Braking – for increased regenerative braking		
Drive mode selector The driver can determine the driving style through selecting one of the following modes: • Power (136PS) – increased performance for use when transporting heavier loads • Normal (107PS) – optimised performance for normal daily use • Eco – (80PS) tailored to provide the lowest energy consumption		
BRAKING		
Energy recuperation The regenerative braking system works when the van is in motion, energy created by the resistance of the brakes against the drivetrain is converted into DC voltage to partially recharge the battery. The driver can also engage braking mode through the drive selector to increase the level of energy recuperation. Single foot driving experience The system not only utilises the energy when the brakes are being used, but also engages when the vehicle is coasting, recovering more energy and enabling single foot driving as the brakes Automatically engage when the throttle pedal is released.		

NEW VIVARO EXTERIOR COLOURS

			Edition	Dynamic	Sportive	Elite	Vivaro-e Dynamic	Vivaro-e Elite	Price (£) exc. VAT	Price (£) inc. VAT
Solid	VX_COL_White_Jade_G2o	Jade White (G2o)	•	•	•	•	•			
	VX_COL_MoonstoneGrey_G4o	Moonstone Grey metallic (G4o)								
Two-coat	VX_COL_QuartzSilver_G4i	Quartz Silver metallic (G4i)	0	0	N/C	N/C	0	N/C	500.00	600.00
	VX_COL_DiamondBlack_G7o	Diamond Black metallic (G7o)								

NEW VIVARO SPECIAL COLOURS



Additional lead-time for special paint will be confirmed at order placement (event 25). Consult Retailer for details.

The colours reproduced may vary slightly from the actual paint colour. As a result they should be used as a guide only. Your Vauxhall Retailer has a comprehensive display of our paint samples.

NEW VIVARO WHEELS AND TYRES

	Option code	Edition	Dynamic	Sportive	Elite	Vivaro-e Dynamic	Vivaro-e Elite	Price (£) Price (£) exc. VAT inc. VAT	
Full-size spare wheel		•	•	•	•	•			
Tyre inflation kit in lieu of spare wheel	KTi	N/C	N/C	N/C	N/C	N/C	N/C	No-cost option	
16-inch steel wheels with centre cap • 215/65 R 16 tyres VX_VIV_29655		•							
16-inch steel wheels with full-diameter wheel trims • 215/65 R 16 tyres VX_VIV_29646_RBK			•	•					
17-inch silver alloy wheels • 215/60 R 17 tyres • Locking wheel bolts	RVF		0	0	•			400.00 480.00	_

NEW VIVARO WHEELS AND TYRES

	Option code	Edition	Dynam	Sportiv	Elite	Vivaro- Dynam	Vivaro- Elite	Price (£) exc. VAT	Price (£) inc. VAT
17-inch steel wheels with full-diameter wheel trims • 215/60 R 17 tyres VX_VIV_29657	RVE		0	0				200.00	240.00

NEW VIVARO DIESEL ENGINES

Engine	1.5 (100PS) Turbo D Start/Stop BlueInjection	1.5 (120PS) Turbo D Start/Stop BlueInjection	2.0 (120PS) Turbo D Start/Stop BlueInjection
Capacity	1499cc	1499cc	1997cc
Maximum power	100PS (75kW) @ 3500rpm	120PS (88kW) @ 3500rpm	120PS (88kW) @ 3500rpm
Maximum torque	270Nm (184 lb.ft.) @ 1600rpm	300Nm (221 lb.ft.) @ 1750rpm	340Nm (251 lb.ft.) @ 2000rpm
		4 cylinders, 4 valves per cylinder, double overhead camshafts	4 cylinders, 4 valves per cylinder, double overhead camshafts
Emission compliance	Euro 6D TEMP (6.2)	Euro 6D TEMP (6.2)	Euro 6D TEMP (6.2)
Service interval	25,000 miles or 2 years (whichever occurs sooner)	25,000 miles or 2 years (whichever occurs sooner)	30,000 miles or 2 years (whichever occurs soone

Engine	2.0 (150PS) Turbo D Start/Stop BlueInjection	2.0 (180PS) Turbo D Start/Stop BlueInjection	
Capacity	1997cc	1997cc	
Maximum power	150PS (110kW) @ 3500rpm	180PS (130kW) @ 3500rpm	
Maximum torque	370Nm (273 lb.ft.) @ 2000rpm	400Nm (295 lb.ft.) @ 2000rpm	
Configuration	4 cylinders, 4 valves per cylinder, double overhead camshafts	4 cylinders, 4 valves per cylinder, double overhead camshafts	
Emission compliance	Euro 6D TEMP (6.2)	Euro 6D TEMP (6.2)	
Service interval	30,000 miles or 2 years (whichever occurs sooner)	30,000 miles or 2 years (whichever occurs sooner)	

NEW VIVARO-E DRIVETRAIN

DRIVETRAIN

BATTERY ENERGY KWH	50	75	
location	under load floor – no in	npact to loading volume	
CO ₂ emmissions	0g/km	0g/km	
EV range (WLTP Combined) miles*	143	205	
Maximum power PS/kW	136/100	136/100	
Maximum torque Nm/lb.ft	260/192	260/192	
Maximum speed mph	81	81	
Acceleration 0-62mph seconds	13.1	14.3	
Battery warranty	8 years 100,000 miles/70% capacity		
Service interval	Initial inspection at 8,000 miles/1 year (whichever comes sooner)		

CHARGING**

Supply	AC (AC Current		Current
	Domestic 8amp	Wallbox 32amp Single-phase	Wallbox 16amp Three-phase	Rapid charge [†] 0-80%
	1.8kWh	7.4kWh	11.kWh ^{††}	100kWh
50kWh battery	28h	7h 30m	4h 45m	30m
75kWh battery	42h	11h 20m	7h	45m

The Vivaro-e is fitted with a 7.4kW on-board charger as standard together with a Mode 3 7kW 6m charging cable. An 11kW on-board charger is available as an extra cost option.

The charging flap's Padlock LED lights up when the cable is correctly plugged in and locked and then acts as a user interface to show the charging status via coloured LED lights:

- White welcome light that helps to light up the area, especially useful in dark conditions
- Flashing green charging in progress
- Solid green charging complete
- Solid blue delayed charging toggled; changes to flashing green when charging commences
- Solid red malfunction

The driver may also choose from two settings:

- Immediate charging (the standard setting) starts charging as soon as the vehicle is docked for charging
- Delayed charging this is especially useful for when cheaper electric rates are desired, e.g. charging at night. Simply enter a charging start time

The Vivaro-e is a battery electric vehicle requiring mains electricity for charging. Range data given has been determined according to WLTP test procedure methodology. The figures shown are intended for comparability purposes only and should only be compared other cars tested to the same technical standard. The range you achieve under real world driving conditions will depend upon a number of factors, including but not limited to: the accessories fitted (pre and post registration); charging frequency; personal driving style; vehicle payload and route characteristics; variations in weather; heating/air conditioning; pre-conditioning and battery condition. For more information, contact your local Vauxhall Retailer.

*WLTP figure includes 50% payload.

†You can obtain 0-80% of the vehicle charge in as low as 32 minutes from a 100kW rapid charging station. Rapid charging stations are widely available across the UK at various locations and their power rating varies, typically from 50kW and sometimes up to 350kW. The charging time may vary according to the type and power of the charging station, the outside temperature at the charging point and the battery temperature.

^{††}With optional 11kWh on-board charger.

^{**}Provisional data.

NEW VIVARO DIMENSIONS

Loadspace Dimensions	L1	L2
Maximum length at load floor – Panel Van	2512 (98.9)	2862 (112.7)
Mid-height load length – Panel Van	2185 (86.0)	2535 (99.8)
Maximum length with load-through facility maximum length to front footwell – Panel Van	3674 (144.6)	4024 (158.4)
Maximum length at load floor – Doublecab	2017 (79.4)	2365 (93.1)
Mid-height load length behind rear seats – Doublecab	1352 (53.3)	1700 (66.9)
Maximum length at load floor – Doublecab with folding bulkhead (bench seat down)	2018 (79.5)	2367 (93.2)
Maximum length at load floor – Doublecab with folding bulkhead (bench seat folded up)	2029 (79.9)	2376 (93.5)
Maximum width	1636 (64.4)	1636 (64.4)
Width between wheel arches	1258 (49.5)	1258 (49.5)
Maximum height	1397 (55.0)	1397 (55.0)
Loadspace Access millimetres (inches)		
Side door aperture height	1241 (48.8)	1241 (48.8)
Side door aperture width	935 (36.8)	935 (36.8)
Rear door aperture height	1220 (48.0)	1220 (48.0)
Rear door aperture width	1282 (50.5)	1282 (50.5)
Loading height – Maximum	613 (24.1)	633 (24.9)
Loading height – Minimum	544 (21.4)	600 (23.6)

Loadspace Volumes cu.m (cu.ft.)	L1	L2
Panel Van	5.3 (187.2)	6.1 (215.4)
Panel Van with load-through facility	5.8 (204.8)	6.6 (233.1)
Doublecab	3.2 (113.0)	4.0 (141.3)
Doublecab with folding bulkhead	4.7 (166.0)	5.5 (194.2)
Exterior dimensions		
Overall length	4959 (129.0)	5309 (209.0)
Width – including door mirrors	2204 (86.8)	2204 (86.8)
Width – excluding door mirrors	1920 (75.6)	1920 (75.6)
Height – standard payload	1905 (75.0)	_
Height – increased payload	1940 (76.4)	1935 (76.2)
Wheelbase	3275 (129.0)	3275 (129.0)
Front overhang	881 (34.7)	881 (34.7)
Rear overhang	803 (31.6)	1153 (45.4)
Ground clearance	150 (5.9)	150 (5.9)

Physically Vivaro-e is the same dimensions as Vivaro with following differences only:

- Ground clearance + 20 mm versus diesel models
- Loading sill height @ kerbweight is similar to diesel models
- Loading sill height @ GVW + 20 mm versus diesel models

NEW VIVARO ACCESSORIES

SAFETY	Total (exc. VAT)
Safety kit (first aid kit, hi-vis vest and	
warning triangle)	£13
Warning triangle	£7
First aid kit	£12
Hi-vis safety vest – Adult	£3
Emergency seat belt cutter and ham	
Philips ADR620 dash cam	£90
Front Foglamps Kit	£443
PRACTICAL	
Wind deflectors	£65
Smokers pack	£42
Fragrance diffuser	£19
Fragrance cartridge	£14
USB charger – 2 front and 2 rear port	s £22
SECURITY	
Alarm system ¹	£361
Anti-lift module for alarm system	£115
VHF volumetric sensor for alarm syst	em £133
PROTECTION	
Rubber front floor mat	£67
Seat covers	
- Driver seat and single passenger se	at £139
Splash guards – Front	£51
Splash guards – Rear²	£53
Rear bumper protector ²	£30
Front parking sensors ²	£313
Rear parking sensors	£327

INTERIOR PROTECTION	Total (exc. VAT
Wooden floor protection - 2 slidir	ng doors
– L1	£288
– L2	£299
– L3	£322
Wooden interior side protection -	2 sliding doors
– L1	£324
– L2	£369
– L3	£382
Wooden wheel arch protection	
- L1/L2/L3	£86
Premium wooden floor protection	n – 2 sliding doors
- L1	£304
– L2	£333
– L3	£37
Premium wooden interior side pre	otection
– 2 sliding doors	
– L1	£376
– L2	£388
– L3	£452
Premium wooden wheel arch pro	tection
– L1/L2/L3	£98
Polypro floor protection - 2 slidin	g doors
– L1	£362
– L2	£39°
– L3	£429
Polypro Interior side protection - 2	2 sliding doors
– L1	£376
– L2	£388
– L3	£452
Polypro wheel arch protection	
- L1/L2/L3	£98

TRANSPORT SYSTEMS	otal (exc. VAT)
Aluminium roof bar single (2 or 3 need Steel roof rack	led) £107
– L1	£1,078
- L2	£1,160
- L3	£1,244
Aluminium roof rack	
– L1	£1,522
- L2	£1,693
- L3	£1,792
Rear door aluminium ladder	£258
Roof Carriers	
Thule ladder tilt 311	£498
Thule ladder holder 330	£116
Thule ladder roller 335	£75
Thule front load stop system (side pro	files) £168
Thule front load stop system 321 (front	t) £79
Thule ratchet tie down strap	£25
Thule fold down load stop 315	£50
Thule square bar adapter	£37
-	

CHARGING	Total (exc. VAT)
Mode 2 emergency charging cable – Type G £487	
Mode 3 charging cable 7.4kW	£276
Mode 3 charging cable 11kW	£309
Mode 3 charging cable 22kW	£365
Cable bag – Mode 2/3	£41
Mode 2 universal charger UK kit 22k	W £1,296
Universal charger – Wall bracket	£88
Universal charger bag	£54
Universal charger – Safety lock	£17
Universal charger - Adapter type 2	£265
Universal charger – Adapter type 3c	£298
Universal charger - Adapter (various)	£100
TOWING	
Tow bar with removable tow ball ³	£375
Tow bar with removable swan's neck	
tow ball ³	£266
Tow bar without tow ball ³	£266

Please note: Prices shown are fully fitted and painted, where applicable and exclude VAT. Please check with your local Vauxhall Retailer for details. It is advisable to ensure your insurance policy is adequate to cover additional fitted accessories. Prices correct at time of publication.

NEW MOVANO RANGE HIGHLIGHTS



EDITION PANEL VAN

Standard features include:

Infotainment:

- AM/FM/DAB digital radio CD/MP3 Player
- Bluetooth® connectivity
- USB audio connection with iPod control
- Two 15-watt speakers
- RDS with Traffic Programme

Safety/security:

- Driver's airbag
- Height-adjustable outer front seatbelts
- Nearside blind spot/junction mirror (in front passenger sunvisor)
- Wide-angle mirror on driver's side
- Electronic stability programme with traction control
- Side wind assist
- Anti-lock braking system
- Full-height steel bulkhead
- Electronic engine deadlock immobiliser
- Remote control central door deadlocking with selective door locking
- Automatic lighting control with tunnel detection
- Internal lockable cargo doors
- Under-floor spare wheel storage Wind down only when rear doors opened

Interior convenience/styling:

- Height-adjustable steering wheel
- Adjustable driver's seat with armest
- Dual front passengers' bench seat
- 12-volt accessory socket
- Overhead storage shelf and 11L lidded glovebox
- Floor-mounted, load-securing eyes

Exterior convenience/styling:

- Rain-sensitive windscreen wipers
- Electrically operated front windows
- Foldable electrically adjustable/ heated mirrors
- Easy access nearside sliding side-access door
- Unglazed rear doors

Mechanical:

- 80-litre fuel tank
- 26-litre AdBlue® tank
- 95Ah maintenance-free battery (105Ah on Tecshift models)
- 185A alternator



DOUBLECAB

Features over Panel Van:

- Fixed windows to standard nearside sliding side-access door and opposite body panel
- Dual front passengers' multi-function office bench seat, featuring flat-folding backrest with twin drinks holders, flat work surface, swivelling tray and underseat storage
- Four-individually contoured rear seats
- Inertia-reel lap and diagonal seatbelts
- Padded head restraints
- Full-length tray under rear seat cushion
- Full-height ABS plastic bulkhead with window



CHASSIS/CREW/ PLATFORM CAB MODELS

Chassis Cab, Crew Cab and Platform Cab models provide the perfect base for one of three factory-built conversions: Tipper, Dropside or Box Van. They also provide an excellent base for a wide variety of specialist body conversions.

Chassis/Crew Cab:

- Box section chassis rails
- Wide top sections with built-in mounting points
- Rear under-run bar (4500 models only)
- Crew Cab models additionally feature a four passenger rear bench seat with underseat storage

Platform Cab:

Ideal for those conversions requiring a low floor and walk-through access from the cab.

					Plated w	eights (kg)				
	Pack Code	Minimum Mass (kg)*	Maximum indicative payload (kg)*	Gross Vehicle Weights (GVW) (kg)	Front axle	Rear axle	Towing weights (kg) Braked	Plated Gross Combination Weights (GCW) (kg)	Price (£) exc. VAT	On-the-road RRP (£) exc. VAT
L1 H1 FWD EDITION PANEL VAN EURO 6D TEM										
2800 2.3 (135PS) Turbo D	5D05 QJIB	1880	920	2800	1550	1650	2500	5300	28,655.00	29,558.33
3300 2.3 (135PS) Turbo D	5D05 QJIC	1880	1420	3300	1650	1900	2500	5800	29,905.00	30,808.33
3500 2.3 (135PS) Turbo D	5D05 QJID	1880	1620	3500	1850	2100	2500	6000	30,555.00	31,458.33
3500 2.3 (150PS) Turbo D S/S	5D05 Q96D	1880	1620	3500	1850	2100	2500	6000	31,665.00	32,568.33
L1 H2 FWD EDITION PANEL VAN EURO 6D TEM	P									
2800 2.3 (135PS) Turbo D	5D05 QJIE	1902	898	2800	1550	1650	2500	5300	29,255.00	30,158.33
3300 2.3 (135PS) Turbo D	5D05 QJIF	1902	1398	3300	1650	1900	2500	5800	30,505.00	31,408.33
3500 2.3 (135PS) Turbo D	5D05 QJIG	1902	1598	3500	1850	2100	2500	6000	31,155.00	32,058.33
3500 2.3 (150PS) Turbo D S/S	5D05 Q96G	1902	1598	3500	1850	2100	2500	6000	32,265.00	33,168.33
L2 H2 FWD EDITION PANEL VAN EURO 6D TEM	P									
3300 2.3 (135PS) Turbo D	5D05 QJIH	1971	1329	3300	1700	1900	2500	5800	31,860.00	32,763.33
3500 2.3 (135PS) Turbo D	5D05 QJIJ	1971	1529	3500	1850	2100	2500	6000	32,510.00	33,413.33
3500 2.3 (150PS) Turbo D S/S	5D05 Q96J	1971	1529	3500	1850	2100	2500	6000	33,620.00	34,523.33
3500 2.3 (180PS) Turbo D S/S Tecshift	5D05 QBFJ	1974	1526	3500	1850	2100	2500	6000	35,745.00	36,648.33

S/S = Start/Stop.

Please note: On-the-road recommended retail prices (RRP) include number plates and delivery to Retailer of £583.33, 12 months' Vehicle Excise Duty (£265.00) and new vehicle first registration fee of £55.00. Excludes fuel and insurance. Vauxhall Motors Limited reserves the right to change, amend or withdraw sales allowances and/or amend pricing at any point in time in anticipation of any tariffs, duties taxes or other costs that Vauxhall Motors believes may increase its cost of importation and/or supply of vehicles after the 31st December 2020.

All Movanos include BlueInjection. Vehicles with BlueInjection technology will need regular AdBlue® top-ups also between servicing requirements. An indicator integrated into the on-board computer will warn you when you need to top up. More information under www.vauxhall.co.uk/adblue. In accordance with regulations R (EC) No. 715/2007 and R (EC) No. 692/2008 (in the versions respectively applicable).

Gross plated weights (including axle weights) quoted on the vehicle plate are to UK plated weight specification and must never be exceeded. Unbraked towing weight 750kg - all models.

^{*}For definitions please refer to Glossary of Terms.

					Plated w	eights (kg)				
	Pack Code	Minimum Mass (kg)*	Maximum indicative payload (kg)*	Gross Vehicle Weights (GVW) (kg)	Front axle	Rear axle	Towing weights (kg) Braked	Plated Gross Combination Weights (GCW) (kg)	Price (£) exc. VAT	On-the-road RRP (£) exc. VAT
L2 H3 FWD EDITION PANEL VAN EURO 6D	TEMP									
3500 2.3 (135PS) Turbo D	5D05 QJIK	2000	1500	3500	1850	2100	2500	6000	33,210.00	34,113.33
3500 2.3 (150PS) Turbo D S/S	5D05 Q96K	2000	1500	3500	1850	2100	2500	6000	34,320.00	35,223.33
3500 2.3 (180PS) Turbo D S/S Tecshift	5D05 QBFK	2069	1431	3500	1850	2100	2500	6000	36,445.00	37,348.33
L3 H2 FWD EDITION PANEL VAN EURO 6D	TEMP									
3500 2.3 (135PS) Turbo D	5D05 QJIL	2069	1431	3500	1850	2100	2500	6000	33,210.00	34,113.33
3500 2.3 (150PS) Turbo D S/S	5D05 Q96L	2069	1431	3500	1850	2100	2500	6000	34,320.00	35,223.33
3500 2.3 (180PS) Turbo D S/S	5D05 QKIL	2069	1431	3500	1850	2100	2500	6000	35,570.00	36,473.33
3500 2.3 (180PS) Turbo D S/S Tecshift	5D05 QBFL	2000	1500	3500	1850	2100	2500	6000	36,445.00	37,348.33
L3 H3 FWD EDITION PANEL VAN EURO 6D	TEMP									
3500 2.3 (135PS) Turbo D	5D05 QJIQ	2076	1424	3500	1850	2100	2500	6000	33,910.00	34,813.33
3500 2.3 (150PS) Turbo D S/S	5D05 Q96Q	2076	1424	3500	1850	2100	2500	6000	35,020.00	35,923.33

S/S = Start/Stop.

Please note: On-the-road recommended retail prices (RRP) include number plates and delivery to Retailer of £583.33, 12 months' Vehicle Excise Duty (£265.00) and new vehicle first registration fee of £55.00. Excludes fuel and insurance. Vauxhall Motors Limited reserves the right to change, amend or withdraw sales allowances and/or amend pricing at any point in time in anticipation of any tariffs, duties taxes or other costs that Vauxhall Motors believes may increase its cost of importation and/or supply of vehicles after the 31st December 2020.

All Movanos include BlueInjection. Vehicles with BlueInjection technology will need regular AdBlue® top-ups also between servicing requirements. An indicator integrated into the on-board computer will warn you when you need to top up. More information under www.vauxhall.co.uk/adblue. In accordance with regulations R (EC) No. 715/2007 and R (EC) No. 692/2008 (in the versions respectively applicable).

Gross plated weights (including axle weights) quoted on the vehicle plate are to UK plated weight specification and must never be exceeded. Unbraked towing weight 750kg - all models.

					Plated w	eights (kg)				
	Pack Code	Minimum Mass (kg)*	Maximum indicative payload (kg)*	Gross Vehicle Weights (GVW) (kg)	Front axle	Rear axle	Towing weights (kg) Braked	Plated Gross Combination Weights (GCW) (kg)	Price (£) exc. VAT	On-the-road RRP (£) exc. VAT
L3 H2 RWD EDITION PANEL VAN EURO VId										
3500 2.3 (130PS) Turbo D	5D05 QGIM	2297	1203	3500	1850	2300	2500	6000	34,510.00	35,413.33
3500 2.3 (145PS) Turbo D S/S	5D05 QHIM	2297	1203	3500	1850	2300	2500	6000	35,620.00	36,523.33
3500 DRW 2.3 (130PS) Turbo D	5D05 QGIN	2352	1148	3500	1850	2800	3000	6500	35,110.00	36,013.33
3500 DRW 2.3 (145PS) Turbo D S/S	5D05 QHIN	2352	1148	3500	1850	2800	3000	6500	36,220.00	37,123.33
4500 DRW 2.3 (130PS) Turbo D Tacho	5D05 QGIP	2352	2148	4500	1850	3200	3000	7500	36,765.00	37,568.33
4500 DRW 2.3 (165PS) Turbo D S/S Tacho	5D05 QIIP	2352	2148	4500	1850	3200	3000	7500	39,125.00	39,928.33
L3 H3 RWD EDITION PANEL VAN EURO VId										
3500 2.3 (130PS) Turbo D	5D05 QGIR	2315	1185	3500	1850	2300	2500	6000	35,210.00	36,113.33
3500 2.3 (145PS) Turbo D S/S	5D05 QHIR	2315	1185	3500	1850	2300	2500	6000	36,320.00	37,223.33
3500 DRW 2.3 (130PS) Turbo D	5D05 QGIS	2375	1125	3500	1850	2800	3000	6500	35,810.00	36,713.33
3500 DRW 2.3 (145PS) Turbo D S/S	5D05 QHIS	2375	1125	3500	1850	2800	3000	6500	36,920.00	37,823.33
4500 DRW 2.3 (130PS) Turbo D Tacho	5D05 QGIT	2375	2125	4500	1850	3200	3000	7500	37,465.00	38,268.33
4500 DRW 2.3 (165PS) Turbo D S/S Tacho	5D05 QIIT	2375	2125	4500	1850	3200	3000	7500	39,825.00	40,628.33

S/S = Start/Stop. DRW = Dual Rear Wheels.

Please note: On-the-road recommended retail prices (RRP) include number plates and delivery to Retailer of £583.33, 12 months' Vehicle Excise Duty at £265.00 (£165.00 on 4500kg models) and new vehicle first registration fee of £55.00. Excludes fuel and insurance. Vauxhall Motors Limited reserves the right to change, amend or withdraw sales allowances and/or amend pricing at any point in time in anticipation of any tariffs, duties taxes or other costs that Vauxhall Motors believes may increase its cost of importation and/or supply of vehicles after the 31st December 2020.

All Movanos include BlueInjection. Vehicles with BlueInjection technology will need regular AdBlue® top-ups also between servicing requirements. An indicator integrated into the on-board computer will warn you when you need to top up. More information under www.vauxhall.co.uk/adblue. In accordance with regulations R (EC) No. 715/2007 and R (EC) No. 692/2008 (in the versions respectively applicable).

Gross plated weights (including axle weights) quoted on the vehicle plate are to UK plated weight specification and must never be exceeded. Unbraked towing weight 750kg - all models.

^{*}For definitions please refer to Glossary of Terms.

			Maninaria		Plated we	eights (kg)		Distant Cyana		
	Pack Code	Minimum Mass (kg)*	Maximum indicative payload (kg)*	Gross Vehicle Weights (GVW) (kg)	Front axle	Rear axle	Towing weights (kg) Braked	Plated Gross Combination Weights (GCW) (kg)	Price (£) exc. VAT	On-the-road RRP (£) exc. VAT
L4 H2 RWD EDITION PANEL VAN EURO VId										
3500 2.3 (130PS) Turbo D	5D05 QGIY	2296	1204	3500	1850	2300	2500	6000	35,410.00	36,313.33
3500 2.3 (145PS) Turbo D S/S	5D05 QHIY	2296	1204	3500	1850	2300	2500	6000	36,520.00	37,423.33
3500 2.3 (165PS) Turbo D S/S	5D05 QIIY	2296	1204	3500	1850	2300	2500	6000	37,770.00	38,673.33
3500 DRW 2.3 (130PS) Turbo D	5D05 QGIU	2392	1108	3500	1850	2800	3000	6500	36,010.00	36,913.33
3500 DRW 2.3 (145PS) Turbo D S/S	5D05 QHIU	2392	1108	3500	1850	2800	3000	6500	37,120.00	38,023.33
4500 DRW 2.3 (130PS) Turbo D Tacho	5D05 QGIV	2392	2108	4500	1850	3200	3000	7500	37,665.00	38,468.33
4500 DRW 2.3 (165PS) Turbo D S/S Tacho	5D05 QIIV	2392	2108	4500	1850	3200	3000	7500	40,025.00	40,828.33
L4 H3 RWD EDITION PANEL VAN EURO VId										
3500 2.3 (130PS) Turbo D	5D05 QGIZ	2343	1157	3500	1850	2300	2500	6000	36,110.00	37,013.33
3500 2.3 (145PS) Turbo D S/S	5D05 QHIZ	2343	1157	3500	1850	2300	2500	6000	37,220.00	38,123.33
3500 2.3 (165PS) Turbo D S/S	5D05 QIIZ	2343	1157	3500	1850	2300	2500	6000	38,470.00	39,373.33
3500 DRW 2.3 (130PS) Turbo D	5D05 QGIW	2463	1037	3500	1850	2800	3000	6500	36,710.00	37,613.33
3500 DRW 2.3 (145PS) Turbo D S/S	5D05 QHIW	2463	1037	3500	1850	2800	3000	6500	37,820.00	38,723.33
4500 DRW 2.3 (130PS) Turbo D Tacho	5D05 QGIX	2463	2037	4500	1850	3200	3000	7500	38,365.00	39,168.33
4500 DRW 2.3 (165PS) Turbo D S/S Tacho	5D05 QIIX	2463	2037	4500	1850	3200	3000	7500	40,725.00	41,528.33

S/S = Start/Stop. DRW = Dual Rear Wheels.

Please note: On-the-road recommended retail prices (RRP) include number plates and delivery to Retailer of £583.33, 12 months' Vehicle Excise Duty at £265.00 (£165.00 on 4500kg models) and new vehicle first registration fee of £55.00. Excludes fuel and insurance. Vauxhall Motors Limited reserves the right to change, amend or withdraw sales allowances and/or amend pricing at any point in time in anticipation of any tariffs, duties taxes or other costs that Vauxhall Motors believes may increase its cost of importation and/or supply of vehicles after the 31st December 2020.

All Movanos include BlueInjection. Vehicles with BlueInjection technology will need regular AdBlue® top-ups also between servicing requirements. An indicator integrated into the on-board computer will warn you when you need to top up. More information under www.vauxhall.co.uk/adblue. In accordance with regulations R (EC) No. 715/2007 and R (EC) No. 692/2008 (in the versions respectively applicable).

Gross plated weights (including axle weights) quoted on the vehicle plate are to UK plated weight specification and must never be exceeded. Unbraked towing weight 750kg - all models.

^{*}For definitions please refer to Glossary of Terms.

NEW MOVANO DOUBLECAB PRICES/WEIGHTS

					Plated we	eights (kg)				
	Pack Code	Minimum Mass (kg)*	Maximum indicative payload (kg)*	Gross Vehicle Weights (GVW) (kg)	Front axle	Rear axle	Towing weights (kg) Braked	Plated Gross Combination Weights (GCW) (kg)	Price (£) exc. VAT	On-the-road RRP (£) exc. VAT
L2 H2 FWD EDITION DOUBLECAB EURO 6D TE	MP									
3500 2.3 (135PS) Turbo D	5DC5 QJIJ	2167	1333	3500	1850	2100	2500	6000	34,160.00	35,063.33
3500 2.3 (150PS) Turbo D S/S	5DC5 Q96J	2167	1333	3500	1850	2100	2500	6000	35,270.00	36,173.33
L3 H2 FWD EDITION DOUBLECAB EURO 6D TE	MP									
3500 2.3 (135PS) Turbo D	5DC5 QJIL	2262	1238	3500	1850	2100	2500	6000	34,860.00	35,763.33
3500 2.3 (150PS) Turbo D S/S	5DC5 Q96L	2262	1238	3500	1850	2100	2500	6000	35,970.00	36,873.33
L3 H2 RWD EDITION DOUBLECAB EURO VId										
3500 2.3 (130PS) Turbo D	5DC5 QGIM	2490	1010	3500	1850	2300	2500	6000	36,160.00	37,063.33
3500 2.3 (145PS) Turbo D S/S	5DC5 QHIM	2490	1010	3500	1850	2300	2500	6000	37,270.00	38,173.33

S/S = Start/Stop.

Please note: On-the-road recommended retail prices (RRP) include number plates and delivery to Retailer of £583.33, 12 months' Vehicle Excise Duty (£265.00) and new vehicle first registration fee of £55.00. Excludes fuel and insurance. Vauxhall Motors Limited reserves the right to change, amend or withdraw sales allowances and/or amend pricing at any point in time in anticipation of any tariffs, duties taxes or other costs that Vauxhall Motors believes may increase its cost of importation and/or supply of vehicles after the 31st December 2020.

All Movanos include BlueInjection. Vehicles with BlueInjection technology will need regular AdBlue® top-ups also between servicing requirements. An indicator integrated into the on-board computer will warn you when you need to top up. More information under www.vauxhall.co.uk/adblue. In accordance with regulations R (EC) No. 715/2007 and R (EC) No. 692/2008 (in the versions respectively applicable).

Gross plated weights (including axle weights) quoted on the vehicle plate are to UK plated weight specification and must never be exceeded. Unbraked towing weight 750kg - all models.

NEW MOVANO CHASSIS CAB PRICES/WEIGHTS

					Plated w	eights (kg)				
	Pack Code	Minimum Mass (kg)*	Maximum indicative payload (kg)*	Gross Vehicle Weights (GVW) (kg)	Front axle	Rear axle	Towing weights (kg) Braked	Plated Gross Combination Weights (GCW) (kg)	Price (£) exc. VAT	On-the-road RRP (£) exc. VAT
L2 H1 FWD CHASSIS CAB EURO 6D TEMP										
3500 2.3 (135PS) Turbo D	5D03 QMIE	1765	1735	3500	1850	2100	2500	6000	30,810.00	31,713.33
L3 H1 FWD CHASSIS CAB EURO 6D TEMP										
3500 2.3 (135PS) Turbo D	5D03 QMIL	1786	1714	3500	1850	2100	2500	6000	31,310.00	32,213.33
3500 2.3 (150PS) Turbo D S/S	5D03 QOIL	1786	1714	3500	1850	2100	2500	6000	32,420.00	33,323.33
L2 H1 RWD CHASSIS CAB EURO 6D TEMP	-									
3500 2.3 (130PS) Turbo D	5D03 QGIF	1878	1622	3500	1850	2300	2500	6000	32,110.00	33,013.33
3500 DRW 2.3 (130PS) Turbo D	5D03 QGIG	2058	1442	3500	1850	2800	3500	7000	32,725.00	33,628.33
4500 DRW 2.3 (165PS) Turbo D S/S Tacho	5D03 QIIH	2058	2442	4500	1850	3200	3000	7500	36,740.00	37,543.33
L3 H1 RWD CHASSIS CAB EURO VId										
3500 2.3 (130PS) Turbo D	5D03 QGIM	1928	1572	3500	1850	2300	2500	6000	32,610.00	33,513.33
3500 2.3 (145PS) Turbo D S/S	5D03 QHIM	1928	1572	3500	1850	2300	2500	6000	33,720.00	34,623.33
3500 DRW 2.3 (130PS) Turbo D	5D03 QGIN	2069	1431	3500	1850	2800	3500	7000	33,210.00	34,113.33
3500 DRW 2.3 (145PS) Turbo D S/S	5D03 QHIN	2069	1431	3500	1850	2800	3500	7000	34,320.00	35,223.33
4500 DRW 2.3 (165PS) Turbo D S/S Tacho	5D03 QIIP	2069	2431	4500	1850	3200	3000	7500	37,225.00	38,028.33

S/S = Start/Stop. DRW = Dual Rear Wheels.

Please note: On-the-road recommended retail prices (RRP) include number plates and delivery to Retailer of £583.33 (exc. VAT), 12 months' Vehicle Excise Duty at £265.00 (£165.00 on 4500kg models) and new vehicle first registration fee of £55.00. Excludes fuel and insurance. Vauxhall Motors Limited reserves the right to change, amend or withdraw sales allowances and/or amend pricing at any point in time in anticipation of any tariffs, duties taxes or other costs that Vauxhall Motors believes may increase its cost of importation and/or supply of vehicles after the 31st December 2020.

All Movanos include BlueInjection. Vehicles with BlueInjection technology will need regular AdBlue® top-ups also between servicing requirements. An indicator integrated into the on-board computer will warn you when you need to top up. More information under www.vauxhall.co.uk/adblue. In accordance with regulations R (EC) No. 715/2007 and R (EC) No. 692/2008 (in the versions respectively applicable).

All conversions must follow 'Vauxhall Converter Requirements' including recommended dimensional data, detailed within Part 1, available at: www.converters-and-groupe-psa.com. The weight of any fitted conversion body will have to be deducted from these figures to establish actual payload and is subject to correct weight distribution. Variations from the recommended dimensions or weights may affect the vehicle's overall centre of gravity and stability. From 29 April 2013 conversion of N1 vehicles was affected by changes to type approval – for further information refer to the VCA website (N2 vehicles were affected from 29 October 2014). For further information please contact conversions@vauxhall.co.uk

Gross plated weights (including axle weights) quoted on the vehicle plate are to UK plated weight specification and must never be exceeded. Unbraked towing weight 750kg - all models.

^{*}For definitions please refer to Glossary of Terms.

NEW MOVANO CHASSIS CAB PRICES/WEIGHTS

					Plated w	eights (kg)				
	Pack Code	Minimum Mass (kg)*	Maximum indicative payload (kg)*	Gross Vehicle Weights (GVW) (kg)	Front axle	Rear axle	Towing weights (kg) Braked	Plated Gross Combination Weights (GCW) (kg)	Price (£) exc. VAT	On-the-road RRP (£) exc. VAT
L4 H1 RWD CHASSIS CAB EURO VId	,									,
3500 DRW 2.3 (130PS) Turbo D	5D03 QGIU	2074	1426	3500	1850	2800	3500	7000	33,910.00	34,813.33
3500 DRW 2.3 (145PS) Turbo D S/S	5D03 QHIU	2074	1426	3500	1850	2800	3500	7000	35,020.00	35,923.33
4500 DRW 2.3 (165PS) Turbo D S/S Tacho	5D03 QIIV	2074	2426	4500	1850	3200	3000	7500	37,925.00	38,728.33

S/S = Start/Stop. DRW = Dual Rear Wheels.

Please note: On-the-road recommended retail prices (RRP) include number plates and delivery to Retailer of £583.33 (exc. VAT), 12 months' Vehicle Excise Duty at £265.00 (£165.00 on 4500kg models) and new vehicle first registration fee of £55.00. Excludes fuel and insurance. Vauxhall Motors Limited reserves the right to change, amend or withdraw sales allowances and/or amend pricing at any point in time in anticipation of any tariffs, duties taxes or other costs that Vauxhall Motors believes may increase its cost of importation and/or supply of vehicles after the 31st December 2020.

All Movanos include BlueInjection. Vehicles with BlueInjection technology will need regular AdBlue® top-ups also between servicing requirements. An indicator integrated into the on-board computer will warn you when you need to top up. More information under www.vauxhall.co.uk/adblue. In accordance with regulations R (EC) No. 715/2007 and R (EC) No. 692/2008 (in the versions respectively applicable).

All conversions must follow 'Vauxhall Convertor Requirements' including recommended dimensional data, detailed within Part 1, available at: www.converters-and-groupe-psa.com. The weight of any fitted conversion body will have to be deducted from these figures to establish actual payload and is subject to correct weight distribution. Variations from the recommended dimensions or weights may affect the vehicle's overall centre of gravity and stability. From 29 April 2013 conversion of N1 vehicles was affected by changes to type approval – for further information refer to the VCA website (N2 vehicles were affected from 29 October 2014). For further information please contact conversions@vauxhall.co.uk

Gross plated weights (including axle weights) quoted on the vehicle plate are to UK plated weight specification and must never be exceeded. Unbraked towing weight 750kg - all models.

NEW MOVANO CREW CAB PRICES/WEIGHTS

			Mavinaruna		Plated w	eights (kg)		Distant Cross		
	Pack Code	Minimum Mass (kg)*	Maximum indicative payload (kg)*	Gross Vehicle Weights (GVW) (kg)	Front axle	Rear axle	Towing weights (kg) Braked	Plated Gross Combination Weights (GCW) (kg)	Price (£) exc. VAT	On-the-road RRP (£) exc. VAT
L2 H1 FWD CREW CAB EURO 6D TEMP										
3500 2.3 (135PS) Turbo D	5D43 QMIE	1949	1551	3500	1850	2100	2500	6000	31,710.00	32,613.33
L3 H1 FWD CREW CAB EURO 6D TEMP										
3500 2.3 (135PS) Turbo D	5D43 QMIL	1958	1542	3500	1850	2100	2500	6000	32,210.00	33,113.33
L2 H1 RWD CREW CAB EURO VId										
3500 2.3 (130PS) Turbo D	5D43 QGIF	2086	1414	3500	1850	2300	2500	6000	33,010.00	33,913.33
L3 H1 RWD CREW CAB EURO VId	'									
3500 2.3 (130PS) Turbo D	5D43 QGIM	2099	1401	3500	1850	2300	2500	6000	33,510.00	34,413.33
3500 DRW 2.3 (130PS) Turbo D	5D43 QGIN	2224	1276	3500	1850	2800	3500	7000	34,110.00	35,013.33
4500 DRW 2.3 (130PS) Turbo D Tacho	5D43 QGIP	2224	2276	4500	1850	3200	3500	7500	35,765.00	36,568.33
4500 DRW 2.3 (165PS) Turbo D S/S Tacho	5D43 QIIP	2224	2276	4500	1850	3200	3000	7500	38,125.00	38,928.33
L4 H1 RWD CREW CAB EURO VId										
3500 2.3 (130PS) Turbo D	5D43 QGIU	2273	1227	3500	1850	2800	3500	7000	34,810.00	35,713.33
4500 DRW 2.3 (165PS) Turbo D S/S Tacho	5D43 QIIV	2273	2227	4500	1850	3200	3500	7500	38,825.00	39,628.33

S/S = Start/Stop. DRW = Dual Rear Wheels.

Please note: On-the-road recommended retail prices (RRP) include number plates and delivery to Retailer of £583.33 (exc. VAT), 12 months' Vehicle Excise Duty at £265.00 (£165.00 on 4500kg models) and new vehicle first registration fee of £55.00. Excludes fuel and insurance. Vauxhall Motors Limited reserves the right to change, amend or withdraw sales allowances and/or amend pricing at any point in time in anticipation of any tariffs, duties taxes or other costs that Vauxhall Motors believes may increase its cost of importation and/or supply of vehicles after the 31st December 2020.

All Movanos include BlueInjection. Vehicles with BlueInjection technology will need regular AdBlue® top-ups also between servicing requirements. An indicator integrated into the on-board computer will warn you when you need to top up. More information under www.vauxhall.co.uk/adblue. In accordance with regulations R (EC) No. 715/2007 and R (EC) No. 692/2008 (in the versions respectively applicable).

All conversions must follow 'Vauxhall Convertor Requirements' including recommended dimensional data, detailed within Part 1, available at: www.converters-and-groupe-psa.com. The weight of any fitted conversion body will have to be deducted from these figures to establish actual payload and is subject to correct weight distribution. Variations from the recommended dimensions or weights may affect the vehicle's overall centre of gravity and stability. From 29 April 2013 conversion of N1 vehicles was affected by changes to type approval – for further information refer to the VCA website (N2 vehicles were affected from 29 October 2014). For further information please contact conversions@vauxhall.co.uk

Gross plated weights (including axle weights) quoted on the vehicle plate are to UK plated weight specification and must never be exceeded. Unbraked towing weight 750kg - all models.

^{*}For definitions please refer to Glossary of Terms.

NEW MOVANO PLATFORM CAB PRICES/WEIGHTS

					Plated we	eights (kg)				
	Pack Code	Minimum Mass (kg)*	Maximum indicative payload (kg)*	Gross Vehicle Weights (GVW) (kg)	Front axle	Rear axle	Towing weights (kg) Braked	Plated Gross Combination Weights (GCW) (kg)	Price (£) exc. VAT	On-the-road RRP (£) exc. VAT
L3 H1 FWD PLATFORM CAB EURO 6D TEMP										
3500 2.3 (135PS) Turbo D	5D32 QMIL	1679	1821	3500	1850	2100	2500	6000	31,310.00	32,213.33
3500 2.3 (150PS) Turbo D S/S	5D32 QOIL	1679	1821	3500	1850	2100	2500	6000	32,420.00	33,323.33
L3 H2 FWD PLATFORM CAB EURO 6D TEMP										
3500 2.3 (135PS) Turbo D	5D32 QMIP	1698	1802	3500	1850	2100	2500	6000	31,910.00	32,813.33
3500 2.3 (150PS) Turbo D S/S	5D32 QOIP	1698	1802	3500	1850	2100	2500	6000	33,020.00	33,923.33

S/S = Start/Stop.

Please note: On-the-road recommended retail prices (RRP) include number plates and delivery to Retailer of £583.33 (exc. VAT), 12 months' Vehicle Excise Duty at £265.00 and new vehicle first registration fee of £55.00. Excludes fuel and insurance. Vauxhall Motors Limited reserves the right to change, amend or withdraw sales allowances and/or amend pricing at any point in time in anticipation of any tariffs, duties taxes or other costs that Vauxhall Motors believes may increase its cost of importation and/or supply of vehicles after the 31st December 2020.

All Movanos include BlueInjection. Vehicles with BlueInjection technology will need regular AdBlue® top-ups also between servicing requirements. An indicator integrated into the on-board computer will warn you when you need to top up. More information under www.vauxhall.co.uk/adblue. In accordance with regulations R (EC) No. 715/2007 and R (EC) No. 692/2008 (in the versions respectively applicable).

All conversions must follow 'Vauxhall Convertor Requirements' including recommended dimensional data, detailed within Part 1, available at: www.converters-and-groupe-psa.com. The weight of any fitted conversion body will have to be deducted from these figures to establish actual payload and is subject to correct weight distribution. Variations from the recommended dimensions or weights may affect the vehicle's overall centre of gravity and stability. From 29 April 2013 conversion of N1 vehicles was affected by changes to type approval – for further information refer to the VCA website (N2 vehicles were affected from 29 October 2014). For further information please contact conversions@vauxhall.co.uk

Gross plated weights (including axle weights) quoted on the vehicle plate are to UK plated weight specification and must never be exceeded. Unbraked towing weight 750kg - all models.

NEW MOVANO TIPPER PRICES/WEIGHTS

			Mandaga		Plated we	eights (kg)		Distant Course		
	Pack Code	Minimum Mass (kg)*	Maximum indicative payload (kg)*	Gross Vehicle Weights (GVW) (kg)	Front axle	Rear axle	Towing weights (kg) Braked	Plated Gross Combination Weights (GCW) (kg)	Price (£) exc. VAT	On-the-road RRP (£) exc. VAT
L2 H1 FWD CHASSIS CAB TIPPER EURO 6D TEI	MP									
3500 2.3 (135PS) Turbo D	5DT1 QMIE	2262	1238	3500	1850	2100	2500	6000	37,710.00	38,613.33
3500 2.3 (150PS) Turbo D S/S	5DT1 QOIE	2262	1238	3500	1850	2100	2500	6000	38,820.00	39,723.33
3500 2.3 (180PS) Turbo D S/S	5DT1 QNIE	2262	1238	3500	1850	2100	2500	6000	40,070.00	40,973.33
L2 H1 RWD CHASSIS CAB TIPPER EURO VId										
3500 DRW 2.3 (130PS) Turbo D	5DT1 QGIG	2544	956	3500	1850	2800	3500	7000	39,625.00	40,528.33
3500 DRW 2.3 (145PS) Turbo D S/S	5DT1 QHIG	2544	956	3500	1850	2800	3500	7000	40,735.00	41,638.33
3500 DRW 2.3 (165PS) Turbo D S/S	5DT1 QIIG	2544	956	3500	1850	2800	3500	7000	41,685.00	42,588.33
4500 DRW 2.3 (165PS) Turbo D S/S Tacho	5DT1 QIIH	2544	1956	4500	1850	3200	3000	7500	43,640.00	44,443.33
L3 H1 RWD CHASSIS CAB TIPPER EURO VId										
3500 DRW 2.3 (130PS) Turbo D	5DT1 QGIN	2658	842	3500	1850	2800	3500	7000	40,110.00	41,013.33
3500 DRW 2.3 (145PS) Turbo D S/S	5DT1 QHIN	2658	842	3500	1850	2800	3500	7000	41,220.00	42,123.33
4500 DRW 2.3 (165PS) Turbo D S/S Tacho	5DT1 QIIP	2658	1842	4500	1850	3200	3000	7350	44,125.00	44,928.33

S/S = Start/Stop. DRW = Dual Rear Wheels.

Please note: On-the-road recommended retail prices (RRP) include number plates and delivery to Retailer of £583.33 (exc. VAT), 12 months' Vehicle Excise Duty at £265.00 (£165.00 on 4500kg models) and new vehicle first registration fee of £55.00. Excludes fuel and insurance. Vauxhall Motors Limited reserves the right to change, amend or withdraw sales allowances and/or amend pricing at any point in time in anticipation of any tariffs, duties taxes or other costs that Vauxhall Motors believes may increase its cost of importation and/or supply of vehicles after the 31st December 2020.

All Movanos include BlueInjection. Vehicles with BlueInjection technology will need regular AdBlue® top-ups also between servicing requirements. An indicator integrated into the on-board computer will warn you when you need to top up. More information under www.vauxhall.co.uk/adblue. In accordance with regulations R (EC) No. 715/2007 and R (EC) No. 692/2008 (in the versions respectively applicable).

Gross plated weights (including axle weights) quoted on the vehicle plate are to UK plated weight specification and must never be exceeded. Unbraked towing weight 750kg - all models.

NEW MOVANO TIPPER PRICES/WEIGHTS

					Plated we	eights (kg)				
	Pack Code	Minimum Mass (kg)*	Maximum indicative payload (kg)*	Gross Vehicle Weights (GVW) (kg)	Front axle	Rear axle	Towing weights (kg) Braked	Plated Gross Combination Weights (GCW) (kg)	Price (£) exc. VAT	On-the-road RRP (£) exc. VAT
L3 H1 FWD CREW CAB TIPPER EURO 6D TEM	P (6-seater)									
3500 2.3 (145PS) Turbo D S/S	5DTC QHIL	2446	1054	3500	1850	2100	2500	6000	40,220.00	41,123.33
L3 H1 RWD CREW CAB TIPPER EURO VId (7-se	eater)									
4500 DRW 2.3 (165PS) Turbo D S/S Tacho	5DTC QIIP	2727	1773	4500	1850	3200	3000	7500	45,025.00	45,828.33

S/S = Start/Stop. DRW = Dual Rear Wheels.

Please note: On-the-road recommended retail prices (RRP) include number plates and delivery to Retailer of £583.33 (exc. VAT), 12 months' Vehicle Excise Duty at £265.00 (£165.00 on 4500kg models) and new vehicle first registration fee of £55.00. Excludes fuel and insurance. Vauxhall Motors Limited reserves the right to change, amend or withdraw sales allowances and/or amend pricing at any point in time in anticipation of any tariffs, duties taxes or other costs that Vauxhall Motors believes may increase its cost of importation and/or supply of vehicles after the 31st December 2020.

All Movanos include BlueInjection. Vehicles with BlueInjection technology will need regular AdBlue® top-ups also between servicing requirements. An indicator integrated into the on-board computer will warn you when you need to top up. More information under www.vauxhall.co.uk/adblue. In accordance with regulations R (EC) No. 715/2007 and R (EC) No. 692/2008 (in the versions respectively applicable).

NEW MOVANO DROPSIDE PRICES/WEIGHTS

					Plated we	eights (kg)				
	Pack Code	Minimum Mass (kg)*	Maximum indicative payload (kg)*	Gross Vehicle Weights (GVW) (kg)	Front axle	Rear axle	Towing weights (kg) Braked	Plated Gross Combination Weights (GCW) (kg)	Price (£) exc. VAT	On-the-road RRP (£) exc. VAT
L2 H1 FWD CHASSIS CAB DROPSIDE EURO	6D TEMP									
3500 2.3 (135PS) Turbo D	5DD1 QMIE	2077	1423	3500	1850	2100	2500	6000	32,760.00	33,663.33
3500 2.3 (150PS) Turbo D S/S	5DD1 QOIE	2077	1423	3500	1850	2100	2500	6000	33,870.00	34,773.33
L3 H1 FWD CHASSIS CAB DROPSIDE EURO	6D TEMP					,				
3500 2.3 (135PS) Turbo D	5DD1 QMIL	2151	1349	3500	1850	2100	2500	6000	33,760.00	34,663.33
3500 2.3 (150PS) Turbo D S/S	5DD1 QOIL	2151	1349	3500	1850	2100	2500	6000	34,870.00	35,773.33
L2 H1 RWD CHASSIS CAB DROPSIDE EURO	Vld					,				
3500 2.3 (130PS) Turbo D	5DD1 QGIF	2288	1212	3500	1850	2300	2500	6000	34,060.00	34,963.33
3500 2.3 (145PS) Turbo D S/S	5DD1 QHIF	2288	1212	3500	1850	2300	2500	6000	35,170.00	36,073.33
3500 DRW 2.3 (130PS) Turbo D	5DD1 QGIG	2391	1109	3500	1850	2800	3500	7000	34,675.00	35,578.33
3500 DRW 2.3 (145PS) Turbo D S/S	5DD1 QHIG	2391	1109	3500	1850	2800	3500	7000	35,785.00	36,688.33
L3 H1 RWD CHASSIS CAB DROPSIDE EURO	VId									
3500 DRW 2.3 (145PS) Turbo D S/S	5DD1 QHIN	2442	1058	3500	1850	2800	3500	7000	36,770.00	37,673.33
4500 DRW 2.3 (130PS) Turbo D Tacho	5DD1 QGIP	2442	2058	4500	1850	3200	3000	7500	37,315.00	38,118.33
L4 H1 RWD CHASSIS CAB DROPSIDE EURO	VId									
3500 DRW 2.3 (145PS) Turbo D S/S	5DD1 QHIU	2483	1017	3500	1850	2800	3500	7000	37,470.00	38,373.33
4500 DRW 2.3 (130PS) Turbo D Tacho	5DD1 QGIV	2483	2017	4500	1850	3200	3000	7500	38,015.00	38,818.33
4500 DRW 2.3 (165PS) Turbo D S/S Tacho	5DD1 QIIV	2483	2017	4500	1850	3200	3000	7500	40,375.00	41,178.33

S/S = Start/Stop. DRW = Dual Rear Wheels.

Please note: On-the-road recommended retail prices (RRP) include number plates and delivery to Retailer of £583.33 (exc. VAT), 12 months' Vehicle Excise Duty at £265.00 (£165.00 on 4500kg models) and new vehicle first registration fee of £55.00. Excludes fuel and insurance. Vauxhall Motors Limited reserves the right to change, amend or withdraw sales allowances and/or amend pricing at any point in time in anticipation of any tariffs, duties taxes or other costs that Vauxhall Motors believes may increase its cost of importation and/or supply of vehicles after the 31st December 2020.

All Movanos include BlueInjection. Vehicles with BlueInjection technology will need regular AdBlue® top-ups also between servicing requirements. An indicator integrated into the on-board computer will warn you when you need to top up. More information under www.vauxhall.co.uk/adblue. In accordance with regulations R (EC) No. 715/2007 and R (EC) No. 692/2008 (in the versions respectively applicable).

NEW MOVANO DROPSIDE PRICES/WEIGHTS

					Plated we	eights (kg)				
	Pack Code	Minimum Mass (kg)*	Maximum indicative payload (kg)*	Gross Vehicle Weights (GVW) (kg)	Front axle	Rear axle	Towing weights (kg) Braked	Plated Gross Combination Weights (GCW) (kg)	Price (£) exc. VAT	On-the-road RRP (£) exc. VAT
L2 H1 FWD CREW CAB DROPSIDE EURO 6D TE	MP					,				
3500 2.3 (135PS) Turbo D	5DDC QMIE	2215	1285	3500	1850	2100	2500	6000	33,660.00	34,563.33
L3 H1 FWD CREW CAB DROPSIDE EURO 6D TE	MP									
3500 2.3 (135PS) Turbo D	5DDC QMIL	2271	1229	3500	1850	2100	2500	6000	34,160.00	35,063.33
3500 2.3 (150PS) Turbo D S/S	5DDC QOIL	2271	1229	3500	1850	2100	2500	6000	35,270.00	36,173.33
L2 H1 RWD CREW CAB DROPSIDE EURO VId	•									
3500 2.3 (130PS) Turbo D	5DDC QGIF	2352	1148	3500	1850	2300	2500	6000	34,960.00	35,863.33
L4 H1 RWD CREW CAB DROPSIDE EURO VId	•									
4500 DRW 2.3 (165PS) Turbo D S/S Tacho	5DDC QIIV	2627	1873	4500	1850	3200	3000	7500	41,275.00	42,078.33

S/S = Start/Stop. DRW = Dual Rear Wheels.

Please note: On-the-road recommended retail prices (RRP) include number plates and delivery to Retailer of £583.33 (exc. VAT), 12 months' Vehicle Excise Duty at £265.00 on 4500kg models) and new vehicle first registration fee of £55.00. Excludes fuel and insurance. Vauxhall Motors Limited reserves the right to change, amend or withdraw sales allowances and/or amend pricing at any point in time in anticipation of any tariffs, duties taxes or other costs that Vauxhall Motors believes may increase its cost of importation and/or supply of vehicles after the 31st December 2020.

All Movanos include BlueInjection. Vehicles with BlueInjection technology will need regular AdBlue® top-ups also between servicing requirements. An indicator integrated into the on-board computer will warn you when you need to top up. More information under www.vauxhall.co.uk/adblue. In accordance with regulations R (EC) No. 715/2007 and R (EC) No. 692/2008 (in the versions respectively applicable).

NEW MOVANO BOX VAN PRICES/WEIGHTS

					Plated we	eights (kg)				
	Pack Code	Minimum Mass (kg)*	Maximum indicative payload (kg)*	Gross Vehicle Weights (GVW) (kg)	Front axle	Rear axle	Towing weights (kg) Braked	Plated Gross Combination Weights (GCW) (kg)	Price (£) exc. VAT	On-the-road RRP (£) exc. VAT
L3 H1 FWD CHASSIS CAB BOX VAN 20 cu.m EU	RO VId									
3500 2.3 (145PS) Turbo D	5DB1 QHIL	2367	1133	3500	1850	2100	2500	6000	38,100.00	39,003.33

Please note: On-the-road recommended retail prices (RRP) include number plates and delivery to Retailer of £583.33 (exc. VAT), 12 months' Vehicle Excise Duty £265.00 and new vehicle first registration fee of £55.00. Excludes fuel and insurance. Vauxhall Motors Limited reserves the right to change, amend or withdraw sales allowances and/or amend pricing at any point in time in anticipation of any tariffs, duties taxes or other costs that Vauxhall Motors believes may increase its cost of importation and/or supply of vehicles after the 31st December 2020.

All Movanos include BlueInjection. Vehicles with BlueInjection technology will need regular AdBlue® top-ups also between servicing requirements. An indicator integrated into the on-board computer will warn you when you need to top up. More information under www.vauxhall.co.uk/adblue. In accordance with regulations R (EC) No. 715/2007 and R (EC) No. 692/2008 (in the versions respectively applicable).

	NEDC Fuel economy	y mpg (litres/100km)#			WLTP Fuel economy	y mpg (litres/100km)#	#	
	Combined	Combined	CO ₂ (g/km)#	Combined	Combined	CO ₂ ((g/km)##
	Low	High	High	Low	Low	High	High	Low
L1 H1 FWD EDITION PANEL VAN EURO 6D TEMP	·							
2800 2.3 (135PS) Turbo D	40.3 (7.0)	41.5 (6.8)	185	181	26.9 (10.5)	30.7 (9.2)	276	241
3300 2.3 (135PS) Turbo D	40.3 (7.0)	41.5 (6.8)	185	180	26.9 (10.5)	30.4 (9.3)	276	245
3500 2.3 (135PS) Turbo D	40.3 (7.0)	41.5 (6.8)	184	180	26.9 (10.5)	30.1 (9.4)	276	247
3500 2.3 (150PS) Turbo D S/S	47.0 (6.0)	47.0 (6.0)	159	158	27.4 (10.3)	30.7 (9.2)	270	241
L1 H2 FWD EDITION PANEL VAN EURO 6D TEMP			'				'	
2800 2.3 (135PS) Turbo D	38.1 (7.4)	39.2 (7.2)	195	191	26.9 (10.5)	30.1 (9.4)	276	247
3300 2.3 (135PS) Turbo D	38.1 (7.4)	39.2 (7.2)	195	190	26.9 (10.5)	29.4 (9.6)	276	252
3500 2.3 (135PS) Turbo D	38.1 (7.4)	39.2 (7.2)	194	190	26.9 (10.5)	29.1 (9.7)	276	254
3500 2.3 (150PS) Turbo D S/S	45.5 (6.2)	46.3 (6.1)	163	161	27.4 (10.3)	30.1 (9.4)	270	247
L2 H2 FWD EDITION PANEL VAN EURO 6D TEMP	·							
3300 2.3 (135PS) Turbo D	38.1 (7.4)	39.2 (7.2)	196	191	26.9 (10.5)	29.4 (9.6)	276	253
3500 2.3 (135PS) Turbo D	38.1 (7.4)	39.2 (7.2)	196	191	26.9 (10.5)	29.1 (9.7)	276	255
3500 2.3 (150PS) Turbo D S/S	45.5 (6.2)	46.3 (6.1)	163	162	27.4 (10.3)	30.1 (9.4)	270	248
3500 2.3 (180PS) Turbo D S/S Tecshift	36.7 (7.7)	38.1 (7.4)	204	194	26.9 (10.5)	29.4 (9.6)	275	252

S/S = Start/Stop.

For fuel economy and CO₂ two sets of data are provided. All engines are validated to emissions standard Euro 6D Temp (6.2) which uses the newer WLTP cycle. This cycle is intended to be a closer representation to economy achieved in the real world and is included for this transparency. NEDC figures are not from the older cycle but in fact are a derived back-correlation calculation from the WLTP test data. Some systems and protocols such as the 2020 CO₂ target will use this figure, and hence it is included for this, and also to enable comparison to outgoing models.

^{##}Fuel consumption and CO₂ emission data are determined according to the WLTP test cycle. Full data relating to WLTP test cycles can be found at: www.vauxhall.co.uk/wltp

	NEDC Fuel economy	y mpg (litres/100km)#			WLTP Fuel economy mpg (litres/100km)##			
	Combined	Combined	CO ₂ (g/km)#	Combined	Combined	CO ₂ (g/km)##
	Low	High	High	Low	Low	High	High	Low
L2 H3 FWD EDITION PANEL VAN EURO 6D TEMP	·				•			
3500 2.3 (135PS) Turbo D	36.7 (7.7)	37.6 (7.5)	203	198	26.9 (10.5)	28.2 (10.0)	276	262
3500 2.3 (150PS) Turbo D S/S	44.8 (6.3)	45.5 (6.2)	165	164	27.4 (10.3)	29.1 (9.7)	270	254
3500 2.3 (180PS) Turbo D S/S Tecshift	35.8 (7.9)	37.6 (7.5)	209	198	26.9 (10.5)	28.5 (9.9)	275	259
L3 H2 FWD EDITION PANEL VAN EURO 6D TEMP								
3500 2.3 (135PS) Turbo D	37.1 (7.6)	38.1 (7.4)	201	196	26.9 (10.5)	28.8 (9.8)	276	257
3500 2.3 (150PS) Turbo D S/S	45.5 (6.2)	45.5 (6.2)	165	163	27.4 (10.3)	29.7 (9.5)	270	250
3500 2.3 (180PS) Turbo D S/S	40.0 (7.1)	40.3)7.0)	187	185	26.9 (10.5)	29.1 (9.7)	277	256
3500 2.3 (180PS) Turbo D S/S Tecshift	35.8 (7.9)	37.6 (7.5)	208	197	26.9 (10.5)	29.1 (9.7)	275	254
L3 H3 FWD EDITION PANEL VAN EURO 6D TEMP	· · · · · · · · · · · · · · · · · · ·							,
3500 2.3 (135PS) Turbo D	35.7 (7.9)	36.7 (7.7)	208	203	26.9 (10.5)	28.2 (10.0)	276	264
3500 2.3 (150PS) Turbo D S/S	44.8 (6.3)	44.8 (6.3)	167	165	27.4 (10.3)	29.1 (9.7)	270	256

S/S = Start/Stop.

For fuel economy and CO₂ two sets of data are provided. All engines are validated to emissions standard Euro 6D Temp (6.2) which uses the newer WLTP cycle. This cycle is intended to be a closer representation to economy achieved in the real world and is included for this transparency. NEDC figures are not from the older cycle but in fact are a derived back-correlation calculation from the WLTP test data. Some systems and protocols such as the 2020 CO₂ target will use this figure, and hence it is included for this, and also to enable comparison to outgoing models.

^{##}Fuel consumption and CO₂ emission data are determined according to the WLTP test cycle. Full data relating to WLTP test cycles can be found at: www.vauxhall.co.uk/wltp

	NEDC Fuel econom	y mpg (litres/100km)#			WLTP Fuel economy mpg (litres/100km)##				
	Combined	Combined	CO ₂ (g/km)#	Combined	Combined	CO ₂ (g/km)##	
	Low	High	High	Low	Low	High	High	Low	
L3 H2 RWD EDITION PANEL VAN EURO VId									
3500 2.3 (130PS) Turbo D	_	32.9 (8.6)	_	224	N/A	N/A	N/A	N/A	
3500 2.3 (145PS) Turbo D S/S		38.7 (7.3		191	N/A	N/A	N/A	N/A	
3500 DRW 2.3 (130PS) Turbo D	_	32.9 (8.6)	_	224	N/A	N/A	N/A	N/A	
3500 DRW 2.3 (145PS) Turbo D S/S	_	38.7 (7.3	_	191	N/A	N/A	N/A	N/A	
L3 H3 RWD EDITION PANEL VAN EURO VId									
3500 2.3 (130PS) Turbo D	_	32.9 (8.6)	_	224	N/A	N/A	N/A	N/A	
3500 2.3 (145PS) Turbo D S/S	_	38.7 (7.3	_	191	N/A	N/A	N/A	N/A	
3500 DRW 2.3 (130PS) Turbo D	_	32.9 (8.6)	_	224	N/A	N/A	N/A	N/A	
3500 DRW 2.3 (145PS) Turbo D S/S	_	38.7 (7.3	_	191	N/A	N/A	N/A	N/A	
	<u> </u>				1				

S/S = Start/Stop. DRW = Dual Rear Wheels.

For fuel economy and CO₂ two sets of data are provided. All engines are validated to emissions standard Euro 6D Temp (6.2) which uses the newer WLTP cycle. This cycle is intended to be a closer representation to economy achieved in the real world and is included for this transparency. NEDC figures are not from the older cycle but in fact are a derived back-correlation calculation from the WLTP test data. Some systems and protocols such as the 2020 CO₂ target will use this figure, and hence it is included for this, and also to enable comparison to outgoing models.

^{##}Fuel consumption and CO₂ emission data are determined according to the WLTP test cycle. Full data relating to WLTP test cycles can be found at: www.vauxhall.co.uk/wltp

	NEDC Fuel econom	NEDC Fuel economy mpg (litres/100km)#				WLTP Fuel economy mpg (litres/100km)##			
	Combined	Combined	CO ₂ (g/km)#	Combined	Combined	CO ₂ (g/km)##	
	Low	High	High	Low	Low	High	High	Low	
L4 H2 RWD EDITION PANEL VAN EURO VId									
3500 2.3 (130PS) Turbo D	_	32.9 (8.6)	_	224	N/A	N/A	N/A	N/A	
3500 2.3 (145PS) Turbo D S/S	_	38.7 (7.3)	_	191	N/A	N/A	N/A	N/A	
3500 2.3 (165PS) Turbo D S/S	_	34.9 (8.1)	_	211	N/A	N/A	N/A	N/A	
3500 DRW 2.3 (130PS) Turbo D	_	32.9 (8.6)	_	224	N/A	N/A	N/A	N/A	
3500 DRW 2.3 (145PS) Turbo D S/S	_	38.7 (7.3)	_	191	N/A	N/A	N/A	N/A	
L4 H3 RWD EDITION PANEL VAN EURO VId								•	
3500 2.3 (130PS) Turbo D	_	32.9 (8.6)	_	224	N/A	N/A	N/A	N/A	
3500 2.3 (145PS) Turbo D S/S	_	38.7 (7.3)	_	191	N/A	N/A	N/A	N/A	
3500 2.3 (165PS) Turbo D S/S	_	34.9 (8.1)	_	211	N/A	N/A	N/A	N/A	
3500 DRW 2.3 (130PS) Turbo D	_	32.9 (8.6)	_	224	N/A	N/A	N/A	N/A	
3500 DRW 2.3 (145PS) Turbo D S/S	_	38.7 (7.3)	_	191	N/A	N/A	N/A	N/A	

S/S = Start/Stop. DRW = Dual Rear Wheels.

For fuel economy and CO₂ two sets of data are provided. All engines are validated to emissions standard Euro 6D Temp (6.2) which uses the newer WLTP cycle. This cycle is intended to be a closer representation to economy achieved in the real world and is included for this transparency. NEDC figures are not from the older cycle but in fact are a derived back-correlation calculation from the WLTP test data. Some systems and protocols such as the 2020 CO₂ target will use this figure, and hence it is included for this, and also to enable comparison to outgoing models.

^{##}Fuel consumption and CO₂ emission data are determined according to the WLTP test cycle. Full data relating to WLTP test cycles can be found at: www.vauxhall.co.uk/wltp

	NEDC Fuel econom	y mpg (litres/100km)#	•		WLTP Fuel economy mpg (litres/100km)##			
	Combined	Combined		g/km)#	Combined	Combined	CO ₂ ((g/km)##
	Low	High	High	Low	Low	High	High	Low
L2 H2 FWD EDITION DOUBLECAB EURO 6D TEMP	•							
3500 2.3 (135PS) Turbo D	36.2 (7.8)	36.7 (7.7)	207	203	26.9 (10.5)	28.5 (9.9)	276	259
3500 2.3 (150PS) Turbo D S/S	44.8 (6.3)	46.3 (6.1)	167	162	27.5 (10.3)	29.4 (9.6)	270	252
L3 H2 FWD EDITION DOUBLECAB EURO 6D TEMP	·							
3500 2.3 (135PS) Turbo D	35.7 (7.9)	36.7 (7.7)	209	204	26.9 (10.5)	28.2 (10.0)	276	262
3500 2.3 (150PS) Turbo D S/S	44.8 (6.3)	45.5 (6.2)	167	163	27.5 (10.3)	29.1 (9.7)	270	254
L3 H2 RWD EDITION DOUBLECAB EURO VId	·							
3500 2.3 (130PS) Turbo D	_	32.9 (8.6)	_	224	N/A	N/A	N/A	N/A
3500 2.3 (145PS) Turbo D S/S	_	38.7 (7.3)	_	191	N/A	N/A	N/A	N/A

S/S = Start/Stop.

For fuel economy and CO₂ two sets of data are provided. All engines are validated to emissions standard Euro 6D Temp (6.2) which uses the newer WLTP cycle. This cycle is intended to be a closer representation to economy achieved in the real world and is included for this transparency. NEDC figures are not from the older cycle but in fact are a derived back-correlation calculation from the WLTP test data. Some systems and protocols such as the 2020 CO₂ target will use this figure, and hence it is included for this, and also to enable comparison to outgoing models.

^{##}Fuel consumption and CO₂ emission data are determined according to the WLTP test cycle. Full data relating to WLTP test cycles can be found at: www.vauxhall.co.uk/wltp

	NEDC Fuel econom	y mpg (litres/100km)#			WLTP Fuel economy mpg (litres/100km)##			
	Combined	Combined	CO ₂ (g/km)#	Combined	Combined	CO ₂ ((g/km)##
	Low	High	High	Low	Low	High	High	Low
L2 H1 FWD CHASSIS CAB EURO 6D TEMP								
3500 2.3 (135PS) Turbo D	39.2 (7.2)	39.2 (7.2)	191	191	22.7 (12.5)	22.8 (12.4)	327	327
L3 H1 FWD CHASSIS CAB EURO 6D TEMP								
3500 2.3 (135PS) Turbo D	39.2 (7.2)	39.2 (7.2)	191	191	22.7 (12.5)	22.8 (12.4)	327	327
3500 2.3 (150PS) Turbo D S/S	42.8 (6.6)	42.8 (6.6)	175	175	23.0 (12.3)	22.9 (12.3)	323	323
L2 H1 RWD CHASSIS CAB EURO 6D TEMP								
3500 2.3 (130PS) Turbo D	_	39.2 (7.2)	_	224	N/A	N/A	N/A	N/A
3500 DRW 2.3 (130PS) Turbo D	_	39.2 (7.2)	_	224	N/A	N/A	N/A	N/A
L3 H1 RWD CHASSIS CAB EURO VId								
3500 2.3 (130PS) Turbo D	_	32.9 (8.6)	_	224	N/A	N/A	N/A	N/A
3500 2.3 (145PS) Turbo D S/S	_	38.7 (7.3)	_	191	N/A	N/A	N/A	N/A
3500 DRW 2.3 (130PS) Turbo D	_	32.9 (8.6)	_	224	N/A	N/A	N/A	N/A
3500 DRW 2.3 (145PS) Turbo D S/S	_	38.7 (7.3)	_	191	N/A	N/A	N/A	N/A
L4 H1 RWD CHASSIS CAB EURO VId								
3500 DRW 2.3 (130PS) Turbo D	_	32.9 (8.6)	_	224	N/A	N/A	N/A	N/A
3500 DRW 2.3 (145PS) Turbo D S/S	_	38.7 (7.3)	_	191	N/A	N/A	N/A	N//

S/S = Start/Stop. DRW = Dual Rear Wheels.

For fuel economy and CO₂ two sets of data are provided. All engines are validated to emissions standard Euro 6D Temp (6.2) which uses the newer WLTP cycle. This cycle is intended to be a closer representation to economy achieved in the real world and is included for this transparency. NEDC figures are not from the older cycle but in fact are a derived back-correlation calculation from the WLTP test data. Some systems and protocols such as the 2020 CO₂ target will use this figure, and hence it is included for this, and also to enable comparison to outgoing models.

^{##}Fuel consumption and CO₂ emission data are determined according to the WLTP test cycle. Full data relating to WLTP test cycles can be found at: www.vauxhall.co.uk/wltp

	NEDC Fuel economy	NEDC Fuel economy mpg (litres/100km)#				WLTP Fuel economy mpg (litres/100km)##			
	Combined	Combined	CO ₂ (g/km)#	Combined	Combined	CO ₂ (g/km)##	
	Low	High	High	Low	Low	High	High	Low	
L2 H1 FWD CREW CAB EURO 6D TEMP	•								
3500 2.3 (135PS) Turbo D	39.2 (7.2)	39.2 (7.2)	191	191	22.7 (12.5)	22.8 (12.4)	327	327	
L3 H1 FWD CREW CAB EURO 6D TEMP									
3500 2.3 (135PS) Turbo D	39.2 (7.2)	39.2 (7.2)	191	191	22.7 (12.5)	22.8 (12.4)	327	327	
L2 H1 RWD CREW CAB EURO VId	·								
3500 2.3 (130PS) Turbo D	_	39.2 (7.2)	_	224	N/A	N/A	N/A	N/A	
L3 H1 RWD CREW CAB EURO VId	·								
3500 2.3 (130PS) Turbo D	_	39.2 (7.2)	_	224	N/A	N/A	N/A	N/A	
3500 DRW 2.3 (130PS) Turbo D	_	39.2 (7.2)	_	224	N/A	N/A	N/A	N/A	
L4 H1 RWD CREW CAB EURO VId	<u>'</u>				·				
3500 2.3 (130PS) Turbo D	_	39.2 (7.2)	_	224	N/A	N/A	N/A	N/A	

DRW = Dual Rear Wheels.

For fuel economy and CO₂ two sets of data are provided. All engines are validated to emissions standard Euro 6D Temp (6.2) which uses the newer WLTP cycle. This cycle is intended to be a closer representation to economy achieved in the real world and is included for this transparency. NEDC figures are not from the older cycle but in fact are a derived back-correlation calculation from the WLTP test data. Some systems and protocols such as the 2020 CO₂ target will use this figure, and hence it is included for this, and also to enable comparison to outgoing models.

^{##}Fuel consumption and CO₂ emission data are determined according to the WLTP test cycle. Full data relating to WLTP test cycles can be found at: www.vauxhall.co.uk/wltp

	NEDC Fuel economy	NEDC Fuel economy mpg (litres/100km)#					!	
	Combined	Combined	CO ₂ (g/km)#	Combined	Combined High	CO ₂ (g/km)##
	Low	High	High	Low	Low		High	Low
L3 H1 FWD PLATFORM CAB EURO 6D TEMP								
3500 2.3 (135PS) Turbo D	39.2 (7.2)	39.2 (7.2)	191	191	22.7 (12.5)	22.8 (12.4)	327	327
3500 2.3 (150PS) Turbo D S/S	42.8 (6.6)	42.8 (6.6)	175	175	23.0 (12.3)	22.9 (12.3)	323	323
L3 H2 FWD PLATFORM CAB EURO 6D TEMP								,
3500 2.3 (135PS) Turbo D	39.2 (7.2)	39.2 (7.2)	191	191	22.7 (12.5)	22.8 (12.4)	327	327
3500 2.3 (150PS) Turbo D S/S	42.8 (6.6)	42.8 (6.6)	175	175	23.0 (12.3)	22.9 (12.3)	323	323

S/S = Start/Stop.

For fuel economy and CO₂ two sets of data are provided. All engines are validated to emissions standard Euro 6D Temp (6.2) which uses the newer WLTP cycle. This cycle is intended to be a closer representation to economy achieved in the real world and is included for this transparency. NEDC figures are not from the older cycle but in fact are a derived back-correlation calculation from the WLTP test data. Some systems and protocols such as the 2020 CO₂ target will use this figure, and hence it is included for this, and also to enable comparison to outgoing models.

#Fuel consumption data and CO₂ emission data are determined using the Worldwide harmonized Light vehicles Test Procedure (WLTP), and the relevant values are translated back to allow the comparability into NEDC, according to regulations R (EC) No. 715/2007, R (EU) No. 2017/1153 and R (EU) No. 2017/1151. The values do not take into account in particular use and driving conditions, equipment or options and may vary depending on the format of tyres. For more information on official fuel consumption and CO₂ emission values, please read the guidelines at http://vanfueldata.dft.gov.uk/

##Fuel consumption and CO₂ emission data are determined according to the WLTP test cycle. Full data relating to WLTP test cycles can be found at: www.vauxhall.co.uk/wltp

	NEDC Fuel econom	y mpg (litres/100km)#			WLTP Fuel economy mpg (litres/100km)##			
	Combined	Combined	CO ₂ (g/km)#	Combined	Combined	CO ₂ ((g/km)##
	Low	High	High	Low	Low	High	High	Low
L2 H1 FWD CHASSIS CAB TIPPER EURO 6D TEMP	·				•			
3500 2.3 (135PS) Turbo D	39.2 (7.2)	39.2 (7.2)	191	191	22.7 (12.5)	22.8 (12.4)	327	327
3500 2.3 (150PS) Turbo D S/S	42.8 (6.6)	42.8 (6.6)	175	175	23.0 (12.3)	22.9 (12.3)	323	323
3500 2.3 (180PS) Turbo D S/S	40.9 (6.9)	40.9 (6.9)	181	181	22.5 (12.6)	22.4 (12.6)	330	330
L2 H1 RWD CHASSIS CAB TIPPER EURO VId	·							
3500 DRW 2.3 (130PS) Turbo D	_	32.9 (8.6)	_	224	N/A	N/A	N/A	N/A
3500 DRW 2.3 (145PS) Turbo D S/S	_	38.7 (7.3)	_	191	N/A	N/A	N/A	N/A
3500 DRW 2.3 (165PS) Turbo D S/S	_	34.9 (8.1)	_	211	N/A	N/A	N/A	N/A
L3 H1 RWD CHASSIS CAB TIPPER EURO VId								
3500 DRW 2.3 (130PS) Turbo D	_	32.9 (8.6)	_	224	N/A	N/A	N/A	N/A
3500 DRW 2.3 (145PS) Turbo D S/S	_	38.7 (7.3)	_	191	N/A	N/A	N/A	N/A
L3 H1 FWD CREW CAB TIPPER EURO 6D TEMP (6-seater)	·				·			
3500 2.3 (145PS) Turbo D S/S	_	38.7 (7.3)	_	191	N/A	N/A	N/A	N/A

S/S = Start/Stop. DRW = Dual Rear Wheels.

For fuel economy and CO₂ two sets of data are provided. All engines are validated to emissions standard Euro 6D Temp (6.2) which uses the newer WLTP cycle. This cycle is intended to be a closer representation to economy achieved in the real world and is included for this transparency. NEDC figures are not from the older cycle but in fact are a derived back-correlation calculation from the WLTP test data. Some systems and protocols such as the 2020 CO₂ target will use this figure, and hence it is included for this, and also to enable comparison to outgoing models.

^{##}Fuel consumption and CO₂ emission data are determined according to the WLTP test cycle. Full data relating to WLTP test cycles can be found at: www.vauxhall.co.uk/wltp

	NEDC Fuel econom	y mpg (litres/100km)#			WLTP Fuel economy	y mpg (litres/100km)#	:	
		Combined	CO ₂ (g/km)#				g/km)##
	Combined Low	High	High	Low	Combined Low	Combined High	High	Low
L2 H1 FWD CHASSIS CAB DROPSIDE EURO 6D TEMP	<u> </u>							
3500 2.3 (135PS) Turbo D	39.2 (7.2)	39.2 (7.2)	191	191	22.7 (12.5)	22.8 (12.4)	327	327
3500 2.3 (150PS) Turbo D S/S	42.8 (6.6)	42.8 (6.6)	175	175	23.0 (12.3)	22.9 (12.3)	323	323
L3 H1 FWD CHASSIS CAB DROPSIDE EURO 6D TEMP	<u> </u>							
3500 2.3 (135PS) Turbo D	39.2 (7.2)	39.2 (7.2)	191	191	22.7 (12.5)	22.8 (12.4)	327	327
3500 2.3 (150PS) Turbo D S/S	42.8 (6.6)	42.8 (6.6)	175	175	23.0 (12.3)	22.9 (12.3)	323	323
L2 H1 RWD CHASSIS CAB DROPSIDE EURO VId				•				
3500 2.3 (130PS) Turbo D	_	32.9 (8.6)	_	224	N/A	N/A	N/A	N/A
3500 2.3 (145PS) Turbo D S/S	_	38.7 (7.3)	_	191	N/A	N/A	N/A	N/A
3500 DRW 2.3 (130PS) Turbo D	_	32.9 (8.6)	_	224	N/A	N/A	N/A	N/A
3500 DRW 2.3 (145PS) Turbo D S/S	_	38.7 (7.3)	_	191	N/A	N/A	N/A	N/A
L3 H1 RWD CHASSIS CAB DROPSIDE EURO VId								
3500 DRW 2.3 (145PS) Turbo D S/S	_	38.7 (7.3)	_	191	N/A	N/A	N/A	N/A
L4 H1 RWD CHASSIS CAB DROPSIDE EURO VId	·							
3500 DRW 2.3 (145PS) Turbo D S/S	_	32.9 (8.6)	-	224	N/A	N/A	N/A	N/A

S/S = Start/Stop. DRW = Dual Rear Wheels.

For fuel economy and CO₂ two sets of data are provided. All engines are validated to emissions standard Euro 6D Temp (6.2) which uses the newer WLTP cycle. This cycle is intended to be a closer representation to economy achieved in the real world and is included for this transparency. NEDC figures are not from the older cycle but in fact are a derived back-correlation calculation from the WLTP test data. Some systems and protocols such as the 2020 CO₂ target will use this figure, and hence it is included for this, and also to enable comparison to outgoing models.

^{##}Fuel consumption and CO₂ emission data are determined according to the WLTP test cycle. Full data relating to WLTP test cycles can be found at: www.vauxhall.co.uk/wltp

	NEDC Fuel econom	y mpg (litres/100km)#	:		WLTP Fuel economy mpg (litres/100km)##					
	Combined	Combined	CO ₂ (O ₂ (g/km)#	Combined	Combined	CO ₂	g/km)##		
	Low	High	High	Low	Low	High	High	Low		
L2 H1 FWD CREW CAB DROPSIDE EURO 6D TEMP								•		
3500 2.3 (135PS) Turbo D	39.2 (7.2)	39.2 (7.2)	191	191	22.7 (12.5)	22.8 (12.4)	327	327		
L3 H1 FWD CREW CAB DROPSIDE EURO 6D TEMP					·					
3500 2.3 (135PS) Turbo D	39.2 (7.2)	39.2 (7.2)	191	191	22.7 (12.5)	22.8 (12.4)	327	327		
3500 2.3 (150PS) Turbo D S/S	42.8 (6.6)	42.8 (6.6)	175	175	23.0 (12.3)	22.9 (12.3)	323	323		
L2 H1 RWD CREW CAB DROPSIDE EURO VId										
3500 2.3 (130PS) Turbo D	32.9 (8.6)	_	_	224	N/A	N/A	N/A	N/A		
L3 H1 FWD CHASSIS CAB BOX VAN 20 cu.m EURO VId	·				·					
3500 2.3 (145PS) Turbo D	_	38.7 (7.3)	_	191	N/A	N/A	N/A	N/A		
	<u> </u>									

S/S = Start/Stop.

For fuel economy and CO₂ two sets of data are provided. All engines are validated to emissions standard Euro 6D Temp (6.2) which uses the newer WLTP cycle. This cycle is intended to be a closer representation to economy achieved in the real world and is included for this transparency. NEDC figures are not from the older cycle but in fact are a derived back-correlation calculation from the WLTP test data. Some systems and protocols such as the 2020 CO₂ target will use this figure, and hence it is included for this, and also to enable comparison to outgoing models.

^{##}Fuel consumption and CO₂ emission data are determined according to the WLTP test cycle. Full data relating to WLTP test cycles can be found at: www.vauxhall.co.uk/wltp

SAFETY	Option code	Edition	Price (£) exc. VAT	Price (£) inc. VAT
Driver/passenger airbags • Driver's airbag		•		
• Front passengers' airbag with deactivation switch – Not available with Convenience Pack option.	AK5	0	260.00	312.00
• Electronic Stability Programme–plus (ESP–plus) with traction control and side wind assist – Works in conjunction with the vehicle's electronic braking and engine systems to keep the vehicle stable in many different situations. ESP monitors a variety of inputs to determine when the vehicle starts to lose traction, it can then immediately respond by varying the brake pressure between up to three wheels and adjust the engine output to help correct the loss of traction and improve stability.		•		
 Braking Four-channel Anti-lock Braking System (ABS) – Prevents the vehicle's wheels from locking up under heavy braking by momentarily reducing brake pressure at the appropriate wheel, ensuring that you can maintain control of the steering. Emergency brake assist – When emergency braking is detected the vehicle Automatically applies the maximum possible braking assistance. Electronic brakeforce distribution – Automatically apportions the optimum braking force to each wheel. Hill start assist – Briefly maintains rear brake pressure to stop the vehicle rolling back on an incline. 		•		
Advanced emergency brake assist – Standard on RWD DRW 4500 models.		•		
Advanced Safety Assist Pack	XiFJ	0	550.00	660.00
• High beam headlight assist • Lane departure warning • Side blind spot alert	XII 3		550.00	000.00
Bulkhead • Full-height steel bulkhead without window – Standard on Panel Van/optional on Platform Cab models.	AX6	0	135.00	162.00
• Full-height ABS plastic bulkhead with window – Doublecab only.		•		
• Full-height steel bulkhead with window – Standard on Chassis/Crew Cab models. Optional on Panel Van/Platform Cab models.	AX9	0	50.00	60.00

SECURITY	Option code	Edition	Price (£) exc. VAT	Price (£) inc. VAT
Standard security features • Electronic engine deadlock immobiliser • Steering column lock • Secure fuel filler flap		•		
 Internal lockable rear and sliding side-access doors Under-floor spare wheel storage Wind down only when rear doors opened. Standard on Panel Van/Doublecab. 		•		
Remote control door locking (features depending on body type) • Selective door locking • Two keys with integral remote • Door deadlocks		•		
• Third key with integral remote	K69	0	60.00	72.00
Security alarm system • Engine compartment protection • Ultrasonic detectors in load area • Siren • Thatcham Category 1 approved (TCL1–101/1103) – Not available on Platform Cab models.	UA6	0	370.00	444.00

HEATING AND VENTILATION	Option code	Edition	Price (£) exc. VAT	Price (£) inc. VAT
Cab heating • Four-speed fan • Illuminated controls • Four adjustable facia vents • Windscreen demist vents • Side window demist vents		•		
Air conditioning • Air recirculation facility • Pollen filter • Illuminated controls • Chilled glovebox facility	C60	0	700.00	840.00
CABIN STORAGE	·			
Accessory sockets • 12-volt accessory socket beside gear lever		•		
Facia storage • Driver's coin, ticket and card holder • Driver's oddments storage • Lidded glovebox (11–litre capacity) • Central drinks holder • Front passenger semi-covered document tray		•		
Front door pockets • Large door pocket with capacity for a 2-litre drink bottle • Oddments pocket		•		
Additional storage • Overhead storage shelf		•		

Please note: The air conditioning in vehicles with N1, N2 or M2 type approval relies upon fluorinated greenhouse gases (R134a) for its functioning. The front system contains a quantity of overall 580g of R 134a, which corresponds to a CO₂ equivalent of 0.83 tons. The front and rear system in versions with up to 9-seats contains a quantity of overall 1,700g of R 134a, which corresponds to a CO₂ equivalent of 2.43 tons. The global warming potential amounts to 1430. Information acc. to R (EU) No. 517/2014.

COMFORT AND SEATING	Option code	Edition	Price (£) exc. VAT	Price (£) inc. VAT
Comfort • Height-adjustable steering wheel • Facia-mounted gear lever • Floor-mounted handbrake lever • Pulse cloth seat trim • Vinyl floor covering • Inertia-reel lap and diagonal seatbelts • Height-adjustable outer front seatbelts		•		
Vinyl seat trim • Grey vinyl seat trim – Not available on Doublecab models or with Convenience Pack/air-suspended driver's seat options/ dual front passengers' multi-function office bench seat.	TAVX	0	50.00	60.00
Driver's seat • Height • Reach • Backrest recline • Height-adjustable padded head restraint • Driver's seat armrest		•		
'Comfort' driver's seat • Lumbar adjustment • Height • Reach • Backrest recline • Height-adjustable padded head restraint • Centre fold-away armrest – Not available on L4 R3500 DRW Dropside models.	B21	0	135.00	162.00
Dual front passengers' bench seat (not available on L3H1 F3500 Crew Cab Tipper models) • Fixed position bench seat and backrest • Height-adjustable outer front padded head restraint • Fixed centre seat padded head restraint - Not available on Doublecab models.		•		
Dual front passengers' multi-function office bench seat (not available on L3H1 F3500 Crew Cab Tipper models) • Dual front passengers' bench seat • Centre seat features flat-folding backrest with twin drinks holders, flat work surface and swivelling tray • Underseat storage – Standard on Doublecab models.		•		

COMFORT AND SEATING CONTINUED	Option code	Edition	Price (£) exc. VAT	Price (£) inc. VAT
Single front passenger's seat (standard on L3H1 F3500 Crew Cab Tipper models) • Reach • Backrest recline • Height-adjustable padded head restraint – Not available with Convenience Pack option.	AE1	0	60.00	72.00
Convenience Pack (Panel Van)				
 'Comfort' driver's seat with armrest and lumbar support Multi-function office bench seat with folding seat back on centre passenger seat including swivelling work tray and tilt forward seat cushions with underseat storage Retractable A4 facia document clip • 'One-touch down' facility for driver's electrically operated window Bulkhead soundproofing Not available when single front passenger's seat, front passengers' airbag or vinyl seat trim are specified. 	XHIA	0	450.00	540.00
Doublecab rear seating • Four-individually contoured rear seats • Inertia-reel lap and diagonal seatbelts • Padded head restraints • Integrated storage nets and cup holders • Full-length tray under rear seat cushion		•		

DRIVER ASSISTANCE	Option code	Edition	Price (£) exc. VAT	Price (£) inc. VAT
Windscreen wipers				
• Rain-sensitive windscreen wipers • Electric screenwash				
Parking assistance • Surround rear vision – Panel Van/Doublecab models.	5J6	0	850.00	1,020.00
• Front and rear parking distance sensors – Not available on Chassis/Crew/Platform Cab models or derivatives.	UD5	0	300.00	360.00
• Rear-view camera • Front and rear parking distance sensors – Not available on Chassis/Crew/Platform Cab models or derivatives.	UE5	0	450.00	540.00
• Rear parking distance sensors – Not available on Chassis/Crew/Platform Cab models or derivatives.	UD7	0	275.00	330.00
Nearside blind spot/junction mirror located in front passenger sunvisor		•		
Cruise control, speed limiter and multi-function trip computer				
 Cruise control • Trip odometer • Vehicle range based on remaining fuel • Average speed Average fuel economy • Instantaneous fuel economy • Driving time 	K34	0	260.00	312.00
Speed limiter – These are factory-fitted speed limiters that cannot be adjusted by driver. • Choice of three speeds: 56mph/62mph/68mph – 56mph speed limiter standard on RWD DRW 4500 models.	KYJ (56mph) KYK (62mph) KYL (68mph)	0	85.00	102.00

DRIVER INFORMATION	Option code	Edition	Price (£) exc. VAT	Price (£) inc. VAT
Instrumentation				
 Speedometer • Rev counter • Digital fuel gauge with low fuel warning light Coolant temperature gauge with warning light 				
ECO features				
• Shift-up indicator (manual models) – Indicates when to change gear for optimum fuel economy				
Driver information display				
 Monochrome display located in instrument cluster Odometer Service-due indicator Displays trip computer data (when fitted) 		•		
Central facia display				
 Audio information Digital clock with Automatic RDS time adjustment Outside air temperature with ice warning function Additional features and location dependent on infotainment unit (see Infotainment for details) 		•		
Warning indicators				
• Low oil level, low brake fluid, brake pad wear, battery, fuel filter, low AdBlue® level, seatbelt warning and doors open				
Smart digital tachograph				
• CANbus interface • Odometer display is changed from miles to kilometres – Standard on RWD DRW 4500 models.				
- Standard on RWD DRW 4500 models Important: The digital tachograph must be specified at time of ordering as it cannot be fitted retrospectively.				
Option price does not include calibration which must be carried out at an approved tachograph centre within	TGF	0	535.00	642.00
14 days of the vehicle's registration. Please note: The legislation regarding the use of tachographs is complex				
and operators should seek independent advice or speak to the Commercial Vehicle specialist at your Vauxhall				
Retailer to ensure compliance. Alternatively your local DVLA office will also be able to provide clarification of the relevant legislation.				

INFOTAINMENT	Option code	Edition	Price (£) exc. VAT	Price (£) inc. VAT
CD 16 BT USB				
Onboard features: • DAB digital radio • AM/FM stereo radio with 18-station presets • CD/MP3 CD player • High-level display • RDS with Traffic Programme • Two 15-watt speakers				
Media connections: • USB connection with iPod control • Aux-in socket • Bluetooth® audio streaming (A2DP Profile)		•		
Mobile phone portal: • Bluetooth® connectivity • Vehicle microphone • Phone book access – Contacts/last calls/missed calls etc. (features dependent on mobile phone)				
Multimedia Navi Pro				
Onboard features: • 7-inch colour touchscreen • AM/FM stereo radio with 15 Station presets • DAB Digital radio • RDS with Traffic Programme • 20 watts per channel output • Four speakers (eight on Doublecab models)				
Navigation features: • Satellite navigation system • 3D street level mapping • European coverage • Structured or one-box destination entry • Points-of-interest search • Eco routing • Map updates via USB				
 Wi-fi enabled connected navigation features: Three years subscription to TomTom Live* • On-line navigation services provided by TomTom® include: • TomTom® live traffic updates Local weather information • Nearby fuel station display • Local address search and contact info for points of interest 	1OR	0	760.00	912.00
Media connections: • USB connection with iPod control • Bluetooth® A2DP audio streaming (Advanced Audio Distribution Profile)				
 Mobile phone portal: Bluetooth® connectivity • Handsfree calls via steering wheel controls • Vehicle microphone Phone book access – Contacts/last calls/missed calls etc. are mirrored on the display and are easily navigated using the touchscreen (features dependent on mobile phone). 				
Smartphone interface: • Apple CarPlay™ • Android Auto™ – Smartphone projection that allows operations via voice command, touchscreen and buttons to control apps and music playback.				
Additional features				
• Steering column mounted audio controls • Flexible roof-mounted aerial				

^{*}Additional terms and conditions apply to connected services, including customer acceptance of location sharing prior to activation.

● = Standard equipment. ○ = Optional at extra cost.

LOAD ACCESS	Option code	Edition	Price (£) exc. VAT	Price (£) inc. VAT
Nearside access Nearside side-access door: • Nearside sliding side-access door • Unglazed - Standard on Panel Van.		•		
Nearside side–access door with fixed windows: • Fixed window to standard nearside sliding side-access door (£200) • Fixed window to opposite offside body panel (£165) – Standard on Doublecab.		A	365.00	438.00
Nearside side–access door with sliding windows: • Sliding window to standard nearside sliding side-access door (£335) • Sliding window to opposite offside body panel (£335)		•	670.00	804.00
Offside access Offside side-access door: • Offside sliding side-access door • Unglazed - Panel Van only.		A	310.00	372.00
Offside side-access door with fixed windows: • Fixed window to standard nearside sliding side-access door (£200) • Offside side-access door (£310) • Fixed window to offside side-access door (£165)		A	675.00	810.00
Offside side-access door with sliding windows: • Sliding window to standard nearside sliding side-access door (£335) • Offside side-access door (£310) • Sliding window to offside side-access door (£335)		•	980.00	1,176.00

LOAD ACCESS CONTINUED	Option code	Edition	Price (£) exc. VAT	Price (£) inc. VAT
Rear access Rear solid doors: • Twin rear doors • 90°/180° opening		•		
• Twin rear doors • 270° opening - Not available on L1 models	7U4	0	285.00	342.00
Rear glazed doors: • Glazed rear doors • 90°/180° opening	J1X	0	110.00	132.00
• Heated rear windows – Only available with glazed rear doors.	C49	0	110.00	132.00
Glazed Pack	A10		420.00	F16.00
• Fixed window to standard nearside side-access door • Fixed window to opposite offside body panel • Rear glazed doors • Rear glazed side panels	A10	0	430.00	516.00

LOAD RESTRAINT	Option code	Edition	Price (£) exc. VAT	Price (£) inc. VAT
Load anchorage • Fixed floor-mounted load restraint lashing eyes (L1 models x 6, L2/L3 models x 8, L4 models x 10) • Nearside/offside rear door column load restraint lashing eyes		•		
Load lining		L1 H1 O	590.00	708.00
ull-height plywood load lining lywood wheel arch protection		L1 H2 🔿	600.00	720.00
- Not available with glazed side-access door(s). Only available with resin-coated plywood load floor covering.	N20	L2 O	615.00	738.00
		L3 O	630.00	756.00
		L4 O	780.00	936.00
Desire see to deliberate de la colificación de Demol Managolia.	DCO	L1/L2 O	330.00	396.00
• Resin-coated plywood load floor covering – Panel Van only.	B68	L3/L4 ()	370.00	444.00
Illuminated load area		•		

EXTERIOR CONVENIENCE/STYLING	Option code	Edition	Price (£) exc. VAT	Price (£) inc. VAT
Exterior features				
• Integral steps in front bumper • Laminated windscreen • Body side-protection mouldings				
• Front and rear mudflaps	Q8H	0	80.00	96.00
• Rear bumper with integral step – Standard on RWD/RWD DRW Panel Van/Doublecab models. Optional on FWD Panel Van/Doublecab models.	VF6	0	260.00	312.00
Windows				
• Electrically operated front windows				
Door mirrors				
• Foldable electrically adjustable/heated door mirrors				
• Wide-angle mirror on driver's side • Integrated side-repeat indicators				
Extendable door mirrors (Chassis, Crew and Platform Cab)				
• Long arm exterior mirrors – Long arm exterior mirrors should be applied to any vehicle with an overall width of 2.17 to 2.35 metres.	DBE	0	85.00	102.00
Paint finish			A. .	_
• Special paint – Restrictions apply, please consult your Retailer for details.		0	At ext	ra cost
EXTERIOR LIGHTING				
Standard lighting				
 Automatic lighting control with tunnel detection Lights-on audible warning Manual headlight beam levelling Twin reversing lights Rear fog lights Centre rear brake light (excluding Chassis/Crew/Platform Cab models or derivatives) Side-repeater in exterior mirrors 		•		
• Front fog lights – Standard on 4500 models.	T3U	0	105.00	126.00

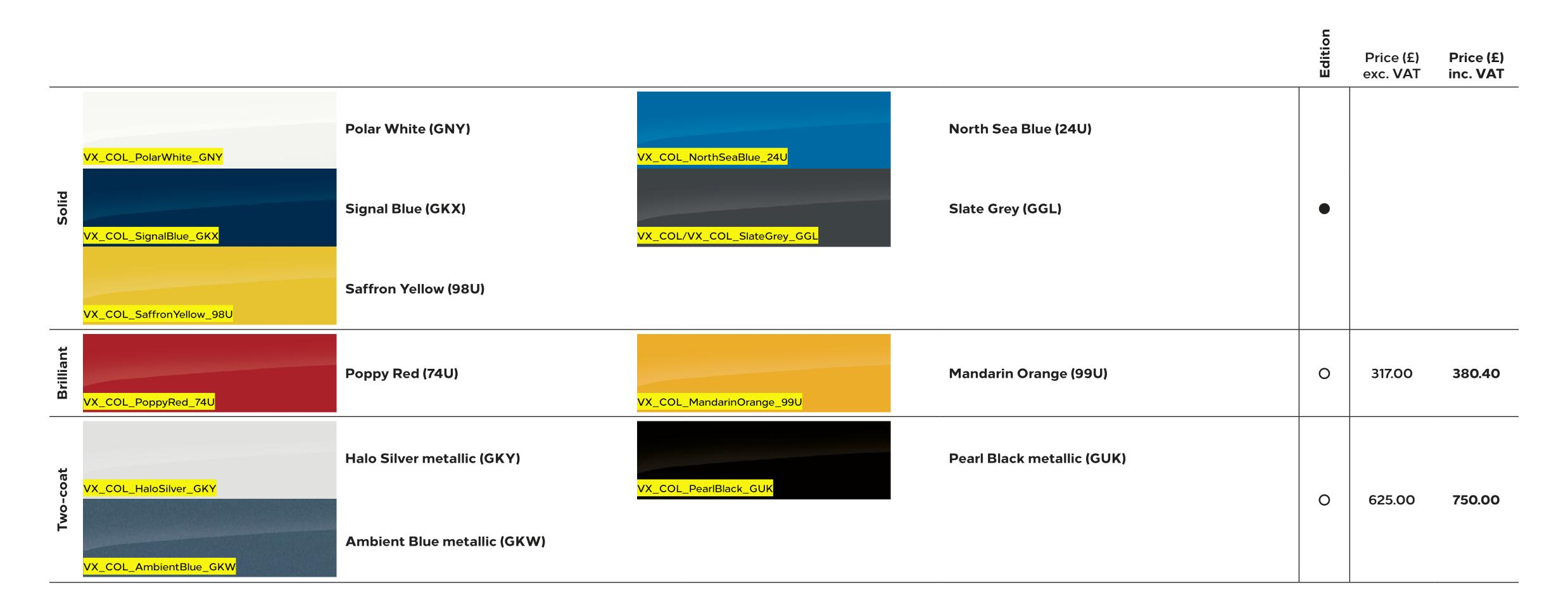
MECHANICAI	_			Option code	Edition	Price (£) exc. VAT	Price (£ inc. VA
Transmission							
Six-speed manual gearbox: FWD models: • Transverse engir RWD/RWD DRW models: • Lon					•		
Tecshift six-speed transmission: Tecshift transmission adds elect		e clutch and gear s	ection to the standard six speed transmission.				
 the vehicle can be driven by an Electronic gear selection – Tecs Automatic or manual. Automatic mode – The driver s 	'Automatic-only' driving shift also controls gear selects forward or reverse change gear sequentially	licence holder. election, leaving the gear and Tecshift by pushing the le	ning that there is no clutch pedal and driver with two gear-shifting options. oes everything else, just like an Automatic gearbox. or forward (higher gear) or pulling it backwards (lower gear). n manual mode		0	See pri	ce pages
Steering • Power-assisted rack and pinior	n system • Turns lock-to-	·lock: 3.7					
Turning circles	Kerb-to-kerb	Wall-to-wall					
FWD L1	12.0m (39.3ft.)	12.5m (41.0ft.)					
FWD/RWD/RWD DRW L2	13.6m (44.6ft.)	14.1m (46.2ft.)					
FWD L3	15.7m (51.5ft.)	16.2m (53.1ft.)					
RWD/RWD DRW L3	13.6m (44.6ft.)	14.1m (46.2ft.)					
RWD/RWD DRW L4	15.7m (51.5ft.)	16.2m (53.1ft.)					
Brakes							
Front ventilated disc brakes: • FWD/RWD/RWD DRW: 302mi	m x 28mm				•		
Rear disc brakes: • FWD/RWD: 305mm x 12mm • 1	RWD DRW: 305mm x 18	mm					

MECHANICAL CONTINUED	Option code	Edition	Price (£) exc. VAT	Price (£) inc. VAT
Fuel tank • 80 litres (17.6 gallons) capacity		•		
• 105 litres (23.1 gallons) capacity – Not available on Core Conversions (excluding L3 Box)	NH7	0	110.00	132.00
AdBlue® tank • 26 litres (5.7 gallons) capacity		•		
 Towing Tow bar with 13-pin electrics (does not suit trailers with LED lights) • Trailer stability programme Unless specific exemptions apply, vehicles operated with a trailer, where the combined weight of the vehicle, trailer and payload exceeds 3500kg, require a digital tachograph. For trailers with LED lights use genuine Vauxhall Accessory tow bars which also include trailer stability programme. Not available on Aluminium Tipper L4 H1 RWD Crew Cab DRW models. 	VR2/VTO	0	385.00	462.00
Electrical • 95Ah maintenance-free battery (105Ah on Tecshift models) • 185A alternator		•		
• Second battery - Requires six-pin electrical connector. Not available with single passenger seat options, spare wheel or Convenience Pack on FWD models.	OBC	0	485.00	582.00
CANbus interface Allows the vehicle's electrical systems to integrate with additional equipment - Standard on RWD DRW 4500 models.	KC6	0	135.00	162.00
Six-pin electrical connector for conversions – Standard on Dropside/Tipper.	KPD	0	60.00	72.00

MECHANICAL CONTINUED	Option code	Edition	Price (£) exc. VAT	Price (£) inc. VAT
Front suspension • MacPherson type • Independent double wishbones • Coil springs • Telescopic dampers		•		
Rear suspension • Tubular axle • Telescopic dampers • Variable rate leaf springs FWD models: • Single leaf springs • Single rear wheels RWD models: • Double leaf springs • Single rear wheels RWD DRW models: • Triple leaf springs • Twin rear wheels		•		
Body Conversion Pack A (Chassis and Platform Cab) • Extended wiring loom • Six-pin connector for conversions • 16-pin connector for cab-based conversions	XZCM	0	95.00	114.00
Body Conversion Pack B (Crew Cab) • Extended wiring loom • Six-pin connector for conversions	XZCN	0	60.00	72.00

ADDITIONAL FEATURES	Option code	Edition	Price (£) exc. VAT	Price (£) inc. VAT
Tipper assembly: • Five-stage chrome-plated underfloor ram • Sliding and internal self-lubricating components made of reinforced nylon and Teflon • Anti-vibration Teflon plates on a secondary frame				
 Tipper deck: Steel platform, powder coated in dark grey • Integrated cabin protection and ladder rack 400mm anodised aluminium removable side and rear alloy panels with recessed hinges Top and bottom hinged rear panel • Recessed side and tailboard operating levers Removable rear posts • Galvanised fixing bolts • Automatically releasing rear panel during the rear tipping phase Frame and cross-members in edged galvanised sheet 		•		
 Electrics: Audible warning during operation Fused power supply with isolator switch Electro/hydraulic power pack Side lights where required Remote control on wander lead located behind driver's seat 				
 Exterior: Additional half-height tool box on L3 Chassis Cab Tipper models (2100 x 650 x 750mm) Side-protection under-run bars – 4500 models only. 				
Load restraint: • Eight integrated load lashing points conforming to DIN 75410 standards				
Dropside				
 Exterior: Plywood load floor with non-slip resin surface coating • Integrated cabin protection and ladder rack 400mm anodised aluminium removable side and rear alloy panels with recessed hinges • Removable rear posts Integrated load lashing rings conforming to DIN 75410 standards • Rear mudguards • Galvanised fixing bolts Side lights where required • Frame and cross-members in edged galvanised sheet • Side-protection under-run bars - 4500 models only. 		•		
Box Van				
 Interior/exterior: Polyester lightweight box with smooth external appearance • Aluminium frame • Long arm exterior mirrors 18mm plywood covered anti-slip floor • Twin rear 270° opening aluminium doors • Folding rear step fitted to offside 		•		
Rear roller shutter door	D5W	0	760.00	912.00

NEW MOVANO EXTERIOR COLOURS



The colours reproduced may vary slightly from the actual paint colour. As a result they should be used as a guide only. Your Vauxhall Retailer has a comprehensive display of our paint samples. On Cab and Conversion variants the colours illustrated apply to the vehicle cab only.

 \blacksquare = Standard equipment. \bigcirc = Optional at extra cost.

NEW MOVANO WHEELS AND TYRES

	Option Price (£) Price (£) code we exc. VAT inc. VAT
FWD 2800/FWD 3300 models	
 6.5J x 16-inch steel wheels 215/65 R 16 tyres Full-size spare wheel Wheel centre covers 	
FWD 3500/3900 models	
 6.5J x 16-inch steel wheels 225/65 R 16 tyres Full-size spare wheel Wheel centre covers 	
RWD 3500 models	
 7J x 16-inch steel wheels 235/65 R 16 tyres Full-size spare wheel Wheel centre covers 	
RWD DRW 3500/RWD DRW 4500 models	
 5.5J x 16-inch steel wheels 195/75 R 16 tyres Twin rear wheels Full-size spare wheel 	

NEW MOVANO WHEELS AND TYRES

	Option code	Edition	Price (£) exc. VAT	Price (£) inc. VAT
All-season tyres - Continental Vanco Four Season 2 FWD models: 225/65 R 16 - Not available on FWD 2800 models. RWD models: 235/65 R 16 RWD DRW models: 195/75 R 16 - Not available on RWD 4500 models.	NRK	0	360.00	432.00
Full-diameter wheel covers – Not available on RWD DRW models.	QP9	0	60.00	72.00
Tyre inflation kit in lieu of spare wheel - Not available on RWD/RWD DRW models.	WTC	N/C	No-cos	t option

Tyre Rating

	Fuel efficiency	Wet grip	External noise		
Tyre size	group	performance	Measured (dB)	Group	
195/75 R 16	В	В	72		
215/65 R 16	В	В	71	((1))	
225/65 R 16	B-E	B-C	70	((-1))	
235/65 R 16	C-E	В	70	((-1))	

Tyre rating according to EU Regulation 1222/2009

NEW MOVANO DIESEL ENGINES

Engine (Front-wheel drive models)	2.3 (135PS) Turbo D BlueInjection	2.3 (150PS) Turbo D BlueInjection with S/S	2.3 (180PS) Turbo D BlueInjection with S/S
Capacity	2298cc	2298cc	2298cc
Maximum power	135PS (99kW) @ 3500rpm	150PS (110kW) @ 3500rpm	180PS (132kW) @ 3500rpm
Maximum torque	360Nm (266 lb.ft.) @ 1600rpm	385Nm (284 lb.ft.) @ 1750rpm	400Nm (295 lb.ft.) @ 1500-2750rpm
Configuration	4 cylinders, 4 valves per cylinder, double overhead camshafts	4 cylinders, 4 valves per cylinder, double overhead camshafts	4 cylinders, 4 valves per cylinder, double overhead camshafts
Fuel/induction system	Twin variable geometry turbochargers with intercoolers. Common rail fuel injection	Twin variable geometry turbochargers with intercoolers. Common rail fuel injection	Twin variable geometry turbochargers with intercoolers. Common rail fuel injection
Emission compliance	Euro 6D TEMP	Euro 6D TEMP	Euro 6D TEMP
WLTP fuel economy range – mpg (I/100km)	26.9 (10.5) – 31.4 (9.0)	27.4 (10.3) – 32.2 (8.8)	26.9 (10.5) – 31.4 (9.0)
WLTP CO ₂ emission range – g/km	276 – 236	270 – 230	277 – 235
Service interval	25,000 miles or two years (whichever occurs sooner)	25,000 miles or two years (whichever occurs sooner)	25,000 miles or two years (whichever occurs sooner)

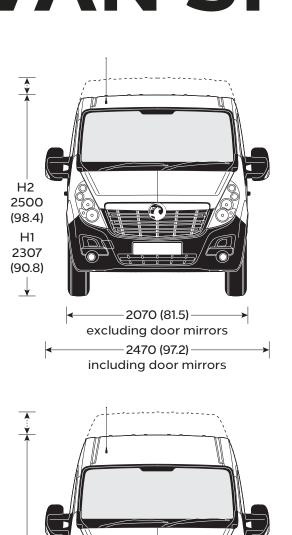
Engine (Rear-wheel drive models*)	2.3 (130PS) Turbo D BlueInjection	2.3 (145PS) Turbo D BlueInjection with S/S	2.3 (165PS) Turbo D BlueInjection with S/S
Capacity	2298cc	2298cc	2298cc
Maximum power	130PS (96kW) @ 3500rpm	145PS (107kW) @ 3500rpm	165PS (120kW) @ 3500rpm
Maximum torque	330Nm (243 lb.ft.) @ 1500rpm	360Nm (266 lb.ft.) @ 1500rpm	380Nm (266 lb.ft.) @ 2000rpm
Configuration	4 cylinders, 4 valves per cylinder, double overhead camshafts	4 cylinders, 4 valves per cylinder, double overhead camshafts	4 cylinders, 4 valves per cylinder, double overhead camshafts
Fuel/induction system	Twin variable geometry turbochargers with intercoolers. Common rail fuel injection	Twin variable geometry turbochargers with intercoolers. Common rail fuel injection	Twin variable geometry turbochargers with intercoolers. Common rail fuel injection
Emission compliance	EuroVId	EuroVId	EuroVId
Service interval	25,000 miles or two years (whichever occurs sooner)	25,000 miles or two years (whichever occurs sooner)	25,000 miles or two years (whichever occurs soone

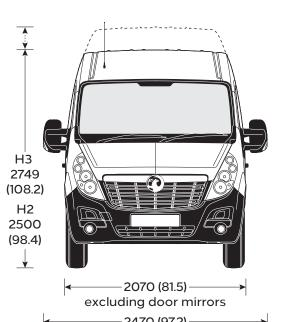
S/S = Start/Stop. *RWD heavy-duty engines have no requirement to comply with WLTP legislation.

Vehicles with BlueInjection technology will need regular AdBlue® top-ups also between servicing requirements. An indicator integrated into the on-board computer will warn you when you need to top up. More information under www.vauxhall.co.uk/adblue In accordance with regulations R (EC) No. 715/2007 and R (EC) No. 692/2008 (in the versions respectively applicable).

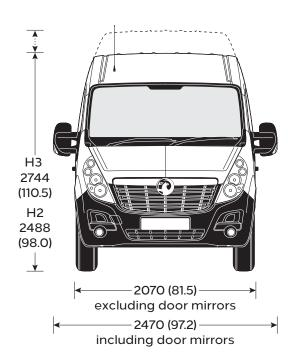
NEW MOVANO FWD PANEL VAN SPECIFICATIONS

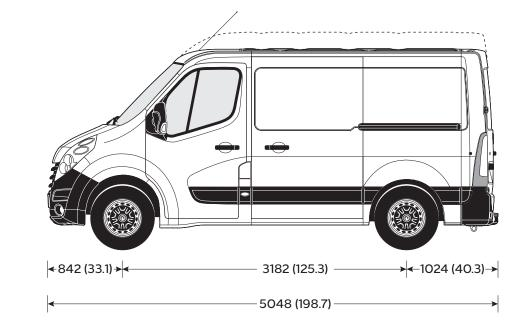
Loadspace Dimensions			L1	L	2	L3
Maximum length			2583 (101.7)	3083	(121.4)	3733 (147.0)
Maximum width			1765 (69.5)	1765 (69.5)	1765 (69.5)
Width between wheel ar	rches		1380 (54.3)	1380 ((54.3)	1380 (54.3)
Maximum height – H1			1700 (66.9)	_	-	_
Maximum height – H2			1894 (74.6)	1894	(74.6)	1894 (74.6)
Maximum height – H3			_	2144 (84.4)	2144 (84.4)
Loadspace Access						
Side door aperture heig	ht – H1		1581 (62.2)	_	-	_
Side door aperture heig	ht - H2/H3		1780 (70.1)	1780	(70.1)	1780 (70.1)
Side door aperture widt	h		1050 (41.3)	1270 (50.0)	1270 (50.0)
Rear door aperture heig	ht – H1		1627 (64.0)	_	-	_
Rear door aperture heig	ht - H2/H3		1820 (71.7)	1820	(71.7)	1820 (71.7)
Rear door aperture widt	h		1577 (62.1)	1577	(62.1)	1577 (62.1)
Loading height (unlader	n)		563 (22.2)	562 (22.1)	557 (21.9)
	L1 H1	L1 H2	L2 H2	L2 H3	L3 H2	L3 H3
Loadspace Volumes cu.	m (cu.ft.)				,	
Panel Van – Maximum	7.8 (275)	8.6 (304)	10.8 (381)	12.3 (434)	13.0 (459)	14.8 (523)
Panel Van – VDA	7.0 (247)	_	9.4 (322)	_	11.3 (399)	_

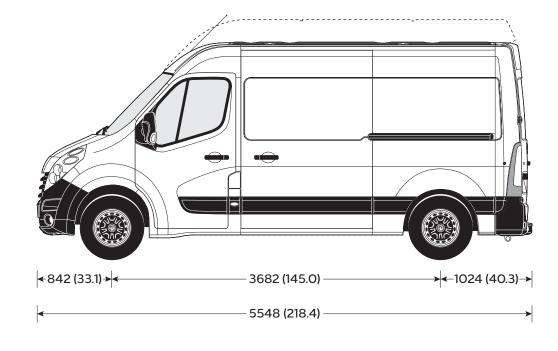


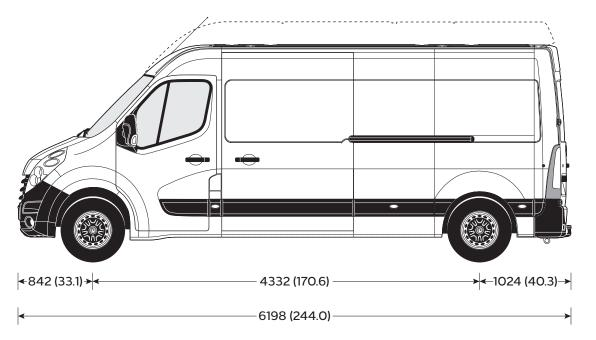


including door mirrors



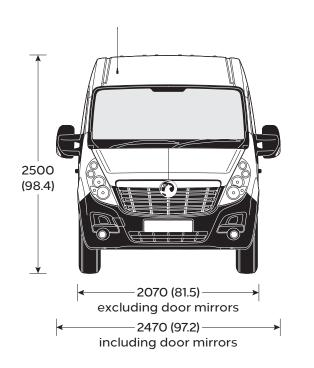


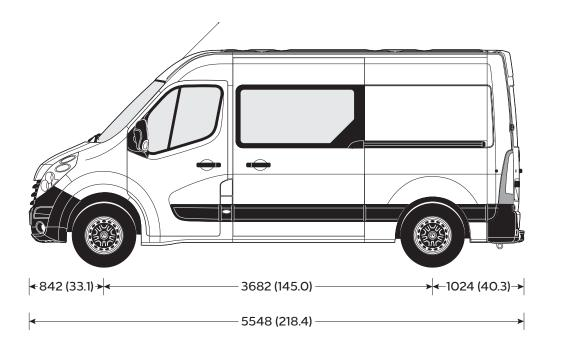


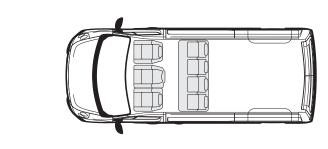


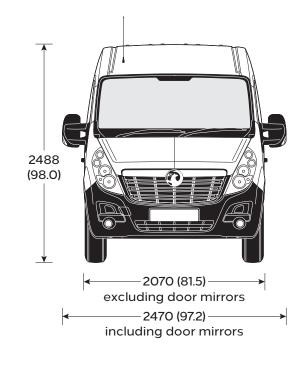
NEW MOVANO FWD DOUBLECAB SPECIFICATIONS

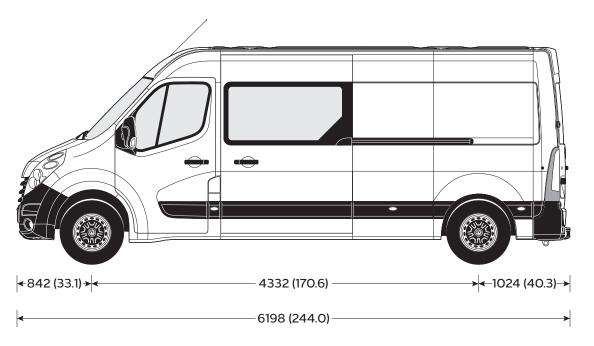
Loadspace Dimensions	L2	L3
Maximum length at load floor	2175 (85.6)	2825 (111.2)
Maximum length behind rear seats	1990 (78.3)	2640 (103.9)
Maximum width	1765 (69.5)	1765 (69.5)
Width between wheel arches	1380 (54.3)	1380 (54.3)
Maximum height	1894 (74.6)	1894 (74.6)
Loadspace Access		
Side door aperture height	1780 (70.1)	1780 (70.1)
Side door aperture width	1270 (50.0)	1270 (50.0)
Rear door aperture height	1820 (71.7)	1820 (71.7)
Rear door aperture width	1577 (62.1)	1577 (62.1)
Loading height (unladen)	562 (22.1)	557 (21.9)
Loadspace Volumes cu.m (cu.ft.)		
Doublecab	6.9 (244)	9.0 (318)

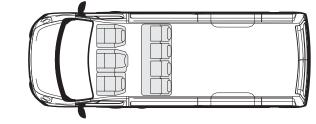






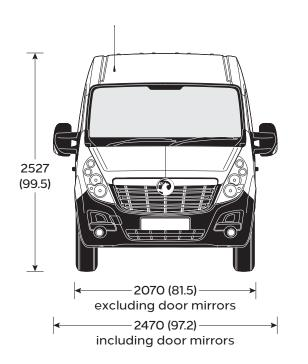


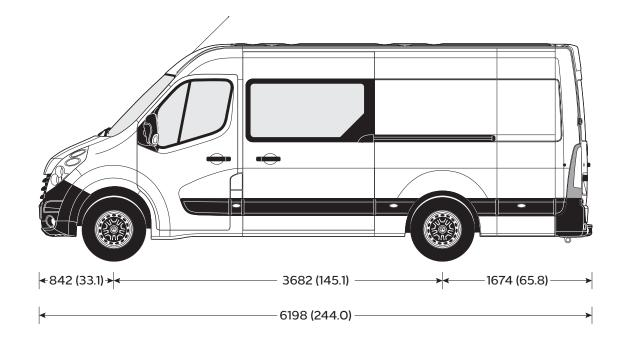


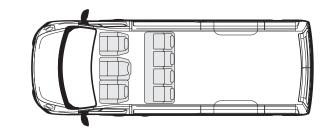


NEW MOVANO RWD DOUBLECAB SPECIFICATIONS

Loadspace Dimensions	L3
Maximum length at load floor	2825 (111.2)
Maximum length behind rear seats	2640 (103.9)
Maximum width	1765 (69.5)
Width between wheel arches	1380 (54.3)
Maximum height	1798 (70.8)
Loadspace Access	
Side door aperture height	1684 (66.3)
Side door aperture width	1270 (50.0)
Rear door aperture height	1724 (67.9)
Rear door aperture width	1577 (62.1)
Loading heights (unladen)	674 (26.5) – 696 (27.4)
Loadspace Volumes cu.m (cu.ft.)	
Doublecab	8.4 (297)

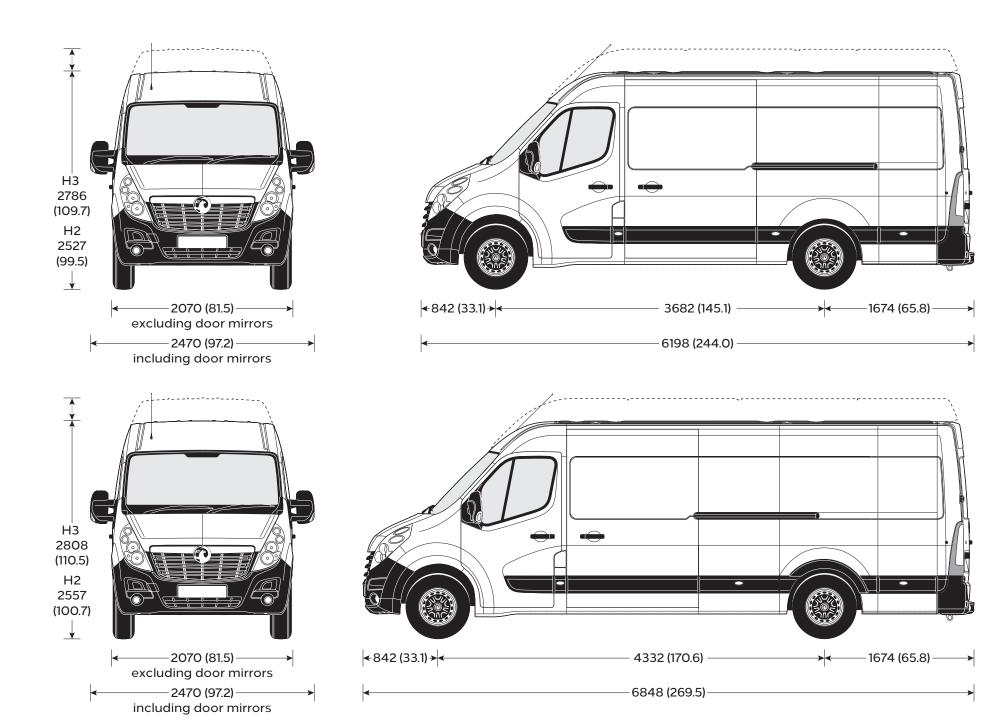






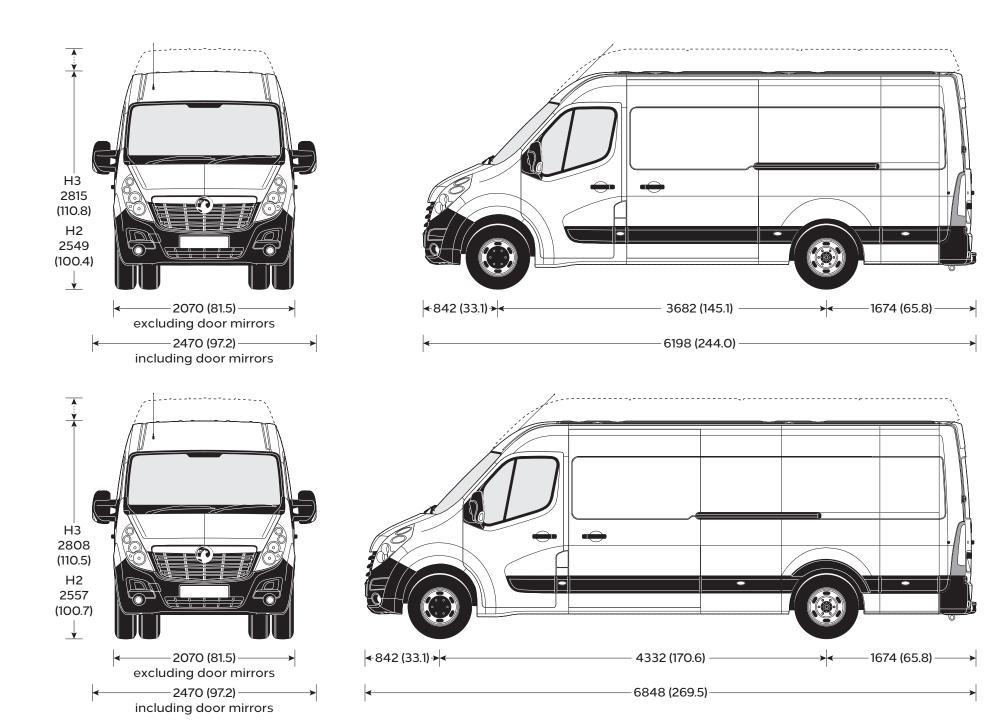
NEW MOVANO RWD PANEL VAN SPECIFICATIONS

Loadspace Dimensions		L3		L4
Maximum length		3733 (147.0)	438	83 (172.6)
Maximum width		1765 (69.5)	170	65 (69.5)
Width between wheel arches		1380 (54.3)	138	30 (54.3)
Maximum height – H2		1798 (70.8)	179	98 (70.8)
Maximum height – H3		2048 (80.6)	20	48 (80.6)
Loadspace Access				
Side door aperture height		1684 (66.3)	168	34 (66.3)
Side door aperture width		1270 (50.0)	127	70 (50.0)
Rear door aperture height		1724 (67.9) 1724 (24 (67.9)
Rear door aperture width		1577 (62.1)	15	77 (62.1)
Loading heights (unladen)	69	6 (27.4) – 724 (2	28.5) 7	17 (28.2)
	L3 H2	L3 H3	L4 H2	L4 H3
Loadspace Volumes cu.m (cu.ft.)				
Panel Van – Maximum	12.4 (438)	14.2 (501)	14.9 (526)	17.0 (600)
Panel Van – VDA	10.9 (385)	12.2 (431)	12.9 (456)	14.1 (498)



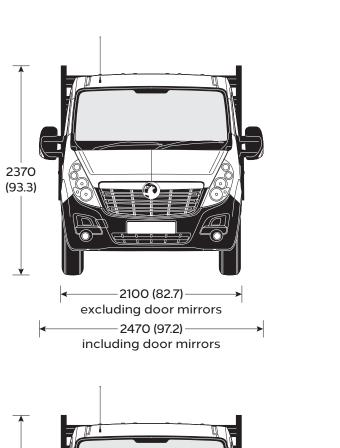
NEW MOVANO RWD DRW PANEL VAN SPECIFICATIONS

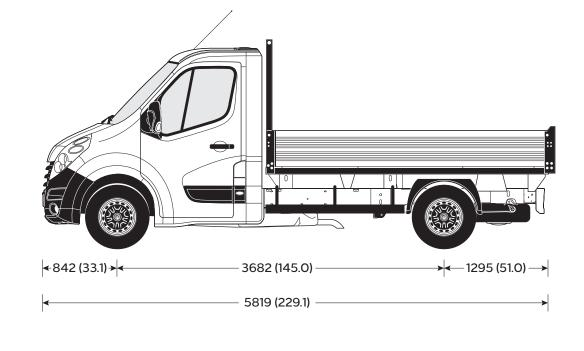
Loadspace Dimensions		L3		L4
Maximum length		3733 (147.0)	43	83 (172.6)
Maximum width		1765 (69.5)	170	65 (69.5)
Width between wheel arches		1080 (42.5)	10	80 (42.5)
Maximum height – H2		1798 (70.8)	179	98 (70.8)
Maximum height – H3		2048 (80.6)	20	48 (80.6)
Loadspace Access				
Side door aperture height		1684 (66.3)	168	84 (66.3)
Side door aperture width		1270 (50.0)	127	70 (50.0)
Rear door aperture height		1724 (67.9)	17	24 (67.9)
Rear door aperture width		1577 (62.1)	15	77 (62.1)
Loading heights	72:	3 (28.4) – 724 (2	28.5) 7	17 (28.2)
	L3 H2	L3 H3	L4 H2	L4 H3
Loadspace Volumes cu.m (cu.ft.)				
Panel Van – Maximum	12.4 (438)	14.2 (501)	14.9 (526)	17.0 (600)
Panel Van – VDA	10.7 (378)	12.0 (424)	12.7 (448)	13.9 (491)

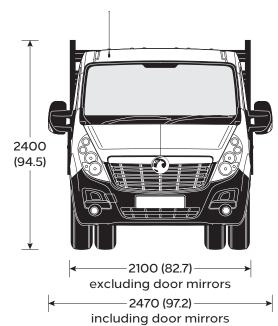


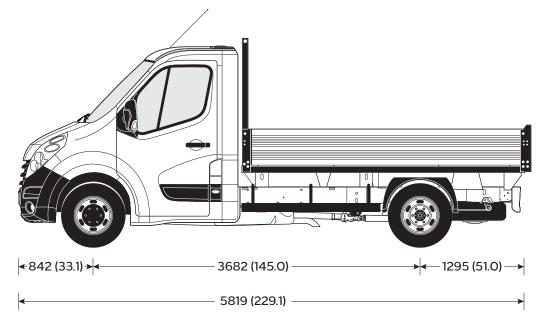
NEW MOVANO TIPPER SPECIFICATIONS

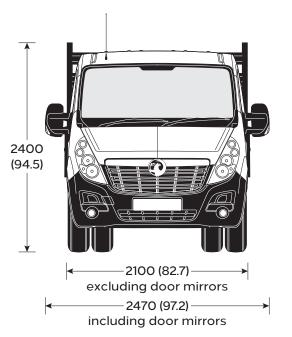
Loadspace Dimensions	L2 FWD	L2 RWD DRW	L3 RWD DRW
Maximum length	3205 (126.2)	3205 (126.2)	3105 (122.2)
Maximum width	2040 (80.3)	2040 (80.3)	2040 (80.3)
Body side height	400 (15.7)	400 (15.7)	400 (15.7)
Loading height (unladen)	1090 (42.9)	1090 (42.9)	1090 (42.9)
Load area sq.m (sq.ft.)	6.5 (69.4)	6.5 (69.4)	6.3 (68.2)

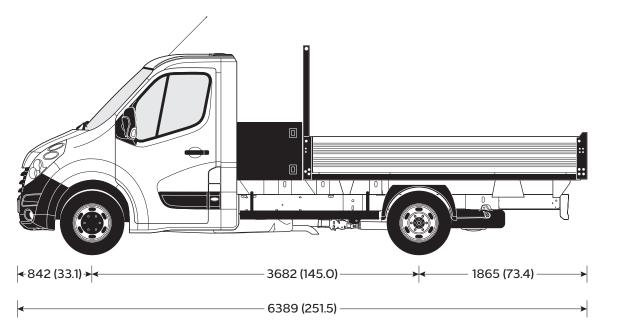






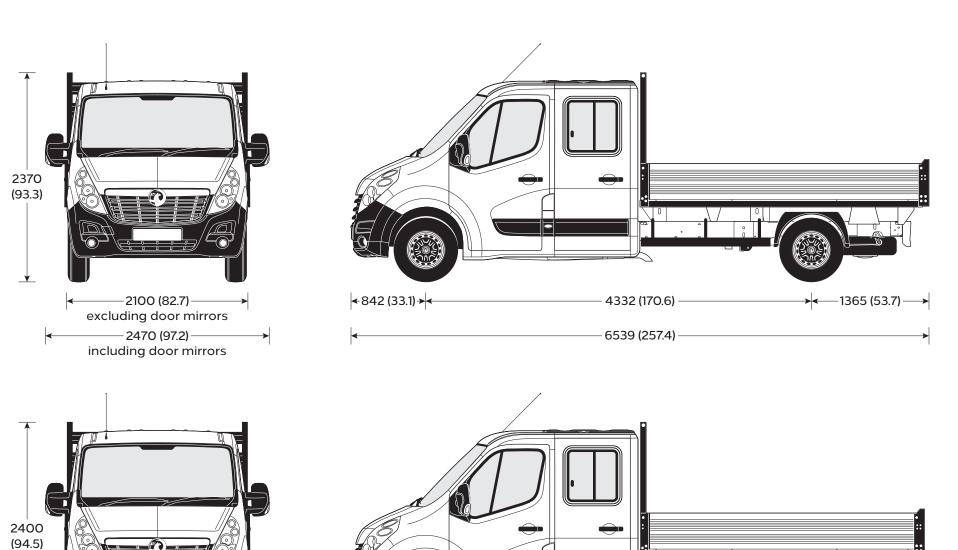






NEW MOVANO CREW CAB TIPPER SPECIFICATIONS

Loadspace Dimensions	L3 FWD	L3 RWD DRW
Maximum length	3205 (126.2)	3105 (122.2)
Maximum width	2040 (80.3)	2040 (80.3)
Body side height	400 (15.7)	400 (15.7)
Loading height (unladen)	1090 (42.9)	1090 (42.9)
Load area sq.m (sq.ft.)	6.5 (69.4)	6.3 (68.2)



- 3682 (145.0) -

-6438 (253.4)-

- 1914 (75.3) -

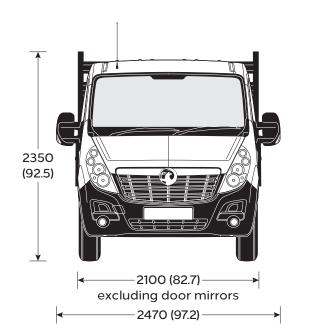
←842 (33.1) **→ ←**

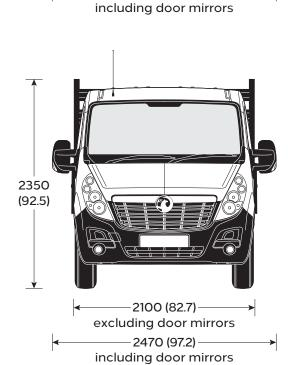
excluding door mirrors

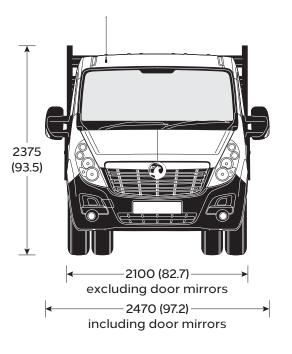
including door mirrors

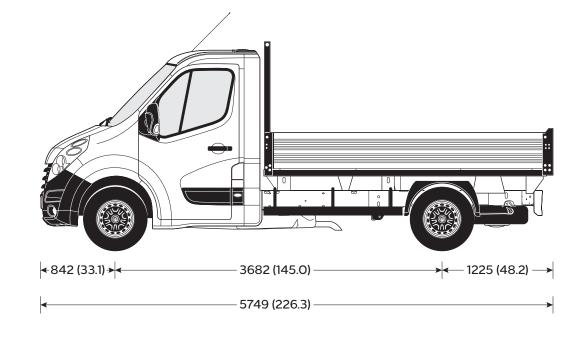
NEW MOVANO DROPSIDE SPECIFICATIONS

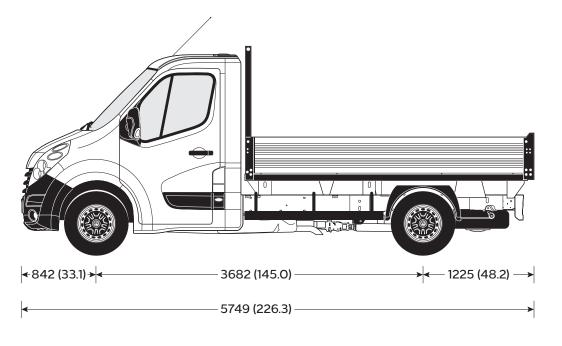
Loadspace Dimensions	L2 FWD	L2 RWD	L2 RWD DRW
Maximum length	3170 (124.8)	3170 (124.8)	3170 (124.8)
Maximum width	2040 (80.3)	2040 (80.3)	2040 (80.3)
Body side height	400 (15.7)	400 (15.7)	400 (15.7)
Loading height (unladen)	1026 (40.4)	1026 (40.4)	1026 (40.4)
Load area sq.m (sq.ft.)	6.5 (70.0)	6.5 (70.0)	6.5 (70.0)

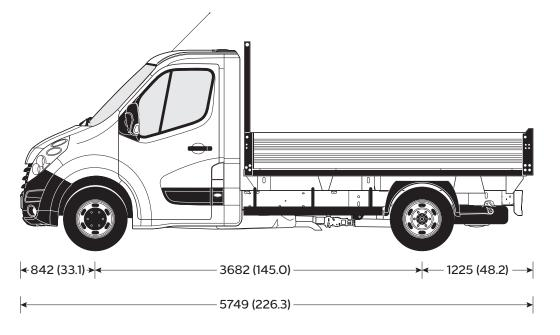






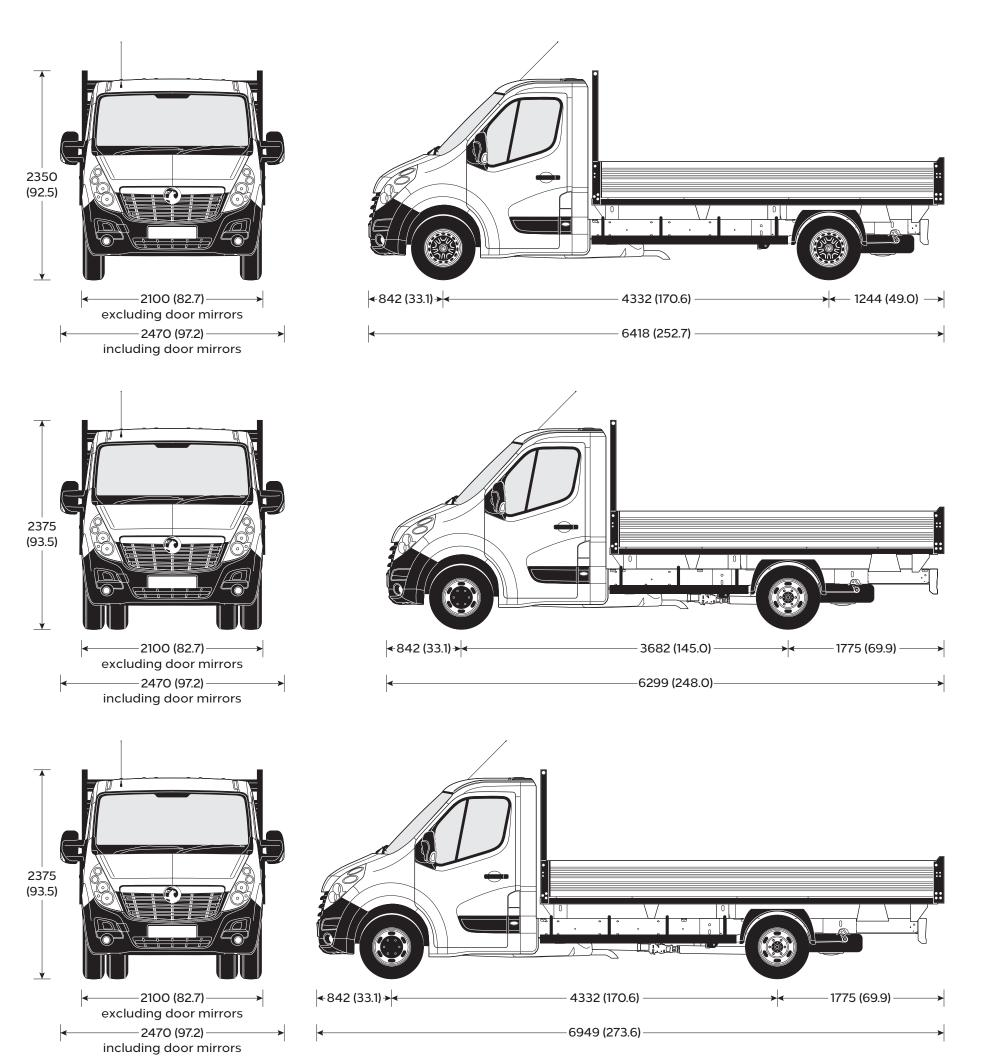






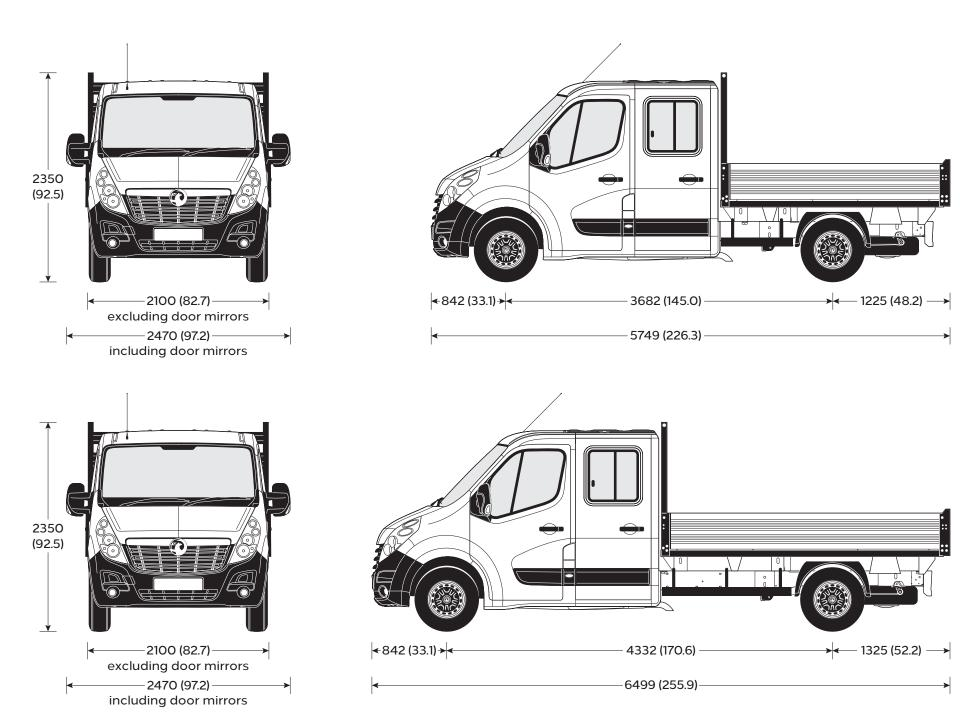
NEW MOVANO DROPSIDE SPECIFICATIONS

Loadspace Dimensions	L3 FWD	L3 RWD DRW	L4 RWD DRW
Maximum length	3900 (153.5)	3700 (145.7)	4470 (176.0)
Maximum width	2040 (80.3)	2040 (80.3)	2040 (80.3)
Body side height	400 (15.7)	400 (15.7)	400 (15.7)
Loading height (unladen)	1026 (40.4)	1026 (40.4)	1026 (40.4)
Load area sq.m (sq.ft.)	7.8 (83.9)	7.6 (81.8)	8.9 (95.8)



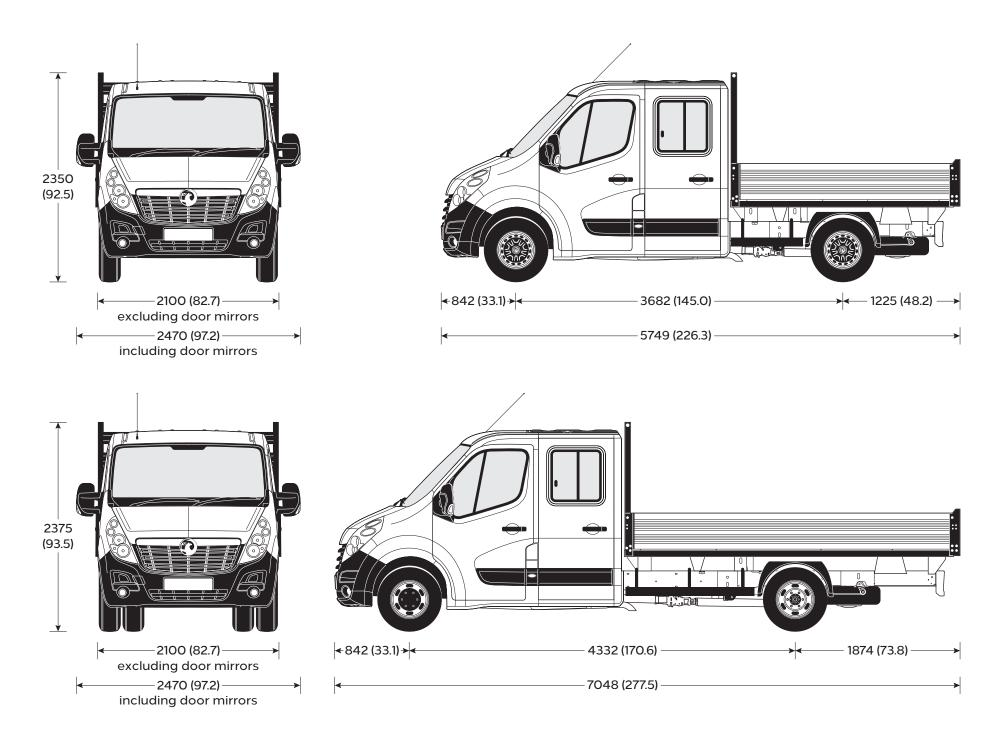
NEW MOVANO DROPSIDE CREW CAB SPECIFICATIONS

Loadspace Dimensions	L2 FWD	L3 FWD
Maximum length	2501 (98.5)	3170 (124.8)
Maximum width	2040 (80.3)	2040 (80.3)
Body side height	400 (15.7)	400 (15.7)
Loading height (unladen)	1026 (40.4)	1026 (40.4)
Load area sq.m (sq.ft.)	4.9 (52.7)	6.5 (70.0)



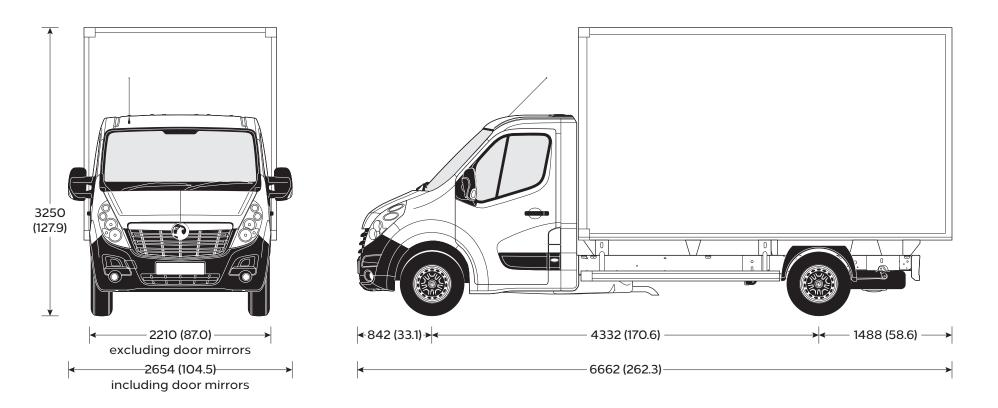
NEW MOVANO DROPSIDE CREW CAB SPECIFICATIONS

Loadspace Dimensions	L2 RWD	L4 RWD DRW
Maximum length	2501 (98.5)	3702 (145.7)
Maximum width	2040 (80.3)	2040 (80.3)
Body side height	400 (15.7)	400 (15.7)
Loading height (unladen)	1026 (40.4)	1026 (40.4)
Load area sq.m (sq.ft.)	4.9 (52.7)	7.6 (81.8)



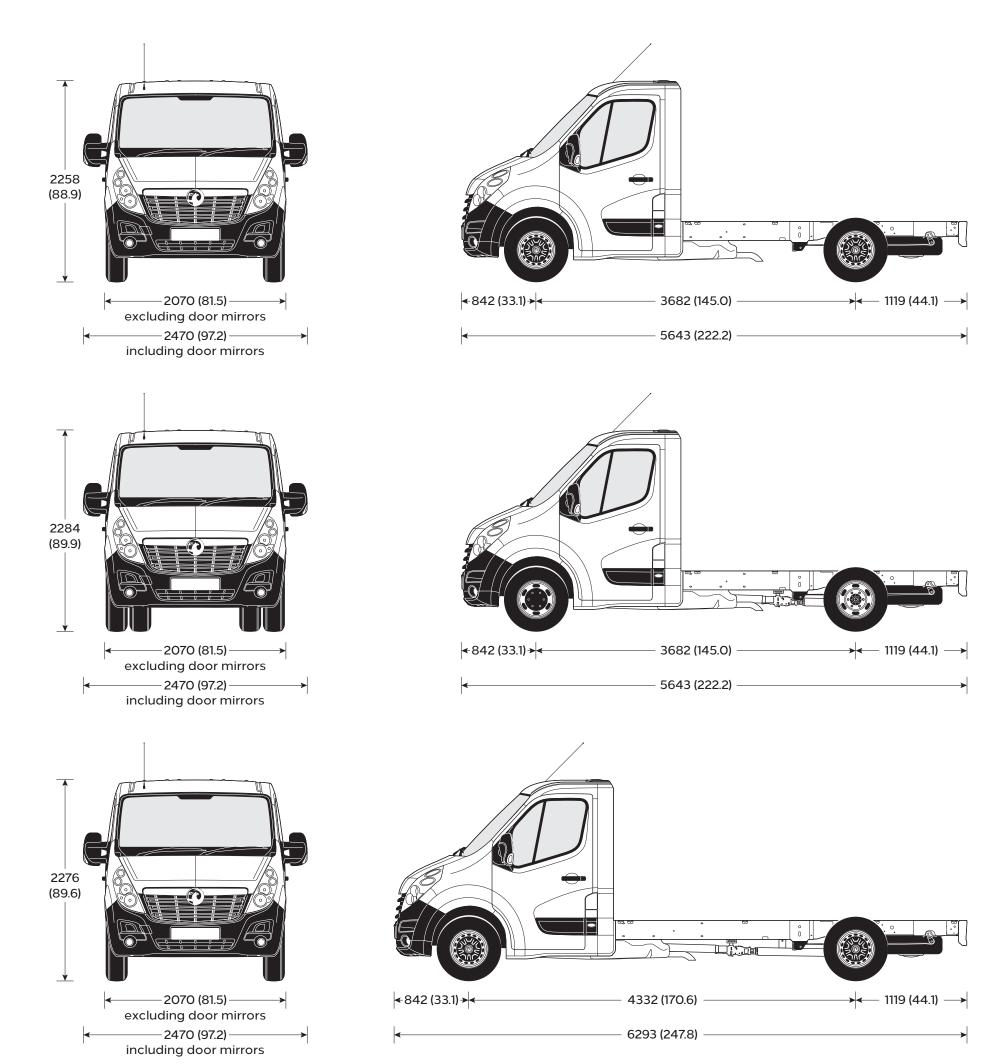
NEW MOVANO BOX VAN SPECIFICATIONS

L 2 20 FWD
L3 20cu.m FWD
4100 (161.4)
2150 (84.6)
2200 (86.6)
1050 (41.3)
19.4 (685.1)



NEW MOVANO CHASSIS CAB SPECIFICATIONS

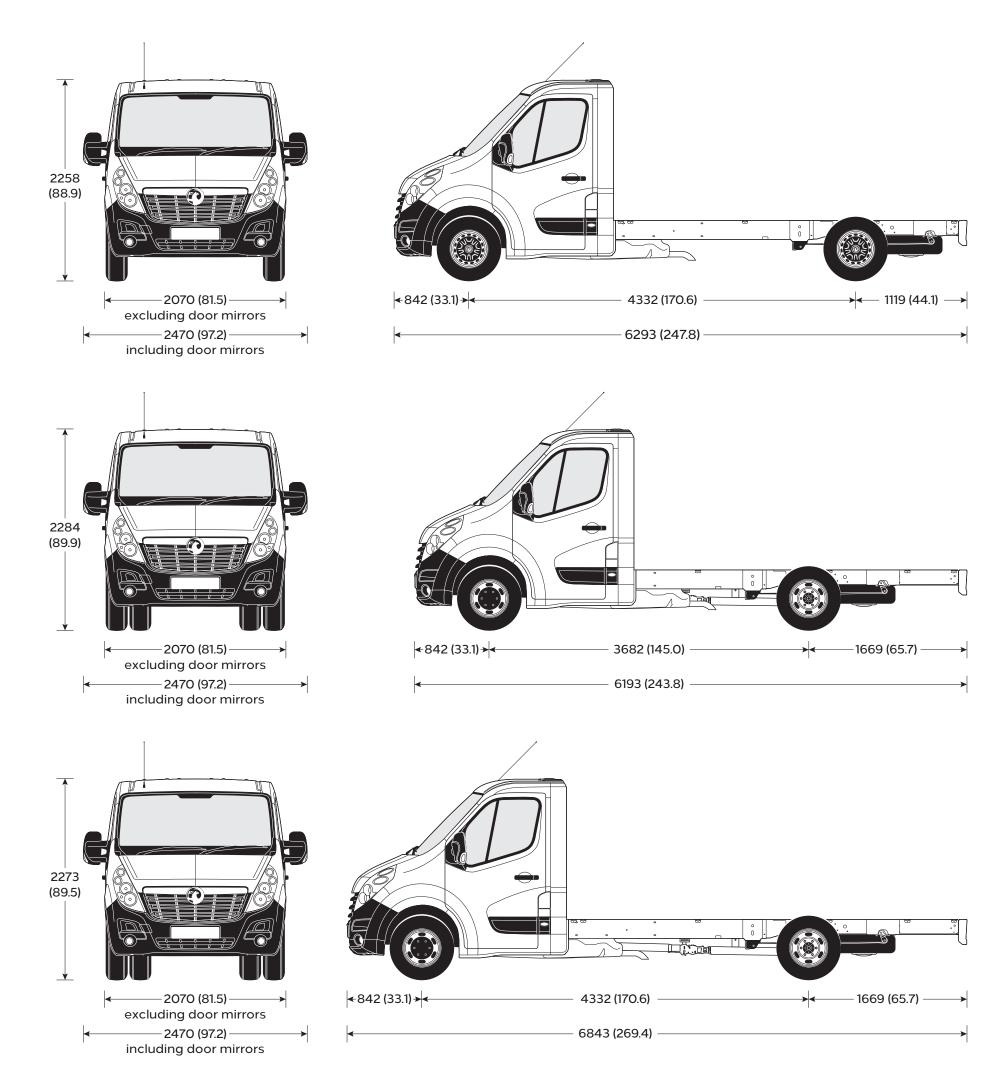
New Movano chassis cab models feature rugged box section chassis rails, featuring wide top sections with built-in mounting points. The bolted rear under-run bar on 4.5T variants provides additional in-built safety, as well as ample margins for additional bodywork while retaining outstanding payloads.



All conversions must follow 'Vauxhall Convertor Requirements' including recommended dimensional data, detailed within Part 1, available at: www.converters-and-groupe-psa.com. The weight of any fitted conversion body will have to be deducted from these figures to establish actual payload and is subject to correct weight distribution. Variations from the recommended dimensions or weights may affect the vehicle's overall centre of gravity and stability. From 29 April 2013 conversion of N1 vehicles was affected by changes to type approval – for further information refer to the VCA website (N2 vehicles were affected from 29 October 2014). For further information please contact conversions@vauxhall.co.uk

NEW MOVANO CHASSIS CAB SPECIFICATIONS

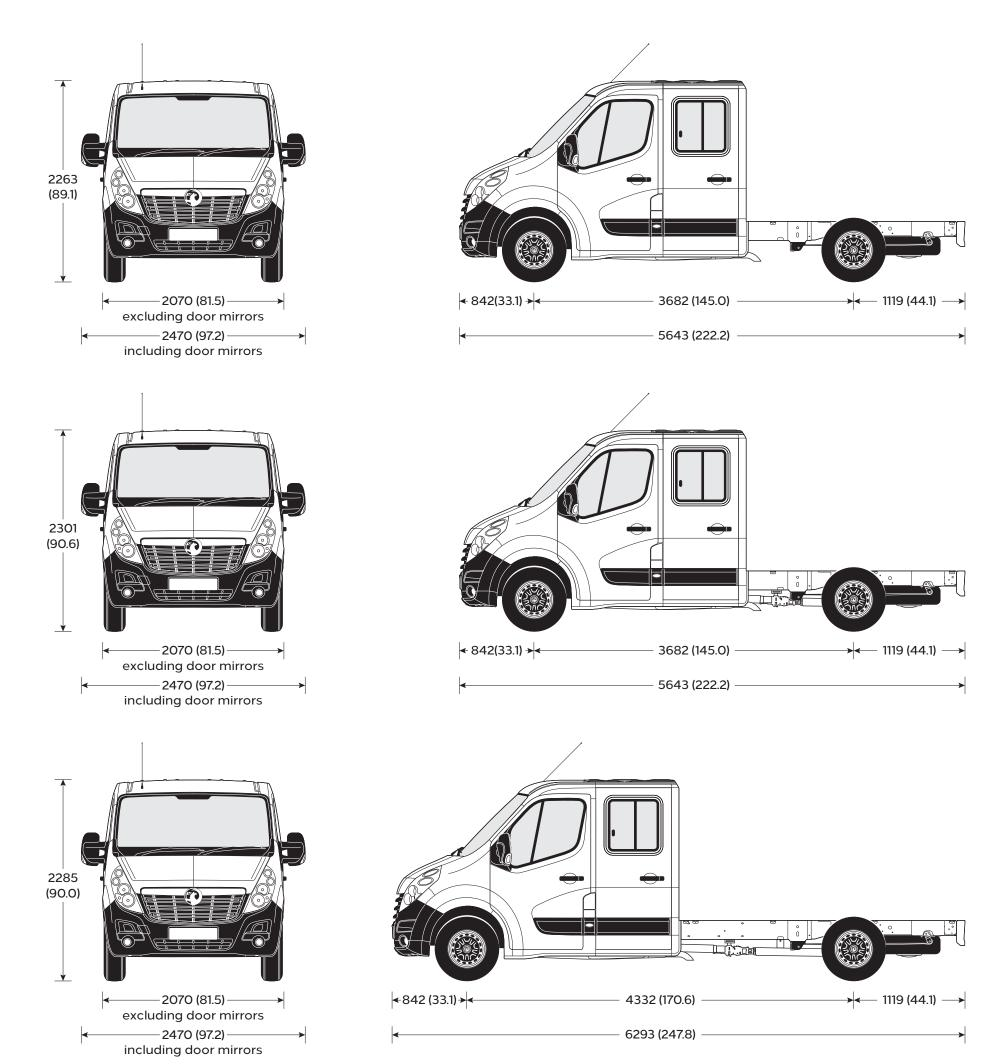
New Movano chassis cab models feature rugged box section chassis rails, featuring wide top sections with built-in mounting points. The bolted rear under-run bar on 4.5T variants provides additional in-built safety, as well as ample margins for additional bodywork while retaining outstanding payloads.



All conversions must follow 'Vauxhall Convertor Requirements' including recommended dimensional data, detailed within Part 1, available at: www.converters-and-groupe-psa.com. The weight of any fitted conversion body will have to be deducted from these figures to establish actual payload and is subject to correct weight distribution. Variations from the recommended dimensions or weights may affect the vehicle's overall centre of gravity and stability. From 29 April 2013 conversion of N1 vehicles was affected by changes to type approval – for further information refer to the VCA website (N2 vehicles were affected from 29 October 2014). For further information please contact conversions@vauxhall.co.uk

NEW MOVANO CHASSIS CREW CAB SPECIFICATIONS

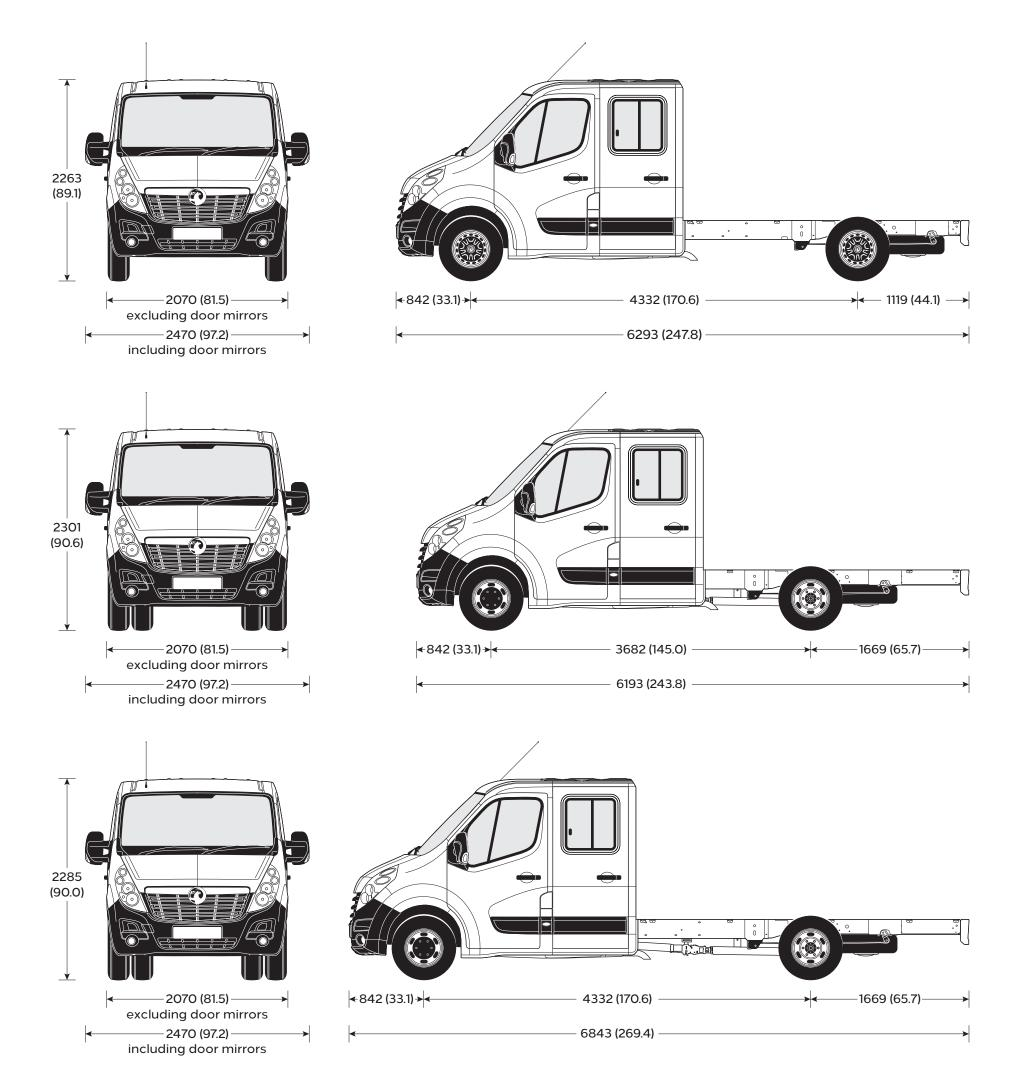
Crew cab models provide the same choice of body configurations and GVWs as our chassis cab variants but introduce an added dose of versatility by providing extra accommodation for four additional crew members.



All conversions must follow 'Vauxhall Convertor Requirements' including recommended dimensional data, detailed within Part 1, available at: www.converters-and-groupe-psa.com. The weight of any fitted conversion body will have to be deducted from these figures to establish actual payload and is subject to correct weight distribution. Variations from the recommended dimensions or weights may affect the vehicle's overall centre of gravity and stability. From 29 April 2013 conversion of N1 vehicles was affected by changes to type approval – for further information refer to the VCA website (N2 vehicles were affected from 29 October 2014). For further information please contact conversions@vauxhall.co.uk

NEW MOVANO CHASSIS CREW CAB SPECIFICATIONS

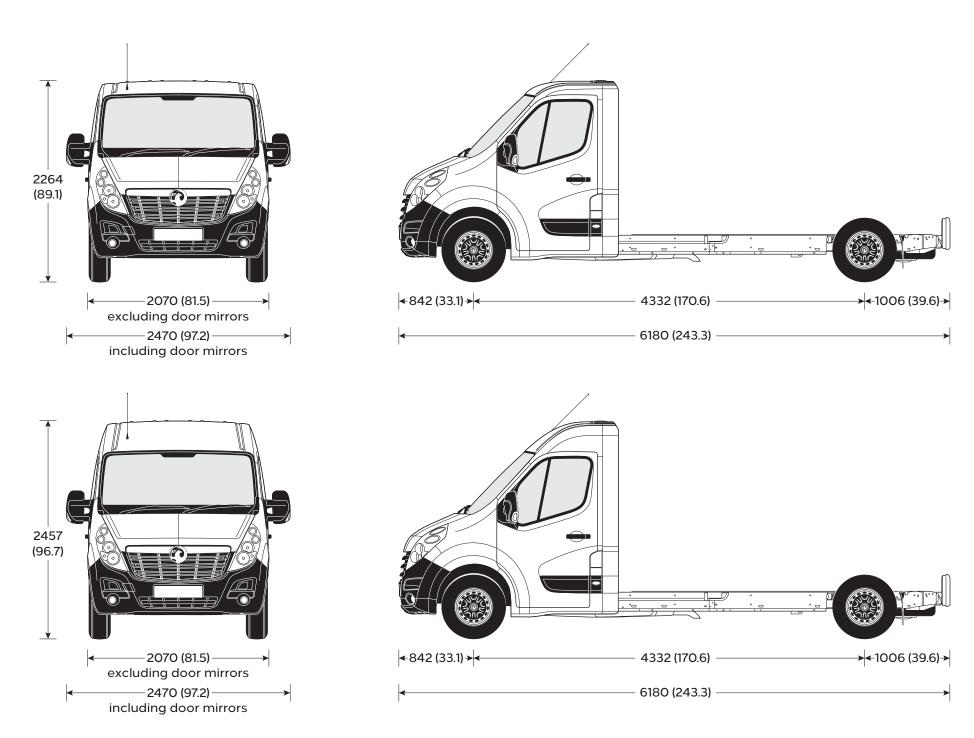
Crew cab models provide the same choice of body configurations and GVWs as our chassis cab variants but introduce an added dose of versatility by providing extra accommodation for four additional crew members.



All conversions must follow 'Vauxhall Convertor Requirements' including recommended dimensional data, detailed within Part 1, available at: www.converters-and-groupe-psa.com. The weight of any fitted conversion body will have to be deducted from these figures to establish actual payload and is subject to correct weight distribution. Variations from the recommended dimensions or weights may affect the vehicle's overall centre of gravity and stability. From 29 April 2013 conversion of N1 vehicles was affected by changes to type approval – for further information refer to the VCA website (N2 vehicles were affected from 29 October 2014). For further information please contact conversions@vauxhall.co.uk

NEW MOVANO PLATFORM CAB SPECIFICATIONS

Platform cabs are ideal for those conversions requiring a low floor and walk-through access from the cab. The interface panel makes for easy integration of the cab with the conversion body, while an extended-length wiring loom is available to power the rear lights or extended conversions.



All conversions must follow 'Vauxhall Convertor Requirements' including recommended dimensional data, detailed within Part 1, available at: www.converters-and-groupe-psa.com. The weight of any fitted conversion body will have to be deducted from these figures to establish actual payload and is subject to correct weight distribution. Variations from the recommended dimensions or weights may affect the vehicle's overall centre of gravity and stability. From 29 April 2013 conversion of N1 vehicles was affected by changes to type approval – for further information refer to the VCA website (N2 vehicles were affected from 29 October 2014). For further information please contact conversions@vauxhall.co.uk

NEW MOVANO ACCESSORIES

SAFETY	Total (exc. VAT)
Safety kit (first aid kit, hi-vis vest and warning triangle) Warning triangle First aid kit Hi-vis safety vest – Adult Emergency seat belt cutter and han Philips ADR620 dash cam	£13 £7 £12 £3
PRACTICAL	
Spare bulb kit Stretch tow rope – 3 tonne Smoker Pack Fragrance diffuser Fragrance cartridge	£44 £28 £45 £19 £14
SECURITY	
Rear window grille – H1 Side sliding door (right) window grille Side sliding door (right) window grille – L2/L3/L4	
PROTECTION	
Carpet front floor mat Mudflaps – Set of four – L1/L2 Rear parking sensors	£51 from £102 £228

TRANSPORT SYSTEMS	Total (exc. VAT)
Base carrier (set of 2 bars)	
– H1	£286
– H2	£288
Aluminium roof rack tray (including – L1 H1	roller) £1,027
Aluminium roof rack tray (including – L1 H2	
Aluminium roof rack tray (including	•
- L2 H2	£1,152
Aluminium roof rack tray (including	roller)
– L3 H2	£1,143
Aluminium roof rack tray (including	roller)
– L4 H2	£1,195
Roof rack tray Steel walkway – L1	£277
Roof rack tray Steel walkway – L2	£320
Roof rack tray Steel walkway – L3	£331
Roof rack tray Steel walkway – L4	£351
Roof rack tray black steel walkway –	L4 £261
Roof carrier ladder – H1	£273
Roof carrier ladder – H2	£292
Roof Carriers	
Thule ladder tilt 311	£498
Thule ladder holder 330	£116
Thule ladder roller 335	£75
Thule front load stop system (side p	rofiles) £168
Thule front load stop system 321 (fro	ont) £79
Thule ratchet tie down strap	£25
Thule fold down load stop 315	£50
Thule square bar adapter	£37
TOWING	
Flange tow bar with 13-pin electrics	from £528

GLOSSARY OF TERMS

Plated weight

The maximum weight to which a vehicle or an axle may be loaded, determined either by the design of the components or by legislation. All commercial vehicles must carry a manufacturer's 'plate' showing the vehicle and axle gross 'plated weights'. It is an offence to drive a vehicle in a condition where any of these weights are exceeded.

Minimum Mass

Minimum Mass ('Mass in running order' on Certificate of Conformity and 'Mass in Service' on V5C form) is defined according to European Type Approval and include all fluids, tools and 90% fuel load. It is minimum mass for this variant and does not consider local specification/trim or deletable options (specific to Movano). Weights are also subject to manufacturing tolerances (EU Legislation allows 5% tolerance).

Gross Vehicle Weight (GVW)

The total permissible weight of a vehicle including payload and passengers, as shown on the manufacturer's plate.

Gross Combination Weight (GCW)

The maximum permissible weight of a vehicle, including payload and passengers, combined with the total weight of any trailer it is towing. The maximum GCW weight limit is quoted on the vehicle plate and must not be exceeded.

Payload

The total permissible weight that can be carried without exceeding the vehicle's plated weight. Payload do not include driver but do take into consideration specification/trim level:

Weights are also subject to manufacturing tolerances (EU Legislation allows 5% tolerance). Payload does not consider any additional options that a customer may order.

Roof loads

Combo roof load should not exceed 100kg including the weight of the roof rack/carrier.

- Vivaro roof load should not exceed 170kg including the weight of the roof rack/carrier
- Movano roof load should not exceed 200kg (150kg on H1 models) including the weight of the roof rack/carrier. H3 are not permitted to carry roof loads

Maximum towing weight

The maximum weight of any trailer and its load which may be towed within the limit of the vehicle's plated Gross Combination Weight (GCW). It is based on the ability of the vehicle – at full GCW – to restart on a 12% gradient, which is approximately 1 in 8.3, at sea level. At altitudes above 1500 metres, the engine output may drop with a corresponding reduction in towing capability. It is the operator's responsibility to ensure that the trailer noseweight does not cause the rear axle plated weight of the towing vehicle to be exceeded.

Always fit Vauxhall towing attachments and accessories available from your Vauxhall Commercial Vehicle Retailer. They are designed specifically for Vauxhall models and carry a 12-month warranty.

Light Duty and Heavy Duty cycles

For a Light Duty cycle (EC regulation 715/2007 with designation 'Euro 6') the emissions of the whole vehicle are evaluated whereas for Heavy Duty cycle (EC regulation 595/2009 with designation 'Euro VI') only the engine is bench tested. The requirement of which cycle is necessary is determined by the reference mass of the vehicle. In the case of Movano, reference mass calculations dictate that:

- N1 FWD and M1 FWD are approved as Light Duty
- N1 RWD, N2 RWD and M2 FWD are approved as Heavy Duty

Conversions

With Vivaro a new conversion portal is introduced. This significantly improves the transparency and response of all communication with body-builders, and converters:

www.converters-and-groupe-psa.com

This website contains complete technical guidelines necessary to convert Vauxhall commercial vehicles – Combo (K9), New Vivaro (K0) and Movano (X62). All vital and fundamental information is now located in one place:

- Conversion Guidelines
- Technical Data
- 3D CAD (coming)
- WLTP guidance
- Body shell ordering

Additionally there is a new Q&A service for technical questions, and the new conversion approval process will also be managed through this portal.

Any converter of Vauxhall product should create an account on this portal including those using IVA as approval process. In fact WLTP will make this necessary.

GLOSSARY OF TERMS

Commercial Vehicle Categories
Differences between M1/N1 and M2/
N2 (Vehicles with GVW above 3500kg)

Category M: Passenger carriers
Category M1: Vehicles designed and constructed
for the carriage of passengers and comprising
no more than eight seats in addition to the
driver's seat.

Category M2: Vehicles designed and constructed for the carriage of passengers, comprising more than eight seats in addition to the driver's seat, and having a maximum mass not exceeding 5 tonnes.

Category N: Goods vehicles

Category N1: Vehicles designed and constructed for the carriage of goods and having a maximum mass not exceeding 3.5 tonnes.

Category N2: Vehicles designed and constructed for the carriage of goods and having a maximum mass exceeding 3.5 tonnes but not exceeding 12 tonnes.

Specific differences, all M2/N2 require the following:

Speed limiter: All M2/N2 vehicles are legally required to be speed limited. M2 to 62mph and N2 to 56mph.

Driver licence: Commercial vehicles with GVW greater than 3.5 tonnes have different license requirements. For any new drivers C1 category is necessary. Under some circumstances (social purposes for a non-commercial body) it is possible to drive a minibus without a D1 entitlement (Minibus) however eligibility for this exemption should be confirmed with DVSA.

Driver CPC: Driver Certificate of Professional Competence mandates 35 hours of periodic training every 5 years to maintain licence (from September 2014).

Tachograph: It is a legal requirement to administer the activities of drivers subject to the EU or AETR drivers' hours rules, and also record the vehicle's speed, distance and time. A Smart Card is required for digital tachograph and these are available from the DVLA. The tachograph of a new vehicle must be calibrated within two weeks of first registration.

Operator's Licence: This may also be required to ensure that vehicles are kept safe and in good condition at all times. Specifically for M2, PSV (public service vehicle) operator's licence is required. Exemptions in some circumstances may be permitted but this should always be confirmed with DVSA.

MOT Testing: M2/N2 must be tested each year, and vehicle presented with a completed Certificate of Conformity (CoC). This is available from Vauxhall (regdata@gm.com) or from converter in case of second-stage conversion.

Conversions - WLTP

There is a mandatory CO₂ target that comes into effect in 2020. There are specific targets for both cars and light commercial vehicles. With respect to LCVs, Vauxhall will be responsible for the CO₂ of complete converted vehicle, and defined Maxi-Pollutant Values must be respected.

These values are:

conversion.

- Mass in Running Order (kg)
- Frontal Surface (m²)
- Rolling Resistance Coefficient of tyres (kg/t)
- Air Inlet Surface to cool the engine (dm²)

Conversion Guidelines; Maxi-Pollutant Values and links to CO₂ calculator can all be found on the converter portal at www.converters-and-groupe-psa.com

Second-stage conversions based on a Euro 6D TEMP engine cannot be registered unless they have passed the CO₂ calculator. If Maxi-Pollutant values are not followed, then CO₂ calculation will fail and converted vehicle cannot be registered. It would be necessary then to change the

FURTHER INFORMATION

Vauxhall on-the-road recommended retail prices (RRP)

To eliminate uncertainty about hidden costs incurred when buying a new commercial vehicle, Vauxhall publishes on-the-road prices and these are shown in the pricing tables within this price guide. The prices shown are manufacturer's recommended retail prices (RRP) unless otherwise stated, exclusive of VAT (currently at a rate of 20% which may be payable). These prices include the recommended cost of number plates, delivery to a Vauxhall Retailer of £583.33 (£700.00 including VAT), 12 months' Government Vehicle Excise Duty* and the DVLA new vehicle first registration fee of £55.00*.

Please note: The RRP does not include fuel supplied by the Retailer, motor insurance or any other goods or services supplied by agreement between the Retailer and customer.

Price protection for all Vauxhalls

Order a new Vauxhall for build in the current model year (as confirmed by your Retailer) for delivery no more than three months in advance and the price you are quoted is the price you pay. This is irrespective of any subsequent price rises between placing your order and delivery of your new commercial vehicle, but you must take delivery as soon as the commercial vehicle is available. Vauxhall Motors Limited is not liable for price adjustments caused by Government changes in the rate of VAT (currently 20%), Vehicle Excise Duty, DVLA new vehicle first registration fee or by any other applicable legislation or regulations.

In the event of an accident...

Vauxhall Accident Management helps keep you mobile following an accident. Benefits include vehicle recovery, Vauxhall-approved repairs and contacting your insurer. For more details, visit www.vauxhall.co.uk/AccidentManagement

Vehicle Excise Duty

The amount of Vehicle Excise Duty (road fund licence) payable on new commercial vehicles varies depending on gross vehicle weight (GVW) and European standard emissions compliance, as shown below*.

Up to 3500kg GVW	£265.00
Over 3500kg GVW	£165.00

^{*}Correct at time of publication.

Customer Care Commitment

For added peace of mind, Vauxhall has an innovative Customer Care Commitment** that offers the following:

- Three-year vehicle warranty consisting of a oneyear/unlimited mileage manufacturer's warranty and a second and third year manufacturer's warranty with a 60,000 miles (Combo) and 100,000 miles (Vivaro and Movano) limitation
- Vauxhall Assistance for 12 months from first registration
- Five years' body panel anti-perforation warranty
- **Warranty is only on vehicles sourced from Vauxhall Motors Limited. Terms and conditions apply – please see your Vauxhall Retailer for details.

Vauxhall Assistance

Vauxhall Assistance is provided Automatically with every new Vauxhall Commercial Vehicle for 12 months from first registration and covers everything from accidents, mechanical breakdown to flat tyres. With Vauxhall Assistance help is literally just a free† phone call away, 24 hours a day, 365 days a year!

[†]Mobile phone users will be charged at their standard tariff.

Vauxhall Extended Warranty

For complete peace of mind Vauxhall offers an extended warranty that can be purchased on an annual basis following the expiry of the original new vehicle warranty. It covers most mechanical

and electrical components. Terms and conditions apply, for further details please contact your local Vauxhall Retailer.

Protecting the environment

Our products are increasingly winning environmental awards, both through the use of more recycled materials and by becoming cleaner and more efficient. For information on Vauxhall's efforts to achieve an environmentally sustainable future, including information on Design for Recycling, take-back of End-of-Life Vehicles (ELVs), and the recycling of ELVs, see www.vauxhall.co.uk/recycling

Van Business Centres

Keeping your van on the road. We know how important your van is to you, that's why we're geared up to minimise your downtime.

Our nationwide Van Business Centres provide fast, convenient value for money servicing, repairs and MOTs.

- All work is carried out by Vauxhall trained technicians using only genuine parts
- No appointments are required for diagnosis and we offer a 'while you wait' service

We have all the expertise required and will spare no effort to get you back in business as soon as possible.

Vauxhall Service Plan

Vauxhall Retailers offer a great service for owners of all Vauxhall vehicles. Value for money, regular offers and free check-ups, combined with the peace of mind that comes from using Vauxhall-trained technicians and genuine parts, help keep your vehicle in peak condition at all times. Every Vauxhall Retailer supports our customer promise:

We are Vauxhall experts

- Fully Vauxhall-trained technicians
- We use Vauxhall approved diagnostic equipment and specialist tools
- Full access to Vauxhall repair databases and technical centres

We are transparent

 Our invoicing will clearly set out the work at the price agreed with no hidden extras

We are never beaten on price

 We will match any written like for like service/ repair quote from a local^{††} competitor using genuine repair methods and parts

We are convenient

- Flexible booking times to suit you
- 'One-stop shop' for every type of Vauxhall service
- While you wait facility on stocked tyres, batteries and exhausts
- Free courtesy vehicle or local collection with annual services and warranty work

We are thorough

- 25 point safety check with any workshop visit
- No obligation advice on essential and nonessential work
- Free check for safety enhancements and upgrades to your vehicle and software
- Free 'Wash and Vac' with every annual service
- Free fitting of wipers and external bulbs with annual services

For more product information

For further information on the Vauxhall range or location of your nearest Vauxhall Retailer please call **0345 600 1500**. Alternatively, details can be found on our website at www.vauxhall.co.uk

^{††}A radius of five miles/20 minutes from your Vauxhall Retailer.

For more information call **0345** 600 1500

Discover the full Vauxhall range at vauxhall.co.uk

Join us online

The invoice price, including delivery to Retailer, factory-fitted options, accessories fitted by the Retailer and number plates, is subject to VAT. Some feature descriptions in this guide may refer to, and some illustrations may show, optional equipment not included in the standard delivery. The information contained in this guide was accurate at the time of publication. We reserve the right to make changes in design and equipment. Please note that Vauxhall Retailers are not the agents of Vauxhall Motors Limited and are not authorised to bind Vauxhall Motors Limited by any specific or implied undertaking or representation. It is advisable to ensure that your motor insurance policy provides adequate cover for additional fitted options and accessories. The colours in this guide are only approximate actual colours. Illustrated optional equipment is available at extra charge. Availability, technical features and equipment provided on our vehicles can vary by model. For precise information on the equipment provided on our vehicles, please contact your local Vauxhall Retailer.

