# MW 2022



# Price and Specification Guide 6 October 2021 | Model Year 2022A





Including Combo-e Range

**Contents** To find the information you want use the links below to navigate around the guide:

Choose Your Trim Level	Infotainment	Dimensions and Capacities
Range Highlights	Interior Style and Comfort	Accessories
Models	Exterior Colours	Glossary of Terms
Prices and Weights	Wheels and Tyres	Further Information
Fuel Economy and Emissions	Engines and Technical Data	
Features/Options	Specifications	

### **Choose Your Trim Level**

### Combo-e Dynamic

VX\_COMV\_e\_31985



First up is the Combo-e Dynamic, loaded with features and future-proofed technology to match.

### Combo-e Sportive

VX\_COMV\_e\_31987



The Combo-e Sportive is a fully-electric van with an edge, offering low running costs and even more practicality.

### Dynamic

VX\_COMV\_31997



Boasting superb value for money the Dynamic diesel model is an entry-level to new van ownership.

### **Sportive**

VX\_COMV\_31983



The Combo Sportive diesel offers an edge with low running costs, good looks and even more practicality.

### **Elite**

VX\_COMV\_32804



Our range-topping and extra impressive safety-orientated Combo Elite completes the range.

### Combo-e Range Highlights

### **Dynamic**

#### Standard features include:

- Radio
- 5-inch touchscreen
- AM/FM/DAB digital radio
- Bluetooth®
- USB connection
- Four speakers
- Vauxhall Connect
- Air conditioning
- 16-inch steel wheels with centre caps
- Cruise control with speed limiter
- Steering column adjustable for reach and rake
- Electrically adjustable/heated door mirrors
- Electrically operated front windows
- Nearside sliding side-access door (L1 models only)
- Nearside and offside sliding side-access doors (L2 models only)
- Twin solid rear doors
- Rear parking distance sensors
- Remote control security alarm system
- Emergency tyre inflation kit
- Side-protection mouldings
- Driver's airbag
- Electronic stability programme with traction control
- Anti-lock braking system
- Hill start assist
- Full-height steel bulkhead
- Daytime running lights

- Automatic lighting control
- Remote control central deadlocking
- Steering wheel mounted audio controls
- Engine deadlock immobiliser
- Electronically protected audio equipment
- Full-width overhead storage shelf
- Height-adjustable driver's seat with manual lumbar adjustment
- Four-way adjustable passenger's seat with underseat storage
- Driver's top-lidded glovebox

### **Crew Van Dynamic**

### **Additionally feature:**

- Two-position moveable ladder frame bulkhead
- Three-seat second-row bench
- Rear lap and diagonal inertia-reel seatbelts
- Nearside and offside sliding side-access doors
- Front passenger's airbag
- Driver and front passenger's side-impact airbags

### **Sportive**

### **Features over Dynamic models:**

- Multimedia audio system
- 8-inch colour touchscreen
- FlexCargo Pack
- Dual front passengers' fixed bench seat
- Fold-flat centre seat backrest with table
- Two-way foldable outer seat
- Load-through bulkhead
- Electronic parking brake
- Body-colour door mirrors
- Body-colour front and rear bumpers
- Metallic paint
- 16-inch steel wheels with full-diameter wheel trims
- Front fog lights

### Combo Range Highlights

### **Dynamic**

#### Standard features include:

- Radio
- 5-inch touchscreen
- AM/FM/DAB digital radio
- Bluetooth®
- USB connection
- Four speakers
- Vauxhall Connect
- Air conditioning
- 15-inch steel wheels with centre caps (2000 models)
- 16-inch steel wheels with centre caps (2300 models)
- · Cruise control with speed limiter
- Steering column adjustable for reach and rake
- Electrically adjustable/heated door mirrors
- Electrically operated front windows
- Nearside sliding side-access door (L1 models only)
- Nearside and offside sliding side-access doors (L2 models only)
- Twin solid rear doors
- Rear parking distance sensors
- Remote control security alarm system
- Emergency tyre inflation kit
- Side-protection mouldings
- Driver's airbag
- Electronic stability programme with traction control
- Anti-lock braking system
- Hill start assist
- Full-height steel bulkhead
- Daytime running lights

- Automatic lighting control
- Remote control central deadlocking
- Steering wheel mounted audio controls
- Engine deadlock immobiliser
- Electronically protected audio equipment
- Full-width overhead storage shelf
- Height-adjustable driver's seat with manual lumbar adjustment
- Four-way adjustable passenger's seat with underseat storage
- Driver's top-lidded glovebox

### Dynamic 4x4\*

### **Additionally feature:**

- Selectable 4x4 drive system with viscous-coupling
- ECO front-wheel drive mode
- Increased ground clearance 185mm
- Underbody protection for engine, gearbox and fuel tank

### **Crew Van Dynamic**

### **Additionally feature:**

- Two-position moveable ladder frame bulkhead
- Three-seat second-row bench
- Rear lap and diagonal inertia-reel seatbelts
- Nearside and offside sliding side-access doors
- Front passenger's airbag
- Driver and front passenger's side-impact airbags

### **Sportive**

### **Features over Dynamic models:**

- Multimedia audio system
- 8-inch colour touchscreen
- FlexCargo Pack
- Dual front passengers' fixed bench seat
- Fold-flat centre seat backrest with table
- Two-way foldable outer seat
- Load-through bulkhead
- Electronic parking brake
- Body-colour door mirrors
- Body-colour front and rear bumpers
- Metallic paint
- 16-inch steel wheels with full-diameter wheel trims
- Front fog lights

### **Elite**

### Features over Sportive models:

- Multimedia Navi Pro system
- Satellite navigation
- Voice control
- Sight and Light Pack
- Surround rear vision
- 16-inch alloy wheels
- Front and rear parking distance sensors
- Body-colour door handles
- Body-colour sliding side-access door rail cover
- Onyx black door mirrors
- Full-height steel bulkhead
- Four-way adjustable passenger's seat with underseat storage
- Traffic sign recognition
- Lane departure warning with lane keep assist
- Driver drowisness system
- Forward collision alert
- Automatic emergency braking with pedestrian detection
- Leather-covered steering wheel
- Front passenger's airbag
- Driver and front passenger's side-impact airbags
- LED daytime running lights

# Combo-e Dynamic



### Dynamic

### OTR £25,848.33\*

#### **Infotainment:**

- Radio
- 5-inch touchscreen
- AM/FM/DAB digital radio
- Bluetooth®
- USB connection
- Four speakers
- Vauxhall Connect

### Interior convenience/styling:

- Steering column adjustable for reach and rake
- Full-width overhead storage shelf
- Air conditioning
- Driver's top-lidded glovebox
- Cruise control with speed limiter
- Steering wheel mounted audio controls
- Six-way adjustable driver's seat with manual lumbar adjustment and armrest
- Four-way adjustable front passenger's seat with underseat storage

### **Exterior convenience/styling:**

- Electrically adjustable/heated door mirrors
- Electrically operated front windows with one-touch facility
- Nearside sliding side-access door
- Twin solid rear doors
- Rear parking distance sensors
- Emergency tyre inflation kit
- Side-protection mouldings
- 16-inch steel wheels with centre caps

### Safety/security:

- Driver's airbag
- Height-adjustable front seatbelts
- Electronic stability programme with traction control
- Anti-lock braking system
- Full-height steel bulkhead
- Hill start assist
- Daytime running lights
- Remote control central deadlocking
- Engine deadlock immobiliser
- Electronically protected audio equipment
- Remote control security alarm system

### **Crew Van**

### OTR £28,828.33\*

### **Additionally feature:**

- Three-seat second-row bench
- Vinyl load floor covering
- Nearside and offside sliding side-access doors
- Rear lap and diagonal seatbelts
- Two-position moveable ladder frame bulkhead
- Front passenger's airbag
- Driver and front passenger's side-impact airbags

<sup>\*</sup>Price shown is after allowing for PiVG (Plug-in Van Grant) and excludes VAT.

## Combo-e Sportive



### **Sportive**

### OTR £26,888.33\*

### Infotainment:

- Multimedia system
- 8-inch colour touchscreen
- AM/FM/DAB digital radio
- Bluetooth®
- USB connection
- Four speakers
- Vauxhall Connect

### Interior convenience/styling:

- Air conditioning
- Driver's top-lidded glovebox
- Six-way adjustable driver's seat with manual lumbar adjustment and armrest
- Full-width overhead storage shelf
- · Cruise control with speed limiter
- Steering wheel mounted audio controls
- Steering column adjustable for reach and rake
- FlexCargo Pack
- Dual front passengers' fixed bench seat
- Fold-flat centre seat backrest with table
- Two-way foldable outer seat
- Load-through bulkhead
- Electronic parking brake

### **Exterior convenience/styling:**

- Electrically adjustable/heated door mirrors
- Electrically operated front windows with one-touch facility
- Front fog lights
- Nearside sliding side-access door
- Rear parking distance sensors
- Body-colour door mirrors
- Body-colour front and rear bumpers
- Twin solid rear doors
- Metallic paint
- 16-inch steel wheels with full-diameter wheel trims
- Emergency tyre inflation kit

### Safety/security:

- Driver's airbag
- Height-adjustable front seatbelts
- Electronic stability programme with traction control
- Anti-lock braking system
- Hill start assist
- Daytime running lights
- Remote control central deadlocking
- Remote control security alarm system
- Engine deadlock immobiliser
- Electronically protected audio equipment

\*Price shown is after allowing for PiVG (Plug-in Van Grant) and excludes VAT.

# Combo Dynamic



### **Dynamic**

OTR £21,343.33\*

#### Infotainment:

- Radio
- 5-inch touchscreen
- AM/FM/DAB digital radio
- Bluetooth®
- USB connection
- Four speakers
- Vauxhall Connect

### Interior convenience/styling:

- Steering column adjustable for reach and rake
- Full-width overhead storage shelf
- Air conditioning
- Driver's top-lidded glovebox
- · Cruise control with speed limiter
- Steering wheel mounted audio controls
- Six-way adjustable driver's seat with manual lumbar adjustment and armrest
- Four-way adjustable front passenger's seat with underseat storage

### **Exterior convenience/styling:**

- Electrically adjustable/heated door mirrors
- Electrically operated front windows with one-touch facility
- Nearside sliding side-access door
- Twin solid rear doors
- Rear parking distance sensors
- Emergency tyre inflation kit
- Side-protection mouldings
- 15-inch steel wheels with centre caps (2000 models)
- 16-inch steel wheels with centre caps (2300 models)

### Safety/security:

- Driver's airbag
- Height-adjustable front seatbelts
- Electronic stability programme with traction control
- Anti-lock braking system
- · Full-height steel bulkhead
- Hill start assist
- Daytime running lights
- Remote control central deadlocking
- Engine deadlock immobiliser
- Electronically protected audio equipment
- Remote control security alarm system

### Automatic models additionally feature:

- Leather-covered steering wheel
- Safety Pack
- Sight and Light Pack
- Keyless entry and start
- Front passenger's airbag

### **Crew Van**

OTR £23,143.33\*

### **Additionally feature:**

- Three-seat second-row bench
- Vinyl load floor covering
- Nearside and offside sliding side-access doors
- Rear lap and diagonal seatbelts
- Two-position moveable ladder frame bulkhead
- Front passenger's airbag
- Driver and front passenger's side-impact airbags

# Combo Sportive



### Sportive

### OTR £22,418.33\*

#### Infotainment:

- Multimedia system
- 8-inch colour touchscreen
- AM/FM/DAB digital radio
- Bluetooth®
- USB connection
- Four speakers
- Vauxhall Connect

### Interior convenience/styling:

- Air conditioning
- Driver's top-lidded glovebox
- Six-way adjustable driver's seat with manual lumbar adjustment and armrest
- Full-width overhead storage shelf
- · Cruise control with speed limiter
- Steering wheel mounted audio controls
- Steering column adjustable for reach and rake
- FlexCargo Pack
- Dual front passengers' fixed bench seat
- Fold-flat centre seat backrest with table
- Two-way foldable outer seat
- Load-through bulkhead
- Electronic parking brake

### **Exterior convenience/styling:**

- Electrically adjustable/heated door mirrors
- Electrically operated front windows with one-touch facility
- Front fog lights
- Nearside sliding side-access door
- Rear parking distance sensors
- Body-colour door mirrors
- Body-colour front and rear bumpers
- Twin solid rear doors
- Metallic paint
- 16-inch steel wheels with full-diameter wheel trims
- Emergency tyre inflation kit

### Safety/security:

- Driver's airbag
- Height-adjustable front seatbelts
- Electronic stability programme with traction control
- Anti-lock braking system
- Hill start assist
- Daytime running lights
- Remote control central deadlocking
- Remote control security alarm system
- Engine deadlock immobiliser
- Electronically protected audio equipment

### Combo Elite



### OTR £25,353.33\*

#### Infotainment:

**Elite** 

- Multimedia Navi Pro system
- 8-inch colour touchscreen
- Satellite navigation
- Voice control
- AM/FM/DAB digital radio
- Bluetooth®
- USB connection
- Four speakers
- Vauxhall Connect

### Interior convenience/styling:

- 3.5-inch colour instrument cluster
- Automatic anti-dazzle rear-view mirror
- Rain-sensitive windscreen wipers
- Air conditioning
- Driver's top-lidded glovebox
- Six-way adjustable driver's seat with manual lumbar adjustment and armrest
- Four-way adjustable passenger's seat with underseat storage
- Full-width overhead storage shelf
- Cruise control with speed limiter
- Steering wheel mounted audio controls
- Steering column adjustable for reach and rake
- Surround rear vision
- Leather-covered steering wheel

### **Exterior convenience/styling:**

- 16-inch alloy wheels
- High beam assist
- Electrically adjustable/heated door mirrors
- Electrically operated front windows with one-touch facility
- Nearside sliding side-access door
- Onyx black door mirrors
- Body-colour door handles
- Body-colour sliding side-access door rail cover
- Body-colour front and rear bumpers
- Front fog lights
- Twin solid rear doors
- Metallic paint
- Front and rear parking distance sensors
- Emergency tyre inflation kit

### Safety/security:

- Driver drowsiness system
- Driver's airbag
- Height-adjustable front seatbelts
- Electronic stability programme with traction control
- Anti-lock braking system
- LED daytime running lights
- Hill start assist
- Remote control central deadlocking
- Remote control security alarm system
- Engine deadlock immobiliser
- Electronically protected audio equipment
- Full-height steel bulkhead
- Traffic sign recognition
- Lane departure warning with lane keep assist
- Forward collision alert
- Automatic emergency braking with pedestrian detection

\*OTR price excluding VAT.

### New Combo-e Panel Van Prices/Weights\*

	Madal/	Oudenshie	Minimo	Maximum	Gross Vehicle	Plated we	eights (kg)	Towing	Plated Gross	Delice (C)	On-the-road	On-the-road
	Model/ Pack Code	Orderable Option Code	Minimum Mass (kg)**	indicative payload (kg)**	Weights (GVW) (kg)	Front axle	Rear axle	weights (kg) Braked	Combination Weights (GCW) (kg)	Price (£) exc. VAT	RRP before PiVG (£) exc. VAT	RRP after PiVG (£) exc. VAT
L1 Dynamic Panel Van	•											
2300 100kW (136PS) auto – 50kWh battery	DA05 9EQ1	XIAA	1607	803	2410	1200	1400	750	3160	28,210.00	28,848.33	25,848.33
L1 Sportive Panel Van												
2300 100kW (136PS) auto – 50kWh battery	DC05 9EQ1	XIAA	1607	803	2410	1200	1400	750	3160	29,250.00	29,888.33	26,888.33
L2 Dynamic Panel Van												
2300 100kW (136PS) auto – 50kWh battery	DA05 9EQ1	XIAD	1649	751	2400	1200	1400	750	3150	29,410.00	30,048.33	27,048.33
L2 Sportive Panel Van												
2300 100kW (136PS) auto – 50kWh battery	DC05 9EQ1	XIAD	1649	751	2400	1200	1400	750	3150	30,450.00	31,088.33	28,088.33
L2 Dynamic Crew Van												
2300 100kW (136PS) auto – 50kWh battery	DHC5 9EQ1	XIAD	1729	721	2450	1200	1400	750	3200	31,190.00	31,828.33	28,828.33

Please note: On-the-road recommended retail prices (RRP) include number plates and delivery to Retailer of £583.33 exc. VAT (£700.00 inc. VAT) and new vehicle first registration fee of £55.00 (correct at time of publication). Excludes fuel and insurance. Price has been calculated using manufacturer estimates and includes an OZEV grant of up to £3,000.00 which has been deducted from the price of the vehicle (OZEV Grant not available in the Isle of Man). The grant is a government incentive and is subject to withdrawal prior to delivery of your vehicle. Retailers may be required to carry out more than one credit check during the course of the order process. You may be required to place a deposit when placing your order with your supplying Retailer. In the event of a price change, deposit refunds will be governed by your supplying Retailer's policy and as such must be discussed with the supplying Retailer.

Gross plated weights (including axle weights) quoted on the vehicle plate are to UK plated weight specification and must never be exceeded.

\*Provisional data. \*\*Minimum Mass for standard vehicles will vary according to the vehicle specification (including trim, options and accessories) with a corresponding variation in payload.

Combo-e is not covered by our Price Protection Guarantee. See 'Further Information' page for details.

### Combo Panel/Crew Van Prices/Weights Euro 6D (6.3) (Provisional data)

				Maximum	Gross Vehicle	Plated w	eights (kg)	Towing	Plated Gross	D: (6)	On-the-road
	Pack Code	Orderable Option Code	Minimum Mass (kg)*	indicative payload (kg)*	Weights (GVW) (kg)	Front axle	Rear axle	weights (kg) Braked	Combination Weights (GCW) (kg)	Price (£) exc. VAT	RRP (£) exc. VAT
L1 Dynamic Panel Van Euro 6D (6.3)								'			
2000 1.5 (100PS) Turbo D	DF05 HY61	XIAA	1320	665	1985	1200	1075	1350	3335	20,430.00	21,343.33
2300 1.5 (100PS) Turbo D	DF05 HY61	XIAB	1347	998	2345	1200	1400	1000	3345	20,780.00	21,693.33
2300 1.5 (130PS) Turbo D	DF05 HX61	XIAB	1368	1002	2370	1200	1400	1200	3500	21,430.00	22,343.33
2300 1.5 (130PS) Turbo D Automatic	DF05 HF81	XIAB	1380	1000	2380	1200	1400	1000	3500	22,820.00	23,733.33
L1 Sportive Panel Van Euro 6D (6.3)											
2000 1.5 (100PS) Turbo D	DL05 HY61	XIAA	1320	665	1985	1200	1075	1350	3335	21,505.00	22,418.33
2300 1.5 (100PS) Turbo D	DL05 HY61	XIAB	1347	998	2345	1200	1400	1000	3345	21,855.00	22,768.33
2300 1.5 (130PS) Turbo D	DL05 HX61	XIAB	1347	998	2345	1200	1400	1000	3345	22,505.00	23,418.33
L1 Elite Panel Van Euro 6D (6.3)											
2300 1.5 (100PS) Turbo D	DE05 HY61	XIAB	1347	998	2345	1200	1400	1000	3345	24,440.00	25,353.33
L2 Dynamic Panel Van Euro 6D (6.3)											
2300 1.5 (100PS) Turbo D	DF05 HY61	XIAE	1402	953	2355	1200	1400	1000	3355	21,980.00	22,893.33
2300 1.5 (130PS) Turbo D	DF05 HX61	XIAE	1402	953	2355	1200	1400	1000	3355	22,630.00	23,543.33
2300 1.5 (130PS) Turbo D Automatic	DF05 HF81	XIAE	1430	950	2380	1200	1400	1000	3380	24,020.00	24,933.33
L2 Sportive Panel Van Euro 6D (6.3)											
2300 1.5 (100PS) Turbo D	DL05 HY61	XIAE	1402	953	2355	1200	1400	1000	3355	23,055.00	23,968.33
L2 Elite Panel Van Euro 6D (6.3)											
2300 1.5 (100PS) Turbo D	DE05 HY61	XIAE	1402	953	2355	1200	1400	1000	3355	25,640.00	26,553.33
L2 Dynamic Crew Van Euro 6D (6.3)											
2300 1.5 (100PS) Turbo D	DMC5 HY61	XIAE	1475	900	2375	1200	1400	1050	3425	22,230.00	23,143.33

Please note: On-the-road recommended retail prices (RRP) include number plates and delivery to Retailer of £583.33, 12 months' Vehicle Excise Duty and new vehicle first registration fee of £55.00. Excludes fuel and insurance.

VAT reclaimable status requires a minimum 1-tonne payload for Crew Vans in accordance with HMRC guidance. Crew Vans with a payload of less than 1-tonne may be eligible for VAT reclaimable status, subject to further HMRC assessment. Customers are advised to consult their local HMRC office or visit www.gov.uk/government/organisations/hm-revenue-customs for further details in relation to VAT reclaimable status. Payload calculations should take into consideration local UK Specification and Trim Level. Ordered options may also impact payload.

Gross plated weights (including axle weights) quoted on the vehicle plate are to UK plated weight specification and must never be exceeded. Unbraked towing weight 600kg - all models.

<sup>\*</sup>Minimum Mass for standard vehicles include coolant, oil and 90% full fuel tank. They will vary according to the vehicle specification (including trim, options and accessories) with a corresponding variation in payload.

### Combo 4x4 Prices/Weights Euro 6D (6.3) (Provisional data)

	Pack	Orderable	Minimum	Maximum		Maximum indicative		Gross Vehicle			Towing	Plated Gross Combination	Price (£)	On-the-road
	Code	Option Code		payload (kg)*	Weights (GVW) (kg)	Front axle	Rear axle	weights (kg) Braked	Weights (GCW) (kg)	exc. VAT	RRP (£) exc. VAT			
L1 Dynamic Panel Van Euro 6D (6.3)														
2300 1.5 (130PS) Turbo D 4x4	DF05 HX62	XIAB	1478	892	2370	1200	1400	1200	3500	36,585.00	37,498.33			
L2 Dynamic Panel Van Euro 6D (6.3)														
2300 1.5 (130PS) Turbo D 4x4	DF05 HX62	XIAE	1532	848	2380	1200	1400	1200	3500	37,785.00	38,698.33			

#### Combo 4x4

Combo 4x4 is an approved 3rd party conversion that is included in this guide for ease of ordering:

- Converter warranty is 3 years/60k miles and is equivalent to base vehicle
- Oil servicing transfer box/rear axle 16k miles or 2 years

#### For Aftersales/Warranty information

Contact: assistance@dangel.com or +33 3 89 38 98 89

#### The Dangel 4x4 system

The Dangel 4x4 system features 4x4 on demand via an On/Off mode selector (default on start-up is FWD). It adapts to varying roads and weather conditions and can easily change into two modes.

ECO 2WD mode: In this mode the 4x4 driveline is disengaged by a jaw clutch in the front transfer case. The vehicle works in FWD and this improves fuel economy and reduces tyre wear when 4x4 is not necessary.

**AUTO 4WD mode:** In conditions of normal surface grip, the vehicle works in standard FWD. If the front axle looses traction, the viscous-coupling unit transfers a part of the available torque to the rear axle. This intervention is automatic, smooth and only when necessary. The vehicle returns to FWD as soon as the front axle retains sufficient traction.

### Advantages...

- 4X4 with viscous-coupling and ECO 2WD position Standard ground clearance 180mm (+90 mm with further increase available with 4x4 Plus Pack)
- Underbody protection for engine, gearbox and fuel tank Dangel 4x4 system adds just 110kg

### Combo Fuel Economy/Emissions Euro 6D (6.3) (Provisional data)

		conomy mpg 100km)#	CO <sub>2</sub> (	g/km)#
	Combined Low	Combined High	High	Low
L1 Dynamic Panel Van	•			
2000 1.5 (100PS) Turbo D	47.1 (6.0)	52.3 (5.4)	158	140
2300 1.5 (100PS) Turbo D	47.1 (6.0)	52.3 (5.4)	158	140
2300 1.5 (130PS) Turbo D	42.2 (6.7)	44.1 (6.4)	176	167
2300 1.5 (130PS) Turbo D Automatic	45.6 (6.2)	48.7 (5.8)	162	151
L1 Dynamic Panel Van				
2300 1.5 (130PS) Turbo D 4x4	42.2 (6.7)	44.1 (6.4)	176	167
L1 Sportive Panel Van				
2000 1.5 (100PS) Turbo D	47.1 (6.0)	52.3 (5.4)	158	140
2300 1.5 (100PS) Turbo D	47.1 (6.0)	52.3 (5.4)	158	140
2300 1.5 (130PS) Turbo D	42.2 (6.7)	44.1 (6.4)	176	167
L1 Elite Panel Van				
2300 1.5 (100PS) Turbo D	47.1 (6.0)	52.3 (5.4)	158	140
L2 Dynamic Panel Van				
2300 1.5 (100PS) Turbo D	47.1 (6.0)	52.3 (5.4)	158	140
2300 1.5 (130PS) Turbo D	42.2 (6.7)	44.1 (6.4)	176	167
2300 1.5 (130PS) Turbo D Automatic	45.6 (6.2)	48.7 (5.8)	162	151
L2 Dynamic Panel Van				
2300 1.5 (130PS) Turbo D 4x4	42.2 (6.7)	44.1 (6.4)	176	167
L2 Sportive Panel Van				
2300 1.5 (100PS) Turbo D	47.1 (6.0)	52.3 (5.4)	158	140
L2 Elite Panel Van Euro				
2300 1.5 (100PS) Turbo D	47.1 (6.0)	52.3 (5.4)	158	140
L2 Dynamic Crew Van				
2300 1.5 (100PS) Turbo D	47.1 (6.0)	52.3 (5.4)	158	140

<sup>#</sup>Figures shown are for comparison purposes and should only be compared to the fuel consumption and CO<sub>2</sub> values of other vehicles tested to the same technical standard. The fuel consumption achieved, and CO<sub>2</sub> produced, in real world conditions will depend upon a number of factors including, but not limited to: the accessories fitted (pre and post registration); variations in weather; driving styles and vehicles Test Procedure) is used to measure fuel consumption and CO<sub>2</sub> figures. The CO<sub>2</sub> figures display a range to reflect the highest value for the highest emitting version with all available options added, through to a minimum value to represent the lowest emitting version in standard specification.

### Safety

**Standard Features** - The following features are standard across the entire Combo range.



**Airbags** 

- Driver's airbag
- Front passenger's airbag (Automatic and Elite models only)
- Driver and front passenger's side-impact airbags (Elite models)

#### **Braking**

- Anti-lock braking system (ABS)
- Electronic stability programme
- Electronic brakeforce distribution –
   Automatically apportions the optimum braking force to each wheel
- Emergency brake assist
- Hill start assist Briefly maintains rear brake pressure to stop the vehicle rolling back on an incline

#### **Bulkhead**

 Full-height steel bulkhead – Sportive models include load-through facility

### **Driver/passenger safety**

- Energy-absorbing steering column
- Side-impact protection beams
- Reinforced passenger safety cell
- Deformation zones front and rear
- Height-adjustable front seatbelts

### **Stability**

Electronic Stability Programme (ESP) –
ESP monitors many different inputs to
determine when the car starts to lose
traction, it can then immediately respond
by varying the brake pressure between
up to three wheels and adjust the engine
output to help correct the loss of traction
and improve stability

#### **Additional ESP features**

- Traction control
- Corner stability control
- Engine drag torque control Improves directional stability by preventing the driven wheels from locking on slippery surfaces under the influence of engine braking

### **Additionally Crew Van models feature**

- Rear lap and diagonal seatbelts
- Two-position moveable ladder frame bulkhead
- Front passenger's airbag
- Driver and front passenger's side-impact airbags

Full-height steel bulkhead.

# Safety

**Model Specific Features/Options** 

lectri	m		a	
CCUI		v	ч	CI

				_				
	Option code*	Dynamic	Sportive	Dynamic Crew Van	Dynamic	Sportive	Elite	Dynamic Crew Van
Safety								
Front passenger's airbag	AK5	£120	£120		£120	£120		
Driver and front passenger's side-impact airbags	AJ7	£490	£490		£490	£490	•	•
Driver and front passenger's side-impact and curtain airbags	AKB	£490	£490		£490	£490		
Deactivation switch for front passenger's front and side-impact airbags (when specified)**		•	•		•	•		•
Tyre pressure monitoring system – Not available on 4x4 models	nìo	£185	£185	£185	£185	£185	£185	£185
Overload indicator - Not available on 4x4 models	J89	£260	£260		£260	£260		
Full-height steel bulkhead with window	AX9	£175			£175		£175	
Two-position moveable ladder frame bulkhead								•
Safety Pack – Standard on Automatic Diesel models. Leather-covered steering wheel/ Front camera system/Lane departure warning with lane keep assist/Speed sign recognition/Driver drowisness system/Forward collision alert/Automatic emergency braking with pedestrian detection. Requires cruise control or adaptive cruise control. Not available on 4x4 models	B26	£805	£805	£805	£805	£805		£805

### **Driver Assistance**

**Standard Features** - The following features are standard across the entire Combo range.

Specific features by model are outlined in the separate tabular information.

### **Parking sensors**

• Rear parking distance sensors

### **Cruise control with speed limiter**

With steering wheel mounted controls. Enables you to maintain a constant speed, making it ideal for economical motorway driving.

**Model Specific Features/Options** 

### **Driver drowsiness system**

The system monitors driving time and driving behaviour to help prevent accidents caused by tiredness. (Automatic Dynamic models only)

#### **Wipers**

- Two-speed windscreen wipers with variable intermittent wipe
- Rain-sensitive windscreen wipers (Automatic Dynamic models only)

UV6

### Speed sign recognition (Automatic Dynamic models only)

Detects and then displays speed limits, reducing uncertainty and the risk of speeding.

- Recognises different speed signs, including temporary speed restrictions
- Displays reminder in the instrument cluster

£300

 Works in conjunction with the cruise control/speed limiter to help the driver adapt to the recognised speed limit

£300

#### **Electric model** Dynamic **Dynamic** Dynamic Dynamic Sportive **Sportive Elite Crew Van Crew Van Driver Assistance** Floor-mounted handbrake lever - Standard on Dynamic manual models only **Electronic parking brake - Dynamic automatic models only** Adaptive Cruise Control - 1.5 (130PS) diesel manual models. **K38** £250 £250 Only available in conjunction with Safety Pack UD5 Front and rear parking distance sensors £400 £400 £400 £400 Surround rear vision - Only available in conjunction with front fog lights and £500 UL3 £500 £500 £500 front/rear parking distance sensors Rear-view camera - Only available with front fog lights and rear, UVC £250 £250 £250 £250 or front/rear parking distance sensors. Not available on Crew Van

£300

**Head-up display** 

### **Driver Assistance**

Model Specific Features/Options			Electric mode	I				
	Option code*	Dynamic	Sportive	Dynamic Crew Van	Dynamic	Sportive	Elite	Dynamic Crew Van
Driver Assistance Packs								
Sight and Light Pack – High beam assist/Rain-sensitive windscreen wipers/ 3.5-inch colour information display/Driver drowsiness system/Automatic anti-dazzle rear-view mirror	cwx		£225			£225		
Construction Pack with IntelliGrip (PS4) – Underride protection/215/65 R16 tyres/ Increased chassis height (+30mm)/IntelliGrip – Not available on 4x4 models	HMG (includes PS4)	£930		£930	£930			£930

### **Driver Information and Security**

**Standard Features** - The following features are standard across the entire Combo range.

Specific features by model are outlined in the separate tabular information.

### **Driver Information**

#### Instrumentation

- Speedometer and rev counter
- Fuel gauge with low fuel level warning light
- Water temperature gauge with warning light
- Shift-up indication light (manual models only) Indicates when to change gear for optimum fuel economy

### Driver information display (centrally located in instrument cluster)

- 3.5-inch colour display (Standard on automatic Dynamic models only)
- Trip computer data
- Total mileage
- Service-due indicator

### Multi-function trip computer (displayed on driver information display)

- Trip mileage
- Vehicle range based on remaining fuel
- Average speed
- Average fuel economy
- Instantaneous fuel economy

### Central facia display (format dependent on infotainment unit)

- Audio information
- Digital clock with automatic RDS time adjustment
- Outside air temperature with ice warning function
- Additional features dependent on infotainment unit (see infotainment for details)

### **Security**

- Electronically protected audio equipment
- Engine deadlock immobiliser
- Visible Vehicle Identification Number (VIN)
- Locking wheel bolts for alloy wheels

### Remote control central locking

- Operates on doors and fuel filler/EV charging flap
- Deadlocking
- Central locking activation switch on driver's door
- Two folding keys

Model Specific Features			Electric model					
	Option code	Dynamic	Sportive	Dynamic Crew Van	Dynamic	Sportive	Elite	Dynamic Crew Van
Security	•							
Keyless entry and start - Standard on automatic models only					•			
Remote control ultrasonic security alarm system		•	•	•	•	•	•	•

### Convenience

**Standard Features** - The following features are standard across the entire Combo range.

Specific features by model are outlined in the separate tabular information.

### **Interior Convenience**

- 12v accessory socket
- Driver's and front passenger's sun visors. Vanity mirror on rear of driver's sunvisor
- Dipping rear-view mirror
- Reach and rake-adjustable steering
- USB connection
- Steering wheel mounted audio controls

### **Interior Storage**

- Two facia-mounted drinks holders
- Two drinks holders in centre console
- Large open storage pocket behind infotainment screen
- Small open storage compartment behind gear lever
- Two large and two small open door pockets
- Open storage compartment below glovebox
- Full-width overhead storage shelf with ambient lighting

### **Heating and Ventilation**

- Air conditioning Cab heating with six-speed fan
- Illuminated controls Four adjustable facia vents
- Windscreen demist vents Side window demist vents

### **Exterior Convenience**

### **Door mirrors**

• Twin electrically adjustable/heated door mirrors

#### Windows

- Solar heat-absorbing windscreen
- Electrically operated windows with safety autoreverse and one-touch up/down facility
- Glazed tailgate with heated window and wash/wipe facility
- Tinted windows

### **Model Specific Features/Options**

**Electric model** Dynamic Dynamic Dynamic **Sportive** Dynamic Sportive **Elite Crew Van Crew Van Interior Convenience** KI5 230-volt electrical accessory socket £100 £100 £100 **Heating and Ventilation** Dual zone electronic climate control - Only available when the CJ2 £200 £200 £200 Sight and Light Pack is specified **Exterior Convenience JNK** Tow bar pre-installation kit - Not available on 4x4 models tba tba tba tba **Roof rails** E2R £125 £125 £125 11kW three-phase on-board charger with mode-3 7kW cable (added at POE) £300 £300 £300 **K29** 

\*Optional at extra cost excluding VAT.

### **Exterior Style and Lighting**

**Standard Features** - The following features are standard across the entire Combo range.

Specific features by model are outlined in the separate tabular information.

### **Exterior Styling**

- Nearside sliding side-access door
- Twin solid rear doors
- Side-protection mouldings

### **Exterior Lighting**

- Daytime running lights
- Automatic lighting control
- Lights-on audible warning When driver's door is opened an audible warning sounds to alert the lights have been left on
- Manual headlight beam levelling. Use to adapt headlight range to the vehicle load to prevent dazzling
- Rear fog light
- Reversing light
- Hazard warning lights

Model Specific Features/Option			Electric model					
	Option code*	Dynamic	Sportive	Dynamic Crew Van	Dynamic	Sportive	Elite	Dynamic Crew Van
Exterior Style	•							
Body-colour front and rear bumpers			•			•	•	
Body-colour door handles							•	
Body-colour sliding side-access door rail cover							•	
Moulded black door mirrors		•			•			•
Body-colour door mirrors			•			•		
Onyx black door mirrors							•	
Exterior Lighting								
Front fog lights	T3U	£125	•		£125	•	•	
LED daytime running lights							•	

### **Load Area**

**Standard Features** – The following features are standard across the entire Combo range.

Specific features by model are outlined in the separate tabular information.

### Load access

### **Load restraint**

Side access - Unglazed

• Nearside sliding side-access door – L1 models

Rear access - Unglazed

• Twin solid rear doors


Six fixed floor-mounted load restraint lashing eyes

### **Model Specific Features/Options**

		-		
	cti		m	
ı	cti	I		ıc

	Option code*	Dynamic	Sportive	Dynamic Crew Van	Dynamic	Sportive	Elite	Dynamic Crew Van
Load Area								
Plywood load floor covering	CRJ	£180	£180		£180	£180	£180	
Vinyl load floor covering	CRK	£60	£60	•	£60	£60	£60	•
LED illuminated load area	8G8	£200	£200		£200	£200	£200	
Nearside and offside sliding side-access doors - Standard on L2	CVM	£220	£220	•	£220	£220	£220	•
Fixed window in nearside sliding side-access door. Fixed window in opposite panel – L1 models. Fixed window in offside sliding side-access door – L2 models	BSB	£320	£320		£320	£320	£320	
Offside sliding side-access door. Fixed window in nearside sliding side-access door. Fixed window in offside sliding side-access door – L1 models	BSA	£540	£540		£540	£540	£540	
Twin glazed rear doors - Only available with glazed bulkhead options	J1X	£160	£160	£160	£160	£160	£160	£160

# Load Area – FlexCargo



Model Specific Features/Options	Electric model							
	Option code*	Dynamic	Sportive	Dynamic Crew Van	Dynamic	Sportive	Elite	Dynamic Crew Van
FlexCargo Pack – Dual front passenger's fixed bench seat/Fold-flat centre seat backrest with table/Two-way foldable outer seat/Load-through bulkhead/ Electronic parking brake/Seatbelt unfastened' audible warning and warning light. Not available on Diesel Automatic models	AYW	£612			£612	•	£612	
FlexCargo Glazed Pack – Dual front passenger's fixed bench seat/Fold-flat centre seat backrest with table/Two-way foldable outer seat/Load-through glazed bulkhead/ Electronic parking brake/Seatbelt unfastened' audible warning and warning light. Not available on Diesel Automatic models. Available only when glazed rear door option is specified	AYV	£690	£80		£690	£80	£690	

### Infotainment

### **Standard Features**

Radio with 5-inch mono touchscreen

**Standard on Combo-e Dynamic** 

**Standard on Dynamic** 

#### **Onboard features:**

- AM/FM stereo radio DAB Digital radio
- RDS with Traffic Programme Four speakers

#### **Media connections:**

- USB connection
- Bluetooth® A2DP audio streaming (Advanced Audio Distribution Profile)

### Mobile phone portal:

- Bluetooth® connectivity
- Vehicle microphone
- Handsfree calls via steering wheel controls

#### **Additional features:**

- Steering wheel mounted audio controls
- Flexible roof-mounted aerial

### Vauxhall Connect\*

#### e-Call and b-Call:

Help when you need it, 24/7, 365 days a year, that's what you get with new Vauxhall Connect. In an emergency or breakdown, you'll be put in touch with a trained advisor, with just the touch of a button.

### **Live Navigation Plus and more:**

You can also access live navigation services, receive regular vehicle diagnostic info plus there's a host of remote convenience features available through the MyVauxhall app.

### Multimedia with 8-inch touchscreen (IO5)

Standard on Combo-e Sportive. Optional at extra cost on Combo-e Dynamic at £400 excluding VAT

Standard on Sportive and optional at extra cost on Dynamic at £400 excluding VAT

### Features as Radio, with the addition of:

- 8-inch colour touchscreen
- Phone book access

### **Smartphone interface:**

- Apple CarPlay
   Android Auto™
- Smartphone projection

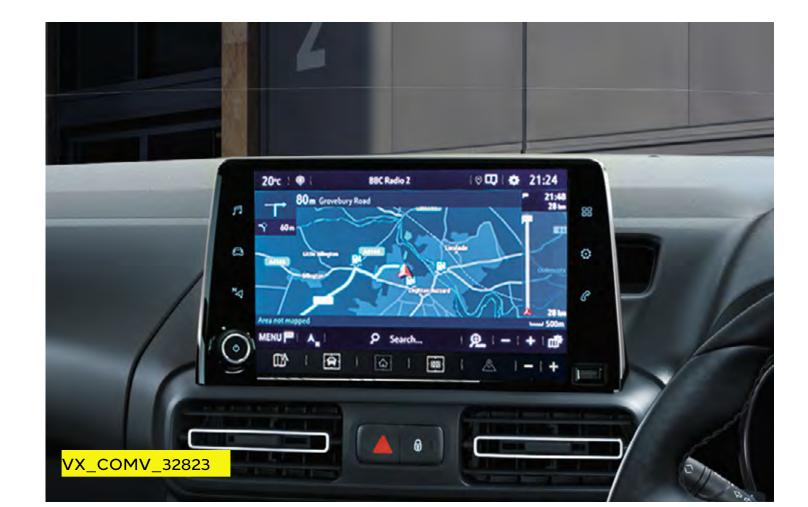
### Multimedia Navi Pro with 8-inch touchscreen (IO6)

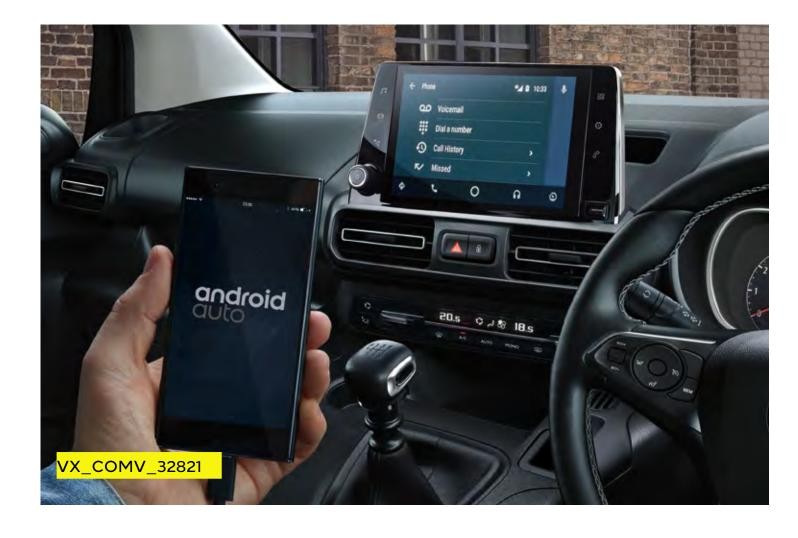
Optional at extra cost on Combo-e Dynamic at £550 excluding VAT and Sportive at £150 excluding VAT

Standard on Elite and optional at extra cost on Dynamic at £550 excluding VAT and Sportive at £150 excluding VAT

#### Features as Multimedia, with the addition of:

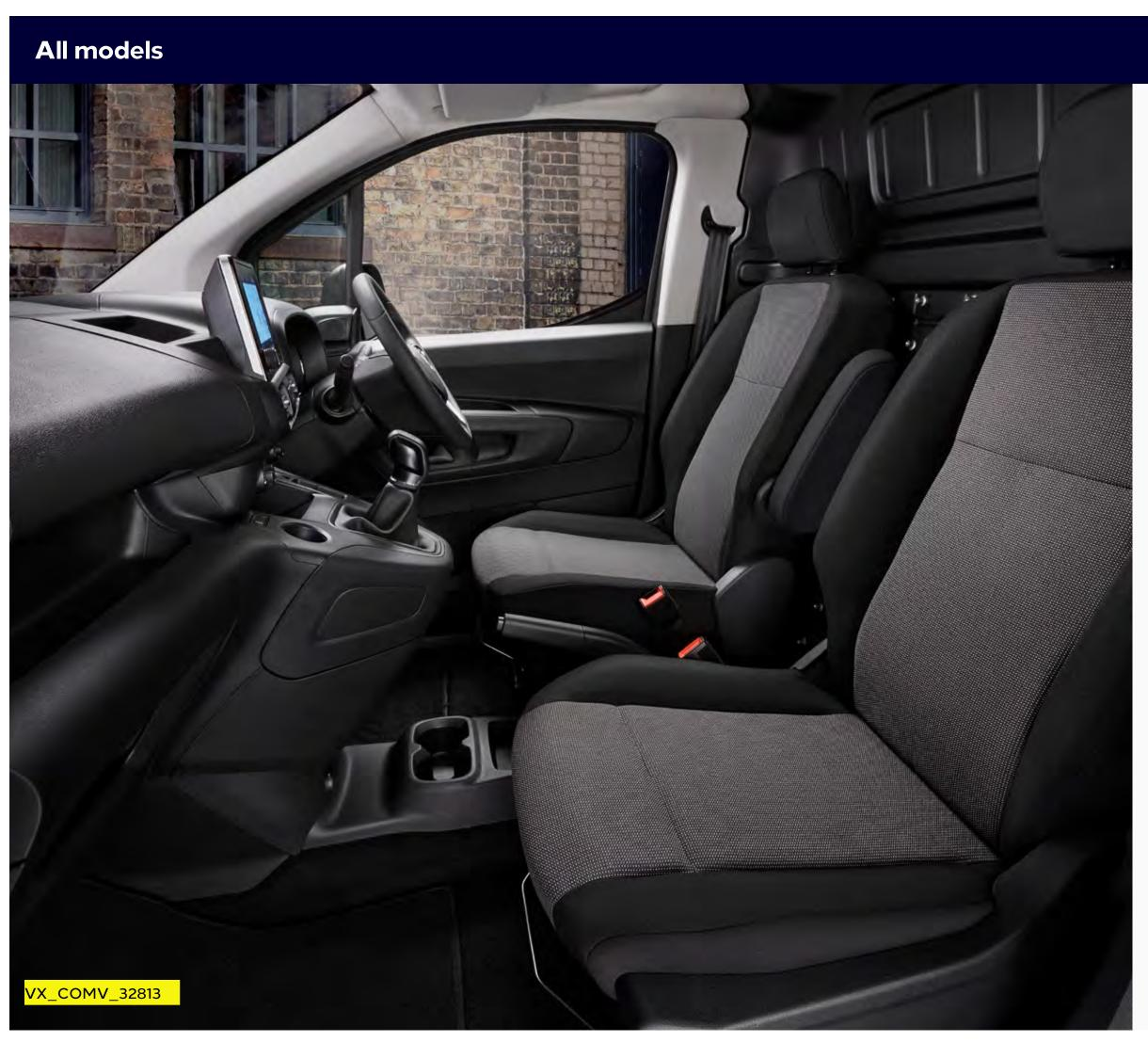
- Satellite navigation system
- **Peace of mind:** emergency call, breakdown call and regular vehicle status and information
- Convenience: remote functions (e.g. lock/unlock the door).
- Our additional services for electric vehicles: trip planning, remote settings or public charging solutions – we keep you going!
- **Smart driving:** enjoy a relaxed ride thanks to live navigation and trip management
- **Traffic alerts:** Live Navigation Plus introduces speed camera, traffic light camera and accident hotspot alerts





Please note that compatibility and certain functions may be different depending on the type of device and operating system you're using with the Multimedia systems. Apple CarPlay is a trademark of Apple Inc. Apple and iPhone are trademarks of Apple Inc., registered in the U.S. and other countries. Android is a trademark of Google Inc, also registered in the U.S. and other countries. \*Services may require a subscription/fee and are subject to mobile network coverage and availability. Live navigation services are included for 3 years and thereafter are subject to an additional subscription fee. Only available on models with satellite navigation.

### **Seating and Comfort**



### **Steering wheel:**

- Three-spoke flat-bottomed design
- Satin chrome-effect bezel

#### **Seat trim:**

- Mistral/Lama grey fabric seat trim inserts
- Mistral grey fabric side bolsters

### Front seating:

- Driver's seat (six-way adjustable):
  - Height Reach Backrest
  - Manual lumbar adjustment
  - Armrest Head restraint
- Passenger's seat:
- Single fixed Head restraint

### **Additional Sportive features:**

- Passenger's bench seat:
  - Dual front passengers' fixed bench seat
  - Fold-flat centre seat backrest with table
  - Two-way foldable outer seat
  - Head restraints

#### **Additional Elite features:**

- Four-way adjustable passenger's seat with underseat storage
- Leather-covered steering wheel

### **Additional Crew Van features:**

- Four-way adjustable passenger's seat with underseat storage
- Three-seat second-row split-folding bench
- Vinyl load floor covering

### **Exterior Colours**

Jade White (G2O)\*
Solid paint



VX\_COMV\_28902

Moonstone Grey (G4O)\*\*
Two-coat metallic paint £475



VX\_COMV\_28900

Quartz Silver (G4I)\*\*
Two-coat metallic paint £475



VX\_COMV\_28906

Pearl Black (G70)\*\*
Two-coat metallic paint £475



VX\_COMV\_28905

# Wheels and Tyres

			Electric model					
	Option code	Dynamic	Sportive	Dynamic Crew Van	Dynamic	Sportive	Elite	Dynamic Crew Van
15-inch steel wheels with centre caps (2000 models) • 185/65 R 15 tyres • Emergency tyre inflation kit (in lieu of spare wheel)  VX_COM_28907								
16-inch steel wheels with centre caps (2300 models) • 205/60 R 16 tyres • Emergency tyre inflation kit (in lieu of spare wheel)  VX_COM_28907				•	•			
16-inch steel wheels with full-diameter wheel trims (2300 models) • 205/60 R 16 tyres • Emergency tyre inflation kit (in lieu of spare wheel)  VX_COM_28612_RRY								
16-inch alloy wheels • 205/60 R 16 tyres • Emergency tyre inflation kit (in lieu of spare wheel)  VX_COM_28555_RRZ								

# Wheels and Tyres

			Electric model	I				
	Option code	Dynamic	Sportive	Dynamic Crew Van	Dynamic	Sportive	Elite	Dynamic Crew Van
16-inch steel wheels with centre caps (4x4 models) • 215/65 R 16 worksite tyres • Emergency tyre inflation kit (in lieu of spare wheel)  VX_COM_28907								
<ul><li>15-inch steel spare wheel</li><li>185/65 R 15 tyres</li><li>In lieu of emergency tyre inflation kit (2000 models)</li></ul>	RU3				No-cost			
<ul> <li>16-inch steel spare wheel</li> <li>205/60 R 16 tyres</li> <li>In lieu of emergency tyre inflation kit (2300/Sportive/Elite models)</li> <li>Not available on 4x4 models</li> </ul>	RU9	No-cost	No-cost	No-cost	No-cost	No-cost	No-cost	No-cost

# Diesel Engines

	1.5 (100PS) Turbo D BlueInjection	1.5 (100PS) Turbo D BlueInjection*	1.5 (130PS) Turbo D BlueInjection
Capacity	1499cc	1499cc	1499cc
Maximum power	100PS (75kW) @ 3500rpm	100PS (75kW) @ 3500rpm	130PS (96kW) @ 3750rpm
Maximum torque	250Nm (184lb.ft.) @ 1750rpm	250Nm (184lb.ft.) @ 1750rpm	300Nm (221lb.ft.) @ 1750rpm
Configuration	4 cylinders, 4 valves per cylinder, double overhead camshafts	4 cylinders, 4 valves per cylinder, double overhead camshafts	4 cylinders, 4 valves per cylinder, double overhead camshafts
Fuel/induction system	Variable-nozzle turbocharger with electric switching. Common rail direct injection	Variable-nozzle turbocharger with electric switching. Common rail direct injection	Variable-nozzle turbocharger with electric switching. Common rail direct injection
Emission compliance	Euro 6D TEMP (6.2)	Euro 6D (6.3)	Euro 6D (6.3)
Service interval	25,000 miles or 2 years (whichever occurs sooner)	25,000 miles or 2 years (whichever occurs sooner)	25,000 miles or 2 years (whichever occurs sooner)

### Combo-e Specifications\*

### Single-speed electronic drive selector

As the motor is an all-electric single-speed drive unit, there is no need for multiple gears. Instead, the shifter lets the driver select from the following:

- Park
- Reverse
- Neutral
- Drive
- Braking (for increased regenerative braking)

### **Drive Mode Selector**

The driver can determine the driving style through selecting one of the following modes:

- **Power:** with high power reserves for the highest top speed and torque. Recommended at full capacity.
- **Normal:** for a balanced drive that offers a compromise between performance and energy efficiency. WLTP range is validated in this mode.
- **ECO:** for maximum range and energy efficiency. The ECO mode deactivates all unnecessary energy-consuming features and reduces the top speed, torque and overall performance.


### **Braking**

### **Energy recuperation**

The regenerative braking system works when the vehicle is in motion, energy created by the resistance of the brakes against the drivetrain is converted into DC voltage to partially recharge the battery. The driver can also engage braking mode through the drive selector to increase the level of energy recuperation.

### Single foot driving experience

The system not only utilises the energy when the brakes are being used, but also engages when the vehicle is coasting, recovering more energy and enabling single foot driving as the brakes automatically engage when the throttle pedal is released.



Drivetrain	Combo-e	
CO₂ emissions	0g/km	
Maximum power kW/PS	100/136	
Maximum torque Nm/lb. ft.	260/192	
Acceleration 0-62mph (sec)	11.7	
Maximum speed mph	81	
Transmission	Automatic electric drive with fixed gear ratio	
Service interval	Every 25,000 miles or 2 years (whichever comes sooner). Initial inspection at 12,500 miles or 1 year (whichever comes sooner)	

The Combo-e is a battery electric vehicle requiring mains electricity for charging. Range data given has been determined according to WLTP test procedure methodology. The figures shown are intended for comparability purposes only and should only be compared to other cars tested to the same technical standard. The range you achieve under real world driving conditions will depend upon a number of factors, including but not limited to: the accessories fitted (pre and post registration); charging frequency; personal driving style; vehicle load and route characteristics; variations in weather; heating/air conditioning; pre-conditioning; pre-conditioning and battery condition. For more information, contact your local Vauxhall Retailer.

Combo Model Year 2022A

## Combo-e Specifications\*

### Charging

Combo-e comes fitted with an 7.4kW on-board charger and mode 3 cable. An 11kW on-board charger is available as an extra cost option.

The charging flap's Padlock LED lights up when the cable is correctly plugged in and locked and then acts as a user interface to show the charging status via coloured LED lights:

- White: welcome light that helps to light up the area, especially useful in dark conditions
- Flashing green: charging in progress
- Solid green: charging complete
- Solid blue: delayed charging toggled; changes to flashing green when charging commences
- Solid red: malfunction

The driver may also choose from two settings:

- Immediate charging (the standard setting): Starts charging as soon as the vehicle is docked for charging
- **Delayed charging:** This is especially useful for when cheaper electric rates are desired, e.g. charging at night. Simply enter a charging start time.

Please note, EV range assumes that vehicle has been pre-conditioned prior to journey. This function can be accessed either via MyVauxhall App (standard with all Combo-e models or with optional Navi Pro).

Charging				
Supply		AC Current		DC Current
	Domestic 13amp	Wallbox 32amp Single-phase	Wallbox 16amp Three-phase	Rapid charge** 0-80%
	1.8kWh	7.4kWh	11.kWh <sup>†</sup>	100kWh
50kWh battery	31h	7h 30m	5h	30m

Battery	7.4kW on-board charger
Battery energy kWh	50
EV range (WLTP combined)	171 miles
Battery consumption (Combined low/high)	17.5-19.4kWh/100km
Battery warranty	8 years/100,000 miles/70% capacity



The Combo-e is a battery electric vehicle requiring mains electricity for charging. Range data given has been determined according to WLTP test procedure methodology. The figures shown are intended for comparability purposes only and should only be compared to other cars tested to the same technical standard. The range you achieve under real world driving conditions will depend upon a number of factors, including but not limited to: the accessories fitted (pre and post registration); charging frequency; personal driving style; vehicle load and route characteristics; variations in weather; heating/air conditioning; pre-conditioning and battery condition. For more information, contact your local Vauxhall Retailer.

\*Provisional data. \*\*You can obtain 15-80% of the vehicle charge in 30 minutes from a 100kW rapid charging station. You can obtain 15-80% of the vehicle charge in 45 minutes from a 50kW rapid charging station. Rapid charging stations are widely available across the UK at various locations and their power rating varies, typically from 50kW and sometimes up to 350kW. The charging time may vary according to the type and power of the charging point and the battery temperature. †With optional 11kWh on-board charger.

### Specifications

### **Transmission**

- Front-wheel drive
- Five-speed manual gearbox 1.5 (100PS) Turbo D models
  Euro 6D TEMP (6.2)
- Six-speed manual gearbox 1.5 (100PS) Turbo D models
  Euro 6D (6.3)
- Six-speed manual gearbox 1.5 (130PS)
   Turbo D models
- Eight-speed Automatic transmission
   available on 1.5 (130PS) Turbo D models

Replacing the traditional lever, the Automatic transmission selection-mode dial/drive wheel is an innovative solution that is both elegant and intuitive. By simply twisting the dial, the following modes can be selected:

- Park, for when the vehicle is stationary and the wheels are locked
- Drive, for Automatic forward motion
- Neutral, for when the vehicle is stationary, wheels are free
- Reverse, for Automatic backward motion

For an extra experience of dynamism, the shift paddles for Automatic transmissions are located behind the steering wheel, offering drivers an extra level of control that is highly ergonomic and intuitive. The shift paddles function in the following way:

- To go up a gear, the driver must pull the right lever towards themselves
- To go down a gear, the driver must pull the left lever towards themselves\*

### **Steering**

- Speed-sensitive electric power-assisted system
- Turning circle (kerb-to-kerb) –
   11.0m (36 ft) L1 models, 11.8m (38.7 ft) L2 models

### **Suspension**

Front: Independent. MacPherson struts with gas-pressure dampers and linear-rate coil springs. Anti-roll bar

Rear: Torsion beam with gas-pressure dampers and constant-rate coil springs (variable-rate on 2300 models)

### **Fuel tank capacity**

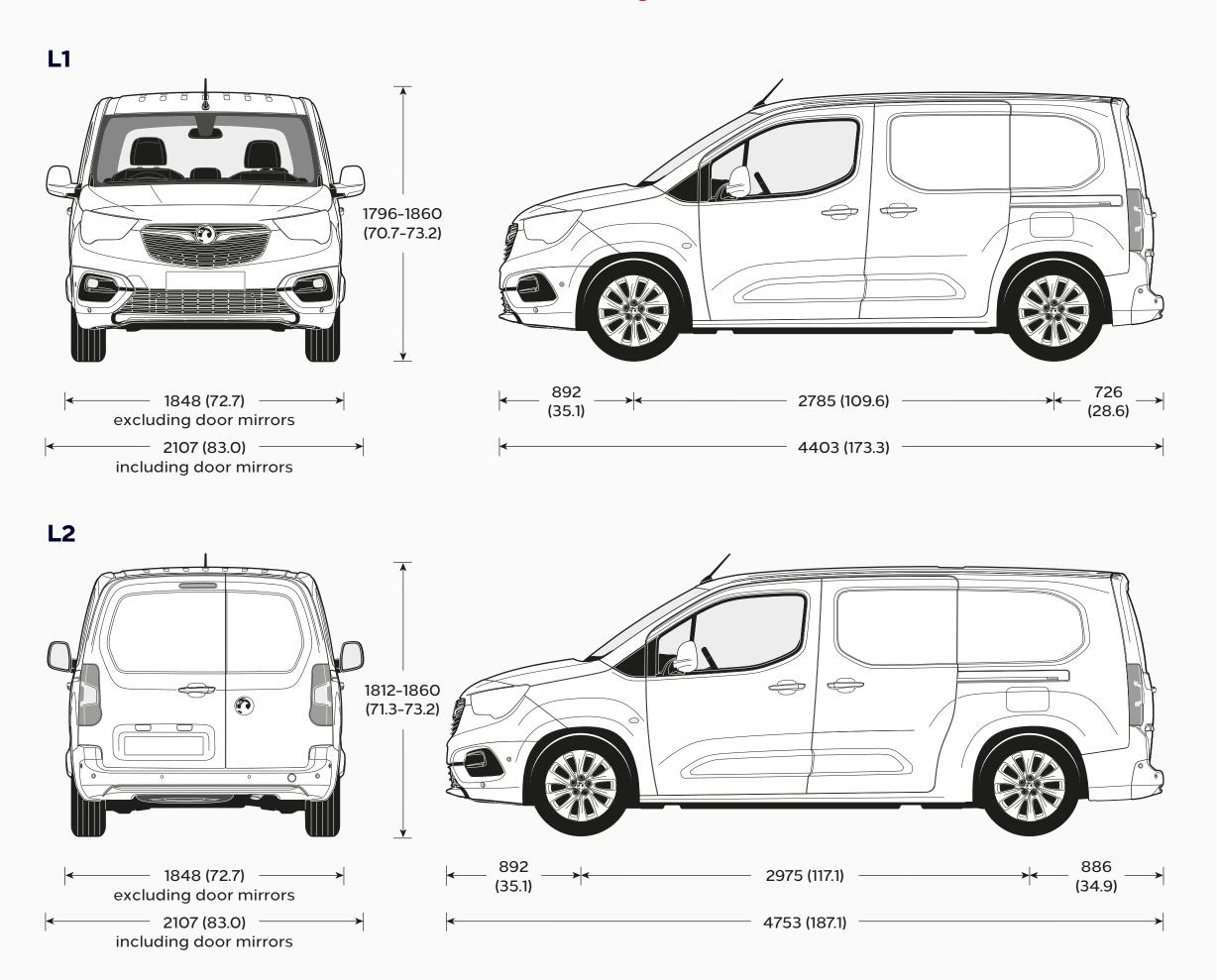
• 50 litres (10.9 gallons)

### AdBlue® tank capacity

• 17 litres (3.7 gallons)

# Dimensions and Capacities All measurements in mm (inches) unless stated otherwise. Heights shown unladen.

Leadenace Dimensions	Pane	Panel Van			
Loadspace Dimensions	L1	L2	L2		
Load length	1527 (60.1) – 1817 (71.5)	1877 (73.9) – 2167 (85.3)	1051 (41.4) – 2110 (83.1)		
Load length - With 'load through'	3090 (121.7)	3440 (135.4)	3050 (120.1)		
Maximum load height	1236 (48.7)	1243 (48.9)	1243 (48.9)		
Load width - With nearside side-access door	1630 (64.2)	_	_		
Load width – With nearside and offside side-access doors	1527 (60.1)	1527 (60.1)	1527 (60.1)		
Maximum width between wheel arches	1229 (48.4)	1229 (48.4)	1229 (48.4)		
Loading height	548 (21.6) – 610 (24.0)	548 (21.6) – 610 (24.0)	620 (24.4)		
Maximum rear door aperture width	1241 (48.9)	1241 (48.9)	1241 (48.9)		
Maximum rear door aperture height	1196 (47.1)	1196 (47.1)	1196 (47.1)		
Maximum side-access aperture width	675 (26.6)	675 (26.6)	759 (29.9)		
Maximum side-access aperture height	1072 (42.2)	1072 (42.2)	1072 (42.2)		
Loadspace Volumes cu.m (cu.ft.)					
Panel Van	3.3 (116.5)	3.9 (137.7)	_		
Panel Van - With 'load through'	3.8 (134.2)	4.4 (155.4)	_		
Crew Van - With seats folded	-	_	4.0 (141.2)		
Crew Van - With seats up (to top of seats)	-	_	1.8 (63.6)		
Crew Van – With seats up (to roof)	-	_	3.5 (123.6)		



Combo Model Year 2022A

### Accessories

Safety	Total (exc. VAT)
Safety kit (first aid kit, hi-vis vest and warning triangle) Warning triangle First aid kit Hi-vis safety vest – Adult Emergency seat belt cutter and hamr Philips ADR620 dash cam	£13 £7 £12 £3 mer £15 £90
Practical	
Spare bulb kit Stretch tow rope – 3 tonne Smokers pack	£56 £28 £32
Protection	
Carpet mats (set of 2 – front) Rubber mats (set of 2 – front) Front parking sensors Rear parking sensors Rear window grilles Splash guards (rear) Wooden floor protection – Except sliding Door – L1 Wooden floor protection – L2 Wooden side panels – Except sliding door – L1 Wooden side panels – For sliding door – L1	£44 £41 £383 £365 £143 £55 £218 £212 £385
Wooden side panels  - For sliding door - L2  Plastic floor protection	£416
Plastic floor protection  – Except sliding door – L1  Plastic floor protection – L2  Plastic side panels	£238 £300
– Except sliding door – L1 Plastic side panels – For sliding door –	£578 - L2 £679

	_
Transport solutions	Total (exc. VAT)
Roof base carrier¹ (set of 2 bars) for ve	ehicles
without roof rails	£146
Roof base carrier (set of 2 bars) for ve	
with roof rails <sup>1</sup>	£173
Additional roof base carrier (1 bar)	08£
Aluminium roof rack (without roof rail	•
– L1 – L2	£668 £720
Steel roof rack (without roof rails)	2120
- L1	£545
- L2	£623
Roof Carriers	
Thule ladder tilt 311	£498
Thule ladder holder 330	£116
Thule ladder roller 335	£75
Thule front load stop system (side pro	ofiles) £168
Thule front load stop system 321 (fron	
Thule ratchet tie down strap	£25
Thule fold down load stop 315	£50
Thule square bar adapter	£37
Roof carriers (requires base carrier)	CGE
Bike roof carrier – Thule FreeRide 532	£65 £109
Bike roof carrier – Thule Expert 298 Surfboard roof carrier – Thule 833	£109
Ski roof carrier (up to 4 pairs) – Thule 7	
Ski roof carrier (up to 4 pairs) - Thule 7	
That is	22.0

Transport solutions	Total (exc. VAT)
Hard shell roof boxes (requires ba	ase carrier)
Thule Ocean 80	£205
Thule Ocean 200	£312
Thule Touring 200	£357
Thule Touring 700	£410
Thule Motion 800	from £441

### **Glossary of Terms**

#### **Plated weight**

The maximum weight to which a vehicle or an axle may be loaded, determined either by the design of the components or by legislation. All commercial vehicles must carry a manufacturer's 'plate' showing the vehicle and axle gross 'plated weights'. It is an offence to drive a vehicle in a condition where any of these weights are exceeded.

#### **Minimum Mass**

Minimum Mass ('Mass in running order' on Certificate of Conformity and 'Mass in Service' on V5C form) is defined according to European Type Approval and include all fluids, tools and 90% fuel load. It is minimum mass for this variant and does not consider local specification/trim or deletable options (specific to Movano). Weights are also subject to manufacturing tolerances (EU Legislation allows 5% tolerance).

### **Gross Vehicle Weight (GVW)**

The total permissible weight of a vehicle including payload and passengers, as shown on the manufacturer's plate.

#### **Gross Combination Weight (GCW)**

The maximum permissible weight of a vehicle, including payload and passengers, combined with the total weight of any trailer it is towing. The maximum GCW weight limit is quoted on the vehicle plate and must not be exceeded.

#### **Payload**

The total permissible weight that can be carried without exceeding the vehicle's plated weight. Payload do not include driver but do take into consideration specification/trim level:

Weights are also subject to manufacturing tolerances (EU Legislation allows 5% tolerance). Payload does not consider any additional options that a customer may order.

#### **Roof loads**

 Combo roof load should not exceed 100kg including the weight of the roof rack/carrier

#### Maximum towing weight

The maximum weight of any trailer and its load which may be towed within the limit of the vehicle's plated Gross Combination Weight (GCW). It is based on the ability of the vehicle – at full GCW – to restart on a 12% gradient, which is approximately 1 in 8.3, at sea level. At altitudes above 1500 metres, the engine output may drop with a corresponding reduction in towing capability. It is the operator's responsibility to ensure that the trailer noseweight does not cause the rear axle plated weight of the towing vehicle to be exceeded.

Always fit Vauxhall towing attachments and accessories available from your Vauxhall Commercial Vehicle Retailer. They are designed specifically for Vauxhall models and carry a 12-month warranty.

#### **Conversions**

A new conversion portal has been introduced. This significantly improves the transparency and response of all communication with body-builders, and converters: **converters-and-groupe-psa.com** 

This website contains complete technical guidelines necessary to convert Vauxhall commercial vehicles – Combo (K9), Vivaro (K0) and Movano (X62). All vital and fundamental information is now located in one place:

- Conversion Guidelines
- Technical Data
- 3D CAD (coming)
- WLTP guidance
- Body shell ordering

Additionally there is a new Q&A service for technical questions, and the new conversion approval process will also be managed through this portal.

Any converter of Vauxhall product should create an account on this portal including those using IVA as approval process. In fact WLTP will make this necessary. Commercial Vehicle Categories
Differences between M1/N1 and M2/
N2 (Vehicles with GVW above 3500kg)

Category M: Passenger carriers

Category M1: Vehicles designed and constructed for the carriage of passengers and comprising no more than eight seats in addition to the driver's seat.

Category M2: Vehicles designed and constructed for the carriage of passengers, comprising more than eight seats in addition to the driver's seat, and having a maximum mass not exceeding 5 tonnes.

Category N: Goods vehicles

Category N1: Vehicles designed and constructed for the carriage of goods and having a maximum mass not exceeding 3.5 tonnes.

Category N2: Vehicles designed and constructed for the carriage of goods and having a maximum mass exceeding 3.5 tonnes but not exceeding 12 tonnes.

Specific differences, all M2/N2 require the following:

**Speed limiter:** All M2/N2 vehicles are legally required to be speed limited. M2 to 62mph and N2 to 56mph.

### **Glossary of Terms**

Driver licence: Commercial vehicles with GVW greater than 3.5 tonnes have different license requirements. For any new drivers C1 category is necessary. Under some circumstances (social purposes for a non-commercial body) it is possible to drive a minibus without a D1 entitlement (Minibus) however eligibility for this exemption should be confirmed with DVSA.

**Driver CPC:** Driver Certificate of Professional Competence mandates 35 hours of periodic training every 5 years to maintain licence (from September 2014).

Tachograph: It is a legal requirement to administer the activities of drivers subject to the EU or AETR drivers' hours rules, and also record the vehicle's speed, distance and time. A Smart Card is required for digital tachograph and these are available from the DVLA. The tachograph of a new vehicle must be calibrated within two weeks of first registration.

Operator's Licence: This may also be required to ensure that vehicles are kept safe and in good condition at all times. Specifically for M2, PSV (public service vehicle) operator's licence is required. Exemptions in some circumstances may be permitted but this should always be confirmed with DVSA.

MOT Testing: M2/N2 must be tested each year, and vehicle presented with a completed Certificate of Conformity (CoC). This is available from Vauxhall (regdata@gm.com) or from converter in case of second-stage conversion.

#### **Conversions – WLTP**

There is a mandatory  $CO_2$  target that comes into effect in 2020. There are specific targets for both cars and light commercial vehicles. With respect to LCVs, Vauxhall will be responsible for the  $CO_2$  of complete converted vehicle, and defined Maxi-Pollutant Values must be respected.

These values are:

- Mass in Running Order (kg)
- Frontal Surface (m²)
- Rolling Resistance Coefficient of tyres (kg/t)
- Air Inlet Surface to cool the engine (dm²)

Conversion Guidelines; Maxi-Pollutant Values and links to CO<sub>2</sub> calculator can all be found on the converter portal at converters-and-groupe-psa.com

Second-stage conversions based on a Euro 6D TEMP engine cannot be registered unless they have passed the CO<sub>2</sub> calculator. If Maxi-Pollutant values are not followed, then CO<sub>2</sub> calculation will fail and converted vehicle cannot be registered. It would be necessary then to change the conversion.

### **Further Information**

### Vauxhall on-the-road recommended retail prices (RRP)

To eliminate uncertainty about hidden costs incurred when buying a new commercial vehicle, Vauxhall publishes on-the-road prices and these are shown in the pricing tables within this price guide. The prices shown are manufacturer's recommended retail prices (RRP) unless otherwise stated, exclusive of VAT (currently at a rate of 20% which may be payable). These prices include the recommended cost of number plates, delivery to a Vauxhall Retailer of £583.33 (£700.00 including VAT), 12 months' Government Vehicle Excise Duty\* and the DVLA new vehicle first registration fee of £55.00\*.

Please note: The RRP does not include fuel supplied by the Retailer, motor insurance or any other goods or services supplied by agreement between the Retailer and customer.

#### **Price protection**

Order a new Vauxhall for build in the current model year (as confirmed by your Retailer) for delivery no more than three months in advance and the price you are quoted is the price you pay. This is irrespective of any subsequent price rises between placing your order and delivery of your new car, but you must take delivery as soon as the car is available.

Please note: Price protection does not apply to electric/hybrid models. Vauxhall Motors Limited is not liable for price adjustments caused by Government changes in the rate of VAT (currently 20%), Vehicle Excise Duty, DVLA new vehicle first registration fee or by any other applicable legislation or regulations.

#### In the event of an accident...

Vauxhall Accident Management helps keep you mobile following an accident. Benefits include vehicle recovery, Vauxhall-approved repairs and contacting your insurer. For more details, visit vauxhall.co.uk/AccidentManagement

#### **Vehicle Excise Duty**

The amount of Vehicle Excise Duty (road fund licence) payable on new commercial vehicles varies depending on gross vehicle weight (GVW) and European standard emissions compliance, as shown below\*.

Up to 3500kg GVW	£275.00
Over 3500kg GVW	£165.00

<sup>\*</sup>Correct at time of publication.

#### **Customer Care Commitment**

For added peace of mind, Vauxhall has an innovative Customer Care Commitment\*\* that offers the following:

- Three-year vehicle warranty consisting of a oneyear/unlimited mileage manufacturer's warranty and a second and third year manufacturer's warranty with a 60,000 miles limitation
- Vauxhall Assistance for 12 months from first registration
- Five years' body panel anti-perforation warranty

#### **Vauxhall Assistance**

Vauxhall Assistance is provided Automatically with every new Vauxhall Commercial Vehicle for 12 months from first registration and covers everything from accidents, mechanical breakdown to flat tyres. With Vauxhall Assistance help is literally just a free<sup>†</sup> phone call away, 24 hours a day, 365 days a year!

<sup>†</sup>Mobile phone users will be charged at their standard tariff.

#### **Vauxhall Extended Warranty**

For complete peace of mind Vauxhall offers an extended warranty that can be purchased on an annual basis following the expiry of the original new vehicle warranty. It covers most mechanical

and electrical components. Terms and conditions apply, for further details please contact your local Vauxhall Retailer.

#### **Protecting the environment**

Our products are increasingly winning environmental awards, both through the use of more recycled materials and by becoming cleaner and more efficient. For information on Vauxhall's efforts to achieve an environmentally sustainable future, including information on Design for Recycling, take-back of End-of-Life Vehicles (ELVs), and the recycling of ELVs, see vauxhall.co.uk/recycling

#### **Van Business Centres**

Keeping your van on the road. We know how important your van is to you, that's why we're geared up to minimise your downtime.

Our nationwide Van Business Centres provide fast, convenient value for money servicing, repairs and MOTs.

- All work is carried out by Vauxhall trained technicians using only genuine parts
- No appointments are required for diagnosis and we offer a 'while you wait' service

We have all the expertise required and will spare no effort to get you back in business as soon as possible.

#### Vauxhall Service Plan

Vauxhall Retailers offer a great service for owners of all Vauxhall vehicles. Value for money, regular offers and free check-ups, combined with the peace of mind that comes from using Vauxhall-trained technicians and genuine parts, help keep your vehicle in peak condition at all times. Every Vauxhall Retailer supports our customer promise:

#### We are Vauxhall experts

- Fully Vauxhall-trained technicians
- We use Vauxhall approved diagnostic equipment and specialist tools
- Full access to Vauxhall repair databases and technical centres

#### We are transparent

 Our invoicing will clearly set out the work at the price agreed with no hidden extras

#### We are never beaten on price

 We will match any written like for like service/ repair quote from a local<sup>††</sup> competitor using genuine repair methods and parts

#### We are convenient

- Flexible booking times to suit you
- 'One-stop shop' for every type of Vauxhall service
- While you wait facility on stocked tyres, batteries and exhausts
- Free courtesy vehicle or local collection with annual services and warranty work

#### We are thorough

- 25 point safety check with any workshop visit
- No obligation advice on essential and nonessential work
- Free check for safety enhancements and upgrades to your vehicle and software
- Free 'Wash and Vac' with every annual service
- Free fitting of wipers and external bulbs with annual services

<sup>††</sup>A radius of five miles/20 minutes from your Vauxhall Retailer.

#### For more product information

For further information on the Vauxhall range or location of your nearest Vauxhall Retailer please call **0345 600 1500**. Alternatively, details can be found on our website at **vauxhall.co.uk** 

<sup>\*\*</sup>Warranty is only on vehicles sourced from Vauxhall Motors Limited. Terms and conditions apply – please see your Vauxhall Retailer for details.

For more information call **0345** 600 1500

Discover the full Vauxhall range at vauxhall.co.uk

Join us online

The invoice price, including delivery to Retailer, factory-fitted options, accessories fitted by the Retailer and number plates, is subject to VAT. Some feature descriptions in this guide may refer to, and some illustrations may show, optional equipment not included in the standard delivery. The information contained in this guide was accurate at the time of publication. We reserve the right to make changes in design and equipment. Please note that Vauxhall Retailers are not the agents of Vauxhall Motors Limited and are not authorised to bind Vauxhall Motors Limited by any specific or implied undertaking or representation. It is advisable to ensure that your motor insurance policy provides adequate cover for additional fitted options and accessories. The colours in this guide are only approximate actual colours. Illustrated optional equipment is available at extra charge. Availability, technical features and equipment provided on our vehicles can vary by model. For precise information on the equipment provided on our vehicles, please contact your local Vauxhall Retailer.



# Price and Specification Guide 6 October 2021 | Model Year 2022A



# W Winaro

Including Vivaro-e Range

Contents To find the information you want use the links below to navigate around the guide:

Choose Your Trim Level	Infotainment	Dimensions and Capacities
Range Highlights	Interior Style and Comfort	Accessories
Models	Exterior Colours	Glossary of Terms
Prices and Weights	Wheels and Tyres	Further Information
Fuel Economy and Emissions	Engines and Technical Data	
Features/Options	Specifications	

### **Choose Your Trim Level**

### Vivaro-e Dynamic

VX\_VIV\_e\_32018



First up is the Vivaro-e Dynamic, loaded with features and future-proofed technology to match.

### Vivaro-e Elite

VX\_VIV\_32762



The Vivaro-e Elite is the superbly-equipped fully-electric van, offering low running costs with style to match.

### Dynamic

VX\_VIV\_32017



Boasting superb value for money the Dynamic diesel model is an entry-level to new van ownership.

# **Sportive**

VX\_VIV\_32763



The Vivaro Sportive diesel offers an edge with low running costs, good looks and even more practicality.

### **Elite**

VX\_VIV\_32764



Our range-topping and extra impressive safety-orientated Vivaro Elite completes the range.

### Vivaro-e Range Highlights

#### **Dynamic**

#### Standard features include:

- Automatic transmission with e-toggle shift
- Electronic parking brake
- Electronic stability programme
- Traction control
- ABS with electronic brakeforce distribution
- Hill start assist
- Driver and front passengers' airbag
- Remote control central deadlocking
- Selective door locking
- Full-height steel bulkhead (Panel Van only)
- Six-way adjustable driver's seat with lumbar adjustment and armrest
- Dual front passengers' bench seat with underseat storage
- Multi-function trip computer
- 3.5-inch digital instrument cluster
- Cruise control with speed limiter
- Vauxhall Connect
- Multimedia infotainment unit
- 7-inch colour touchscreen

- Digital radio/AM/FM stereo radio
- Bluetooth® connectivity
- Steering wheel mounted audio and phone controls
- Nearside and offside sliding side-access doors
- Twin solid rear doors
- Electrically operated front windows with one-touch facility
- Electrically adjustable/heated door mirrors
- Remote control security alarm system
- Driver drowsiness alert (based on driving time)
- Cab soundproofing
- Laminated acoustic windscreen
- Front fog lights
- Rear parking distance sensors
- Rain-sensitive windscreen wipers
- Automatic lighting control
- 16-inch steel wheels
- Steel spare wheel

#### Elite

#### **Features over Dynamic models:**

- FlexCargo load-through bulkhead (Panel Van only)
- Fold-flat centre seat backrest providing flat work surface
- Multimedia Navi Pro satellite navigation system
- 7-inch colour touchscreen
- 3.5-inch colour information display
- Head-up display
- Panoramic rear-view camera
- Body-colour front bumpers
- Body-colour rear bumpers (L1)
- Body-colour rear corner bumper with black centre section (L2)
- Chrome-effect front grille
- Front fog lights
- Rain-sensitive windscreen wipers
- Automatic lighting control
- LED daytime running lights
- Lane departure warning

- Speed sign recognition with intelligent speed adaptation
- Side blind spot alert
- Semi-adaptive cruise control
- Forward collision alert with Automatic emergency braking and pedestrian detection
- Electrically folding door mirrors
- Front and rear parking distance sensors
- 17-inch silver alloy wheels
- Two-coat metallic paint

#### **Doublecab Elite**

#### **Additionally feature:**

- Driver and front passengers' curtain and side-impact airbags
- Three-individually contoured rear seats
- Full-height ABS plastic bulkhead with window

### Vivaro Range Highlights

#### **Dynamic**

#### Standard features include:

- Hill start assist
- Driver and front passengers' airbag
- · Remote control central deadlocking
- Selective door locking
- Full-height steel bulkhead (Panel Van only)
- Six-way adjustable driver's seat
- Dual front passengers' bench seat
- Multi-function trip computer
- Cruise control with speed limiter
- Vauxhall Connect
- Steering wheel mounted audio and phone controls
- Facia-mounted drinks holders
- Nearside and offside sliding side-access doors
- Twin solid rear doors
- Electrically operated front windows
- Electrically adjustable/heated door mirrors
- 16-inch steel wheels
- Steel spare wheel
- Remote control security alarm system
- Driver drowsiness alert (based on driving time)
- Cab soundproofing
- Multimedia infotainment unit
- 7-inch colour touchscreen

- Air conditioning
- Laminated acoustic windscreen
- Front fog lights
- Rear parking distance sensors
- Rain-sensitive windscreen wipers
- Automatic lighting control

#### **Doublecab Dynamic**

#### **Additionally feature:**

- Driver and front passengers' curtain and side-impact airbags
- Three-individually contoured rear seats
- Full-height ABS plastic bulkhead with window

#### **Sportive**

#### **Features over Dynamic models:**

- FlexCargo load-through bulkhead
- Remote control security alarm system
- Driver drowsiness alert (based on driving time)
- Fold-flat centre seat backrest providing flat work surface
- Cab soundproofing
- Body-colour front bumpers
- Body-colour rear bumpers (L1)
- Body-colour rear corner bumper with black centre section (L2)
- Chrome-effect front grille
- LED daytime running lights
- 16-inch steel wheels with full-diameter wheel trims
- Two-coat metallic paint

#### **Elite**

#### Features over Sportive models:

- Multimedia Navi Pro satellite navigation system
- Lane departure warning
- Speed sign recognition with intelligent speed adaptation
- Side blind spot alert
- Semi-adaptive cruise control
- Forward collision alert with Automatic emergency braking and pedestrian detection
- 3.5-inch colour information display
- Head-up display
- Panoramic rear-view camera
- Electrically folding door mirrors
- Front and rear parking distance sensors
- 17-inch silver alloy wheels

#### **Doublecab Elite**

#### **Additionally feature:**

- Driver and front passengers' curtain and side-impact airbags
- Three-individually contoured rear seats
- Full-height ABS plastic bulkhead with window

**Please note:** FlexCargo load-through bulkhead is standard on Panel Van only.

# Vivaro-e Dynamic



#### **Dynamic OTR from £30,718.33\***

#### Infotainment:

- Multimedia audio system
- 7-inch colour touchscreen
- 3.5-inch digital instrument cluster
- AM/FM/DAB digital radio
- Bluetooth® audio streaming
- Bluetooth® mobile phone portal
- Apple CarPlay/Android Auto™
- USB audio connection

#### Interior convenience/styling:

- Automatic transmission with e-toggle shift
- Electric parking brake
- Air conditioning
- Multi-function trip computer
- · Cruise control with speed limiter
- Vauxhall Connect
- Steering column mounted audio and phone controls
- Six-way adjustable driver's seat with lumbar adjustment and armrest
- Dual front passengers' bench seat with underseat storage

#### **Exterior convenience/styling:**

- Rear parking distance sensors
- Laminated acoustic windscreen
- Front fog lights
- High beam assist
- Daytime running lights
- Rain-sensitive windscreen wipers
- Electrically adjustable/heated door mirrors
- Electrically operated front windows
- Nearside and offside sliding side-access doors
- Twin solid rear doors
- Side-protection mouldings
- 16-inch steel wheels

#### Safety/security:

- Driver and front passengers' airbags
- Height-adjustable front lap and diagonal inertia-reel seatbelts
- Electronic stability programme with traction control
- Anti-lock braking system
- Full-height steel bulkhead
- Hill start assist
- Remote control central deadlocking
- Selective door locking
- Electronic engine deadlock immobiliser
- Remote control security alarm system

<sup>\*</sup>Price shown is after allowing for PiVG (Plug-in Van Grant) and excludes VAT.

### Vivaro-e **Elite**



Elite OTR from £39,068.33\*

#### Infotainment:

- Multimedia Navi Pro
- Fully integrated European sat nav system
- 7-inch colour touchscreen
- 3.5-inch digital instrument cluster
- Voice control
- AM/FM/DAB digital radio
- Bluetooth® audio streaming
- Bluetooth® mobile phone portal
- USB audio connection
- Second USB charging connection
- Four speakers

#### Interior convenience/styling:

- Automatic transmission with e-toggle shift
- Leather-covered steering wheel
- Electric parking brake Air conditioning
- FlexCargo load-through bulkhead
- Multi-function trip computer
- · Cruise control with speed limiter
- Vauxhall Connect
- Steering column mounted audio and phone controls
- Six-way adjustable driver's seat with lumbar adjustment and armrest
- Dual front passengers' bench seat with underseat storage

#### **Exterior convenience/styling:**

- Front and rear parking distance sensors
- Heat-reflective/acoustic windscreen
- Body-colour front bumpers
- Body-colour rear bumpers (L1)
- Body-colour rear corner bumper with black centre section (L2)
- Chrome-effect front grille
- Front fog lights
- Rain-sensitive windscreen wipers

- Electrically adjustable/heated door mirrors
- Electrically folding door mirrors
- Electrically operated front windows
- Nearside and offside sliding side-access doors • Twin solid rear doors
- Side-protection mouldings
- 17-inch silver alloy wheels

#### **Safety/security:**

- Lane departure warning
- Speed sign recognition with intelligent speed adaptation • Side blind spot alert
- Semi-adaptive cruise control
- Forward collision alert with Automatic emergency braking and pedestrian detection • Head-up display
- Panoramic rear-view camera
- Driver drowsiness system
- Driver and front passengers' airbags
- Electronic stability programme with traction control • Anti-lock braking system
- · Full-height steel bulkhead
- Hill start assist Daytime running lights
- Remote control central deadlocking
- Selective door locking
- Electronic engine deadlock immobiliser
- Remote control security alarm system

#### Doublecab OTR from £42,218.33\*

#### **Additionally feature:**

- Driver and front passengers' curtain and side-impact airbags
- Three-individually contoured rear seats
- Full-height ABS plastic bulkhead with window

Please note: Doublecab rear seating is not equipped with ISOFIX child seat mountings.

\*Price shown is after allowing for PiVG (Plug-in Van Grant) and

# Vivaro Dynamic



#### **OTR from £27,128.33\***

#### Infotainment:

- Multimedia audio system
- 7-inch colour touchscreen
- AM/FM/DAB digital radio
- Bluetooth® audio streaming
- Bluetooth® mobile phone portal
- Apple CarPlay/Android Auto™
- USB audio connection

#### Interior convenience/styling:

- Air conditioning
- Multi-function trip computer
- · Cruise control with speed limiter
- Vauxhall Connect
- Steering column mounted audio and phone controls
- Six-way adjustable driver's seat with lumbar adjustment and armrest
- Dual front passengers' bench seat with underseat storage

#### **Exterior convenience/styling:**

- Rear parking distance sensors
- Laminated acoustic windscreen
- Front fog lights
- High beam assist
- Daytime running lights
- Rain-sensitive windscreen wipers
- Electrically adjustable/heated door mirrors
- Electrically operated front windows
- Nearside and offside sliding side-access doors
- Twin solid rear doors
- Side-protection mouldings
- 16-inch steel wheels

#### Safety/security:

- Driver and front passengers' airbags
- Height-adjustable front lap and diagonal inertia-reel seatbelts
- Electronic stability programme with traction control
- Anti-lock braking system
- · Full-height steel bulkhead
- Hill start assist
- Remote control central deadlocking
- Selective door locking
- Electronic engine deadlock immobiliser
- Remote control security alarm system

#### Doublecab OTR from £32,388.33\*

#### **Additionally feature:**

- Driver and front passengers' curtain and side-impact airbags
- Three-individually contoured rear seats
- Full-height ABS plastic bulkhead with window

**Please note:** Doublecab rear seating is not equipped with ISOFIX child seat mountings.

\*OTR price excluding VAT.

# Vivaro Sportive



#### Sportive OTR from £28,288.33\*

#### Infotainment:

- Multimedia audio system
- 7-inch colour touchscreen
- AM/FM/DAB digital radio
- Bluetooth® audio streaming
- Bluetooth® mobile phone portal
- Apple CarPlay/Android Auto™
- Bluetooth® mobile phone portal
- USB audio connection

#### Interior convenience/styling:

- Air conditioning
- FlexCargo load-through bulkhead
- Multi-function trip computer
- · Cruise control with speed limiter
- Vauxhall Connect
- Steering column mounted audio and phone controls
- Six-way adjustable driver's seat with lumbar adjustment and armrest
- Dual front passengers' bench seat with underseat storage

#### **Exterior convenience/styling:**

- Rear parking distance sensors
- Laminated acoustic windscreen
- Body-colour front bumpers
- Body-colour rear bumpers (L1)
- Body-colour rear corner bumper with black centre section (L2)
- Body-colour side-protection mouldings
- Body-colour door handles
- Chrome-effect front grille
- Front fog lights
- High beam assist
- LED daytime running lights
- Rain-sensitive windscreen wipers

- Electrically adjustable/heated door mirrors
- Electrically operated front windows
- Nearside and offside sliding side-access doors
- Twin solid rear doors
- Side-protection mouldings
- 16-inch steel wheels with full-diameter wheel trims

#### Safety/security:

- Driver and front passengers' airbags
- Electronic stability programme with traction control
- Anti-lock braking system
- Full-height steel bulkhead
- Hill start assist
- Remote control central deadlocking
- Selective door locking
- Electronic engine deadlock immobiliser
- Remote control security alarm system

### Vivaro Elite



#### Elite OTR from £32,178.33\*

#### Infotainment:

- Multimedia Navi Pro
- Fully integrated European sat nav system
- 7-inch colour touchscreen
- Voice control
- AM/FM/DAB digital radio
- Bluetooth® audio streaming
- Bluetooth® mobile phone portal
- USB audio connection
- Second USB charging connection
- Four speakers

#### Interior convenience/styling:

- Air conditioning
- Leather-covered steering wheel
- FlexCargo load-through bulkhead
- Multi-function trip computer
- Cruise control with speed limiter
- Vauxhall Connect
- Steering column mounted audio and phone controls
- Six-way adjustable driver's seat with lumbar adjustment and armrest
- Dual front passengers' bench seat with underseat storage

#### **Exterior convenience/styling:**

- Front and rear parking distance sensors
- Heat-reflective/acoustic windscreen
- Body-colour front bumpers
- Body-colour rear bumpers (L1)
- Body-colour rear corner bumper with black centre section (L2)
- Chrome-effect front grille
- Front fog lights
- Rain-sensitive windscreen wipers
- Electrically adjustable/heated door mirrors
- Electrically folding door mirrors

- Electrically operated front windows
- Nearside and offside sliding
   side-access doors
   Twin solid rear doors
- Side-protection mouldings
- 17-inch silver alloy wheels

#### **Safety/security:**

- Lane departure warning
- Speed sign recognition with intelligent speed adaptation
   Side blind spot alert
- Semi-adaptive cruise control
- Forward collision alert with Automatic emergency braking and pedestrian detection
- 3.5-inch colour information display
- Head-up display
- Panoramic rear-view camera
- Driver drowsiness system
- Driver and front passengers' airbags
- Electronic stability programme with traction control
   Anti-lock braking system
- Full-height steel bulkhead
- Hill start assist Daytime running lights
- Remote control central deadlocking
- Selective door locking
- Electronic engine deadlock immobiliser
- Remote control security alarm system

#### Doublecab OTR from £36,178.33\*

#### **Additionally feature:**

- Driver and front passengers' curtain and side-impact airbags
- Three-individually contoured rear seats
- Full-height ABS plastic bulkhead with window

**Please note:** Doublecab rear seating is not equipped with ISOFIX child seat mountings.

\*OTR price excluding VAT.

VX\_VIV\_32764

### New Vivaro-e Panel Van Prices/Weights

	Madal/	Oudoveldo	Minimum	Maximum	Gross Vehicle	Plated w	eights (kg)	Towing	Plated Gross Combination	Duine (C)	On-the-road	On-the-road
	Model/ Pack Code	Orderable Option Code	Minimum Mass (kg)*	indicative payload (kg)*	Weights (GVW) (kg)	Front axle	Rear axle	weights (kg) Braked	Weights (GCW) (kg)	Price (£) exc. VAT	RRP before PiVG (£) exc. VAT	RRP after PiVG (£) exc. VAT
L1 Dynamic Panel Van												
3100 100kW (136PS) auto – 50kWh battery	8G05 9CQ2	XiFD	1874	1226	3100	1500	1800	1000	4100	36,080.00	36,718.33	30,718.33
3100 100kW (136PS) auto – 75kWh battery	8G05 9DQ1	XiFC	2025	1000	3025	1500	1800	1000	4100	40,580.00	41,218.33	35,218.33
L1 Elite Panel Van												
3100 100kW (136PS) auto – 75kWh battery	8H05 9DQ1	XiFC	2025	1000	3025	1500	1800	1000	4100	44,430.00	45,068.33	39,068.33
L2 Dynamic Panel Van												
3100 100kW (136PS) auto – 50kWh battery	8G05 9CQ2	XiFE	1902	1198	3100	1500	1800	1000	4100	37,230.00	37,868.33	31,868.33
3100 100kW (136PS) auto – 75kWh battery	8G05 9DQ1	XiFF	2053	1002	3055	1500	1500	1000	4055	41,730.00	42,368.33	36,368.33
L2 Elite Panel Van												
3100 100kW (136PS) auto – 75kWh battery	8H05 9DQ1	XiFF	2053	1002	3055	1500	1800	1000	4055	45,580.00	46,218.33	40,218.33
L2 Elite Doublecab												
3100 100kW (136PS) auto – 75kWh battery**	8HC5 9DQ1	XiFF	2113	987	3100	1500	1800	1000	4100	47,580.00	48,218.33	42,218.33
L1 Dynamic Platform Cab												
3100 100kW (136PS) auto – 50kWh battery	8F03 9CQ2	XiFD	1708	1392	3100	1500	1800	1000	4100	35,015.00	35,653.33	N/A <sup>†</sup>
3100 100kW (136PS) auto – 75kWh battery	8F03 9DQ1	XiFC	1859	1241	3100	1500	1800	1000	4100	39,515.00	40,153.33	N/A <sup>†</sup>

Please note: On-the-road recommended retail prices (RRP) include number plates and delivery to Retailer of £583.33 exc. VAT (£700.00 inc. VAT) and new vehicle first registration fee of £55.00 (correct at time of publication). Excludes fuel and insurance. Price has been calculated using manufacturer estimates and includes an OZEV grant of up to £6,000.00 which has been deducted from the price of the vehicle (OZEV Grant not available in the Isle of Man). The grant is a government incentive and is subject to withdrawal prior to delivery of your vehicle. Retailers may be required to carry out more than one credit check during the course of the order process. You may be required to place a deposit when placing your order with your supplying Retailer. In the event of a price change, deposit refunds will be governed by your supplying Retailer's policy and as such must be discussed with the supplying Retailer.

Gross plated weights (including axle weights) quoted on the vehicle plate are to UK plated weight specification and must never be exceeded. Unbraked towing weight 750kg - all models.

<sup>\*</sup>Minimum Mass for standard vehicles will vary according to the vehicle specification (including trim, options and accessories) with a corresponding variation in payload.

<sup>\*\*</sup>VAT reclaimable status requires a minimum 1-tonne payload for Doublecabs in accordance with HMRC guidance. Doublecabs with a payload of less than 1-tonne may be eligible for VAT reclaimable status, subject to further HMRC assessment. Customers are advised to consult their local HMRC office or visit https://www.gov.uk/government/organisations/hm-revenue-customs for further details in relation to VAT reclaimable status. Payload calculations should take into consideration local UK Specification and Trim Level. Ordered options may also impact payload.

<sup>&</sup>lt;sup>†</sup>Current incomplete e-LCV are not eligible for PiVG.

## Vivaro Panel Van Prices/Weights

			Nat. 1	Maximum	Gross Vehicle	Plated w	eights (kg)	Towing	Plated Gross	D: (C)	On-the-road
	Pack Code	Orderable Option Code	Minimum Mass (kg)*	indicative payload (kg)*	Weights (GVW) (kg)	Front axle	Rear axle	weights (kg) Braked	Combination Weights (GCW) (kg)	Price (£) exc. VAT	RRP (£) exc. VAT
L1 Dynamic Panel Van Euro 6D (6.3)											
2700 1.5 (100PS) Turbo D S/S	8D05 i3L1	XiFC	1660	975	2635	1500	1500	1800	tba	26,215.00	27,128.33
2700 1.5 (120PS) Turbo D S/S	8D05 i4L1	XiFC	1581	1079	2660	1500	1500	1800	tba	26,915.00	27,828.33
2900 1.5 (100PS) Turbo D S/S	8D05 i3L2	XiFD	1660	1170	2830	1500	1800	2000	tba	26,715.00	27,628.33
3100 2.0 (145PS) Turbo D S/S	8D05 MQP2	XiFD	1642	1458	3100	1500	1800	2500	tba	27,415.00	28,328.33
3100 2.0 (145PS) Turbo D S/S auto	8D05 MK82	XiFD	1642	1458	3100	1500	1800	2500	tba	29,215.00	30,128.33
L1 Sportive Panel Van Euro 6D (6.3)											
2700 1.5 (100PS) Turbo D S/S	8C05 i3L1	XiFC	1660	975	2635	1500	1500	1800	tba	27,375.00	28,288.33
2700 1.5 (120PS) Turbo D S/S	8C05 i4L1	XiFC	1581	1079	2660	1500	1500	2000	tba	28,075.00	28,988.33
2900 1.5 (100PS) Turbo D S/S	8C05 i3L2	XiFD	1581	1079	2660	1500	1500	2000	tba	27,875.00	28,788.33
3100 2.0 (145PS) Turbo D S/S	8C05 MQP2	XiFD	1642	1458	3100	1500	1800	2500	tba	28,575.00	29,488.33
L1 Elite Panel Van Euro 6D (6.3)											
3100 2.0 (145PS) Turbo D S/S	8E05 MQP2	XiFD	1642	1458	3100	1500	1800	2500	tba	31,265.00	32,178.33
3100 2.0 (145PS) Turbo D S/S auto	8E05 MK82	XiFD	1682	1418	3100	1500	1800	2500	tba	33,065.00	33,978.33
L2 Dynamic Panel Van Euro 6D (6.3)											
2900 1.5 (100PS) Turbo D S/S	8D05 i3L2	XiFE	1770	1060	2830	1500	1800	2000	tba	27,115.00	28,028.33
3100 2.0 (145PS) Turbo D S/S	8D05 MQP2	XiFE	1685	1415	3100	1500	1800	2500	tba	28,315.00	29,228.33
3100 2.0 (145PS) Turbo D S/S auto	8D05 MK82	XiFE	1695	1405	3100	1500	1800	2500	tba	30,115.00	31,028.33
L2 Sportive Panel Van Euro 6D (6.3)											
2900 1.5 (100PS) Turbo D S/S	8C05 i3L2	XiFE	1770	1060	2830	1500	1800	2000	tba	28,275.00	29,188.33
3100 2.0 (145PS) Turbo D S/S	8C05 MQP2	XiFE	1685	1415	3100	1500	1800	2500	tba	29,475.00	30,388.33
L2 Elite Panel Van Euro 6D (6.3)											
3100 2.0 (145PS) Turbo D S/S	8E05 MQP2	XiFE	1685	1415	3100	1500	1800	2500	tba	32,165.00	33,078.33

S/S = Start/Stop.

**Please note:** On-the-road recommended retail prices (RRP) include number plates and delivery to Retailer of £583.33 exc. VAT (£700.00 inc. VAT), 12 months' Vehicle Excise Duty and new vehicle first registration fee of £55.00 (correct at time of publication). Excludes fuel and insurance. Gross plated weights (including axle weights) quoted on the vehicle plate are to UK plated weight specification and must never be exceeded. Unbraked towing weight 750kg – all models.

<sup>\*</sup>Minimum Mass for standard vehicles include coolant, oil and 90% full fuel tank. They will vary according to the vehicle specification (including trim, options and accessories) with a corresponding variation in payload.

## Vivaro Doublecab Prices/Weights

	Davis	Ovelovelele		Maximum	Gross Vehicle	Plated weights (kg)		Towing	Plated Gross	Delica (C)	On-the-road RRP (£) exc. VAT
	Pack Code	Orderable Minimum Option Code Mass (kg)*	Mass (kg)* navload	Weights (GVW) (kg)	Front axle	Rear axle	weights (kg) Braked	Combination Weights (GCW) (kg)	Price (£) exc. VAT		
L2 Dynamic Doublecab Euro 6D (6.3)											
3100 2.0 (145PS) Turbo D S/S	8DC5 MQP2	XiFE	1770	1170	2940	1500	1800	2500	tba	31,475.00	32,388.33
L2 Elite Doublecab Euro 6D (6.3)											
3100 2.0 (145PS) Turbo D S/S	8EC5 MQP2	XiFE	1695	1245	2940	1500	1800	2500	tba	35,265.00	36,178.33
3100 2.0 (145PS) Turbo D S/S auto	8EC5 MK82	XIFE	1741	1259	3000	1500	1800	2500	tba	37,065.00	37,978.33

### Vivaro Fuel Economy/Emissions (Provisional data)

		conomy mpg 100km)#	CO <sub>2</sub> (	g/km)#
	Combined Low	Combined High	High	Low
L1 Dynamic Panel Van Euro 6D (6.3)				
2700 1.5 (100PS) Turbo D S/S	38.1 (7.4)	44.8 (6.3)	194	165
2700 1.5 (120PS) Turbo D S/S	36.5 (7.7)	39.9 (7.1)	177	159
2900 1.5 (100PS) Turbo D S/S	38.1 (7.4)	44.8 (6.3)	194	165
3100 2.0 (145PS) Turbo D S/S	37.0 (7.6)	41.9 (6.7)	200	176
3100 2.0 (145PS) Turbo D S/S auto	35.3 (8.0)	40.9 (6.9)	210	181
L1 Sportive Panel Van Euro 6D (6.3)				
2700 1.5 (100PS) Turbo D S/S	38.1 (7.4)	44.8 (6.3)	194	165
2700 1.5 (120PS) Turbo D S/S	36.5 (7.7)	39.9 (7.1)	177	159
2900 1.5 (100PS) Turbo D S/S	36.5 (7.7)	39.9 (7.1)	177	159
3100 2.0 (145PS) Turbo D S/S	37.0 (7.6)	41.9 (6.7)	210	181
L1 Elite Panel Van Euro 6D (6.3)				
3100 2.0 (145PS) Turbo D S/S	37.0 (7.6)	41.9 (6.7)	200	176
3100 2.0 (145PS) Turbo D S/S auto	35.3 (8.0)	40.9 (6.9)	207	181
L2 Dynamic Panel Van Euro 6D (6.3)				
2900 1.5 (100PS) Turbo D S/S	38.1 (7.4)	44.8 (6.3)	194	165
3100 2.0 (145PS) Turbo D S/S	35.7 (7.9)	40.9 (6.9)	207	181
3100 2.0 (145PS) Turbo D S/S auto	35.3 (8.0)	40.9 (6.9)	200	181
L2 Sportive Panel Van Euro 6D (6.3)				
2900 1.5 (100PS) Turbo D S/S	38.1 (7.4)	44.8 (6.3)	194	165
3100 2.0 (145PS) Turbo D S/S auto	35.3 (8.0)	40.9 (6.9)	210	181
L2 Elite Panel Van Euro 6D (6.3)				
3100 2.0 (145PS) Turbo D S/S	35.7 (7.9)	40.9 (6.9)	207	181

#### S/S = Start/Stop.

# Vivaro Fuel Economy/Emissions (Provisional data)

		economy mpg /100km)#	CO <sub>2</sub> (g/km) <sup>#</sup>			
	Combined Low	Combined High	High	Low		
L2 Dynamic Doublecab Euro 6D (6.3)						
3100 2.0 (145PS) Turbo D S/S	35.7 (7.9)	40.9 (6.9)	206	180		
L2 Elite Doublecab Euro 6D (6.3)						
3100 2.0 (145PS) Turbo D S/S	35.7 (7.9)	40.9 (6.9)	207	181		
3100 2.0 (145PS) Turbo D S/S auto	35.3 (8.0)	40.9 (6.9)	210	181		

## Safety and Security

Standard Features - The following features are standard across the entire Vivaro range.



#### **Safety**

#### **Airbags**

- Driver's and front passengers'airbag
- Front passengers' airbag with deactivation switch

#### **Braking**

- Four-channel Anti-lock Braking System (ABS) – Prevents the vehicle's wheels from locking up under heavy braking by momentarily reducing brake pressure at the appropriate wheel, ensuring that you can maintain control of the steering
- Emergency brake assist When emergency braking is detected the vehicle Automatically applies the maximum possible braking assistance
- Electronic brakeforce distribution –
   Automatically apportions the optimum braking force to each wheel
- Hill start assist Briefly maintains rear brake pressure to stop the vehicle rolling back on an incline

#### **Bulkhead**

- Full-height steel bulkhead without window
   Standard on Panel Van
- Full-height ABS plastic bulkhead with window – Doublecab only

#### **Stability**

Electronic Stability Programme-plus
 (ESP-plus) with traction control – Works in
 conjunction with the vehicle's electronic
 braking and engine systems to keep the
 vehicle stable in many different situations.
 ESP monitors a variety of inputs to
 determine when the vehicle starts to lose
 traction, it can then immediately respond by
 varying the brake pressure between up to
 three wheels and adjust the engine output
 to help correct the loss of traction and
 improve stability

#### **Security**

- Electronic engine deadlock immobiliser
- Steering column lock
- Lockable fuel filler/Electric charge flap
- Anti-theft spare wheel cradle

### Remote control door locking (features depending on body type)

- Remote control door locking
- Two keys with integral remote
- Door deadlocks
- Selective door locking

#### **Security alarm system**

• System monitors doors, tailgate, bonnet and the passenger compartment

Full-height steel bulkhead.

# Safety and Security

Model Specific Features/Options	Electric	c model				
	Option code*	Dynamic	Elite	Dynamic	Sportive	Elite
Safety						
Driver and front passengers' curtain and side-impact airbags, front passenger's airbag with deactivation switch – Standard on Doublecab models.	AYO	£150	£150	£150	£150	£150
Tyre pressure monitoring system	nno	£50	£50	£50	£50	£50
Full-height steel bulkhead with window – Panel Van	AX9	£150	£150	£150	£150	£150
Driver Safety Pack – Semi-adaptive cruise control/Forward collision alert with Automatic emergency braking and pedestrian detection/3.5-inch colour information display/ Head-up display (Elite models only) – If ordered on Dynamic and Sportive models in combination with Multimedia Navi Pro, will also include head-up display	B26	£990		£990		•
Security						
Keyless open and start	ATH	£200	£200	£200		£200

### **Driver Assistance**

**Standard Features** – The following features are standard across the entire Vivaro range.

Specific features by model are outlined in the separate tabular information.

#### **Visibility Pack**

- Laminated acoustic windscreen
- Rain-sensitive windscreen wipers
- Automatic lighting control

#### **Cruise control, speed limiter**

With steering wheel mounted controls. Enables you to maintain a constant speed, making it ideal for economical motorway driving.

#### **Multi-function trip computer**

- Trip odometer
- Vehicle range based on remaining fuel
- Average speed
- Average fuel economy
- Instantaneous fuel economy
- Driving time

#### **Vivaro-e Features**

- 3.5-inch digital instrument cluster
- 7.4kW single-phase on-board charger with 6m mode-3 7kW cable (added at POE)

#### **Model Specific Features/Options**

#### **Electric model**

	Option code*	Dynamic	Elite	Dynamic	Sportive	Elite
Driver Assistance				'		
Floor-mounted handbrake lever				•	•	
Electronic parking brake			•			
Driver Assistance Pack – Lane departure warning/Speed sign recognition with intelligent speed adaptation/High beam assist/Driver drowsiness system/White text Instrument panel	E9A	£320	•	£320		•
Rear parking distance sensors					•	
Front and rear parking distance sensors/Side blind spot alert/Front fog lights/ Electrically folding door mirrors	UD5	£400	•	£400		•
Panoramic rear-view camera	UL3	£700	•	£700	£700	•
11kW three-phase on-board charger with mode-3 22kW cable (added at POE)	K29	£300	£300			

### Convenience

**Standard Features** - The following features are standard across the entire Vivaro range.

Specific features by model are outlined in the separate tabular information.

#### **Interior Convenience**

- Reach and rake-adjustable steering wheel
- Facia-mounted gear lever
- Height-adjustable outer front seatbelts

#### **Cabin Storage**

#### Facia storage

- Upper glovebox
- Open lower glovebox with 12v socket and aux-in facility
- Lower shelf
- A4 storage compartment on top of facia
- Open storage compartments in facia
- Two drinks holders on top of facia
- Storage pocket in front of gear lever

#### Front door pockets

• Three separate compartments in each door

#### **Heating and Ventilation**

- Air conditioning
- Air recirculation facility
- Pollen filter
- Illuminated controls
- Chilled glovebox facility

#### **Model Specific Features/Options**

#### **Electric model**

	Option code*	Dynamic	Elite	Dynamic	Sportive	Elite			
Heating and Ventilation									
Electronic climate control – LCD temperature display/Automatic air direction and fan speed with manual override	CJ2	£500	£500	£500		£500			
Exterior Convenience									
CANbus interface	WRF			£90	£90	£90			
Tow bar – Removable monoblock towing ball with tool  – Not available on Vivaro-e please refer to Accessories page for details of Retailer-fit Tow bars	V76			£300	£300	£300			
Tow bar – Removable monoblock towing ball without tool  – Not available on Vivaro-e please refer to Accessories page for details of Retailer-fit Tow bars	VQ9			£400	£400	£400			

## **Exterior Style and Lighting**

**Standard Features** - The following features are standard across the entire Vivaro range.

Specific features by model are outlined in the separate tabular information.

#### **Exterior Styling**

• Side protection mouldings

#### **Exterior Lighting**

- Front fog lights
- Lights-on audible warning
- Reversing lights
- Hazard warning lights
- Rear fog lights
- High-level brake light
- Side-repeat indicators
- Daytime running lights LED on Sportive/Elite models

#### **Exterior Convenience**

#### **Door mirrors**

• Foldable electrically adjustable/heated door mirrors

#### Windows

 Electrically operated front windows with one-touch up/ down facility

Model Specific Feature			c model			
	Option code*	Dynamic	Elite	Dynamic	Sportive	Elite
Exterior Style						
Appearance Pack – Body-colour front bumper/Body-colour rear bumper (L1 models only)/Body-colour rear corner bumper with black centre section (L2)/Body-colour side-protection mouldings/Chrome-effect front grille/LED daytime running lights						

### **Load Area**

**Standard Features** – The following features are standard across the entire Vivaro range.

Specific features by model are outlined in the separate tabular information.

#### Load access

Side access - Unglazed

- Nearside sliding side-access door
- Offside sliding side-access door
- Panel Van only

#### Rear access - Unglazed

- Twin rear doors
- 90°/180° opening

#### **Load Restraint**

#### Load anchorage

- Fixed floor-mounted load restraint lashing eyes
- Six on L1 and 8 on L2 models

#### **Model Specific Features/Options**

**Electric model** 

	Option code*	Dynamic	Elite	Dynamic	Sportive	Elite			
Load Area				'					
Nearside and offside access – Fixed window to nearside side-access door/ Fixed window to offside side-access door – Standard on Doublecab	8P9	£100	£100	£100	£100	£100			
Rear glazed doors – 90°/180° opening/Heated rear windows with wash/wipe facility	J1X	£200	£200	£200	£200	£200			
Tailgate – Glazed tailgate/Heated rear windows with wash/wipe facility	J1U	£200	£200	£200	£200	£200			
Load Restraint	•								
Load lining – 6mm untreated wooden load side and wheel arch lining – Panel Van only. Not available when tailgate option is specified. Includes 9mm wooden load floor (CR1)	ERK	£480	£480	£480	£480	£480			
9mm coated anti-slip wooden load floor with aluminium rails	CR1	£225	£225	£225	£225	£225			

# Load Area – FlexCargo



Model Specific Feature/Option	Electric model					
	Option code*	Dynamic	Elite	Dynamic	Sportive	Elite
FlexCargo load-through bulkhead – Dual front passengers' seat/Load-through bulkhead – Panel Van only	ATM	£425		£425	•	•

### Infotainment

#### **Standard Features**

#### Multimedia with 7-inch touchscreen (IO5)

#### **Standard on Dynamic/Sportive models**

#### **Onboard features:**

- 7-inch colour touchscreen
- AM/FM stereo radio
- DAB Digital radio
- RDS with Traffic Programme
- Four speakers

#### Media connections:

- USB connection
- Bluetooth® A2DP audio streaming (Advanced Audio Distribution Profile)

#### Mobile phone portal:

- Bluetooth® connectivity
- Vehicle microphone
- Handsfree calls via steering wheel controls
- Phone book access Contacts/last calls/missed calls etc. are mirrored on the display and are easily navigated using the touchscreen (features dependent on mobile phone)
- Smartphone interface Apple CarPlay/Android Auto™

#### **Additional features:**

- Steering wheel mounted audio controls
- Flexible roof-mounted aerial

Please note that compatibility and certain functions may be different depending on the type of device and operating system you're using with the Multimedia systems. Apple CarPlay is a trademark of Apple Inc. Apple and iPhone are trademarks of Apple Inc., registered in the U.S. and other countries. Android is a trademark of Google Inc, also registered in the U.S. and other countries. \*Additional terms and conditions apply to connected services, including customer acceptance of location sharing prior to activation. \*\*Services may require a subscription/fee and are subject to mobile network coverage and availability. Standard on Nav models only. Live navigation services are included for 3 years and thereafter are subject to an additional subscription fee.

#### Multimedia Navi Pro with 7-inch touchscreen (IO6)

### Standard on Elite models and optional at extra cost on Dynamic models at £350 excluding VAT

#### Features as Multimedia, with the addition of:

- Satellite navigation system
   2D/3D street level mapping
- European coverage Points-of-interest search
- Eco routing Map updates via USB
- Second USB connection
- Three years subscription to TomTom Live\*
- On-line navigation services provided by TomTom®
- Vivaro-e shortcut key Energy flow visualization
- Energy stats visualization Deferred charging options
- Thermal pre-conditioning Battery/range check
- Ten speakers

#### Vauxhall Connect\*\*

#### e-Call and b-Call:

Help when you need it, 24/7, 365 days a year, that's what you get with new Vauxhall Connect. In an emergency or breakdown, you'll be put in touch with a trained advisor, with just the touch of a button.

#### **Live Navigation Plus and more:**


You can also access live navigation services, receive regular vehicle diagnostic info plus there's a host of remote convenience features available through the MyVauxhall app.

- **Peace of mind:** emergency call, breakdown call and regular vehicle status and information
- Convenience: remote functions (e.g. lock/unlock the door).
- Our additional services for electric vehicles: trip planning, remote settings or public charging solutions – we keep you going!
- **Smart driving:** enjoy a relaxed ride thanks to live navigation and trip management
- **Traffic alerts:** Live Navigation Plus introduces speed camera, traffic light camera and accident hotspot alerts





## **Seating and Comfort**



#### **Steering wheel:**

- Three-spoke design
- Satin chrome-effect bezel

#### **Seat trim:**

 Curitiba Tritone Grey cloth inert with Carla black vinyl side bolsters

#### Facia and door trim:

Mistral Black/Grey


#### Front seating:

- Driver's seat
  - Height Reach Backrest recline
- Lumbar adjustment
- Driver's seat armrest
- Padded head restraint

- Dual front passengers' seat with underseat storage
- Fixed position bench seat and backrest
- Height-adjustable padded head restraints

#### No-cost option - Elite models only:

- Single front passenger's seat (AQR)
  - Reach Backrest recline
- Padded head restraint
- Folding backrest
- Passenger's seat armrest



#### **Steering wheel:**

- Three-spoke design
- Satin chrome-effect bezel

#### Seat trim:

• Curitiba Tritone Grey cloth

#### Facia and door trim:

Mistral Black/Grey

#### Front seating:

- Driver's seat
  - Height Reach Backrest recline
  - Lumbar adjustment
- Driver's seat armrest
- Padded head restraint

- Dual front passengers' seat with underseat storage
- Fixed position bench seat and backrest
- Height-adjustable padded head restraints

#### Rear seating - Doublecab:

- Second-row seating
- Three-individually contoured rear seats
- Inertia-reel lap and diagonal seatbelts
- Height-adjustable padded head restraints


**Please note:** Doublecab rear seating is not equipped with ISOFIX child seat mountings.

### **Exterior Colours**


#### Jade White (G2o)\*



### Moonstone Grey metallic (G4o)\*\* Two-coat metallic paint £500



Quartz Silver metallic (G4i)\*\*
Two-coat metallic paint £500




Diamond Black metallic (G7o)\*\*
Two-coat metallic paint £500



## **Special Colours**

Post Yellow (GV4)\*
Special Colours £800



Post Red (GHU)\*
Special Colours £800



Genet Yellow (GRT/RAL 1032)\*
Special Colours £800



Power Blue (GRP)\*
Special Colours £800



Imperial Blue (GIB)\*
Special Colours £800



Fire Red (GRR/RAL 3000)\*
Special Colours £800



Golden Yellow (GRU/RAL 1004)\*



Flaming Red (GEO)\*
Special Colours £800



# **Special Colours**

Beige Tropic (GCL/RAL 1015)\*
Special Colours £800



Sky Blue Centrica (GRV)\*
Special Colours £800



Squid Ink Grey (23U)\*
Special Colours £800



# Wheels and Tyres

		Electric model				
	Option code*	Dynamic	Elite	Dynamic	Sportive	Elite
16-inch steel wheels with centre cap • 215/65 R 16 tyres  VX_VIV_29655						
16-inch steel wheels with full-diameter wheel trims • 215/65 R 16 tyres  VX_VIV_29646_RBK	QP9	No-cost		No-cost		
17-inch silver alloy wheels • 215/60 R 17 tyres • Locking wheel bolts	RVF	£400		£400		•
17-inch steel wheels with full-diameter wheel trims • 215/60 R 17 tyres  VX_VIV_29657	RVE			£200		
Full-size spare wheel		•		•	•	•
Tyre inflation kit in lieu of spare wheel	KTi	No-cost	No-cost	No-cost	No-cost	No-cost

# Diesel Engines

	1.5 (100PS) Turbo D Start/Stop BlueInjection	1.5 (120PS) Turbo D Start/Stop BlueInjection	2.0 (145PS) Turbo D Start/Stop BlueInjection
Capacity	1499cc	1499cc	1997cc
Maximum power	100PS (75kW) @ 3500rpm	120PS (88kW) @ 3500rpm	145PS (106kW) @ 3750rpm
Maximum torque	270Nm (199lb.ft.) @ 1600rpm	300Nm (221lb.ft.) @ 1750rpm	340Nm (251lb.ft.) @ 2000rpm
Configuration	4 cylinders, 4 valves per cylinder, double overhead camshafts	4 cylinders, 4 valves per cylinder, double overhead camshafts	4 cylinders, 4 valves per cylinder, double overhead camshafts
Fuel/induction system	High pressure turbo-charged direct injection	High pressure turbo-charged direct injection	High pressure turbo-charged direct injection
Emission compliance	Euro 6D (6.3)	Euro 6D (6.3)	Euro 6D (6.3)
Service interval	25,000 miles or 2 years (whichever occurs sooner)	25,000 miles or 2 years (whichever occurs sooner)	30,000 miles or 2 years (whichever occurs sooner)

	2.0 (145PS) Turbo D Start/Stop BlueInjection auto
Capacity	1997cc
Maximum power	145PS (106kW) @ 3750rpm
Maximum torque	370Nm (273lb.ft.) @ 2000rpm
Configuration	4 cylinders, 4 valves per cylinder, double overhead camshafts
Fuel/induction system	High pressure turbo-charged direct injection
Emission compliance	Euro 6D (6.3)
Service interval	30,000 miles or 2 years (whichever occurs sooner)

### Vivaro-e Specifications\*

#### Single-speed electronic drive selector

All-electric single speed drive means there is no need for multiple gears. Instead the e-toggle enables the driver to select from the following:

- Park
- Reverse
- Neutral
- Drive
- Braking (for increased regenerative braking)

#### **Drive Mode Selector**

The driver can determine the driving style through selecting one of the following modes:

- **Power (136PS):** with high power reserves for the highest top speed and torque. Recommended at full capacity.
- **Normal (107PS):** for a balanced drive that offers a compromise between performance and energy efficiency. WLTP range is validated in this mode.
- **ECO (80PS):** for maximum range and energy efficiency. The ECO mode deactivates all unnecessary energy-consuming features and reduces the top speed, torque and overall performance.

#### **Braking**

#### **Energy recuperation**

The regenerative braking system works when the van is in motion, energy created by the resistance of the brakes against the drivetrain is converted into DC voltage to partially recharge the battery. The driver can also engage braking mode through the drive selector to increase the level of energy recuperation.

#### Single foot driving experience

The system not only utilises the energy when the brakes are being used, but also engages when the vehicle is coasting, recovering more energy and enabling single foot driving as the brakes automatically engage when the throttle pedal is released.



Drivetrain	50kWh	75kWh		
CO₂ emissions	0g/km	0g/km		
Maximum power kW/PS	100/136	100/136		
Maximum torque Nm/lb. ft.	260/192	260/192		
Acceleration 0-62mph (sec)	13.1	14.3		
Maximum speed mph	81 81			
Transmission	Automatic electric drive with fixed gear ratio			
Service interval	Every 25,000 miles or 2 years (whichever comes sooner). Initial inspection at 12,500 miles or 1 year (whichever comes sooner)			

The Vivaro-e is a battery electric vehicle requiring mains electricity for charging. Range data given has been determined according to WLTP test procedure methodology. The figures shown are intended for comparability purposes only and should only be compared to other cars tested to the same technical standard. The range you achieve under real world driving conditions will depend upon a number of factors, including but not limited to: the accessories fitted (pre and post registration); charging frequency; personal driving style; vehicle load and route characteristics; variations in weather; heating/air conditioning; pre-conditioning and battery condition. For more information, contact your local Vauxhall Retailer.

### Vivaro-e Specifications\*

#### Charging

Vivaro-e comes fitted with an 7.4kW on-board charger and mode 3 cable. An 11kW on-board charger is available as an extra cost option.

The charging flap's Padlock LED lights up when the cable is correctly plugged in and locked and then acts as a user interface to show the charging status via coloured LED lights:

- White: welcome light that helps to light up the area, especially useful in dark conditions
- Flashing green: charging in progress
- Solid green: charging complete
- Solid blue: delayed charging toggled; changes to flashing green when charging commences
- **Solid red:** malfunction

The driver may also choose from two settings:

- Immediate charging (the standard setting): Starts charging as soon as the vehicle is docked for charging
- **Delayed charging:** This is especially useful for when cheaper electric rates are desired, e.g. charging at night. Simply enter a charging start time.

Please note, EV range assumes that vehicle has been pre-conditioned prior to journey. This function can be accessed either via MyVauxhall App (standard with all Vivaro-e models or with optional Navi Pro).

Charging				
Supply		AC Current		DC Current
	Domestic 8amp	Wallbox 32amp Single-phase	Wallbox 16amp Three-phase	Rapid charge** 0-80%
	1.8kWh	7.4kWh	11.kWh <sup>†</sup>	100kWh
50kWh battery	28h	7h 30m	4h 45m	30m
50kWh battery	42h	11h 20m	7h	45m

Battery	50kWh	75kWh		
On-board charger	7.4kW	7.4kW		
EV range (WLTP combined)	143 miles	205 miles		
Battery warranty	8 years/100,000 miles/70% capacity			



The Vivaro-e is a battery electric vehicle requiring mains electricity for charging. Range data given has been determined according to WLTP test procedure methodology. The figures shown are intended for comparability purposes only and should only be compared to other cars tested to the same technical standard. The range you achieve under real world driving conditions will depend upon a number of factors, including but not limited to: the accessories fitted (pre and post registration); charging frequency; personal driving style; vehicle load and route characteristics; variations in weather; heating/air conditioning; pre-conditioning; pre-conditioning and battery condition. For more information, contact your local Vauxhall Retailer.

\*Provisional data. \*\*You can obtain 15-80% of the vehicle charge in 30 minutes from a 100kW rapid charging station. You can obtain 15-80% of the vehicle charge in 45 minutes from a 50kW rapid charging station. Rapid charging stations are widely available across the UK at various locations and their power rating varies, typically from 50kW and sometimes up to 350kW. The charging station, the outside temperature at the charging point and the battery temperature. †With optional 11kWh on-board charger.

### Specifications

#### **Transmission**

#### **Six-speed manual gearbox:**

- Front-wheel drive
- Transverse engine/gearbox

#### **Eight-speed automatic transmission:**

- Front-wheel drive
- Transverse engine/gearbox

### By simply twisting the dial, the following modes can be selected:

- Park, for when the vehicle is stationary and the wheels are locked
- Drive, for automatic forward motion
- Neutral, for when the vehicle is stationary, wheels are free
- Reverse, for automatic backward motion

For an extra experience of dynamism, the shift paddles for automatic transmissions are located behind the steering wheel, offering drivers an extra level of control that is highly ergonomic and intuitive. The shift paddles function in the following way:

- To go up a gear, the driver must pull the right lever towards themselves
- To go down a gear, the driver must pull the left lever towards themselves – Please note: only consecutive gear changes are possible

#### **Steering**

- Hydraulic power-assisted rack and pinion system
- Energy absorbing steering column
- Turning circle (kerb-to-kerb): 12.4m (40.7ft.)

#### **Brakes**

Front ventilated disc brakes: 304mm x 28mm Rear disc brakes: 290mm x 12mm

#### **Fuel tank capacity**

• 70 litres (15.4 gallons)

#### AdBlue® tank capacity

• 22.5 litres (4.95 gallons)

#### **Start/Stop technology**

Vivaro Start/Stop system, fitted as standard to all models offers real benefits by improving fuel economy and reducing CO<sub>2</sub> emissions, particularly in town. It does this by automatically stopping the engine when you come to a standstill, and then restarting as you prepare to move off.

Before automatically stopping the engine a number of

system checks are carried out to ensure that it is both safe and practical to do so. To ensure safety, the driver must depress the clutch pedal, shift in to neutral, and then release the clutch pedal. System checks carried out before Auto Stop activates include:

- Start/Stop system is not manually deactivated via the facia button
- Sufficient brake vacuum is available to prevent the car rolling down an incline
- Battery is in good condition and charged
- Outside air temperature and engine temperature are above specified minima
- Electronic climate control (where fitted) is not in maximum heating or maximum cooling mode
- Self-cleaning function of the diesel particulate filter is not active

If all of these conditions are satisfied then the vehicle will Auto Stop.

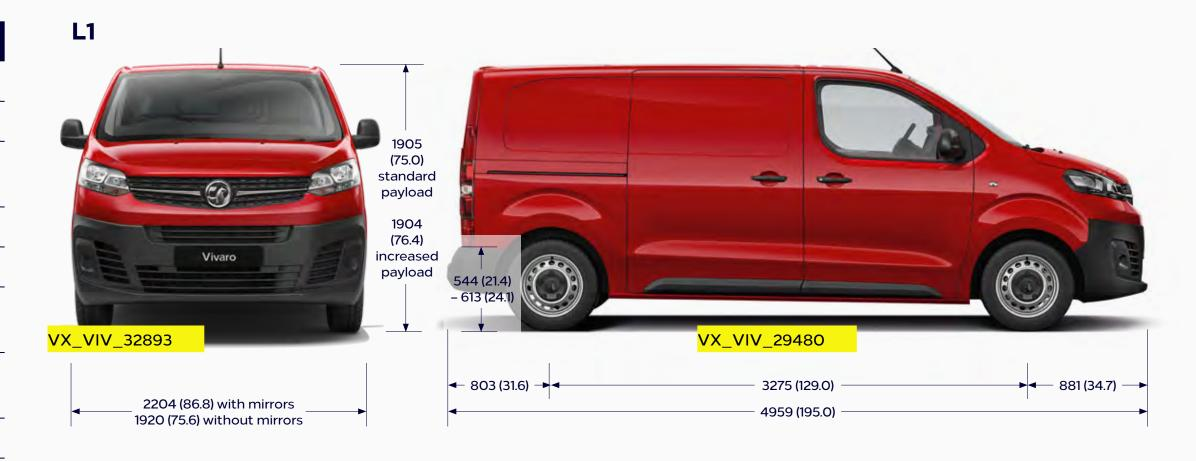
When you are ready to pull away from standstill, Auto Restart is activated by depressing the clutch pedal.

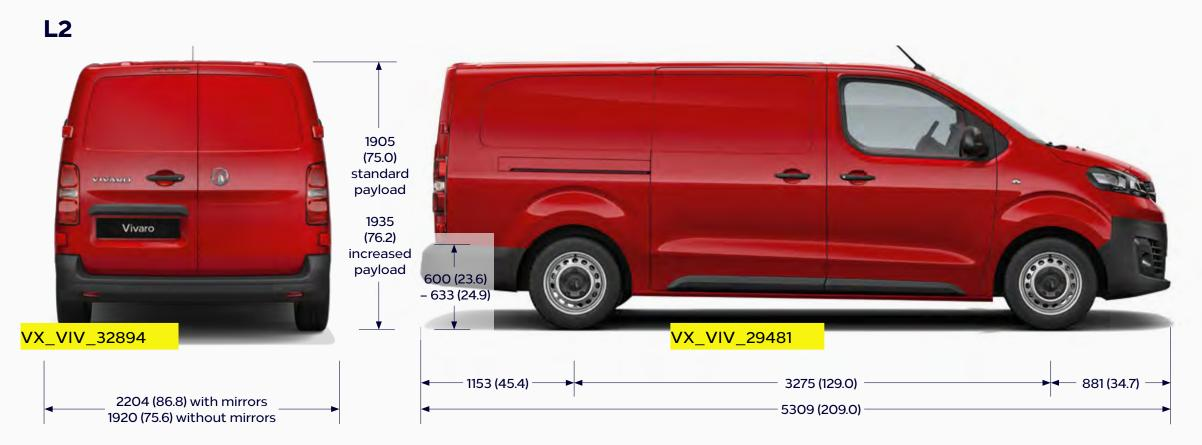
Whilst at a standstill the vehicle is continually monitored. If necessary, the engine will automatically be restarted. Conditions that would initiate an Auto Restart include:

- Low battery level
- Brake vacuum below specified minimum
- Start/Stop system is manually deactivated
- Stationary for 5.5 minutes

## Dimensions and Capacities All measurements in mm (inches) unless stated otherwise. Heights shown unladen.

Loadspace Dimensions	L1	L2
Maximum length at load floor - Panel Van*	2512 (98.9)	2862 (112.7)
Mid-height load length - Panel Van	2185 (86.0)	2535 (99.8)
Maximum length with load-through facility maximum length to front footwell - Panel Van	3674 (144.6)	4024 (158.4)
Maximum length at load floor - Doublecab	2017 (79.4)	2365 (93.1)
Mid-height load length behind rear seats - Doublecab	1352 (53.3)	1700 (66.9)
Maximum length at load floor – Doublecab with folding bulkhead (bench seat down)	2018 (79.5)	2367 (93.2)
Maximum length at load floor - Doublecab with folding bulkhead (bench seat folded up)	2029 (79.9)	2376 (93.5)
Maximum width	1636 (64.4)	1636 (64.4)
Width between wheel arches	1258 (49.5)	1258 (49.5)
Maximum height	1397 (55.0)	1397 (55.0)
Loadspace Access		
Side door aperture height	1241 (48.8)	1241 (48.8)
Side door aperture width	935 (36.8)	935 (36.8)
Rear door aperture height	1220 (48.0)	1220 (48.0)
Rear door aperture width	1282 (50.5)	1282 (50.5)
Loading height - Maximum	613 (24.1)	633 (24.9)
Loading height - Minimum	544 (21.4)	600 (23.6)
Loadspace Volumes cu.m (cu.ft.)		
Panel Van	5.3 (187.2)	6.1 (215.4)
Panel Van with load-through facility	5.8 (204.8)	6.6 (233.1)
Doublecab	3.2 (113.0)	4.0 (141.3)
Doublecab with folding bulkhead	4.7 (166.0)	5.5 (194.2)





Vivaro-e is the same dimensions as Vivaro with following differences only:

- Ground clearance + 20 mm versus diesel models
- Loading sill height @ kerbweight is similar to diesel models
- Loading sill height @ GVW + 20 mm versus diesel models

### Accessories

Safety	Total (exc. VAT)
Safety kit (first aid kit, hi-vis vest and	
warning triangle)	£13
Warning triangle	£8
First aid kit	£13
Hi-vis safety vest	
– Adult	£4
- Child 3-6 years (42cm)	£3
– Child 7-12 years (52cm)	£3
Emergency seat belt cutter and ham	mer £16
Philips ADR620 dash cam	£91
Front parking sensors	£325
Rear parking sensors	£339
Front foglight kit	£460
Alarm system <sup>1</sup>	£381
Anti-lift module for alarm system	£120
VHF volumetric sensor for alarm syst	em £139
Fire extinguisher with strap	
– 1kg	£19
– 2kg	£27
Comfort	
Fragrance diffuser	£20
Fragrance cartridge	£15
Front wind deflectors	£69
Cup holder organisers	£7-8
Smokers pack	£44
USB Charger - 2 front and 2 rear port	s £23
Practical	
All weather rubber front floor mat	£71
Seat covers	
- Driver seat and single passenger se	at £146
Splash guards (set of 2) – Front	£53
	£56
Splash guards (set of 2) – Rear <sup>2</sup> Rear bumper protector <sup>2</sup>	

Interior protection	Total (exc. VAT)
Wooden floor protection - 2 sliding	doors
– L1	£288
– L2	£299
– L3	£322
Wooden interior side protection – 2	sliding doors
– L1	£324
– L2	£369
– L3	£382
Wooden wheel arch protection	
– L1/L2/L3	£86
Premium wooden floor protection	
- 2 sliding doors	
– L1	£304
– L2	£333
– L3	£371
Premium wooden interior side prote	ection
– 2 sliding doors	
– L1	£376
– L2	£388
– L3	£452
Premium wooden wheel arch protection	
– L1/L2/L3	£98
Polypro floor protection - 2 sliding of	
– L1	£362
– L2	£391
– L3	£429
Polypro Interior side protection – 2 s	_
– L1	£376
- L2	£388
– L3	£452
Polypro wheel arch protection	
– L1/L2/L3	£98

Transport solutions	Total (exc. VAT)
Aluminium roof bar single (2 or 3 need	led) £125
Steel roof rack	
– L1	£1,078
– L2	£1,160
– L3	£1,244
Aluminium roof rack	
– L1	£1,522
– L2	£1,693
– L3	£1,792
Rear door aluminium ladder	£271
Roof carriers	
Thule ladder tilt 311	£511
Thule ladder holder 330	£119
Thule ladder roller 335	£55
Thule front load stop system (side pro	files) £130
Thule front load stop system 321 (fron	t) £83
Thule ratchet tie down strap	£14
Thule fold down load stop 315	£52
Thule square bar adapter	£18
Towing	
Tow bar with removable tow ball <sup>3</sup>	£392
Tow bar with removable swan's neck	
tow ball <sup>3</sup>	£276
Tow bar without tow ball <sup>3</sup>	£276

Style	Total (exc. VAT)
5 speed gear lever knob  – Black chrome/black leather  – Chrome/black leather  6 speed gear lever knob  – Satin chrome	£63 £63 £58
Electric	
Mode 2 emergency charging cable (Type G - UK domestic plug) Mode 3 charging cable - 7.4kW - 11kW - 22kW Cable bag Mode 2 universal charger UK kit (22k) Accessories for universal charger - Wall bracket	£487 £276 £309 £365 £41 W) £1,296
- Bag	£54
- Safety lock	£17
- Adapter type 2	£265
<ul><li>Adapter type 3c</li><li>Adapter (various)</li></ul>	£298 £100
reaptor (various)	2100

Vivaro Model Year 2022A

## **Glossary of Terms**

### **Plated weight**

The maximum weight to which a vehicle or an axle may be loaded, determined either by the design of the components or by legislation. All commercial vehicles must carry a manufacturer's 'plate' showing the vehicle and axle gross 'plated weights'. It is an offence to drive a vehicle in a condition where any of these weights are exceeded.

### **Minimum Mass**

Minimum Mass ('Mass in running order' on Certificate of Conformity and 'Mass in Service' on V5C form) is defined according to European Type Approval and include all fluids, tools and 90% fuel load. It is minimum mass for this variant and does not consider local specification/trim or deletable options (specific to Movano). Weights are also subject to manufacturing tolerances (EU Legislation allows 5% tolerance).

### **Gross Vehicle Weight (GVW)**

The total permissible weight of a vehicle including payload and passengers, as shown on the manufacturer's plate.

### **Gross Combination Weight (GCW)**

The maximum permissible weight of a vehicle, including payload and passengers, combined with the total weight of any trailer it is towing. The maximum GCW weight limit is quoted on the vehicle plate and must not be exceeded.

### **Payload**

The total permissible weight that can be carried without exceeding the vehicle's plated weight. Payload do not include driver but do take into consideration specification/trim level:

Weights are also subject to manufacturing tolerances (EU Legislation allows 5% tolerance). Payload does not consider any additional options that a customer may order.

### **Roof loads**

 Vivaro roof load should not exceed 170kg including the weight of the roof rack/carrier

### Maximum towing weight

The maximum weight of any trailer and its load which may be towed within the limit of the vehicle's plated Gross Combination Weight (GCW). It is based on the ability of the vehicle – at full GCW – to restart on a 12% gradient, which is approximately 1 in 8.3, at sea level. At altitudes above 1500 metres, the engine output may drop with a corresponding reduction in towing capability. It is the operator's responsibility to ensure that the trailer noseweight does not cause the rear axle plated weight of the towing vehicle to be exceeded.

Always fit Vauxhall towing attachments and accessories available from your Vauxhall Commercial Vehicle Retailer. They are designed specifically for Vauxhall models and carry a 12-month warranty.

#### Conversions

A new conversion portal has been introduced. This significantly improves the transparency and response of all communication with body-builders, and converters: converters-and-groupe-psa.com

This website contains complete technical guidelines necessary to convert Vauxhall commercial vehicles – Combo (K9), Vivaro (K0) and Movano (X62). All vital and fundamental information is now located in one place:

- Conversion Guidelines
- Technical Data
- 3D CAD (coming)
- WLTP guidance
- Body shell ordering

Additionally there is a new Q&A service for technical questions, and the new conversion approval process will also be managed through this portal.

Any converter of Vauxhall product should create an account on this portal including those using IVA as approval process. In fact WLTP will make this necessary. Commercial Vehicle Categories
Differences between M1/N1 and M2/
N2 (Vehicles with GVW above 3500kg)

Category M: Passenger carriers

Category M1: Vehicles designed and constructed for the carriage of passengers and comprising no more than eight seats in addition to the driver's seat.

Category M2: Vehicles designed and constructed for the carriage of passengers, comprising more than eight seats in addition to the driver's seat, and having a maximum mass not exceeding 5 tonnes.

Category N: Goods vehicles

Category N1: Vehicles designed and constructed for the carriage of goods and having a maximum mass not exceeding 3.5 tonnes.

Category N2: Vehicles designed and constructed for the carriage of goods and having a maximum mass exceeding 3.5 tonnes but not exceeding 12 tonnes.

Specific differences, all M2/N2 require the following:

**Speed limiter:** All M2/N2 vehicles are legally required to be speed limited. M2 to 62mph and N2 to 56mph.

## **Glossary of Terms**

Driver licence: Commercial vehicles with GVW greater than 3.5 tonnes have different license requirements. For any new drivers C1 category is necessary. Under some circumstances (social purposes for a non-commercial body) it is possible to drive a minibus without a D1 entitlement (Minibus) however eligibility for this exemption should be confirmed with DVSA.

**Driver CPC:** Driver Certificate of Professional Competence mandates 35 hours of periodic training every 5 years to maintain licence (from September 2014).

Tachograph: It is a legal requirement to administer the activities of drivers subject to the EU or AETR drivers' hours rules, and also record the vehicle's speed, distance and time. A Smart Card is required for digital tachograph and these are available from the DVLA. The tachograph of a new vehicle must be calibrated within two weeks of first registration.

Operator's Licence: This may also be required to ensure that vehicles are kept safe and in good condition at all times. Specifically for M2, PSV (public service vehicle) operator's licence is required. Exemptions in some circumstances may be permitted but this should always be confirmed with DVSA.

MOT Testing: M2/N2 must be tested each year, and vehicle presented with a completed Certificate of Conformity (CoC). This is available from Vauxhall (regdata@gm.com) or from converter in case of second-stage conversion.

### **Conversions - WLTP**

There is a mandatory  $CO_2$  target that comes into effect in 2020. There are specific targets for both cars and light commercial vehicles. With respect to LCVs, Vauxhall will be responsible for the  $CO_2$  of complete converted vehicle, and defined Maxi-Pollutant Values must be respected.

These values are:

- Mass in Running Order (kg)
- Frontal Surface (m²)
- Rolling Resistance Coefficient of tyres (kg/t)
- Air Inlet Surface to cool the engine (dm²)

Conversion Guidelines; Maxi-Pollutant Values and links to CO<sub>2</sub> calculator can all be found on the converter portal at converters-and-groupe-psa.com

Second-stage conversions based on a Euro 6D TEMP engine cannot be registered unless they have passed the CO<sub>2</sub> calculator. If Maxi-Pollutant values are not followed, then CO<sub>2</sub> calculation will fail and converted vehicle cannot be registered. It would be necessary then to change the conversion.

### **Further Information**

### Vauxhall on-the-road recommended retail prices (RRP)

To eliminate uncertainty about hidden costs incurred when buying a new commercial vehicle, Vauxhall publishes on-the-road prices and these are shown in the pricing tables within this price guide. The prices shown are manufacturer's recommended retail prices (RRP) unless otherwise stated, exclusive of VAT (currently at a rate of 20% which may be payable). These prices include the recommended cost of number plates, delivery to a Vauxhall Retailer of £583.33 (£700.00 including VAT), 12 months' Government Vehicle Excise Duty\* and the DVLA new vehicle first registration fee of £55.00\*.

Please note: The RRP does not include fuel supplied by the Retailer, motor insurance or any other goods or services supplied by agreement between the Retailer and customer.

### **Price protection**

Order a new Vauxhall for build in the current model year (as confirmed by your Retailer) for delivery no more than three months in advance and the price you are quoted is the price you pay. This is irrespective of any subsequent price rises between placing your order and delivery of your new car, but you must take delivery as soon as the car is available.

Please note: Price protection does not apply to electric/hybrid models. Vauxhall Motors Limited is not liable for price adjustments caused by Government changes in the rate of VAT (currently 20%), Vehicle Excise Duty, DVLA new vehicle first registration fee or by any other applicable legislation or regulations.

### In the event of an accident...

Vauxhall Accident Management helps keep you mobile following an accident. Benefits include vehicle recovery, Vauxhall-approved repairs and contacting your insurer. For more details, visit vauxhall.co.uk/AccidentManagement

### **Vehicle Excise Duty**

The amount of Vehicle Excise Duty (road fund licence) payable on new commercial vehicles varies depending on gross vehicle weight (GVW) and European standard emissions compliance, as shown below\*.

Up to 3500kg GVW	£275.00
Over 3500kg GVW	£165.00

<sup>\*</sup>Correct at time of publication.

### **Customer Care Commitment**

For added peace of mind, Vauxhall has an innovative Customer Care Commitment\*\* that offers the following:

- Three-year vehicle warranty consisting of a oneyear/unlimited mileage manufacturer's warranty and a second and third year manufacturer's warranty with a 60,000 miles limitation
- Vauxhall Assistance for 12 months from first registration
- Five years' body panel anti-perforation warranty

#### **Vauxhall Assistance**

Vauxhall Assistance is provided Automatically with every new Vauxhall Commercial Vehicle for 12 months from first registration and covers everything from accidents, mechanical breakdown to flat tyres. With Vauxhall Assistance help is literally just a free<sup>†</sup> phone call away, 24 hours a day, 365 days a year!

<sup>†</sup>Mobile phone users will be charged at their standard tariff.

### **Vauxhall Extended Warranty**

For complete peace of mind Vauxhall offers an extended warranty that can be purchased on an annual basis following the expiry of the original new vehicle warranty. It covers most mechanical

and electrical components. Terms and conditions apply, for further details please contact your local Vauxhall Retailer.

### **Protecting the environment**

Our products are increasingly winning environmental awards, both through the use of more recycled materials and by becoming cleaner and more efficient. For information on Vauxhall's efforts to achieve an environmentally sustainable future, including information on Design for Recycling, take-back of End-of-Life Vehicles (ELVs), and the recycling of ELVs, see vauxhall.co.uk/recycling

### **Van Business Centres**

Keeping your van on the road. We know how important your van is to you, that's why we're geared up to minimise your downtime.

Our nationwide Van Business Centres provide fast, convenient value for money servicing, repairs and MOTs.

- All work is carried out by Vauxhall trained technicians using only genuine parts
- No appointments are required for diagnosis and we offer a 'while you wait' service

We have all the expertise required and will spare no effort to get you back in business as soon as possible.

### Vauxhall Service Plan

Vauxhall Retailers offer a great service for owners of all Vauxhall vehicles. Value for money, regular offers and free check-ups, combined with the peace of mind that comes from using Vauxhall-trained technicians and genuine parts, help keep your vehicle in peak condition at all times. Every Vauxhall Retailer supports our customer promise:

### We are Vauxhall experts

- Fully Vauxhall-trained technicians
- We use Vauxhall approved diagnostic equipment and specialist tools
- Full access to Vauxhall repair databases and technical centres

### We are transparent

 Our invoicing will clearly set out the work at the price agreed with no hidden extras

### We are never beaten on price

• We will match any written like for like service/ repair quote from a local<sup>††</sup> competitor using genuine repair methods and parts

### We are convenient

- Flexible booking times to suit you
- 'One-stop shop' for every type of Vauxhall service
- While you wait facility on stocked tyres, batteries and exhausts
- Free courtesy vehicle or local collection with annual services and warranty work

### We are thorough

- 25 point safety check with any workshop visit
- No obligation advice on essential and nonessential work
- Free check for safety enhancements and upgrades to your vehicle and software
- Free 'Wash and Vac' with every annual service
- Free fitting of wipers and external bulbs with annual services

<sup>††</sup>A radius of five miles/20 minutes from your Vauxhall Retailer.

#### For more product information

For further information on the Vauxhall range or location of your nearest Vauxhall Retailer please call **0345 600 1500**. Alternatively, details can be found on our website at vauxhall.co.uk

<sup>\*\*</sup>Warranty is only on vehicles sourced from Vauxhall Motors Limited. Terms and conditions apply – please see your Vauxhall Retailer for details.

For more information call **0345** 600 1500

Discover the full Vauxhall range at vauxhall.co.uk

Join us online

The invoice price, including delivery to Retailer, factory-fitted options, accessories fitted by the Retailer and number plates, is subject to VAT. Some feature descriptions in this guide may refer to, and some illustrations may show, optional equipment not included in the standard delivery. The information contained in this guide was accurate at the time of publication. We reserve the right to make changes in design and equipment. Please note that Vauxhall Retailers are not the agents of Vauxhall Motors Limited and are not authorised to bind Vauxhall Motors Limited by any specific or implied undertaking or representation. It is advisable to ensure that your motor insurance policy provides adequate cover for additional fitted options and accessories. The colours in this guide are only approximate actual colours. Illustrated optional equipment is available at extra charge. Availability, technical features and equipment provided on our vehicles can vary by model. For precise information on the equipment provided on our vehicles, please contact your local Vauxhall Retailer.





## Contents To find the information you want use the links below to navigate around the guide:

Choose Your Body Variant	Fuel Economy and Emissions	Movano-e Specifications
Range Highlights	Options	Glossary of Terms
Models	Exterior Colours	Further Information
Prices and Weights	Wheels and Tyres	

## **Choose Your Body Variant**

### Panel Van – L2 models





L2 H1 F3500

L2 H2 F3500

### Panel Van - L3 models







L3 H2 F3500

L3 H2 F3500/F3500 Heavy

L3 H3 F3500

### Panel Van - L4 models







L4 H2 F3500

L4 H2 F3500 Heavy/F4000 Heavy

L4 H3 F3500 Heavy

**Crew Cab** 

**Chassis Cab** 







L2 H1 F3500

L3 H1 F3500

L3 H1 F3500

## New Movano Range Highlights

### **Edition**

### Standard features include:

- Radio
- AM/FM/DAB digital radio
- Bluetooth®
- USB connection
- Roof mounted aerial
- Vauxhall Connect
- 15-inch steel wheels with centre caps (3500 models)
- 16-inch steel wheels with centre caps (3500 Heavy/4000 models)
- Full-size spare wheel
- Side-repeat indicators
- Steering wheel mounted controls
- Steering column adjustable for reach
- Electronic cruise control with speed limiter
- Electrically adjustable/heated door mirrors with twin lenses
- Manually foldable door mirrors
- Electrically operated front windows
- Nearside sliding side-access door
- Twin unglazed rear doors
- Driver's airbag
- Electronic stability programme
- Remote control security alarm system
- Hill start assist
- Full-height steel bulkhead
- Daytime running lights
- Remote control central deadlocking
- Six-way adjustable driver's seat
- Dual passenger's bench seat
- Seatbelt unfastened warning
- Two cupholders/phone storage
- 12-volt accessory socket in cabin

### New Movano-e Dynamic/Dynamic

### **Features over Edition models:**

- Satellite Navigation system
- 5-inch colour touchscreen
- USB charger
- Air conditioning
- Rear parking distance sensors
- Glovebox including air-conditioning cooling functionality
- Document holder

### **Edition Chassis/Chassis Crew Cab**


Chassis Cab and Chassis Crew Cab models provide the perfect base for the forthcoming factory-backed conversions due to be announced in Q4: Tipper, Dropside, Luton Van and Curtainsider. They also provide an excellent base for a wide variety of specialist body conversions

### **Chassis Crew Cabs additionally feature:**

 Four passenger rear bench seat with underseat storage

**Please note:** Movano-e Dynamic models do not include Vauxhall Connect.

## New Movano-e Dynamic



### **Dynamic OTR from £55,723.33\***

### Infotainment:

- Satellite Navigation system
- 5-inch colour touchscreen
- AM/FM/DAB digital radio
- Bluetooth®
- USB connection/charger
- Roof mounted aerial

### Interior convenience/styling:

- Air conditioning
- Six-way driver's seat with lumbar adjustment
- Driver's seat armrest
- Dual passenger's bench seat
- Glovebox including air-conditioning cooling functionality
- Document holder
- Electronic cruise control
- Speed limiter
- Steering wheel mounted controls
- Steering column adjustable for reach
- 12-volt accessory socket in cabin

### **Exterior convenience/styling:**

- Rear parking distance sensors
- Electrically adjustable/heated door mirrors with twin lenses
- Manually foldable door mirrors
- Electrically operated front windows
- Nearside sliding side-access door
- Twin unglazed rear doors
- 16-inch steel wheels with centre caps
- Full-size spare wheel
- Side-repeat indicators

### Safety/security:

- Remote control security alarm system
- Driver's airbag
- Electronic stability programme
- Hill start assist
- Full-height steel bulkhead
- Daytime running lights
- Remote control central deadlocking
- Seatbelt unfastened warning

**Please note:** Movano-e Dynamic models do not include Vauxhall Connect.

# New Movano Edition



### **Edition OTR from £32,388.33\***

### Infotainment:

- Radio
- AM/FM/DAB digital radio
- Bluetooth®
- USB connection
- Roof mounted aerial
- Vauxhall Connect

### Interior convenience/styling:

- Six-way adjustable driver's seat
- Dual passenger's bench seat
- Electronic cruise control
- Steering wheel mounted controls
- Steering column adjustable for reach
- Two cupholders/phone storage
- 12-volt accessory sockets in cabin/load area

### **Exterior convenience/styling:**

- Electrically adjustable/heated door mirrors with twin lenses
- Manually foldable door mirrors
- Electrically operated front windows
- Nearside sliding side-access door
- Twin unglazed rear doors
- 15-inch steel wheels with centre caps (3500 models)
- 16-inch steel wheels with centre caps (3500 Heavy/4000 models)
- Full-size spare wheel
- Side-repeat indicators

### Safety/security:

- Remote control security alarm system
- Driver's airbag
- Electronic stability programme
- Hill start assist
- Full-height steel bulkhead
- Daytime running lights
- Remote control central deadlocking
- Seatbelt unfastened warning


**Chassis Crew Cab** 

OTR from £29,458.33\*

### **Chassis Crew Cabs additionally feature:**

 Four passenger rear bench seat with underseat storage

## New Movano Dynamic



### **Dynamic OTR from £34,218.33\***

### Infotainment:

- Satellite Navigation system
- 5-inch colour touchscreen
- AM/FM/DAB digital radio
- Bluetooth®
- USB connection/charger
- Roof mounted aerial
- Vauxhall Connect

### Interior convenience/styling:

- Air conditioning
- Six-way driver's seat with lumbar adjustment
- Driver's seat armrest
- Dual passenger's bench seat
- Glovebox including air-conditioning cooling functionality
- Document holder
- Electronic cruise control
- Speed limiter
- Steering wheel mounted controls
- Steering column adjustable for reach
- Two cupholders/phone storage
- 12-volt accessory sockets in cabin/load area

### **Exterior convenience/styling:**

- Rear parking distance sensors
- Electrically adjustable/heated door mirrors with twin lenses
- Manually foldable door mirrors
- Electrically operated front windows
- Nearside sliding side-access door
- Twin unglazed rear doors
- 15-inch steel wheels with centre caps (3500 models)
- 16-inch steel wheels with centre caps (3500 Heavy/4000 models)
- Full-size spare wheel
- Side-repeat indicators

### Safety/security:

- Remote control security alarm system
- Driver's airbag
- Electronic stability programme
- Hill start assist
- Full-height steel bulkhead
- Daytime running lights
- Remote control central deadlocking
- Seatbelt unfastened warning

## New Movano-e Panel Van Prices/Weights (Provisional data)

		Oudevable		Maximum	Gross Vehicle	Plated weights (kg)		Price (£) exc. VAT	On-the-road RRP before PiVG (£) exc. VAT	On-the-road RRP after PiVG (£) exc. VAT
		Minimum Mass (kg)*	indicative payload (kg)*	Weights (GVW) (kg)	Front axle	Rear axle				
L3 H2 FWD Dynamic Panel Van										
3500 90kW (120PS) auto Heavy – 70kWh battery	XG05 9DQ1	IM5L G02	2760	710	3500	2100	2400	61,085.00	61,723.33	55,723.33
L4 H2 FWD Dynamic Panel Van										
3500 90kW (120PS) auto Heavy – 70kWh battery	XG05 9DQ1	IM7K G02	2855	665	3500	2100	2400	61,985.00	62,623.33	56,623.33

Please note: On-the-road recommended retail prices (RRP) include number plates and delivery to Retailer of £583.33 exc. VAT (£700.00 inc. VAT) and new vehicle first registration fee of £55.00 (correct at time of publication). Excludes fuel and insurance. Price has been calculated using manufacturer estimates and includes an OZEV grant of up to £6,000.00 which has been deducted from the price of the vehicle (OZEV Grant not available in the Isle of Man). New Movano-e is expected to be a qualifying model for this grant subject to acceptance by OZEV. Please check with your Retailer for latest status. The grant is a government incentive and is subject to withdrawal prior to delivery of your vehicle. Retailers may be required to place a deposit when placing your order with your supplying Retailer. In the event of a price change, deposit refunds will be governed by your supplying Retailer.

\*For definitions please refer to Glossary of Terms. Gross plated weights (including axle weights) quoted on the vehicle plate are to UK plated weight specification and must never be exceeded.

Movano-e is not covered by our Price Protection Guarantee. See 'Further Information' page for details.

## New Movano Panel Van Prices/Weights (Provisional data)

			Na	Maximum	Gross Vehicle	Plated we	eights (kg)	Towing	Plated Gross		On-the-road
	Model/ Pack Code	Orderable Option Code	Minimum Mass (kg)*	indicative payload (kg)*	Weights (GVW) (kg)	Front axle	Rear axle	weights (kg) Braked	Combination Weights (GCW) (kg)	Price (£) exc. VAT	RRP (£) exc. VAT
L2 H1 FWD Edition Panel Van Euro 6D (6.3)											
3500 2.2 (140PS) Turbo D	XA05 PQ61	IM3F G01	2133	1570	3500	1870	2000	2500	6000	31,475.00	32,388.33
L2 H2 FWD Edition Panel Van Euro 6D (6.3)											
3500 2.2 (140PS) Turbo D S/S	XA05 PQ61	IM3K G01	2138	1545	3500	1870	2000	2500	6000	32,275.00	33,188.33
L2 H2 FWD Dynamic Panel Van Euro 6D (6.3)											
3500 2.2 (140PS) Turbo D S/S	XA05 PQ61	IM3K G02	2138	1545	3500	1870	2000	2500	6000	33,305.00	34,218.33
L3 H2 FWD Edition Panel Van Euro 6D (6.3)											
3500 2.2 (140PS) Turbo D S/S	XA05 PQ61	IM5K G01	2188	1495	3500	1870	2000	2500	6000	33,075.00	33,988.33
3500 2.2 (140PS) Turbo D S/S Heavy	XA05 PQ61	IM5L G01	2228	1455	3500	2100	2400	3000	6500	33,375.00	34,288.33
L3 H2 FWD Dynamic Panel Van Euro 6D (6.3)											
3500 2.2 (140PS) Turbo D S/S	XA05 PQ61	IM5K G02	2188	1495	3500	1870	2000	2500	6000	34,105.00	35,018.33
3500 2.2 (140PS) Turbo D S/S Heavy	XA05 PQ61	IM5L G02	2228	1455	3500	2100	2400	3000	6500	34,405.00	35,318.33
3500 2.2 (165PS) Turbo D S/S	XA05 PR61	IM5K G02	2188	1495	3500	1870	2000	2500	6000	35,015.00	35,928.33
L3 H3 FWD Edition Panel Van Euro 6D (6.3)											
3500 2.2 (140PS) Turbo D S/S	XA05 PQ61	IM5N G01	2213	1470	3500	1870	2000	2500	6000	33,875.00	34,788.33
L3 H3 FWD Dynamic Panel Van Euro 6D (6.3)											
3500 2.2 (140PS) Turbo D S/S	XA05 PQ61	IM5N G02	2213	1470	3500	1870	2000	2500	6000	34,905.00	35,818.33
L4 H2 FWD Dynamic Panel Van Euro 6D (6.3)											
3500 2.2 (140PS) Turbo D S/S Heavy	XA05 PQ61	IM7L G02	2273	1410	3500	2100	2400	3000	6500	35,205.00	36,118.33
4000 2.2 (140PS) Turbo D S/S Heavy	XA05 PQ61	IM7M G02	2273	1910	4000	2100	2400	2500	6500	36,565.00	37,368.33
L4 H3 FWD Dynamic Panel Van Euro 6D (6.3)											
3500 2.2 (140PS) Turbo D S/S Heavy	XA05 PQ61	IM7o G02	2303	1380	3500	2100	2400	3000	6500	36,005.00	36,918.33

## New Movano Chassis/Crew Cab Prices/Weights (Provisional data)

	Madal/	Maximum Gross Vehicle Plated weights (kg)	Towing	Plated Gross		On-the-road					
	Model/ Pack Code	Option Code		indicative payload (kg)*	Weights (GVW) (kg)	Front axle	Rear axle	weights (kg) Braked	Combination Weights (GCW) (kg)	Price (£) exc. VAT	RRP (£) exc. VAT
L2 H1 FWD Edition Chassis Cab Euro 6D (6.3)											
3500 2.2 (140PS) Turbo D S/S	XA03 PQ61	IM4F G01	1710	1790	3500	1850	2000	2500	6000	28,545.00	29,458.33
L3 H1 FWD Edition Chassis Cab Euro 6D (6.3)											
3500 2.2 (140PS) Turbo D S/S	XA03 PQ61	IM6F G01	1730	1770	3500	1850	2000	2500	6000	29,145.00	30,058.33
L3 H1 FWD Edition Crew Cab Euro 6D (6.3)											
3500 2.2 (140PS) Turbo D S/S	XA43 PQ61	IM6X G01	1945	1555	3500	1850	2000	2500	6000	30,395.00	31,308.33

## Fuel Economy and Emissions (Provisional data)

		conomy mpg 100km)#	CO <sub>2</sub> (g/km) <sup>#</sup>		
	Combined Low	Combined High	High	Low	
L2 H1 FWD Edition Panel Van Euro 6D (6.3)					
3500 2.2 (140PS) Turbo D	25.7 (11.0)	40.4 (7.0)	289	185	
L2 H2 FWD Edition Panel Van Euro 6D (6.3)					
3500 2.2 (140PS) Turbo D S/S	25.7 (11.0)	40.4 (7.0)	289	185	
L2 H2 FWD Dynamic Panel Van Euro 6D (6.3)					
3500 2.2 (140PS) Turbo D S/S	25.7 (11.0)	40.4 (7.0)	289	185	
L3 H2 FWD Edition Panel Van Euro 6D (6.3)					
3500 2.2 (140PS) Turbo D S/S	25.7 (11.0)	40.4 (7.0)	289	185	
3500 2.2 (140PS) Turbo D S/S Heavy	25.7 (11.0)	40.4 (7.0)	289	185	
L3 H2 FWD Dynamic Panel Van Euro 6D (6.3)					
3500 2.2 (140PS) Turbo D S/S	25.7 (11.0)	40.4 (7.0)	289	185	
3500 2.2 (140PS) Turbo D S/S Heavy	25.7 (11.0)	40.4 (7.0)	289	185	
3500 2.2 (165PS) Turbo D S/S	25.4 (11.1)	40.4 (7.0)	292	185	
L3 H3 FWD Edition Panel Van Euro 6D (6.3)					
3500 2.2 (140PS) Turbo D S/S	25.7 (11.0)	40.4 (7.0)	289	185	
L3 H3 FWD Dynamic Panel Van Euro 6D (6.3)					
3500 2.2 (140PS) Turbo D S/S	25.7 (11.0)	40.4 (7.0)	289	185	
L4 H2 FWD Dynamic Panel Van Euro 6D (6.3)					
3500 2.2 (140PS) Turbo D S/S Heavy	25.7 (11.0)	40.4 (7.0)	289	185	
4000 2.2 (140PS) Turbo D S/S Heavy	25.7 (11.0)	40.4 (7.0)	289	185	
L4 H3 FWD Dynamic Panel Van Euro 6D (6.3)					
3500 2.2 (140PS) Turbo D S/S Heavy	25.7 (11.0)	40.4 (7.0)	289	185	

S/S = Start/Stop.

#Figures shown are for comparison purposes and should only be compared to the fuel consumption and CO<sub>2</sub> values of other vehicles tested to the same technical standard. The fuel consumption achieved, and CO<sub>2</sub> produced, in real world conditions will depend upon a number of factors including, but not limited to: the accessories fitted (pre and post registration); variations in weather; driving styles and vehicle load. The WLTP (Worldwide Harmonised Light Vehicles Test Procedure) is used to measure fuel consumption and CO<sub>2</sub> figures. The CO<sub>2</sub> figures display a range to reflect the highest value for the highest emitting version with all available options added, through to a minimum value to represent the lowest emitting version in standard specification.

## Fuel Economy and Emissions (Provisional data)

		conomy mpg 100km)#	CO <sub>2</sub> (g/km) <sup>#</sup>			
	Combined Low	Combined High	High	Low		
L2 H1 FWD Edition Chassis Cab Euro 6D (6.3)						
3500 2.2 (140PS) Turbo D S/S	20.2 (14.0)	39.4 (9.0)	366	237		
L3 H1 FWD Edition Chassis Cab Euro 6D (6.3)						
3500 2.2 (140PS) Turbo D S/S	20.2 (14.0)	39.4 (9.0)	366	237		
L3 H1 FWD Edition Crew Cab Euro 6D (6.3)						
3500 2.2 (140PS) Turbo D S/S	20.2 (14.0)	39.4 (9.0)	366	237		

## Options

**Model Specific Features/Options** 

ectri		_
OCTU	e m	
	C. III	

	Option code*	Dynamic	Edition	Dynamic
Option Packs				
Detection Pack - Blind spot detection/Rear traffic alert	UDQ	£200		£200
Road Assist Pack – Automatic emergency city braking/Lane keep assist/ High beam assist/Traffic sign recognition	XAIP	£850		£850
Safety Pack – Passenger airbag/Lane keep assist/Automatic emergency city braking	XAIN			tba
Safety and Security				
Driver and passenger airbag – Double passenger airbag (120I) with bench seat/ Single passenger airbag (60I) with single seat option	AK5	£180	£180	£180
Driver and front passengers' curtain and side-impact airbags	AJ7	£500		£500
Additional foldable key	ECB	tba	tba	tba
Speed limiter (choice of three: 56mph (90km/h), 62mph (100km/h) or 76mph (120km/h)) – Factory fitted speed-limiters which cannot be adjusted by driver	KYJ/KYK/KYS		£70	£70

## Options

Model Specific Features/Options

Electric model

	Option code*	Dynamic	Edition	Dynamic
Facia, instruments and controls				
Electronic smart tachograph	TGF	£450		£450
Interior				
Air conditioning for cab area (including glovebox)	C60		£700	
Overhead storage compartment	ВКР	£75		£75
Infotainment				
Satellite navigation system: Touchscreen/Digital radio/CD/MP3 player/Bluetooth®	U1T			
Mechanical				
CANbus interface box - Includes 220A generator	WRF	£140	£140	£140
Exterior				
Mudflaps – front and rear	Q8H	£80		£80
Rear parking distance sensors	UD7		£250	
Rear parking distance sensors and rear-view camera	UCI	£350		£350

## Options

**Model Specific Features/Options** 

**Electric model** 

	Option code*	Dynamic	Edition	Dynamic
Load area				
Sliding window for standard full-height steel bulkhead	AX9	£60	£60	£60
Offside sliding side-access door (right-hand side)	BSJ	£350	£350	£350
Glazing to nearside side-access sliding door (left-hand side)	BSB	£60	£60	£60
Glazed rear doors with heated rear windows and internal rear-view mirror	J1X	£250	£250	£250
Unglazed rear doors (270° opening)	EB2	£250	£250	£250
Towing				
Fixed tow bar	8P1			tba
Detachable tow bar	VQ9			tba

### **Exterior Colours**


### Icy White (10U)\*



Solid Rock Grey (GGL)\*
Two-coat metallic paint



Quartz Silver (G4i)\*\*
Two-coat metallic paint £650



Thunder Grey (GJD)\*\*
Solid £650



Iron Grey (GYM)\*\*
Two-coat metallic paint £650



## Wheels and Tyres

		Electric model		
	Option code	Dynamic	Edition	Dynamic
<ul> <li>15-inch steel wheels with centre caps (3500 models)</li> <li>215/70 R 15 tyres</li> <li>Full-size steel spare wheel</li> </ul>			•	
<ul> <li>16-inch steel wheels with centre caps (3500 Heavy models)</li> <li>215/75 R 16 tyres</li> <li>Full-size steel spare wheel</li> </ul>			•	
<ul> <li>15-inch steel wheels with full-diameter wheel trims (3500 models)</li> <li>215/70 R 15 tyres</li> <li>Full-size steel spare wheel</li> </ul>				•
<ul> <li>16-inch steel wheels with full-diameter wheel trims (3500 Heavy/4000 models)</li> <li>215/75 R 16 tyres</li> <li>Full-size steel spare wheel</li> </ul>		•		•
Emergency tyre inflation kit (in lieu of spare wheel)	tba	No-cost	No-cost	No-cost

## New Movano-e Specifications\*

### Single-speed electronic drive selector

As the motor is an all-electric single-speed drive unit, there is no need for multiple gears. Instead, the driver selects from the facia-mounted buttons the following:

- **D**: Drive
- N: Neutral
- **R**: Reverse

Digital display shown in rear-view mirror:

- Charge level of the drive battery in percentage
- The current (A), voltage (V) level on the drive battery
- 'Go green' on display screen at the start-up

Drivetrain	Movano-e				
CO <sub>2</sub> emissions	0g/km				
Maximum power kW/PS	90/120				
Maximum torque Nm/lb. ft.	350/258				
Maximum speed mph	75				
Transmission	Automatic electric drive with fixed gear ratio				
Service interval	12,500 miles/1 year (whichever comes sooner)				





The Movano-e is a battery electric vehicle requiring mains electricity for charging. Range data given has been determined according to WLTP test procedure methodology. The figures shown are intended for comparability purposes only and should only be compared to other vehicles tested to the same technical standard. The range you achieve under real world driving conditions will depend upon a number of factors, including but not limited to: the accessories fitted (pre and post registration); charging frequency; personal driving style; vehicle load and route characteristics; variations in weather; heating/air conditioning and battery condition. For more information, contact your local Vauxhall Retailer.

## New Movano-e Specifications\*

### Charging

Movano-e comes fitted with an 7.4kW on-board charger and mode 3 cable. An 22kW on-board charger will be available as an extra-cost option, timings to be advised.

Charging			
Supply	AC C	urrent	DC Current
	Wallbox 32amp Single-phase	Wallbox 16amp Three-phase	Rapid charge** 0-80%
	7.4kWh	22kWh <sup>†</sup>	50kWh
70kWh battery	12h	9h	1h

Battery	7.4kW on-board charger				
Battery energy kWh	70				
EV range (WLTP high)	139 miles				
Battery consumption (Combined low/high)	tba				
Battery warranty	8 years/100,000 miles/70% capacity				



The Movano-e is a battery electric vehicle requiring mains electricity for charging. Range data given has been determined according to WLTP test procedure methodology. The figures shown are intended for comparability purposes only and should only be compared to other vehicles tested to the same technical standard. The range you achieve under real world driving conditions will depend upon a number of factors, including but not limited to: the accessories fitted (pre and post registration); charging frequency; personal driving style; vehicle load and route characteristics; variations in weather; heating/air conditioning and battery condition. For more information, contact your local Vauxhall Retailer.

\*Provisional data. \*\*Rapid charging stations are widely available across the UK at various locations and their power rating varies, typically from 50kW. The charging time may vary according to the type and power of the charging station, the outside temperature at the charging point and the battery temperature. †With optional 22kWh on-board charger.

### **Glossary of Terms**

### **Plated weight**

The maximum weight to which a vehicle or an axle may be loaded, determined either by the design of the components or by legislation. All commercial vehicles must carry a manufacturer's 'plate' showing the vehicle and axle gross 'plated weights'. It is an offence to drive a vehicle in a condition where any of these weights are exceeded.

### **Minimum Mass**

Minimum Mass ('Mass in running order' on Certificate of Conformity and 'Mass in Service' on V5C form) is defined according to European Type Approval and include all fluids, tools and 90% fuel load. It is minimum mass for this variant and does not consider local specification/trim or deletable options (specific to Movano). Weights are also subject to manufacturing tolerances (EU Legislation allows 5% tolerance).

### **Gross Vehicle Weight (GVW)**

The total permissible weight of a vehicle including payload and passengers, as shown on the manufacturer's plate.

### **Gross Combination Weight (GCW)**

The maximum permissible weight of a vehicle, including payload and passengers, combined with the total weight of any trailer it is towing. The maximum GCW weight limit is quoted on the vehicle plate and must not be exceeded.

### **Payload**

The total permissible weight that can be carried without exceeding the vehicle's plated weight. Payload do not include driver but do take into consideration specification/trim level:

Weights are also subject to manufacturing tolerances (EU Legislation allows 5% tolerance). Payload does not consider any additional options that a customer may order.

### **Roof loads**

 Movano roof load should not exceed 150kg including the weight of the roof rack/carrier.

### Maximum towing weight

The maximum weight of any trailer and its load which may be towed within the limit of the vehicle's plated Gross Combination Weight (GCW). It is based on the ability of the vehicle – at full GCW – to restart on a 12% gradient, which is approximately 1 in 8.3, at sea level. At altitudes above 1500 metres, the engine output may drop with a corresponding reduction in towing capability. It is the operator's responsibility to ensure that the trailer noseweight does not cause the rear axle plated weight of the towing vehicle to be exceeded.

Always fit Vauxhall towing attachments and accessories available from your Vauxhall Commercial Vehicle Retailer. They are designed specifically for Vauxhall models and carry a 12-month warranty.

#### **Conversions**

A new conversion portal has been introduced. This significantly improves the transparency and response of all communication with body-builders, and converters: **converters-and-groupe-psa.com** 

This website contains complete technical guidelines necessary to convert Vauxhall commercial vehicles – Combo (K9), Vivaro (K0) and Movano (X62). All vital and fundamental information is now located in one place:

- Conversion Guidelines
- Technical Data
- 3D CAD (coming)
- WLTP guidance
- Body shell ordering

Additionally there is a new Q&A service for technical questions, and the new conversion approval process will also be managed through this portal.

Any converter of Vauxhall product should create an account on this portal including those using IVA as approval process. In fact WLTP will make this necessary. Commercial Vehicle Categories
Differences between M1/N1 and M2/
N2 (Vehicles with GVW above 3500kg)

Category M: Passenger carriers

Category M1: Vehicles designed and constructed for the carriage of passengers and comprising no more than eight seats in addition to the driver's seat.

Category M2: Vehicles designed and constructed for the carriage of passengers, comprising more than eight seats in addition to the driver's seat, and having a maximum mass not exceeding 5 tonnes.

Category N: Goods vehicles

Category N1: Vehicles designed and constructed for the carriage of goods and having a maximum mass not exceeding 3.5 tonnes.

Category N2: Vehicles designed and constructed for the carriage of goods and having a maximum mass exceeding 3.5 tonnes but not exceeding 12 tonnes.

Specific differences, all M2/N2 require the following:

**Speed limiter:** All M2/N2 vehicles are legally required to be speed limited. M2 to 62mph and N2 to 56mph.

## **Glossary of Terms**

Driver licence: Commercial vehicles with GVW greater than 3.5 tonnes have different license requirements. For any new drivers C1 category is necessary. Under some circumstances (social purposes for a non-commercial body) it is possible to drive a minibus without a D1 entitlement (Minibus) however eligibility for this exemption should be confirmed with DVSA.

**Driver CPC:** Driver Certificate of Professional Competence mandates 35 hours of periodic training every 5 years to maintain licence (from September 2014).

Tachograph: It is a legal requirement to administer the activities of drivers subject to the EU or AETR drivers' hours rules, and also record the vehicle's speed, distance and time. A Smart Card is required for digital tachograph and these are available from the DVLA. The tachograph of a new vehicle must be calibrated within two weeks of first registration.

Operator's Licence: This may also be required to ensure that vehicles are kept safe and in good condition at all times. Specifically for M2, PSV (public service vehicle) operator's licence is required. Exemptions in some circumstances may be permitted but this should always be confirmed with DVSA.

MOT Testing: M2/N2 must be tested each year, and vehicle presented with a completed Certificate of Conformity (CoC). This is available from Vauxhall (regdata@gm.com) or from converter in case of second-stage conversion.

### **Conversions – WLTP**

There is a mandatory  $CO_2$  target that comes into effect in 2020. There are specific targets for both cars and light commercial vehicles. With respect to LCVs, Vauxhall will be responsible for the  $CO_2$  of complete converted vehicle, and defined Maxi-Pollutant Values must be respected.

These values are:

- Mass in Running Order (kg)
- Frontal Surface (m²)
- Rolling Resistance Coefficient of tyres (kg/t)
- Air Inlet Surface to cool the engine (dm²)

Conversion Guidelines; Maxi-Pollutant Values and links to CO<sub>2</sub> calculator can all be found on the converter portal at converters-and-groupe-psa.com

Second-stage conversions based on a Euro 6D TEMP engine cannot be registered unless they have passed the CO<sub>2</sub> calculator. If Maxi-Pollutant values are not followed, then CO<sub>2</sub> calculation will fail and converted vehicle cannot be registered. It would be necessary then to change the conversion.

### **Further Information**

### Vauxhall on-the-road recommended retail prices (RRP)

To eliminate uncertainty about hidden costs incurred when buying a new commercial vehicle, Vauxhall publishes on-the-road prices and these are shown in the pricing tables within this price guide. The prices shown are manufacturer's recommended retail prices (RRP) unless otherwise stated, exclusive of VAT (currently at a rate of 20% which may be payable). These prices include the recommended cost of number plates, delivery to a Vauxhall Retailer of £583.33 (£700.00 including VAT), 12 months' Government Vehicle Excise Duty\* and the DVLA new vehicle first registration fee of £55.00\*.

Please note: The RRP does not include fuel supplied by the Retailer, motor insurance or any other goods or services supplied by agreement between the Retailer and customer.

### **Price protection**

Order a new Vauxhall for build in the current model year (as confirmed by your Retailer) for delivery no more than three months in advance and the price you are quoted is the price you pay. This is irrespective of any subsequent price rises between placing your order and delivery of your new car, but you must take delivery as soon as the car is available.

Please note: Price protection does not apply to electric/hybrid models. Vauxhall Motors Limited is not liable for price adjustments caused by Government changes in the rate of VAT (currently 20%), Vehicle Excise Duty, DVLA new vehicle first registration fee or by any other applicable legislation or regulations.

### In the event of an accident...

Vauxhall Accident Management helps keep you mobile following an accident. Benefits include vehicle recovery, Vauxhall-approved repairs and contacting your insurer. For more details, visit vauxhall.co.uk/AccidentManagement

### **Vehicle Excise Duty**

The amount of Vehicle Excise Duty (road fund licence) payable on new commercial vehicles varies depending on gross vehicle weight (GVW) and European standard emissions compliance, as shown below\*.

Up to 3500kg GVW	£275.00
Over 3500kg GVW	£165.00

<sup>\*</sup>Correct at time of publication.

### **Customer Care Commitment**

For added peace of mind, Vauxhall has an innovative Customer Care Commitment\*\* that offers the following:

- Three-year vehicle warranty consisting of a oneyear/unlimited mileage manufacturer's warranty and a second and third year manufacturer's warranty with a 100,000 miles limitation
- Vauxhall Assistance for 12 months from first registration
- Five years' body panel anti-perforation warranty

### **Vauxhall Assistance**

Vauxhall Assistance is provided Automatically with every new Vauxhall Commercial Vehicle for 12 months from first registration and covers everything from accidents, mechanical breakdown to flat tyres. With Vauxhall Assistance help is literally just a free<sup>†</sup> phone call away, 24 hours a day, 365 days a year!

<sup>†</sup>Mobile phone users will be charged at their standard tariff.

### **Vauxhall Extended Warranty**

For complete peace of mind Vauxhall offers an extended warranty that can be purchased on an annual basis following the expiry of the original new vehicle warranty. It covers most mechanical

and electrical components. Terms and conditions apply, for further details please contact your local Vauxhall Retailer.

### **Protecting the environment**

Our products are increasingly winning environmental awards, both through the use of more recycled materials and by becoming cleaner and more efficient. For information on Vauxhall's efforts to achieve an environmentally sustainable future, including information on Design for Recycling, take-back of End-of-Life Vehicles (ELVs), and the recycling of ELVs, see vauxhall.co.uk/recycling

### **Van Business Centres**

Keeping your van on the road. We know how important your van is to you, that's why we're geared up to minimise your downtime.

Our nationwide Van Business Centres provide fast, convenient value for money servicing, repairs and MOTs.

- All work is carried out by Vauxhall trained technicians using only genuine parts
- No appointments are required for diagnosis and we offer a 'while you wait' service

We have all the expertise required and will spare no effort to get you back in business as soon as possible.

### **Vauxhall Service Plan**

Vauxhall Retailers offer a great service for owners of all Vauxhall vehicles. Value for money, regular offers and free check-ups, combined with the peace of mind that comes from using Vauxhall-trained technicians and genuine parts, help keep your vehicle in peak condition at all times. Every Vauxhall Retailer supports our customer promise:

### We are Vauxhall experts

- Fully Vauxhall-trained technicians
- We use Vauxhall approved diagnostic equipment and specialist tools
- Full access to Vauxhall repair databases and technical centres

### We are transparent

 Our invoicing will clearly set out the work at the price agreed with no hidden extras

### We are never beaten on price

 We will match any written like for like service/ repair quote from a local<sup>††</sup> competitor using genuine repair methods and parts

### We are convenient

- Flexible booking times to suit you
- 'One-stop shop' for every type of Vauxhall service
- While you wait facility on stocked tyres, batteries and exhausts
- Free courtesy vehicle or local collection with annual services and warranty work

### We are thorough

- 25 point safety check with any workshop visit
- No obligation advice on essential and nonessential work
- Free check for safety enhancements and upgrades to your vehicle and software
- Free 'Wash and Vac' with every annual service
- Free fitting of wipers and external bulbs with annual services

<sup>††</sup>A radius of five miles/20 minutes from your Vauxhall Retailer.

### For more product information

For further information on the Vauxhall range or location of your nearest Vauxhall Retailer please call **0345 600 1500**. Alternatively, details can be found on our website at **vauxhall.co.uk** 

<sup>\*\*</sup>Warranty is only on vehicles sourced from Vauxhall Motors Limited. Terms and conditions apply – please see your Vauxhall Retailer for details.

For more information call **0345** 600 1500

Discover the full Vauxhall range at vauxhall.co.uk

Join us online

The invoice price, including delivery to Retailer, factory-fitted options, accessories fitted by the Retailer and number plates, is subject to VAT. Some feature descriptions in this guide may refer to, and some illustrations may show, optional equipment not included in the standard delivery. The information contained in this guide was accurate at the time of publication. We reserve the right to make changes in design and equipment. Please note that Vauxhall Retailers are not the agents of Vauxhall Motors Limited and are not authorised to bind Vauxhall Motors Limited by any specific or implied undertaking or representation. It is advisable to ensure that your motor insurance policy provides adequate cover for additional fitted options and accessories. The colours in this guide are only approximate actual colours. Illustrated optional equipment is available at extra charge. Availability, technical features and equipment provided on our vehicles can vary by model. For precise information on the equipment provided on our vehicles, please contact your local Vauxhall Retailer.



## Price and Specification Guide 7 July 2021 | Model Year 2021B



CONTENTS To find the information you want use the links below to navigate around the guide:

Range Highlights	Exterior Colours	Accessories
Prices and Weights	Wheels and Tyres	Glossary of Terms
Fuel Economy and Emissions	Specifications	Further Information
Features and Options	Dimensions and Capacities	

### MOVANO RANGE HIGHLIGHTS



### **EDITION PANEL VAN**

### Standard features include:

#### Infotainment:

- AM/FM/DAB digital radio CD/MP3 Player
- Bluetooth® connectivity
- USB audio connection with iPod control
- Two 15-watt speakers
- RDS with Traffic Programme

### Safety/security:

- Driver's airbag
- Height-adjustable outer front seatbelts
- Nearside blind spot/junction mirror (in front passenger sunvisor)
- Wide-angle mirror on driver's side
- Electronic stability programme with traction control
- Side wind assist
- Anti-lock braking system
- Full-height steel bulkhead
- Electronic engine deadlock immobiliser
- Remote control central door deadlocking with selective door locking
- Automatic lighting control with tunnel detection
- Internal lockable cargo doors
- Under-floor spare wheel storage Wind down only when rear doors opened

### Interior convenience/styling:

- Height-adjustable steering wheel
- Adjustable driver's seat with armrest
- Dual front passengers' bench seat
- 12-volt accessory socket
- Overhead storage shelf and 11L lidded glovebox
- Floor-mounted, load-securing eyes

### **Exterior convenience/styling:**

- Rain-sensitive windscreen wipers
- Electrically operated front windows
- Foldable electrically adjustable/ heated mirrors
- Easy access nearside sliding side-access door
- Unglazed rear doors

#### Mechanical:

- 80-litre fuel tank
- 26-litre AdBlue® tank
- 95Ah maintenance-free battery (105Ah on Tecshift models)
- 185A alternator



### **EDITION DOUBLECAB**

### **Features over Edition Panel Van:**

- Fixed windows to standard nearside sliding side-access door and opposite body panel
- Dual front passengers' multi-function office bench seat, featuring flat-folding backrest with twin drinks holders, flat work surface, swivelling tray and underseat storage
- Four-individually contoured rear seats
- Inertia-reel lap and diagonal seatbelts
- Padded head restraints
- Full-length tray under rear seat cushion
- Full-height ABS plastic bulkhead with window



### CHASSIS/CREW/ PLATFORM CAB MODELS

Chassis Cab, Crew Cab and Platform Cab models provide the perfect base for one of three factory-built conversions: Tipper, Dropside or Box Van. They also provide an excellent base for a wide variety of specialist body conversions.

### Chassis/Crew Cab:

- Box section chassis rails
- Wide top sections with built-in mounting points
- Rear under-run bar (4500 models only)
- Crew Cab models additionally feature a four passenger rear bench seat with underseat storage

#### **Platform Cab:**

Ideal for those conversions requiring a low floor and walk-through access from the cab.

### MOVANO PANEL VAN PRICES/WEIGHTS

			<b>N</b> 4		Plated we	eights (kg)		District Course		
	Pack Code	Minimum Mass (kg)*	Maximum indicative payload (kg)*	Gross Vehicle Weights (GVW) (kg)	Front axle	Rear axle	Towing weights (kg) Braked	Plated Gross Combination Weights (GCW) (kg)	Price (£) exc. VAT	On-the-road RRP (£) exc. VAT
L1 H1 FWD EDITION PANEL VAN EURO 6D	TEMP									
2800 2.3 (135PS) Turbo D	5D05 QJIB	1880	920	2800	1550	1650	2500	5300	29,285.00	30,198.33
3300 2.3 (135PS) Turbo D	5D05 QJIC	1880	1420	3300	1650	1900	2500	5800	30,535.00	31,448.33
3500 2.3 (135PS) Turbo D	5D05 QJID	1880	1620	3500	1850	2100	2500	6000	31,185.00	32,098.33
L1 H2 FWD EDITION PANEL VAN EURO 6D	TEMP									
2800 2.3 (135PS) Turbo D	5D05 QJIE	1902	898	2800	1550	1650	2500	5300	29,885.00	30,798.33
3300 2.3 (135PS) Turbo D	5D05 QJIF	1902	1398	3300	1650	1900	2500	5800	31,135.00	32,048.33
3500 2.3 (135PS) Turbo D	5D05 QJIG	1902	1598	3500	1850	2100	2500	6000	31,785.00	32,698.33
3500 2.3 (150PS) Turbo D S/S	5D05 Q96G	1902	1598	3500	1850	2100	2500	6000	32,895.00	33,808.33
L1 H2 FWD EDITION PANEL VAN EURO VIC	d									
3500 2.3 (145PS) Turbo D S/S**	5D05 QXIG	1880	1620	3500	1850	2100	2500	6000	32,295.00	33,208.33
L2 H2 FWD EDITION PANEL VAN EURO 6D	TEMP									
3300 2.3 (135PS) Turbo D	5D05 QJIH	1971	1329	3300	1700	1900	2500	5800	32,490.00	33,403.33
3500 2.3 (135PS) Turbo D	5D05 QJIJ	1971	1529	3500	1850	2100	2500	6000	33,140.00	34,053.33
3500 2.3 (135PS) Turbo D**	5D05 QMIJ	1971	1529	3500	1850	2100	2500	6000	33,140.00	34,053.33
3500 2.3 (150PS) Turbo D S/S	5D05 Q96J	1971	1529	3500	1850	2100	2500	6000	34,250.00	35,163.33
3500 2.3 (180PS) Turbo D S/S Tecshift	5D05 QBFJ	1974	1526	3500	1850	2100	2500	6000	36,375.00	37,288.33

#### S/S = Start/Stop.

Please note: On-the-road recommended retail prices (RRP) include number plates and delivery to Retailer of £583.33, 12 months' Vehicle Excise Duty and new vehicle first registration fee of £55.00. Excludes fuel and insurance.

Gross plated weights (including axle weights) quoted on the vehicle plate are to UK plated weight specification and must never be exceeded. Unbraked towing weight 750kg – all models.

\*For definitions please refer to Glossary of Terms. \*\*Special build only (refer to Glossary of Terms), contact your Retailer for details.

### MOVANO PANEL VAN PRICES/WEIGHTS

					Plated we	eights (kg)				
	Pack Code	Minimum Mass (kg)*	Maximum indicative payload (kg)*	Gross Vehicle Weights (GVW) (kg)	Front axle	Rear axle	Towing weights (kg) Braked	Plated Gross Combination Weights (GCW) (kg)	Price (£) exc. VAT	On-the-road RRP (£) exc. VAT
L2 H3 FWD EDITION PANEL VAN EURO 6D	TEMP									
3500 2.3 (135PS) Turbo D	5D05 QJIK	2000	1500	3500	1850	2100	2500	6000	33,840.00	34,753.33
3500 2.3 (150PS) Turbo D S/S	5D05 Q96K	2000	1500	3500	1850	2100	2500	6000	34,950.00	35,863.33
L3 H2 FWD EDITION PANEL VAN EURO 6D	TEMP									
3500 2.3 (135PS) Turbo D	5D05 QJIL	2069	1431	3500	1850	2100	2500	6000	33,840.00	34,753.33
3500 2.3 (135PS) Turbo D**	5D05 QMIL	2069	1431	3500	1850	2100	2500	6000	33,840.00	34,753.33
3500 2.3 (150PS) Turbo D S/S	5D05 Q96L	2069	1431	3500	1850	2100	2500	6000	34,950.00	35,863.33
L3 H3 FWD EDITION PANEL VAN EURO 6D	TEMP									
3500 2.3 (135PS) Turbo D	5D05 QJIQ	2076	1424	3500	1850	2100	2500	6000	34,540.00	35,453.33
3500 2.3 (150PS) Turbo D S/S	5D05 Q96Q	2076	1424	3500	1850	2100	2500	6000	35,650.00	36,563.33
L3 H2 RWD EDITION PANEL VAN EURO VId										
3500 2.3 (130PS) Turbo D	5D05 QWIM	2297	1203	3500	1850	2300	2500	6000	35,140.00	36,053.33
3500 DRW 2.3 (130PS) Turbo D	5D05 QWIN	2352	1148	3500	1850	2800	3000	6500	35,740.00	36,653.33
4500 DRW 2.3 (130PS) Turbo D Tacho	5D05 QWIP	2352	2148	4500	1850	3200	3000	7500	37,395.00	38,198.33
L3 H3 RWD EDITION PANEL VAN EURO VId										
3500 2.3 (130PS) Turbo D	5D05 QWIR	2315	1185	3500	1850	2300	2500	6000	35,840.00	36,753.33
3500 DRW 2.3 (130PS) Turbo D	5D05 QWIS	2375	1125	3500	1850	2800	3000	6500	36,440.00	37,353.33

Please note: On-the-road recommended retail prices (RRP) include number plates and delivery to Retailer of £583.33, 12 months' Vehicle Excise Duty and new vehicle first registration fee of £55.00. Excludes fuel and insurance. Gross plated weights (including axle weights) quoted on the vehicle plate are to UK plated weight specification and must never be exceeded. Unbraked towing weight 750kg – all models.

S/S = Start/Stop. DRW = Dual Rear Wheels.

<sup>\*</sup>For definitions please refer to Glossary of Terms. \*\*Special build only (refer to Glossary of Terms), contact your Retailer for details.

#### MOVANO PANEL VAN PRICES/WEIGHTS

					Plated we	eights (kg)				
	Pack Code	Minimum Mass (kg)*	Maximum indicative payload (kg)*	Gross Vehicle Weights (GVW) (kg)	Front axle	Rear axle	Towing weights (kg) Braked	Plated Gross Combination Weights (GCW) (kg)	Price (£) exc. VAT	On-the-road RRP (£) exc. VAT
L4 H2 RWD EDITION PANEL VAN EURO VId										
3500 2.3 (130PS) Turbo D	5D05 QWIY	2296	1204	3500	1850	2300	2500	6000	36,040.00	36,953.33
3500 DRW 2.3 (130PS) Turbo D	5D05 QWIU	2392	1108	3500	1850	2800	3000	6500	36,640.00	37,553.33
4500 DRW 2.3 (165PS) Turbo D S/S Tacho	5D05 QYIV	2392	2108	4500	1850	3200	3000	7500	40,655.00	41,458.33
L4 H3 RWD EDITION PANEL VAN EURO VId										
3500 2.3 (130PS) Turbo D	5D05 QWIZ	2343	1157	3500	1850	2300	2500	6000	36,740.00	37,653.33
3500 2.3 (145PS) Turbo D S/S	5D05 QXIZ	2343	1157	3500	1850	2300	2500	6000	37,850.00	38,763.33
3500 DRW 2.3 (130PS) Turbo D	5D05 QWIW	2463	1037	3500	1850	2800	3000	6500	37,340.00	38,253.33
4500 DRW 2.3 (165PS) Turbo D S/S Tacho	5D05 QYIX	2463	2037	4500	1850	3200	3000	7500	41,355.00	42,158.33

#### MOVANO DOUBLECAB PRICES/WEIGHTS

					Plated we	eights (kg)				
	Pack Code	Minimum Mass (kg)*	Maximum indicative payload (kg)*	Gross Vehicle Weights (GVW) (kg)	Front axle	Rear axle	Towing weights (kg) Braked	Plated Gross Combination Weights (GCW) (kg)	Price (£) exc. VAT	On-the-road RRP (£) exc. VAT
L2 H2 FWD EDITION DOUBLECAB EURO 6	D TEMP									
3500 2.3 (135PS) Turbo D	5DC5 QJIJ	2167	1333	3500	1850	2100	2500	6000	34,790.00	35,703.33
L3 H2 FWD EDITION DOUBLECAB EURO 6	D TEMP									
3500 2.3 (135PS) Turbo D	5DC5 QJIL	2262	1238	3500	1850	2100	2500	6000	35,490.00	36,403.33

#### MOVANO CHASSIS CAB PRICES/WEIGHTS

					Plated we	eights (kg)				
	Pack Code	Minimum Mass (kg)*	Maximum indicative payload (kg)*	Gross Vehicle Weights (GVW) (kg)	Front axle	Rear axle	Towing weights (kg) Braked	Plated Gross Combination Weights (GCW) (kg)	Price (£) exc. VAT	On-the-road RRF (£) exc. VAT
L2 H1 FWD CHASSIS CAB EURO 6D TEMP										
3500 2.3 (135PS) Turbo D	5D03 QMIE	1765	1735	3500	1850	2100	2500	6000	31,440.00	32,353.33
L3 H1 FWD CHASSIS CAB EURO 6D TEMP										
3500 2.3 (135PS) Turbo D	5D03 QMIL	1786	1714	3500	1850	2100	2500	6000	31,940.00	32,853.33
3500 2.3 (150PS) Turbo D S/S	5D03 QZIL	1786	1714	3500	1850	2100	2500	6000	33,050.00	33,963.33
L2 H1 RWD CHASSIS CAB EURO 6D TEMP										
3500 2.3 (130PS) Turbo D	5D03 QWIF	1878	1622	3500	1850	2300	2500	6000	32,740.00	33,653.33
3500 DRW 2.3 (130PS) Turbo D	5D03 QWIG	2058	1442	3500	1850	2800	3500	7000	33,355.00	34,268.33
4500 DRW 2.3 (165PS) Turbo D S/S Tacho	5D03 QYIH	2058	2442	4500	1850	3200	3000	7500	37,370.00	38,173.33
L3 H1 RWD CHASSIS CAB EURO VId										
3500 2.3 (130PS) Turbo D	5D03 QWIM	1928	1572	3500	1850	2300	2500	6000	33,240.00	34,153.33
3500 2.3 (145PS) Turbo D S/S	5D03 QXIM	1928	1572	3500	1850	2300	2500	6000	34,350.00	35,263.33
3500 DRW 2.3 (130PS) Turbo D	5D03 QWIN	2069	1431	3500	1850	2800	3500	7000	33,840.00	34,753.33
4500 DRW 2.3 (165PS) Turbo D S/S Tacho	5D03 QYIP	2069	2431	4500	1850	3200	3000	7500	37,855.00	38,658.33
L4 H1 RWD CHASSIS CAB EURO VId										
3500 DRW 2.3 (130PS) Turbo D	5D03 QWIU	2074	1426	3500	1850	2800	3500	7000	34,540.00	35,453.33
3500 DRW 2.3 (145PS) Turbo D S/S	5D03 QXIU	2074	1426	3500	1850	2800	3500	7000	35,650.00	36,563.33
4500 DRW 2.3 (165PS) Turbo D S/S Tacho	5D03 QYIV	2074	2426	4500	1850	3200	3000	7500	38,555.00	39,358.33

S/S = Start/Stop. DRW = Dual Rear Wheels.

Please note: On-the-road recommended retail prices (RRP) include number plates and delivery to Retailer of £583.33, 12 months' Vehicle Excise Duty and new vehicle first registration fee of £55.00. Excludes fuel and insurance.

All conversions must follow 'Vauxhall Converter Requirements' including recommended dimensional data, detailed within Part 1, available at: www.converters-and-groupe-psa.com. The weight of any fitted conversion body will have to be deducted from these figures to establish actual payload and is subject to correct weight distribution. Variations from the recommended dimensions or weights may affect the vehicle's overall centre of gravity and stability. From 29 April 2013 conversion of N1 vehicles was affected by changes to type approval – for further information refer to the VCA website (N2 vehicles were affected from 29 October 2014). For further information please contact conversions@vauxhall.co.uk

Gross plated weights (including axle weights) quoted on the vehicle plate are to UK plated weight specification and must never be exceeded. Unbraked towing weight 750kg - all models.

#### MOVANO CREW CAB PRICES/WEIGHTS

					Plated we	eights (kg)				
	Pack Code	Minimum Mass (kg)*	Maximum indicative payload (kg)*	Gross Vehicle Weights (GVW) (kg)	Front axle	Rear axle	Towing weights (kg) Braked	Plated Gross Combination Weights (GCW) (kg)	Price (£) exc. VAT	On-the-road RRP (£) exc. VAT
L2 H1 FWD CREW CAB EURO 6D TEMP										
3500 2.3 (135PS) Turbo D	5D43 QMIE	1949	1551	3500	1850	2100	2500	6000	32,340.00	33,253.33
L3 H1 FWD CREW CAB EURO 6D TEMP										
3500 2.3 (135PS) Turbo D	5D43 QMIL	1958	1542	3500	1850	2100	2500	6000	32,840.00	33,753.33
L3 H1 RWD CREW CAB EURO VId	·									
3500 2.3 (130PS) Turbo D	5D43 QWIM	2099	1401	3500	1850	2300	2500	6000	34,140.00	35,053.33
3500 DRW 2.3 (130PS) Turbo D	5D43 QWIN	2224	1276	3500	1850	2800	3500	7000	34,740.00	35,653.33
L4 H1 RWD CREW CAB EURO VId	·									
3500 2.3 (130PS) Turbo D	5D43 QWIU	2273	1227	3500	1850	2800	3500	7000	35,440.00	36,353.33

DRW = Dual Rear Wheels.

Please note: On-the-road recommended retail prices (RRP) include number plates and delivery to Retailer of £583.33, 12 months' Vehicle Excise Duty and new vehicle first registration fee of £55.00. Excludes fuel and insurance.

All conversions must follow 'Vauxhall Convertor Requirements' including recommended dimensional data, detailed within Part 1, available at: www.converters-and-groupe-psa.com. The weight of any fitted conversion body will have to be deducted from these figures to establish actual payload and is subject to correct weight distribution. Variations from the recommended dimensions or weights may affect the vehicle's overall centre of gravity and stability. From 29 April 2013 conversion of N1 vehicles was affected by changes to type approval – for further information refer to the VCA website (N2 vehicles were affected from 29 October 2014). For further information please contact conversions@vauxhall.co.uk

Gross plated weights (including axle weights) quoted on the vehicle plate are to UK plated weight specification and must never be exceeded. Unbraked towing weight 750kg - all models.

#### MOVANO PLATFORM CAB PRICES/WEIGHTS

					Plated we	eights (kg)				
	Pack Code	Minimum Mass (kg)*	Maximum indicative payload (kg)*	Gross Vehicle Weights (GVW) (kg)	Front axle	Rear axle	Towing weights (kg) Braked	Plated Gross Combination Weights (GCW) (kg)	Price (£) exc. VAT	On-the-road RRP (£) exc. VAT
L3 H1 FWD PLATFORM CAB EURO 6D TEMP										
3500 2.3 (135PS) Turbo D	5D32 QMIL	1679	1821	3500	1850	2100	2500	6000	31,940.00	32,853.33
3500 2.3 (150PS) Turbo D S/S	5D32 QZIL	1679	1821	3500	1850	2100	2500	6000	33,050.00	33,963.33
L3 H2 FWD PLATFORM CAB EURO 6D TEMP										
3500 2.3 (150PS) Turbo D S/S	5D32 QZIP	1698	1802	3500	1850	2100	2500	6000	33,650.00	34,563.33

S/S = Start/Stop.

Please note: On-the-road recommended retail prices (RRP) include number plates and delivery to Retailer of £583.33, 12 months' Vehicle Excise Duty and new vehicle first registration fee of £55.00. Excludes fuel and insurance.

All conversions must follow 'Vauxhall Convertor Requirements' including recommended dimensional data, detailed within Part 1, available at: www.converters-and-groupe-psa.com. The weight of any fitted conversion body will have to be deducted from these figures to establish actual payload and is subject to correct weight distribution. Variations from the recommended dimensions or weights may affect the vehicle's overall centre of gravity and stability. From 29 April 2013 conversion of N1 vehicles was affected by changes to type approval – for further information refer to the VCA website (N2 vehicles were affected from 29 October 2014). For further information please contact conversions@vauxhall.co.uk

Gross plated weights (including axle weights) quoted on the vehicle plate are to UK plated weight specification and must never be exceeded. Unbraked towing weight 750kg - all models.

#### MOVANO TIPPER PRICES/WEIGHTS

					Plated we	eights (kg)				
	Pack Code	Minimum Mass (kg)*	Maximum indicative payload (kg)*	Gross Vehicle Weights (GVW) (kg)	Front axle	Rear axle	Towing weights (kg) Braked	Plated Gross Combination Weights (GCW) (kg)	Price (£) exc. VAT	On-the-road RRP (£) exc. VAT
L2 H1 FWD CHASSIS CAB TIPPER EURO 6D	TEMP									
3500 2.3 (135PS) Turbo D	5DT1 QMIE	2262	1238	3500	1850	2100	2500	6000	38,340.00	39,253.33
L2 H1 RWD CHASSIS CAB TIPPER EURO VI	d									
3500 DRW 2.3 (130PS) Turbo D	5DT1 QWIG	2544	956	3500	1850	2800	3500	7000	40,255.00	41,168.33
3500 DRW 2.3 (145PS) Turbo D S/S	5DT1 QXIG	2544	956	3500	1850	2800	3500	7000	41,365.00	42,278.33
L3 H1 RWD CHASSIS CAB TIPPER EURO VI	d									
3500 DRW 2.3 (130PS) Turbo D	5DT1 QWIN	2658	842	3500	1850	2800	3500	7000	40,740.00	41,653.33
L3 H1 FWD CREW CAB TIPPER EURO VId (6	6-seater)									
3500 2.3 (145PS) Turbo D S/S	5DTC QXIL	2446	1054	3500	1850	2100	2500	6000	40,850.00	41,763.33

Please note: On-the-road recommended retail prices (RRP) include number plates and delivery to Retailer of £583.33, 12 months' Vehicle Excise Duty and new vehicle first registration fee of £55.00. Excludes fuel and insurance. Gross plated weights (including axle weights) quoted on the vehicle plate are to UK plated weight specification and must never be exceeded. Unbraked towing weight 750kg – all models.

\*For definitions please refer to Glossary of Terms.

#### MOVANO DROPSIDE PRICES/WEIGHTS

					Plated we	eights (kg)				
	Pack Code	Minimum Mass (kg)*	Maximum indicative payload (kg)*	Gross Vehicle Weights (GVW) (kg)	Front axle	Rear axle	Towing weights (kg) Braked	Plated Gross Combination Weights (GCW) (kg)	Price (£) exc. VAT	On-the-road RRP (£) exc. <b>VA</b> T
L2 H1 FWD CHASSIS CAB DROPSIDE EUR	O 6D TEMP									
3500 2.3 (135PS) Turbo D	5DD1 QMIE	2077	1423	3500	1850	2100	2500	6000	33,390.00	34,303.33
L3 H1 FWD CHASSIS CAB DROPSIDE EUR	O 6D TEMP									
3500 2.3 (135PS) Turbo D	5DD1 QMIL	2151	1349	3500	1850	2100	2500	6000	34,390.00	35,303.33
L2 H1 RWD CHASSIS CAB DROPSIDE EUR	O VId									
3500 2.3 (130PS) Turbo D	5DD1 QWIF	2288	1212	3500	1850	2300	2500	6000	34,690.00	35,603.33
3500 DRW 2.3 (130PS) Turbo D	5DD1 QWIG	2391	1109	3500	1850	2800	3500	7000	35,305.00	36,218.33
L3 H1 RWD CHASSIS CAB DROPSIDE EUR	O VId									
3500 DRW 2.3 (145PS) Turbo D S/S	5DD1 QXIN	2442	1058	3500	1850	2800	3500	7000	37,400.00	38,313.33
L4 H1 RWD CHASSIS CAB DROPSIDE EUR	O VId									
3500 DRW 2.3 (145PS) Turbo D S/S	5DD1 QXIU	2483	1017	3500	1850	2800	3500	7000	38,100.00	39,013.33
L3 H1 FWD CREW CAB DROPSIDE EURO 6	5D TEMP									
3500 2.3 (135PS) Turbo D	5DDC QMIL	2271	1229	3500	1850	2100	2500	6000	34,790.00	35,703.33
L4 H1 RWD CREW CAB DROPSIDE EURO V	∕ld									
3500 2.3 (130PS) Turbo D	5DDC QWIV	2623	877	3500	1850	2800	3500	7000	37,890.00	38,803.33

Please note: On-the-road recommended retail prices (RRP) include number plates and delivery to Retailer of £583.33, 12 months' Vehicle Excise Duty and new vehicle first registration fee of £55.00. Excludes fuel and insurance. Gross plated weights (including axle weights) quoted on the vehicle plate are to UK plated weight specification and must never be exceeded. Unbraked towing weight 750kg – all models.

S/S = Start/Stop. DRW = Dual Rear Wheels.

#### MOVANO BOX VAN PRICES/WEIGHTS

					Plated we	eights (kg)				
	Pack Code	Minimum Mass (kg)*	Maximum indicative payload (kg)*	Gross Vehicle Weights (GVW) (kg)	Front axle	Rear axle	Towing weights (kg) Braked	Plated Gross Combination Weights (GCW) (kg)	Price (£) exc. VAT	On-the-road RRP (£) exc. VAT
L3 H1 FWD CHASSIS CAB BOX VAN 20 cu.m EU	RO VId		,							
3500 2.3 (145PS) Turbo D S/S	5DB1 QXIL	2367	1133	3500	1850	2100	2500	6000	38,730.00	39,643.33

	NEDC mpg		WLTP Fuel econom	y mpg (litres/100km)##		
	(litres/100km)#		Combined	Cambinad	CO <sub>2</sub> (	g/km)##
	Combined	CO <sub>2</sub> (g/km)#	Combined Low	Combined High	High	Low
L1 H1 FWD EDITION PANEL VAN EURO 6D TEMP	•		•			
2800 2.3 (135PS) Turbo D	41.6 (6.8)	181	30.4 (9.3)	32.1 (8.8)	243	231
3300 2.3 (135PS) Turbo D	41.6 (6.8)	180	30.1 (9.4)	31.4 (9.0)	248	236
3500 2.3 (135PS) Turbo D	41.6 (6.8)	180	29.7 (9.5)	31.0 (9.1)	250	238
3500 2.3 (150PS) Turbo D S/S	47.0 (6.0)	158	27.4 (10.3)	30.7 (9.2)	270	241
L1 H2 FWD EDITION PANEL VAN EURO 6D TEMP	•					
2800 2.3 (135PS) Turbo D	39.2 (7.2)	191	29.7 (9.5)	30.1 (9.1)	250	238
3300 2.3 (135PS) Turbo D	39.2 (7.2)	190	29.1 (9.7)	30.7 (9.2)	263	25
3500 2.3 (135PS) Turbo D	39.2 (7.2)	190	28.8 (9.8)	30.4 (9.3)	265	253
3500 2.3 (150PS) Turbo D S/S	46.3 (6.1)	161	29.4 (9.6)	30.7 (9.2)	270	247
L2 H2 FWD EDITION PANEL VAN EURO 6D TEMP						
3300 2.3 (135PS) Turbo D	39.2 (7.2)	191	29.1 (9.7)	30.4 (9.3)	256	244
3500 2.3 (135PS) Turbo D	39.2 (7.2)	191	28.8 (9.8)	30.4 (9.3)	258	246
3500 2.3 (150PS) Turbo D S/S	46.3 (6.1)	162	29.1 (9.7)	30.7 (9.2)	254	243
3500 2.3 (180PS) Turbo D S/S Tecshift	38.2 (7.4)	194	28.2 (10.0)	29.7 (9.5)	262	250
L2 H3 FWD EDITION PANEL VAN EURO 6D TEMP			•			
3500 2.3 (135PS) Turbo D	37.7 (7.5)	198	28.0 (10.1)	29.4 (9.6)	264	253
3500 2.3 (150PS) Turbo D S/S	45.6 (6.2)	164	28.5 (9.9)	29.7 (9.5)	261	249
3500 2.3 (180PS) Turbo D S/S Tecshift	37.6 (7.5)	198	26.9 (10.5)	28.5 (9.9)	275	259

#### S/S = Start/Stop.

For fuel economy and CO<sub>2</sub> two sets of data are provided. All engines are validated to emissions standard Euro 6D Temp (6.2) which uses the newer WLTP cycle. This cycle is intended to be a closer representation to economy achieved in the real world and is included for this transparency. NEDC figures are not from the older cycle but in fact are a derived back-correlation calculation from the WLTP test data. Some systems and protocols such as the 2020 CO<sub>2</sub> target will use this figure, and hence it is included for this, and also to enable comparison to outgoing models.

<sup>##</sup>Fuel consumption and CO<sub>2</sub> emission data are determined according to the WLTP test cycle. Full data relating to WLTP test cycles can be found at: www.vauxhall.co.uk/wltp

	NEDC mpg		WLTP Fuel econom	y mpg (litres/100km)##		
	(litres/100km)#		Combined	Camabinad	CO <sub>2</sub> (	g/km)##
	Combined	CO <sub>2</sub> (g/km)#	Combined Low	Combined High	High	Low
L3 H2 FWD EDITION PANEL VAN EURO 6D TEMP	•					
3500 2.3 (135PS) Turbo D	38.2 (7.4)	196	28.5 (9.9)	30.1 (9.4)	260	248
3500 2.3 (150PS) Turbo D S/S	45.6 (6.2)	163	28.8 (9.3)	30.4 (9.8)	256	245
L3 H3 FWD EDITION PANEL VAN EURO 6D TEMP	·					
3500 2.3 (135PS) Turbo D	36.7 (7.7)	203	28.0 (10.1)	29.1 (9.7)	265	255
3500 2.3 (150PS) Turbo D S/S	44.8 (6.3)	165	28.2 (10.0)	29.4 (9.6)	263	252
L3 H2 RWD EDITION PANEL VAN EURO VId	·					
3500 2.3 (130PS) Turbo D	32.9 (8.6)	224	21.1 (13.4)	21.1 (13.4)	350	350
3500 DRW 2.3 (130PS) Turbo D	32.9 (8.6)	224	21.1 (13.4)	21.1 (13.4)	350	350
4500 DRW 2.3 (130PS) Turbo D	32.9 (8.6)	224	21.1 (13.4)	21.1 (13.4)	350	350
L3 H3 RWD EDITION PANEL VAN EURO VId	·					
3500 2.3 (130PS) Turbo D	32.9 (8.6)	224	21.1 (13.4)	21.1 (13.4)	350	350
3500 DRW 2.3 (130PS) Turbo D	32.9 (8.6)	224	21.1 (13.4)	21.1 (13.4)	350	350
L4 H2 RWD EDITION PANEL VAN EURO VId						
3500 2.3 (130PS) Turbo D	32.9 (8.6)	224	21.1 (13.4)	21.1 (13.4)	350	350
3500 DRW 2.3 (130PS) Turbo D	32.9 (8.6)	224	21.1 (13.4)	21.1 (13.4)	350	350
4500 DRW 2.3 (165PS) Turbo D S/S	34.9 (8.1)	211	20.3 (13.9)	20.3 (13.9)	365	365

S/S = Start/Stop. DRW = Dual Rear Wheels.

For fuel economy and CO<sub>2</sub> two sets of data are provided. All engines are validated to emissions standard Euro 6D Temp (6.2) which uses the newer WLTP cycle. This cycle is intended to be a closer representation to economy achieved in the real world and is included for this transparency. NEDC figures are not from the older cycle but in fact are a derived back-correlation calculation from the WLTP test data. Some systems and protocols such as the 2020 CO<sub>2</sub> target will use this figure, and hence it is included for this, and also to enable comparison to outgoing models.

<sup>##</sup>Fuel consumption and CO<sub>2</sub> emission data are determined according to the WLTP test cycle. Full data relating to WLTP test cycles can be found at: www.vauxhall.co.uk/wltp

	NEDC mpg		WLTP Fuel econom	y mpg (litres/100km)##		
	(litres/100km)#		Combined	Combined	CO <sub>2</sub> (	g/km)##
	Combined	CO₂ (g/km)#	Low	High	High	Low
L4 H3 RWD EDITION PANEL VAN EURO VId	•					
3500 2.3 (130PS) Turbo D	32.9 (8.6)	224	21.1 (13.4)	21.1 (13.4)	350	350
3500 2.3 (145PS) Turbo D S/S	38.7 (7.3)	191	20.3 (13.9)	20.3 (13.9)	365	365
3500 DRW 2.3 (130PS) Turbo D	32.9 (8.6)	224	21.1 (13.4)	21.1 (13.4)	350	350
4500 DRW 2.3 (165PS) Turbo D S/S	34.9 (8.1)	211	20.3 (13.9)	20.3 (13.9)	365	365
L2 H2 FWD EDITION DOUBLECAB EURO 6D TEMP						
3500 2.3 (135PS) Turbo D	36.7 (7.7)	202	28.8 (9.8)	29.7 (9.5)	259	25
L3 H2 FWD EDITION DOUBLECAB EURO 6D TEMP						
3500 2.3 (135PS) Turbo D	36.7 (7.7)	204	28.5 (9.9)	29.4 (9.6)	259	25:
L2 H1 FWD CHASSIS CAB EURO 6D TEMP						
3500 2.3 (135PS) Turbo D	39.2 (7.2)	191	22.8 (12.4)	22.8 (12.4)	327	327
L3 H1 FWD CHASSIS CAB EURO 6D TEMP						
3500 2.3 (135PS) Turbo D	39.2 (7.2)	191	22.8 (12.4)	22.8 (12.4)	327	327
3500 2.3 (150PS) Turbo D S/S	42.8 (6.6)	175	23.0 (12.3)	22.9 (12.3)	323	323
L2 H1 RWD CHASSIS CAB EURO 6D TEMP						
3500 2.3 (130PS) Turbo D	39.2 (7.2)	224	21.1 (13.4)	21.1 (13.4)	350	350
3500 DRW 2.3 (130PS) Turbo D	39.2 (7.2)	224	21.1 (13.4)	21.1 (13.4)	350	350
4500 DRW 2.3 (165PS) Turbo D S/S	34.9 (8.1)	211	20.3 (13.9)	20.3 (13.9)	365	365

S/S = Start/Stop. DRW = Dual Rear Wheels.

For fuel economy and CO<sub>2</sub> two sets of data are provided. All engines are validated to emissions standard Euro 6D Temp (6.2) which uses the newer WLTP cycle. This cycle is intended to be a closer representation to economy achieved in the real world and is included for this transparency. NEDC figures are not from the older cycle but in fact are a derived back-correlation calculation from the WLTP test data. Some systems and protocols such as the 2020 CO<sub>2</sub> target will use this figure, and hence it is included for this, and also to enable comparison to outgoing models.

<sup>##</sup>Fuel consumption and CO<sub>2</sub> emission data are determined according to the WLTP test cycle. Full data relating to WLTP test cycles can be found at: www.vauxhall.co.uk/wltp

	NEDC mpg		WLTP Fuel economy	y mpg (litres/100km)##		
	(litres/100km)#		Combined	Combined	CO <sub>2</sub> (	g/km)##
	Combined	CO₂ (g/km)#	Combined Low	High	High	Low
L3 H1 RWD CHASSIS CAB EURO VId	•		•			
3500 2.3 (130PS) Turbo D	32.9 (8.6)	224	21.1 (13.4)	21.1 (13.4)	350	350
3500 2.3 (145PS) Turbo D S/S	38.7 (7.3)	191	20.8 (13.6)	20.8 (13.6)	256	256
3500 DRW 2.3 (130PS) Turbo D	32.9 (8.6)	224	21.1 (13.4)	21.1 (13.4)	350	350
4500 DRW 2.3 (165PS) Turbo D S/S	34.9 (8.1)	211	20.3 (13.9)	20.3 (13.9)	365	365
L4 H1 RWD CHASSIS CAB EURO VId						
3500 DRW 2.3 (130PS) Turbo D	32.9 (8.6)	224	21.1 (13.4)	21.1 (13.4)	350	350
3500 DRW 2.3 (145PS) Turbo D S/S	38.7 (7.3)	191	20.8 (13.6)	20.8 (13.6)	256	256
4500 DRW 2.3 (165PS) Turbo D S/S	34.9 (8.1)	211	20.3 (13.9)	20.3 (13.9)	365	365
L2 H1 FWD CREW CAB EURO 6D TEMP						
3500 2.3 (135PS) Turbo D	39.2 (7.2)	191	22.8 (12.4)	22.8 (12.4)	327	327
L3 H1 FWD CREW CAB EURO 6D TEMP						
3500 2.3 (135PS) Turbo D	39.2 (7.2)	191	22.8 (12.4)	22.8 (12.4)	327	327
L3 H1 RWD CREW CAB EURO VId						
3500 2.3 (130PS) Turbo D	39.2 (7.2)	224	21.1 (13.4)	21.1 (13.4)	350	350
3500 DRW 2.3 (130PS) Turbo D	39.2 (7.2)	224	21.1 (13.4)	21.1 (13.4)	350	35C
L4 H1 RWD CREW CAB EURO VId						
3500 DRW 2.3 (130PS) Turbo D	39.2 (7.2)	224	21.1 (13.4)	21.1 (13.4)	350	350

S/S = Start/Stop. DRW = Dual Rear Wheels.

For fuel economy and CO<sub>2</sub> two sets of data are provided. All engines are validated to emissions standard Euro 6D Temp (6.2) which uses the newer WLTP cycle. This cycle is intended to be a closer representation to economy achieved in the real world and is included for this transparency. NEDC figures are not from the older cycle but in fact are a derived back-correlation calculation from the WLTP test data. Some systems and protocols such as the 2020 CO<sub>2</sub> target will use this figure, and hence it is included for this, and also to enable comparison to outgoing models.

<sup>##</sup>Fuel consumption and CO<sub>2</sub> emission data are determined according to the WLTP test cycle. Full data relating to WLTP test cycles can be found at: www.vauxhall.co.uk/wltp

	NEDC mpg		WLTP Fuel econom	y mpg (litres/100km)##		
	(litres/100km)#			C a mala ima a d	CO <sub>2</sub> (	g/km)##
	Combined	CO₂ (g/km)#	Combined Low	Combined High	High	Low
L3 H1 FWD PLATFORM CAB EURO 6D TEMP						
3500 2.3 (135PS) Turbo D	39.2 (7.2)	191	22.8 (12.4)	22.8 (12.4)	327	327
3500 2.3 (150PS) Turbo D S/S	42.8 (6.6)	175	23.0 (12.3)	23.0 (12.3)	323	323
L3 H2 FWD PLATFORM CAB EURO 6D TEMP						
3500 2.3 (150PS) Turbo D S/S	42.8 (6.6)	175	23.0 (12.3)	23.0 (12.3)	323	323
L2 H1 FWD CHASSIS CAB TIPPER EURO 6D TEMP						
3500 2.3 (135PS) Turbo D	39.2 (7.2)	191	22.8 (12.4)	22.8 (12.4)	327	327
L2 H1 RWD CHASSIS CAB TIPPER EURO VId						
3500 DRW 2.3 (130PS) Turbo D	32.9 (8.6)	224	_	_	-	_
3500 DRW 2.3 (145PS) Turbo D S/S	38.7 (7.3)	191	_	_	-	_
L3 H1 RWD CHASSIS CAB TIPPER EURO VId						
3500 DRW 2.3 (130PS) Turbo D	32.9 (8.6)	224	_	_	_	_
L3 H1 FWD CREW CAB TIPPER EURO 6D TEMP (6-seater)						
3500 2.3 (150PS) Turbo D S/S	38.7 (7.3)	191	_	_	-	_
L2 H1 FWD CHASSIS CAB DROPSIDE EURO 6D TEMP						
3500 2.3 (135PS) Turbo D	39.2 (7.2)	191	22.8 (12.4)	22.8 (12.4)	327	327
L3 H1 FWD CHASSIS CAB DROPSIDE EURO 6D TEMP						
3500 2.3 (135PS) Turbo D	39.2 (7.2)	191	22.8 (12.4)	22.8 (12.4)	327	327
			-			

S/S = Start/Stop. DRW = Dual Rear Wheels.

For fuel economy and CO<sub>2</sub> two sets of data are provided. All engines are validated to emissions standard Euro 6D Temp (6.2) which uses the newer WLTP cycle. This cycle is intended to be a closer representation to economy achieved in the real world and is included for this transparency. NEDC figures are not from the older cycle but in fact are a derived back-correlation calculation from the WLTP test data. Some systems and protocols such as the 2020 CO<sub>2</sub> target will use this figure, and hence it is included for this, and also to enable comparison to outgoing models.

<sup>##</sup>Fuel consumption and CO<sub>2</sub> emission data are determined according to the WLTP test cycle. Full data relating to WLTP test cycles can be found at: www.vauxhall.co.uk/wltp

	NEDC mpg		WLTP Fuel econom			
	(litres/100km)#		Combined	Combined	CO <sub>2</sub> (	g/km)##
	Combined	CO <sub>2</sub> (g/km)#	Low	High	High	Low
L2 H1 RWD CHASSIS CAB DROPSIDE EURO VId						
3500 2.3 (130PS) Turbo D	32.9 (8.6)	224	21.1 (13.4)	21.1 (13.4)	350	350
3500 DRW 2.3 (130PS) Turbo D	32.9 (8.6)	224	21.1 (13.4)	21.1 (13.4)	350	350
L3 H1 RWD CHASSIS CAB DROPSIDE EURO VId						
3500 DRW 2.3 (145PS) Turbo D S/S	38.7 (7.3)	191	20.8 (13.6)	20.8 (13.6)	256	256
L4 H1 RWD CHASSIS CAB DROPSIDE EURO VId						
3500 DRW 2.3 (145PS) Turbo D S/S	38.7 (7.3)	191	20.8 (13.6)	20.8 (13.6)	256	256
L3 H1 FWD CREW CAB DROPSIDE EURO 6D TEMP						
3500 2.3 (135PS) Turbo D	39.2 (7.2)	191	22.8 (12.4)	22.8 (12.4)	327	327
L4 H1 RWD CREW CAB DROPSIDE EURO VId						
3500 2.3 (130PS) Turbo D	tba	tba	_	_	_	_
L3 H1 FWD CHASSIS CAB BOX VAN 20 cu.m EURO VId			·			
3500 DRW 2.3 (145PS) Turbo D	38.7 (7.3)	191	22.1 (12.8)	22.1 (12.8)	336	336
			*			

S/S = Start/Stop. DRW = Dual Rear Wheels.

For fuel economy and CO<sub>2</sub> two sets of data are provided. All engines are validated to emissions standard Euro 6D Temp (6.2) which uses the newer WLTP cycle. This cycle is intended to be a closer representation to economy achieved in the real world and is included for this transparency. NEDC figures are not from the older cycle but in fact are a derived back-correlation calculation from the WLTP test data. Some systems and protocols such as the 2020 CO<sub>2</sub> target will use this figure, and hence it is included for this, and also to enable comparison to outgoing models.

<sup>##</sup>Fuel consumption and CO<sub>2</sub> emission data are determined according to the WLTP test cycle. Full data relating to WLTP test cycles can be found at: www.vauxhall.co.uk/wltp

SAFETY	Option code	Edition	Price (£) exc. VAT	Price (£) inc. VAT
Driver/passenger airbags				
• Driver's airbag				
• Front passengers' airbag with deactivation switch – Not available with Convenience Pack option.	AK5	0	260.00	312.00
Stability				
• Electronic Stability Programme-plus (ESP-plus) with traction control and side wind assist – Works in conjunction with the vehicle's electronic braking and engine systems to keep the vehicle stable in many different situations. ESP monitors a variety of inputs to determine when the vehicle starts to lose traction, it can then immediately respond by varying the brake pressure between up to three wheels and adjust the engine output to help correct the loss of traction and improve stability.		•		
Braking				
<ul> <li>Four-channel Anti-lock Braking System (ABS) - Prevents the vehicle's wheels from locking up under heavy braking by momentarily reducing brake pressure at the appropriate wheel, ensuring that you can maintain control of the steering.</li> <li>Emergency brake assist - When emergency braking is detected the vehicle Automatically applies the maximum possible braking assistance.</li> <li>Electronic brakeforce distribution - Automatically apportions the optimum braking force to each wheel.</li> <li>Hill start assist - Briefly maintains rear brake pressure to stop the vehicle rolling back on an incline.</li> </ul>		•		
Advanced emergency brake assist  - Standard on RWD DRW 4500 models.		•		
Advanced Safety Assist Pack	XiFJ	0	550.00	660.00
• High beam headlight assist • Lane departure warning • Side blind spot alert			330.00	
Bulkhead	4.1/6		125.00	100.00
• Full-height steel bulkhead without window – Standard on Panel Van/optional on Platform Cab models.	AX6	0	135.00	162.00
• Full-height ABS plastic bulkhead with window – Doublecab only.		•		
• Full-height steel bulkhead with window – Standard on Chassis/Crew Cab models. Optional on Panel Van/Platform Cab models.	AX9	0	50.00	60.00

SECURITY	Option code	Edition	Price (£) exc. VAT	Price (£) inc. VAT
Standard security features • Electronic engine deadlock immobiliser • Steering column lock • Secure fuel filler flap		•		
<ul> <li>Internal lockable rear and sliding side-access doors</li> <li>Under-floor spare wheel storage</li> <li>Wind down only when rear doors opened. Standard on Panel Van/Doublecab.</li> </ul>		•		
Remote control door locking (features depending on body type)  • Selective door locking • Two keys with integral remote • Door deadlocks		•		
• Third key with integral remote	K69	0	60.00	72.00
Security alarm system • Engine compartment protection • Ultrasonic detectors in load area • Siren • Thatcham Category 1 approved (TCL1–101/1103) – Not available on Platform Cab models.	UA6	0	370.00	444.00

HEATING AND VENTILATION	Option code	Edition	Price (£) exc. VAT	Price (£) inc. VAT
Cab heating • Four-speed fan • Illuminated controls • Four adjustable facia vents • Windscreen demist vents • Side window demist vents		•		
Air conditioning  • Air recirculation facility • Pollen filter • Illuminated controls • Chilled glovebox facility	C60	0	700.00	840.00
CABIN STORAGE	•			
Accessory sockets  • 12-volt accessory socket beside gear lever		•		
Facia storage  • Driver's coin, ticket and card holder • Driver's oddments storage • Lidded glovebox (11–litre capacity)  • Central drinks holder • Front passenger semi-covered document tray		•		
Front door pockets • Large door pocket with capacity for a 2-litre drink bottle • Oddments pocket		•		
Additional storage  • Overhead storage shelf		•		

Please note: The air conditioning in vehicles with N1, N2 or M2 type approval relies upon fluorinated greenhouse gases (R134a) for its functioning. The front system contains a quantity of overall 580g of R 134a, which corresponds to a CO<sub>2</sub> equivalent of 0.83 tons. The front and rear system in versions with up to 9-seats contains a quantity of overall 1,700g of R 134a, which corresponds to a CO<sub>2</sub> equivalent of 2.43 tons. The global warming potential amounts to 1430. Information acc. to R (EU) No. 517/2014.

COMFORT AND SEATING	Option code	Edition	Price (£) exc. VAT	Price (£) inc. VAT
Comfort  • Height-adjustable steering wheel • Facia-mounted gear lever • Floor-mounted handbrake lever • Pulse cloth seat trim • Vinyl floor covering • Inertia-reel lap and diagonal seatbelts • Height-adjustable outer front seatbelts		•		
Vinyl seat trim  • Grey vinyl seat trim – Not available on Doublecab models or with Convenience Pack/air-suspended driver's seat options/ dual front passengers' multi-function office bench seat.	TAVX	0	50.00	60.00
Driver's seat • Height • Reach • Backrest recline • Height-adjustable padded head restraint • Driver's seat armrest		•		
'Comfort' driver's seat  • Lumbar adjustment • Height • Reach • Backrest recline  • Height-adjustable padded head restraint • Centre fold-away armrest  – Not available on L4 R3500 DRW Dropside models.	B21	0	135.00	162.00
Dual front passengers' bench seat (standard on Panel Van models)  • Fixed position bench seat and backrest  • Height-adjustable outer front padded head restraint  • Fixed centre seat padded head restraint  - Not available on L3 H1 F3500 Crew Cab Tipper models.		•		
<ul> <li>Dual front passengers' multi-function office bench seat (standard on Doublecab models)</li> <li>Dual front passengers' bench seat</li> <li>Centre seat features flat-folding backrest with twin drinks holders, flat work surface and swivelling tray</li> <li>Underseat storage</li> <li>Not available on L3 H1 F3500 Crew Cab Tipper models.</li> </ul>		•		

COMFORT AND SEATING CONTINUED	Option code	Edition	Price (£) exc. VAT	Price (£) inc. VAT
Single front passenger's seat (standard on L3H1 F3500 Crew Cab Tipper models)  • Reach • Backrest recline • Height-adjustable padded head restraint  – Not available with Convenience Pack option.	AE1	0	60.00	72.00
Convenience Pack (Panel Van)				
<ul> <li>'Comfort' driver's seat with armrest and lumbar support</li> <li>Multi-function office bench seat with folding seat back on centre passenger seat including swivelling work tray and tilt forward seat cushions with underseat storage</li> <li>Retractable A4 facia document clip • 'One-touch down' facility for driver's electrically operated window</li> <li>Bulkhead soundproofing</li> <li>Not available when single front passenger's seat, front passengers' airbag or vinyl seat trim are specified.</li> </ul>	XHIA	0	450.00	540.00
Doublecab rear seating • Four-individually contoured rear seats • Inertia-reel lap and diagonal seatbelts • Padded head restraints • Integrated storage nets and cup holders • Full-length tray under rear seat cushion		•		

DRIVER ASSISTANCE	Option code	Edition	Price (£) exc. VAT	Price (£) inc. VAT
Windscreen wipers  • Rain-sensitive windscreen wipers • Electric screenwash		•		
Parking assistance • Surround rear vision – Panel Van/Doublecab models.	5J6	0	850.00	1,020.00
• Front and rear parking distance sensors – Not available on Chassis/Crew/Platform Cab models or derivatives.	UD5	0	300.00	360.00
• Rear-view camera • Front and rear parking distance sensors – Not available on Chassis/Crew/Platform Cab models or derivatives.	UE5	0	450.00	540.00
• Rear parking distance sensors – Not available on Chassis/Crew/Platform Cab models or derivatives.	UD7	0	275.00	330.00
Nearside blind spot/junction mirror located in front passenger sunvisor		•		
Cruise control, speed limiter and multi-function trip computer  • Cruise control • Trip odometer • Vehicle range based on remaining fuel • Average speed  • Average fuel economy • Instantaneous fuel economy • Driving time	K34	0	260.00	312.00
Speed limiter – These are factory-fitted speed limiters that cannot be adjusted by driver.  • Choice of three speeds: 56mph/62mph/68mph – 56mph speed limiter standard on RWD DRW 4500 models.	KYJ (56mph) KYK (62mph) KYL (68mph)	0	85.00	102.00

DRIVER INFORMATION	Option code	Edition	Price (£) exc. VAT	Price (£) inc. VAT
Instrumentation				
<ul><li>Speedometer • Rev counter • Digital fuel gauge with low fuel warning light</li><li>Coolant temperature gauge with warning light</li></ul>				
ECO features				
• Shift-up indicator (manual models) – Indicates when to change gear for optimum fuel economy				
Driver information display				
<ul> <li>Monochrome display located in instrument cluster</li> <li>Odometer</li> <li>Service-due indicator</li> <li>Displays trip computer data (when fitted)</li> </ul>				
Central facia display				
<ul> <li>Audio information</li> <li>Digital clock with Automatic RDS time adjustment</li> <li>Outside air temperature with ice warning function</li> <li>Additional features and location dependent on infotainment unit (see Infotainment for details)</li> </ul>				
Warning indicators				
• Low oil level, low brake fluid, brake pad wear, battery, fuel filter, low AdBlue® level, seatbelt warning and doors open				
Smart digital tachograph				
• CANbus interface • Odometer display is changed from miles to kilometres				
- Standard on RWD DRW 4500 models.				
<ul> <li>Important: The digital tachograph must be specified at time of ordering as it cannot be fitted retrospectively.</li> <li>Option price does not include calibration which must be carried out at an approved tachograph centre within</li> </ul>	TGF	0	535.00	642.00
14 days of the vehicle's registration. Please note: The legislation regarding the use of tachographs is complex		O		0.12.00
and operators should seek independent advice or speak to the Commercial Vehicle specialist at your Vauxhall				
Retailer to ensure compliance. Alternatively your local DVLA office will also be able to provide clarification of				
the relevant legislation.				

INFOTAINMENT	Option code	Edition	Price (£) exc. VAT	Price (£) inc. VAT
CD 16 BT USB Onboard features:				
• DAB digital radio • AM/FM stereo radio with 18-station presets • CD/MP3 CD player • High-level display • RDS with Traffic Programme • Two 15-watt speakers Media connections:		•		
<ul> <li>USB connection with iPod control • Aux-in socket • Bluetooth® audio streaming (A2DP Profile)</li> <li>Mobile phone portal:</li> <li>• Bluetooth® connectivity • Vehicle microphone • Phone book access - Contacts/last calls/missed calls etc. (features dependent on mobile phone)</li> </ul>				
Multimedia Navi Pro				
Onboard features: • 7-inch colour touchscreen • AM/FM stereo radio with 15 Station presets • DAB Digital radio • RDS with Traffic Programme • 20 watts per channel output • Four speakers (eight on Doublecab models)				
Navigation features: • Satellite navigation system • 3D street level mapping • European coverage • Structured or one-box destination entry • Points-of-interest search • Eco routing • Map updates via USB				
Wi-fi enabled connected navigation features: • Local weather information • Nearby fuel station display • Local address search and contact info for points of interest	10R		760.00	912.00
Media connections: • USB connection with iPod control • Bluetooth® A2DP audio streaming (Advanced Audio Distribution Profile)	IOR		760.00	912.00
<ul> <li>Mobile phone portal:</li> <li>Bluetooth® connectivity • Handsfree calls via steering wheel controls • Vehicle microphone</li> <li>Phone book access – Contacts/last calls/missed calls etc. are mirrored on the display and are easily navigated using the touchscreen (features dependent on mobile phone).</li> </ul>				
Smartphone interface:  • Apple CarPlay  • Android Auto™ – Smartphone projection that allows operations via voice command, touchscreen and buttons to control apps and music playback.				
• Steering column mounted audio controls • Flexible roof-mounted aerial		•		

LOAD ACCESS	Option code	Edition	Price (£) exc. VAT	Price (£) inc. VAT
Nearside access Nearside side-access door: • Nearside sliding side-access door • Unglazed - Standard on Panel Van.		•		
Nearside side–access door with fixed windows:  • Fixed window to standard nearside sliding side-access door (£200)  • Fixed window to opposite offside body panel (£165)  – Standard on Doublecab.		•	365.00	438.00
Nearside side-access door with sliding windows: • Sliding window to standard nearside sliding side-access door (£335) • Sliding window to opposite offside body panel (£335)		•	670.00	804.00
Offside access Offside side-access door: • Offside sliding side-access door • Unglazed – Panel Van only.		•	310.00	372.00
Offside side-access door with fixed windows:  • Fixed window to standard nearside sliding side-access door (£200)  • Offside side-access door (£310)  • Fixed window to offside side-access door (£165)		•	675.00	810.00
Offside side-access door with sliding windows:  • Sliding window to standard nearside sliding side-access door (£335)  • Offside side-access door (£310)  • Sliding window to offside side-access door (£335)		<b>A</b>	980.00	1,176.00

LOAD ACCESS CONTINUED	Option code	Edition	Price (£) exc. VAT	Price (£) inc. VAT
Rear access Rear solid doors: • Twin rear doors • 90°/180° opening		•		
• Twin rear doors • 270° opening – Not available on L1 models	7U4	0	285.00	342.00
Rear glazed doors: • Glazed rear doors • 90°/180° opening	J1X	0	110.00	132.00
Heated rear windows – Only available with glazed rear doors.	C49	0	110.00	132.00
Glazed Pack				
• Fixed window to standard nearside side-access door • Fixed window to opposite offside body panel • Rear glazed doors • Rear glazed side panels	A10	0	430.00	516.00

LOAD RESTRAINT	Option code	Edition	Price (£) exc. VAT	Price (£) inc. VAT
Load anchorage  • Fixed floor-mounted load restraint lashing eyes (L1 models x 6, L2/L3 models x 8, L4 models x 10)  • Nearside/offside rear door column load restraint lashing eyes		•		
Load lining  • Full-height plywood load lining  • Plywood wheel arch protection  – Not available with glazed side-access door(s). Only available with resin-coated plywood load floor covering.	N20	L1 H1 () L1 H2 () L2 () L3 () L4 ()	590.00 600.00 615.00 630.00 780.00	708.00 720.00 738.00 756.00
• Resin-coated plywood load floor covering – Panel Van only.	B68	L1/L2 ()	330.00 370.00	396.00 444.00
Illuminated load area		•		

EXTERIOR CONVENIENCE/STYLING	Option code	Edition	Price (£) exc. VAT	Price (£) inc. VAT
Exterior features • Integral steps in front bumper • Laminated windscreen • Body side-protection mouldings		•		
• Front and rear mudflaps	Q8H	0	80.00	96.00
• Rear bumper with integral step – Standard on RWD/RWD DRW Panel Van/Doublecab models. Optional on FWD Panel Van/Doublecab models.	VF6	0	260.00	312.00
Windows • Electrically operated front windows		•		
Door mirrors  • Foldable electrically adjustable/heated door mirrors  • Wide-angle mirror on driver's side • Integrated side-repeat indicators		•		
Extendable door mirrors (Chassis, Crew and Platform Cab)  • Long arm exterior mirrors – Long arm exterior mirrors should be applied to any vehicle with an overall width of 2.17 to 2.35 metres.	DBE	0	85.00	102.00
Paint finish  • Special paint – Restrictions apply, please consult your Retailer for details.		0	At ext	ra cost
EXTERIOR LIGHTING	<b>1</b>			
<ul> <li>Standard lighting</li> <li>Automatic lighting control with tunnel detection • Lights-on audible warning • Manual headlight beam levelling • Twin reversing lights</li> <li>Hazard warning lights • Rear fog lights • Centre rear brake light (excluding Chassis/Crew/Platform Cab models or derivatives)</li> <li>Side-repeater in exterior mirrors</li> </ul>		•		
• Front fog lights – Standard on 4500 models.	T3U	0	105.00	126.00


MECHANICAL				Option code	Edition	Price (£) exc. VAT	F
Transmission Six-speed manual gearbox: FWD models: • Transverse engine RWD/RWD DRW models: • Long	•				•		
Tecshift six-speed transmission:		e clutch and gears	lection to the standard six speed transmission.				
<ul> <li>the vehicle can be driven by an</li> <li>Electronic gear selection – Tecs</li> <li>Automatic or manual.</li> <li>Automatic mode – The driver se</li> </ul>	'Automatic-only' driving shift also controls gear so elects forward or reverse change gear sequentially	licence holder. election, leaving the gear and Tecshift by pushing the le	driver with two gear-shifting options.  oes everything else, just like an Automatic gearbox. er forward (higher gear) or pulling it backwards (lower gear). n manual mode		0	See pri	ce pa
Steering							,
<ul> <li>Power-assisted rack and pinion</li> </ul>	system • Turns lock-to-	lock: 3.7					
Turning circles	Kerb-to-kerb	Wall-to-wall					
FWD L1	12.0m (39.3ft.)	12.5m (41.0ft.)					
FWD/RWD/RWD DRW L2	13.6m (44.6ft.)	14.1m (46.2ft.)					
FWD L3	15.7m (51.5ft.)	16.2m (53.1ft.)					
RWD/RWD DRW L3	13.6m (44.6ft.)	14.1m (46.2ft.)					
RWD/RWD DRW L4	15.7m (51.5ft.)	16.2m (53.1ft.)					
Brakes							
Front ventilated disc brakes: • FWD/RWD/RWD DRW: 302mr	m x 28mm				•		
Rear disc brakes: • FWD/RWD: 305mm x 12mm • F	RWD DRW: 305mm x 181	mm					

MECHANICAL CONTINUED	Option code	Edition	Price (£) exc. VAT	Price (£) inc. VAT
Fuel tank • 80 litres (17.6 gallons) capacity		•		
• 105 litres (23.1 gallons) capacity – Not available on Core Conversions (excluding L3 Box)	NH7	0	110.00	132.00
AdBlue® tank • 26 litres (5.7 gallons) capacity		•		
<ul> <li>Towing</li> <li>Tow bar with 13-pin electrics (does not suit trailers with LED lights) • Trailer stability programme</li> <li>Unless specific exemptions apply, vehicles operated with a trailer, where the combined weight of the vehicle, trailer and payload exceeds 3500kg, require a digital tachograph. For trailers with LED lights use genuine</li> <li>Vauxhall Accessory tow bars which also include trailer stability programme. Not available on Aluminium</li> <li>Tipper L4 H1 RWD Crew Cab DRW models.</li> </ul>	VR2/VTO	0	385.00	462.00
Electrical • 95Ah maintenance-free battery (105Ah on Tecshift models) • 185A alternator		•		
• Second battery – Requires six-pin electrical connector. Not available with single passenger seat options, spare wheel or Convenience Pack on FWD models.	ОВС	0	485.00	582.00
CANbus interface Allows the vehicle's electrical systems to integrate with additional equipment – Standard on RWD DRW 4500 models.	KC6	0	135.00	162.00
Six-pin electrical connector for conversions  - Standard on Dropside/Tipper.	KPD	0	60.00	72.00

MECHANICAL CONTINUED	Option code	Edition	Price (£) exc. VAT	Price (£) inc. VAT
Front suspension  • MacPherson type • Independent double wishbones • Coil springs • Telescopic dampers		•		
Rear suspension  • Tubular axle • Telescopic dampers • Variable rate leaf springs  FWD models: • Single leaf springs • Single rear wheels  RWD models: • Double leaf springs • Single rear wheels  RWD DRW models: • Triple leaf springs • Twin rear wheels		•		
Body Conversion Pack A (Chassis Cab)  • Extended wiring loom • Six-pin connector for conversions • 16-pin connector for cab-based conversions	_ XZCM	0	95.00	114.00
Body Conversion Pack B (Crew and Platform Cab)  • Extended wiring loom • Six-pin connector for conversions	XZCN	0	60.00	72.00

ADDITIONAL FEATURES	Option code	Edition	Price (£) exc. VAT	Price (£) inc. VAT
Tipper Tipper assembly: • Five-stage chrome-plated underfloor ram • Sliding and internal self-lubricating components made of reinforced nylon and Teflon • Anti-vibration Teflon plates on a secondary frame				
Tipper deck:  • Steel platform, powder coated in dark grey • Integrated cabin protection and ladder rack  • 400mm anodised aluminium removable side and rear alloy panels with recessed hinges  • Top and bottom hinged rear panel • Recessed side and tailboard operating levers  • Removable rear posts • Galvanised fixing bolts • Automatically releasing rear panel during the rear tipping phase  • Frame and cross-members in edged galvanised sheet		•		
<ul> <li>Electrics:</li> <li>Audible warning during operation</li> <li>Fused power supply with isolator switch</li> <li>Electro/hydraulic power pack</li> <li>Side lights where required</li> <li>Remote control on wander lead located behind driver's seat</li> </ul>				
<ul> <li>Exterior:</li> <li>Additional half-height tool box on L3 Chassis Cab Tipper models (2100 x 650 x 750mm)</li> <li>Side-protection under-run bars – 4500 models only.</li> </ul>				
Load restraint: • Eight integrated load lashing points conforming to DIN 75410 standards				
Dropside				
<ul> <li>Exterior:</li> <li>Plywood load floor with non-slip resin surface coating • Integrated cabin protection and ladder rack</li> <li>400mm anodised aluminium removable side and rear alloy panels with recessed hinges • Removable rear posts</li> <li>Integrated load lashing rings conforming to DIN 75410 standards • Rear mudguards • Galvanised fixing bolts</li> <li>Side lights where required • Frame and cross-members in edged galvanised sheet • Side-protection under-run bars – 4500 models only.</li> </ul>		•		
Box Van				
<ul> <li>Interior/exterior:</li> <li>Polyester lightweight box with smooth external appearance • Aluminium frame • Long arm exterior mirrors</li> <li>18mm plywood covered anti-slip floor • Twin rear 270° opening aluminium doors • Folding rear step fitted to offside</li> </ul>		•		
Rear roller shutter door	D5W	0	760.00	912.00

#### **EXTERIOR COLOURS**



The colours reproduced may vary slightly from the actual paint colour. As a result they should be used as a guide only. Your Vauxhall Retailer has a comprehensive display of our paint samples. On Cab and Conversion variants the colours illustrated apply to the vehicle cab only.

● = Standard equipment. ○ = Optional at extra cost.

## WHEELS AND TYRES

	Option code	Edition	Price (£) exc. VAT	Price (£) inc. VAT
FWD 2800/3300 models				
<ul> <li>6.5J x 16-inch steel wheels</li> <li>215/65 R 16 tyres</li> <li>Full-size spare wheel</li> <li>Wheel centre covers</li> </ul>		•		
FWD 3500 models				
<ul> <li>6.5J x 16-inch steel wheels</li> <li>225/65 R 16 tyres</li> <li>Full-size spare wheel</li> <li>Wheel centre covers</li> </ul>		•		
RWD 3500 models				
<ul> <li>7J x 16-inch steel wheels</li> <li>235/65 R 16 tyres</li> <li>Full-size spare wheel</li> <li>Wheel centre covers</li> </ul>		•		
RWD DRW 3500/4500 models				
<ul> <li>5.5J x 16-inch steel wheels</li> <li>195/75 R 16 tyres</li> <li>Twin rear wheels</li> <li>Full-size spare wheel</li> </ul>		•		
All-season tyres - Continental Vanco Four Season 2	NDI		2000	422.00
FWD models only: 225/65 R 16 - Not available on FWD 2800 models.	NRK	0	360.00	432.00
Full-diameter wheel covers	0.00		60.00	72.00
– Not available on RWD DRW models.	QP9	0	60.00	72.00
Tyre inflation kit in lieu of spare wheel – Not available on RWD/RWD DRW models.	WTC	N/C	No-cos	t option

### DIESEL ENGINES

Engine (Front-wheel drive models)	2.3 (135PS) Turbo D BlueInjection	2.3 (150PS) Turbo D BlueInjection with S/S	2.3 (180PS) Turbo D BlueInjection with S/S
Capacity	2298cc	2298cc	2298cc
Maximum power	135PS (99kW) @ 3500rpm	150PS (110kW) @ 3500rpm	180PS (132kW) @ 3500rpm
Maximum torque	360Nm (266 lb.ft.) @ 1600rpm	385Nm (284 lb.ft.) @ 1750rpm	400Nm (295 lb.ft.) @ 1500-2750rpm
Configuration	4 cylinders, 4 valves per cylinder, double overhead camshafts	4 cylinders, 4 valves per cylinder, double overhead camshafts	4 cylinders, 4 valves per cylinder, double overhead camshafts
Fuel/induction system	Twin variable geometry turbochargers with intercoolers. Common rail fuel injection	Twin variable geometry turbochargers with intercoolers. Common rail fuel injection	Twin variable geometry turbochargers with intercoolers. Common rail fuel injection
Emission compliance	Euro 6D TEMP	Euro 6D TEMP	Euro 6D TEMP
WLTP fuel economy range – mpg (I/100km)	26.9 (10.5) – 31.4 (9.0)	27.4 (10.3) – 32.2 (8.8)	26.9 (10.5) – 31.4 (9.0)
WLTP CO <sub>2</sub> emission range – g/km	276 – 236	270 – 230	277 – 235
Service interval	25,000 miles or two years (whichever occurs sooner)	25,000 miles or two years (whichever occurs sooner)	25,000 miles or two years (whichever occurs sooner

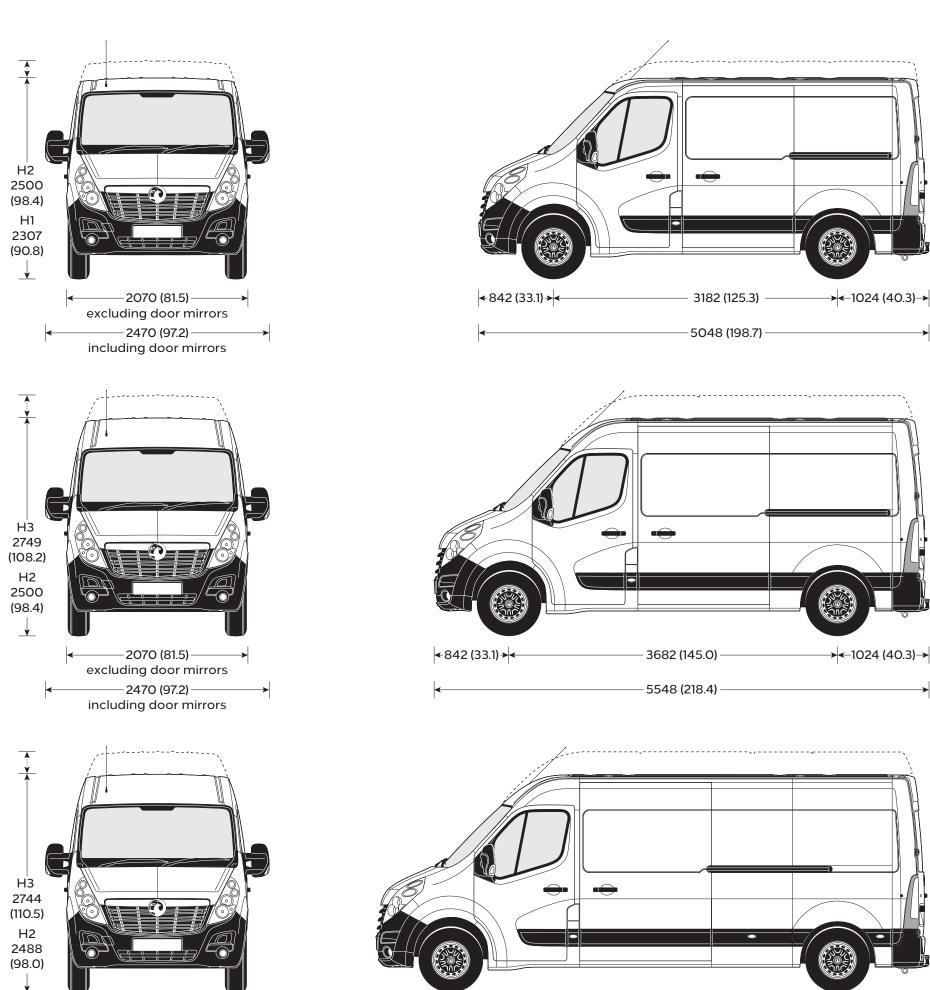
Engine (Rear-wheel drive models*)	2.3 (130PS) Turbo D BlueInjection	2.3 (145PS) Turbo D BlueInjection with S/S	2.3 (165PS) Turbo D BlueInjection with S/S
Capacity	2298cc	2298cc	2298cc
Maximum power	130PS (96kW) @ 3500rpm	145PS (107kW) @ 3500rpm	165PS (120kW) @ 3500rpm
Maximum torque	330Nm (243 lb.ft.) @ 1500rpm	360Nm (266 lb.ft.) @ 1500rpm	380Nm (266 lb.ft.) @ 2000rpm
Configuration	4 cylinders, 4 valves per cylinder, double overhead camshafts	4 cylinders, 4 valves per cylinder, double overhead camshafts	4 cylinders, 4 valves per cylinder, double overhead camshafts
Fuel/induction system	Twin variable geometry turbochargers with intercoolers. Common rail fuel injection	Twin variable geometry turbochargers with intercoolers. Common rail fuel injection	Twin variable geometry turbochargers with intercoolers. Common rail fuel injection
Emission compliance	EuroVId	EuroVId	EuroVId
Service interval	25,000 miles or two years (whichever occurs sooner)	25,000 miles or two years (whichever occurs sooner)	25,000 miles or two years (whichever occurs soone

S/S = Start/Stop. \*RWD heavy-duty engines have no requirement to comply with WLTP legislation.

Vehicles with BlueInjection technology will need regular AdBlue® top-ups also between servicing requirements. An indicator integrated into the on-board computer will warn you when you need to top up. More information under www.vauxhall.co.uk/adblue In accordance with regulations R (EC) No. 715/2007 and R (EC) No. 692/2008 (in the versions respectively applicable).

# MOVANO FWD PANEL VAN SPECIFICATIONS

<b>Loadspace Dimensions</b>			L1	L	2	L3
Maximum length			2583 (101.7)	3083	(121.4)	3733 (147.0)
Maximum width			1765 (69.5)	1765 (	69.5)	1765 (69.5)
Width between wheel a	rches		1380 (54.3)	1380 (	(54.3)	1380 (54.3)
Maximum height – H1			1700 (66.9)	_	•	_
Maximum height – H2			1894 (74.6)	1894 (	(74.6)	1894 (74.6)
Maximum height – H3			_	2144 (	84.4)	2144 (84.4)
Loadspace Access						
Side door aperture heig	ht – H1		1581 (62.2)	_	•	_
Side door aperture heig	ht - H2/H3		1780 (70.1)	1780	(70.1)	1780 (70.1)
Side door aperture widt	h		1050 (41.3)	1270 (	50.0)	1270 (50.0)
Rear door aperture heig	ht – H1		1627 (64.0)	_	-	_
Rear door aperture heig	ht - H2/H3		1820 (71.7)	1820	(71.7)	1820 (71.7)
Rear door aperture widt	h		1577 (62.1)	1577 (	(62.1)	1577 (62.1)
Loading height (unlader	n)		563 (22.2)	562 (	22.1)	557 (21.9)
	L1 H1	L1 H2	L2 H2	L2 H3	L3 H2	L3 H3
Loadspace Volumes cu.	m (cu.ft.)					
Panel Van – Maximum	7.8 (275)	8.6 (304)	10.8 (381)	12.3 (434)	13.0 (459)	14.8 (523)
Panel Van – VDA	7.0 (247)	_	9.4 (322)	_	11.3 (399)	_



**←**842 (33.1) **→←** 

— 2070 (81.5) —

excluding door mirrors
——— 2470 (97.2)———

including door mirrors

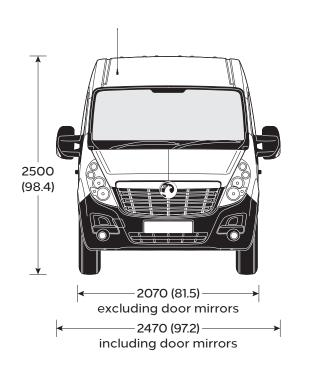
→**←**1024 (40.3)→

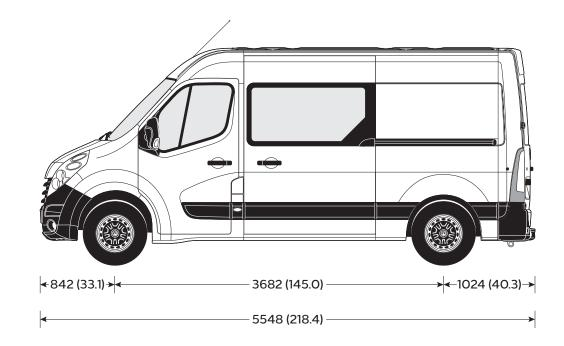
4332 (170.6)

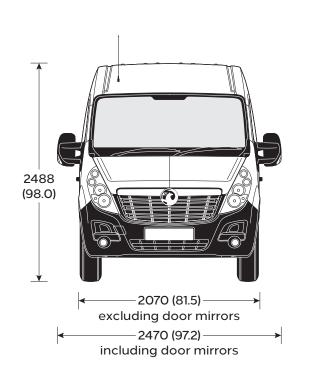
-6198 (244.0) —

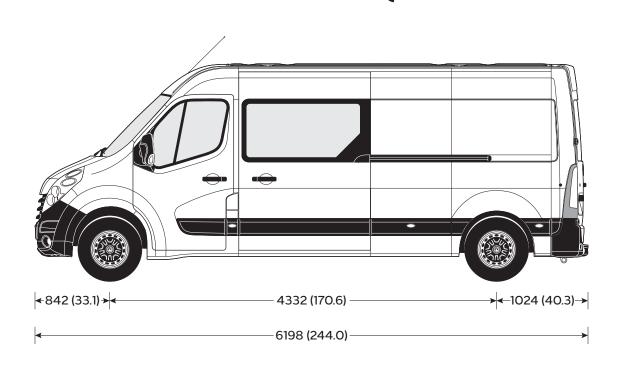
#### MOVANO FWD DOUBLECAB SPECIFICATIONS

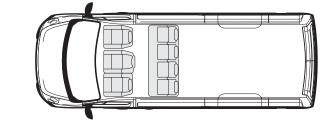
Loadspace Dimensions	L2	L3
Maximum length at load floor	2175 (85.6)	2825 (111.2)
Maximum length behind rear seats	1990 (78.3)	2640 (103.9)
Maximum width	1765 (69.5)	1765 (69.5)
Width between wheel arches	1380 (54.3)	1380 (54.3)
Maximum height	1894 (74.6)	1894 (74.6)
Loadspace Access		
Side door aperture height	1780 (70.1)	1780 (70.1)
Side door aperture width	1270 (50.0)	1270 (50.0)
Rear door aperture height	1820 (71.7)	1820 (71.7)
Rear door aperture width	1577 (62.1)	1577 (62.1)
Loading height (unladen)	562 (22.1)	557 (21.9)
Loadspace Volumes cu.m (cu.ft.)		
Doublecab	6.9 (244)	9.0 (318)





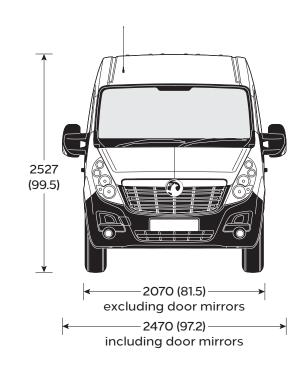


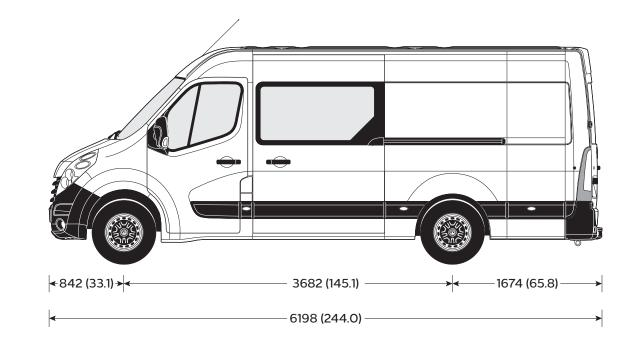




#### MOVANO RWD DOUBLECAB SPECIFICATIONS

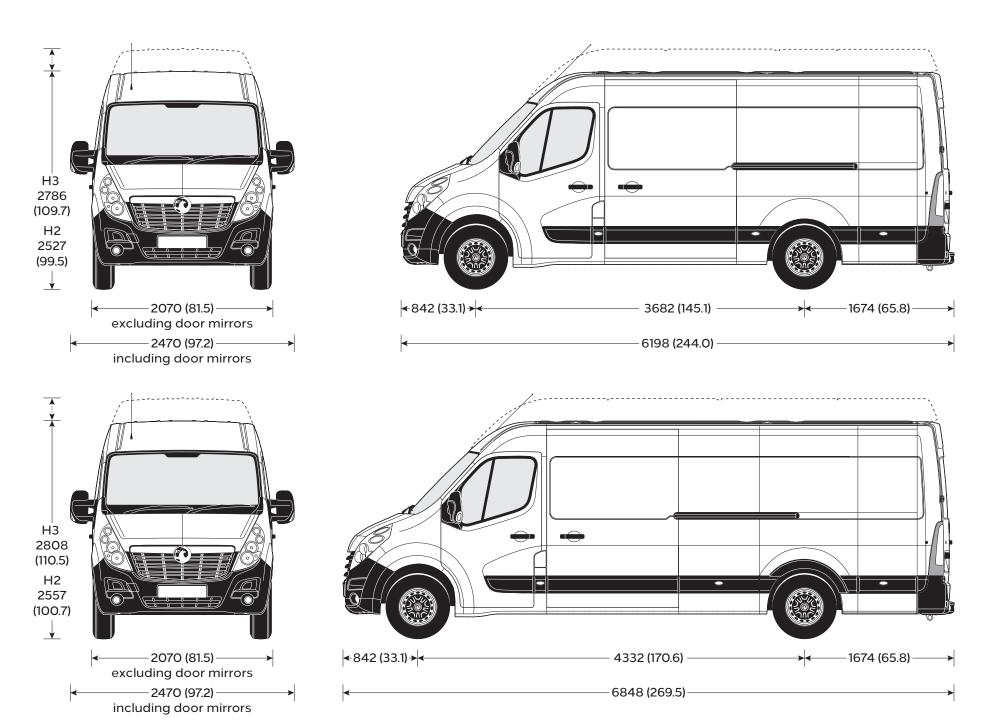
Loadspace Dimensions	L3
Maximum length at load floor	2825 (111.2)
Maximum length behind rear seats	2640 (103.9)
Maximum width	1765 (69.5)
Width between wheel arches	1380 (54.3)
Maximum height	1798 (70.8)
Loadspace Access	
Side door aperture height	1684 (66.3)
Side door aperture width	1270 (50.0)
Rear door aperture height	1724 (67.9)
Rear door aperture width	1577 (62.1)
Loading heights (unladen)	674 (26.5) – 696 (27.4)
Loadspace Volumes cu.m (cu.ft.)	
Doublecab	8.4 (297)





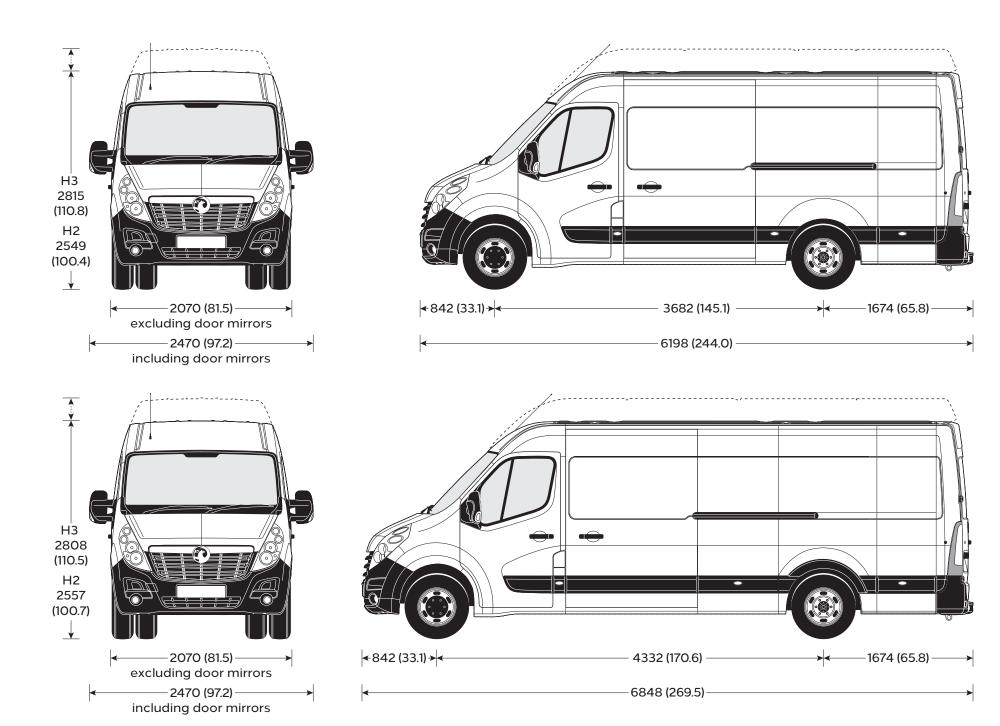
### MOVANO RWD PANEL VAN SPECIFICATIONS

Loadspace Dimensions		L3		
Maximum length		3733 (147.0)	438	33 (172.6)
Maximum width		1765 (69.5)	176	65 (69.5)
Width between wheel arches		1380 (54.3)	138	30 (54.3)
Maximum height – H2	1798 (70.8) 179		98 (70.8)	
Maximum height – H3	2048 (80.6) 2048		48 (80.6)	
Loadspace Access			,	
Side door aperture height		1684 (66.3) 1684 (6		34 (66.3)
Side door aperture width		1270 (50.0) 1270 (		'O (50.0)
Rear door aperture height		1724 (67.9)	17:	24 (67.9)
Rear door aperture width		1577 (62.1) 1577 (		77 (62.1)
Loading heights (unladen)	69	696 (27.4) – 724 (28.5)		7 (28.2)
	L3 H2	L3 H3	L4 H2	L4 H3
Loadspace Volumes cu.m (cu.ft.)				
Panel Van – Maximum	12.4 (438)	14.2 (501)	14.9 (526)	17.0 (600)
Panel Van – VDA	10.9 (385)	12.2 (431)	12.9 (456)	14.1 (498)



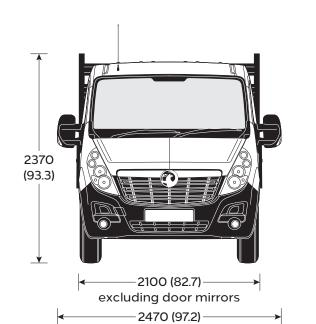
## MOVANO RWD DRW PANEL VAN SPECIFICATIONS

Loadspace Dimensions		L3		L4
Maximum length		3733 (147.0)	43	83 (172.6)
Maximum width		1765 (69.5)	17	65 (69.5)
Width between wheel arches		1080 (42.5)	10	80 (42.5)
Maximum height – H2		1798 (70.8)	179	98 (70.8)
Maximum height – H3		2048 (80.6)	20	48 (80.6)
Loadspace Access				
Side door aperture height		1684 (66.3) 1684 (		84 (66.3)
Side door aperture width		1270 (50.0) 1270		70 (50.0)
Rear door aperture height		1724 (67.9) 1724		24 (67.9)
Rear door aperture width		1577 (62.1) 1577		77 (62.1)
Loading heights	72	3 (28.4) – 724 (2	28.5) 7	17 (28.2)
	L3 H2	L3 H3	L4 H2	L4 H3
Loadspace Volumes cu.m (cu.ft.)				
Panel Van – Maximum	12.4 (438)	14.2 (501)	14.9 (526)	17.0 (600)
Panel Van – VDA	10.7 (378)	12.0 (424)	12.7 (448)	13.9 (491)

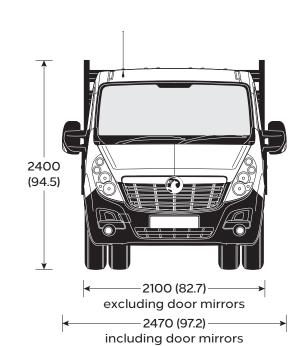


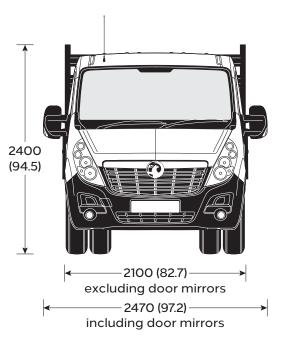
### MOVANO TIPPER SPECIFICATIONS

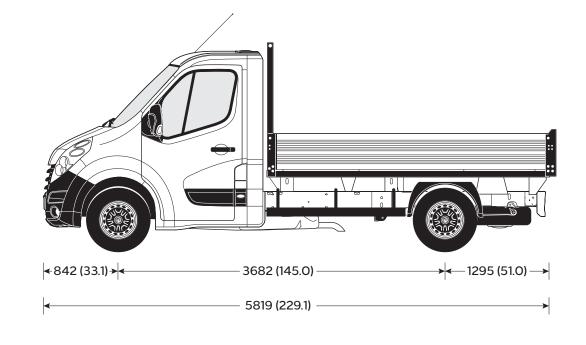
Loadspace Dimensions	L2 FWD	L2 RWD DRW	L3 RWD DRW
Maximum length	3205 (126.2)	3205 (126.2)	3105 (122.2)
Maximum width	2040 (80.3)	2040 (80.3)	2040 (80.3)
Body side height	400 (15.7)	400 (15.7)	400 (15.7)
Loading height (unladen)	1090 (42.9)	1090 (42.9)	1090 (42.9)
Load area sq.m (sq.ft.)	6.5 (69.4)	6.5 (69.4)	6.3 (68.2)

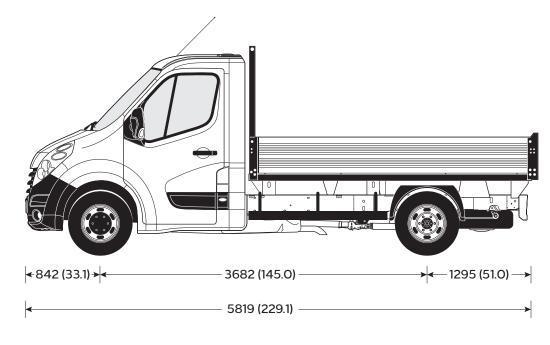


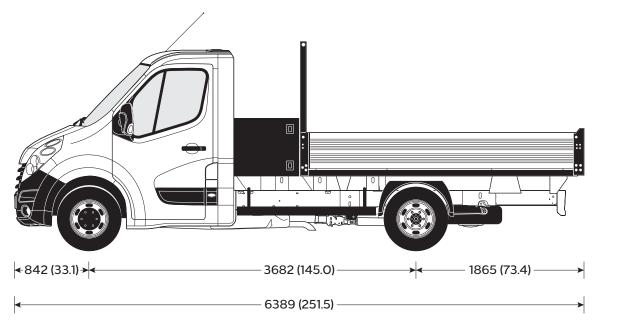
including door mirrors





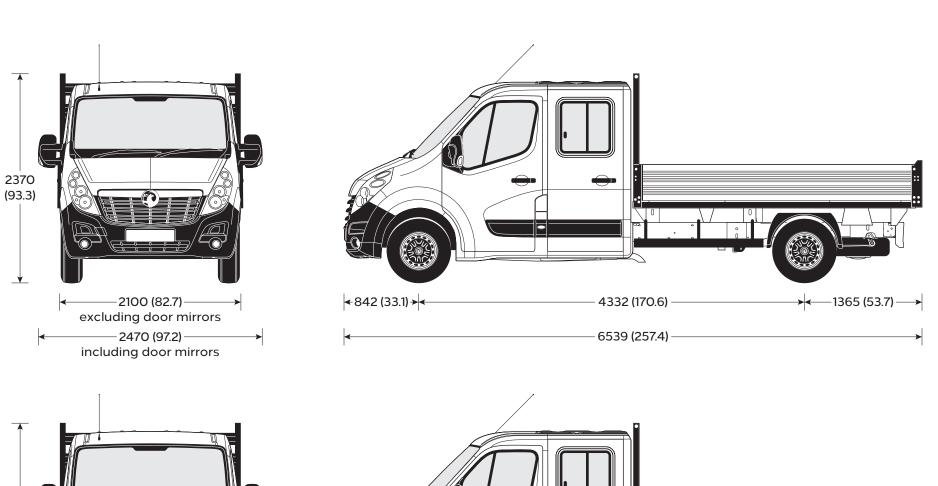






### MOVANO CREW CAB TIPPER SPECIFICATIONS

Loadspace Dimensions	L3 FWD	L3 RWD DRW
Maximum length	3205 (126.2)	3105 (122.2)
Maximum width	2040 (80.3)	2040 (80.3)
Body side height	400 (15.7)	400 (15.7)
Loading height (unladen)	1090 (42.9)	1090 (42.9)
Load area sq.m (sq.ft.)	6.5 (69.4)	6.3 (68.2)



- 3682 (145.0) -

-6438 (253.4)-

- 1914 (75.3) -

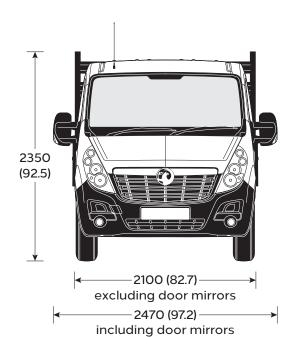
**←**842 (33.1) **→←** 

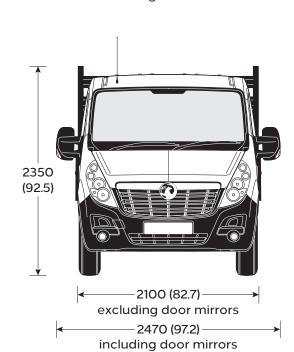
excluding door mirrors

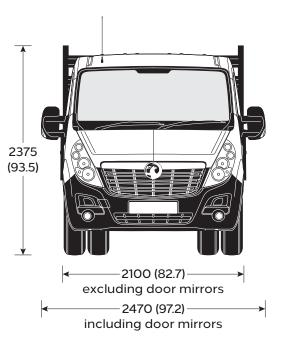
including door mirrors

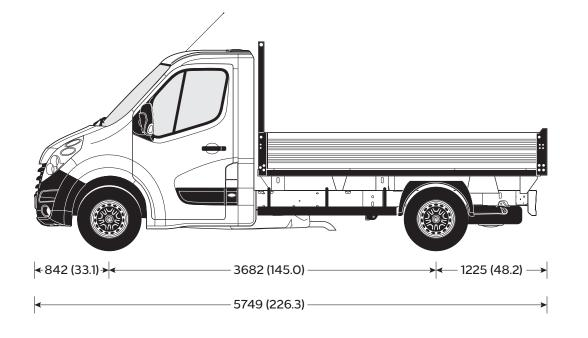
### MOVANO DROPSIDE SPECIFICATIONS

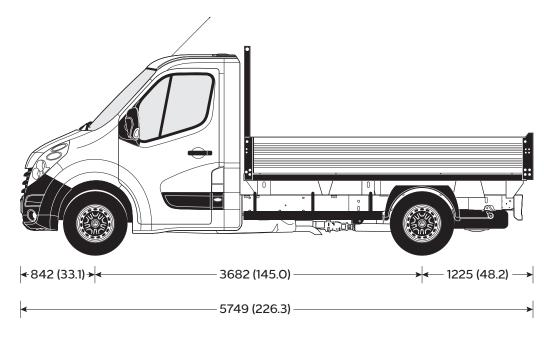
Loadspace Dimensions	L2 FWD	L2 RWD	L2 RWD DRW
Maximum length	3170 (124.8)	3170 (124.8)	3170 (124.8)
Maximum width	2040 (80.3)	2040 (80.3)	2040 (80.3)
Body side height	400 (15.7)	400 (15.7)	400 (15.7)
Loading height (unladen)	1026 (40.4)	1026 (40.4)	1026 (40.4)
Load area sq.m (sq.ft.)	6.5 (70.0)	6.5 (70.0)	6.5 (70.0)

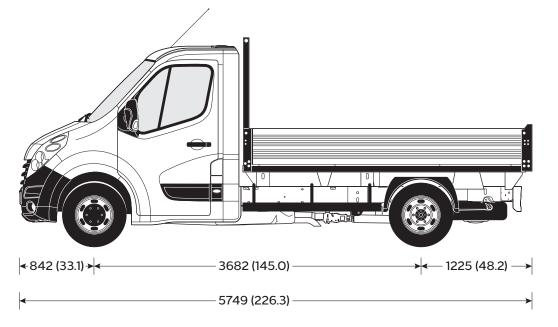






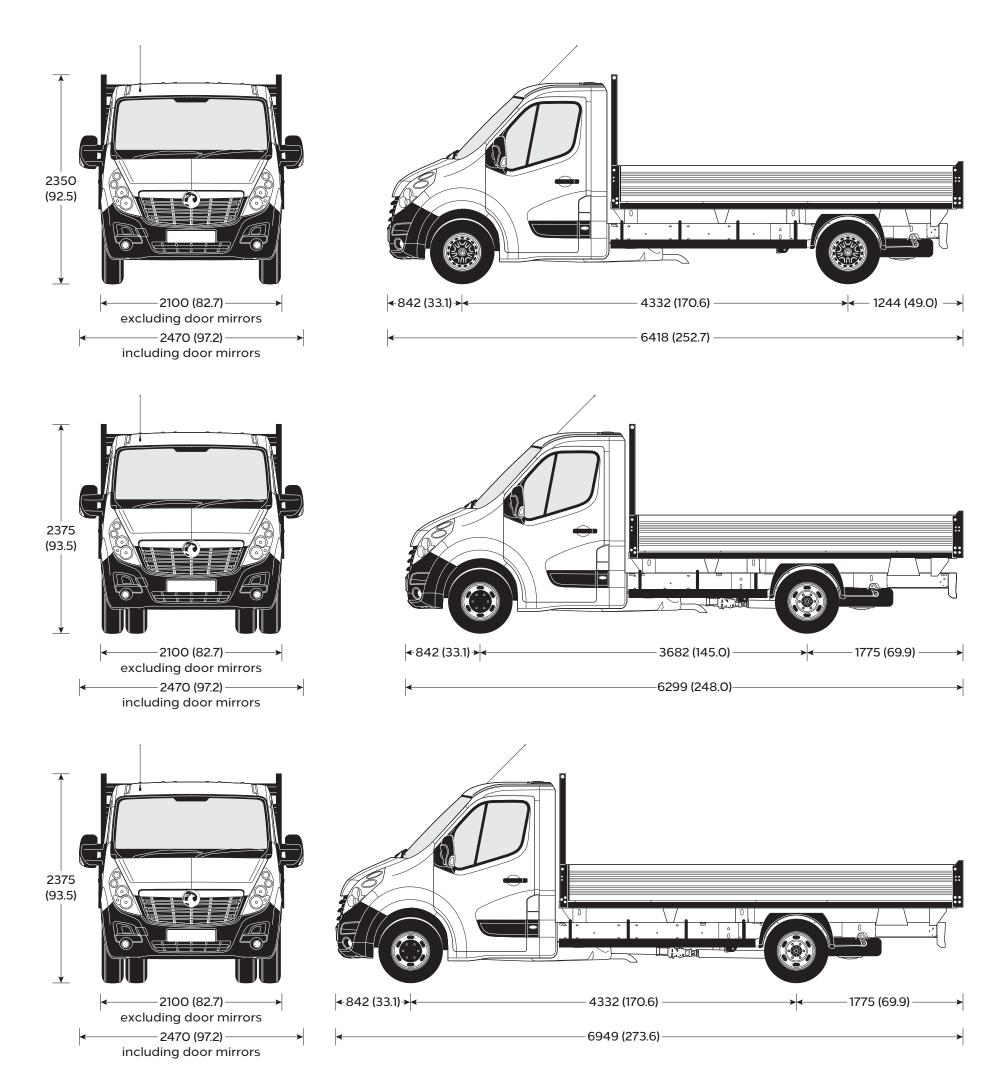






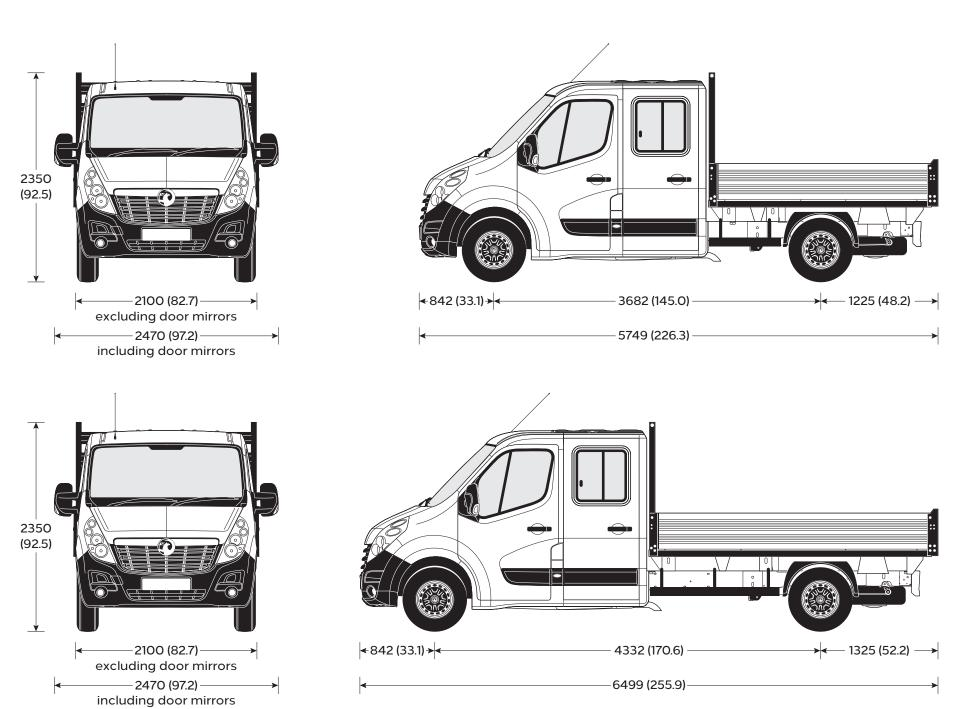
### MOVANO DROPSIDE SPECIFICATIONS

Loadspace Dimensions	L3 FWD	L3 RWD DRW	L4 RWD DRW
Maximum length	3900 (153.5)	3700 (145.7)	4470 (176.0)
Maximum width	2040 (80.3)	2040 (80.3)	2040 (80.3)
Body side height	400 (15.7)	400 (15.7)	400 (15.7)
Loading height (unladen)	1026 (40.4)	1026 (40.4)	1026 (40.4)
Load area sq.m (sq.ft.)	7.8 (83.9)	7.6 (81.8)	8.9 (95.8)



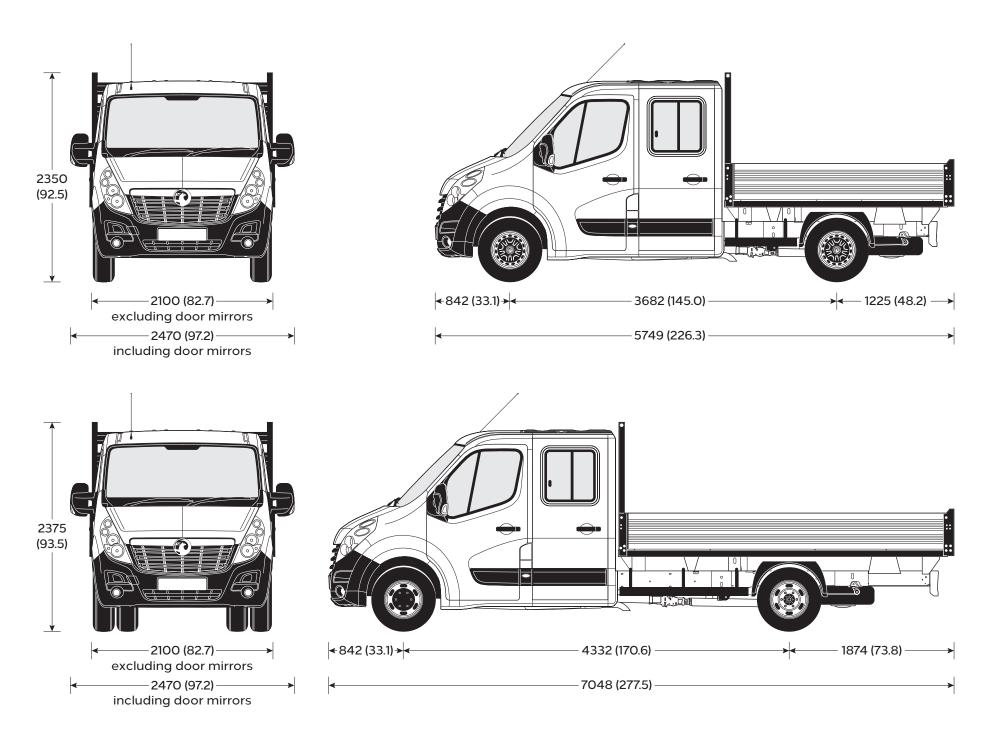
### MOVANO DROPSIDE CREW CAB SPECIFICATIONS

Loadspace Dimensions	L2 FWD	L3 FWD
Maximum length	2501 (98.5)	3170 (124.8)
Maximum width	2040 (80.3)	2040 (80.3)
Body side height	400 (15.7)	400 (15.7)
Loading height (unladen)	1026 (40.4)	1026 (40.4)
Load area sq.m (sq.ft.)	4.9 (52.7)	6.5 (70.0)



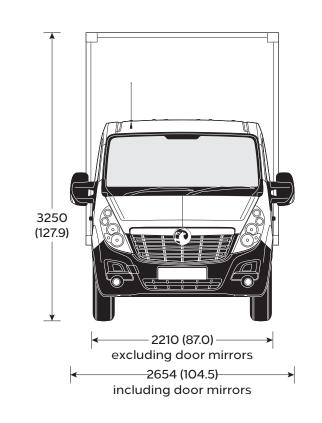
### MOVANO DROPSIDE CREW CAB SPECIFICATIONS

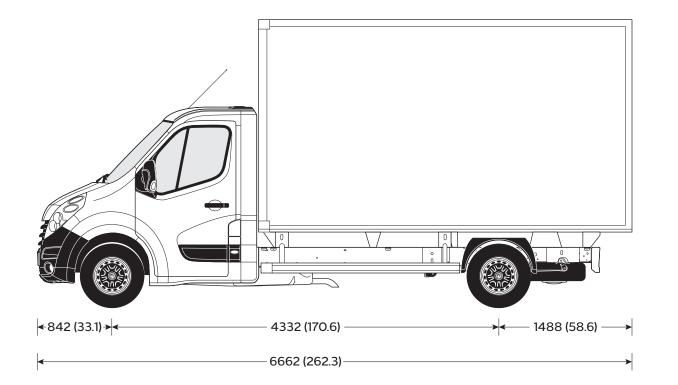
Loadspace Dimensions	L2 RWD	L4 RWD DRW
Maximum length	2501 (98.5)	3702 (145.7)
Maximum width	2040 (80.3)	2040 (80.3)
Body side height	400 (15.7)	400 (15.7)
Loading height (unladen)	1026 (40.4)	1026 (40.4)
Load area sq.m (sq.ft.)	4.9 (52.7)	7.6 (81.8)



### MOVANO BOX VAN SPECIFICATIONS

1.2.20 a m. E\	
L3 20cu.m FWD	
4100 (161.4)	
2150 (84.6)	
2200 (86.6)	
1050 (41.3)	
19.4 (685.1)	





# MOVANO CHASSIS CAB SPECIFICATIONS

Movano chassis cab models feature rugged box section chassis rails, featuring wide top sections with built-in mounting points. The bolted rear under-run bar on 4.5T variants provides additional in-built safety, as well as ample margins for additional bodywork while retaining outstanding payloads.

**←**842 (33.1) **→ ←** 3682 (145.0) **→**← 1119 (44.1) → excluding door mirrors 5643 (222.2) - 2470 (97.2) including door mirrors **←**842 (33.1) → **←** 3682 (145.0) **>≺** 1119 (44.1) excluding door mirrors 5643 (222.2) including door mirrors -2070 (81.5) <del>-</del> **←842 (33.1)** 4332 (170.6) →**←** 1119 (44.1) excluding door mirrors

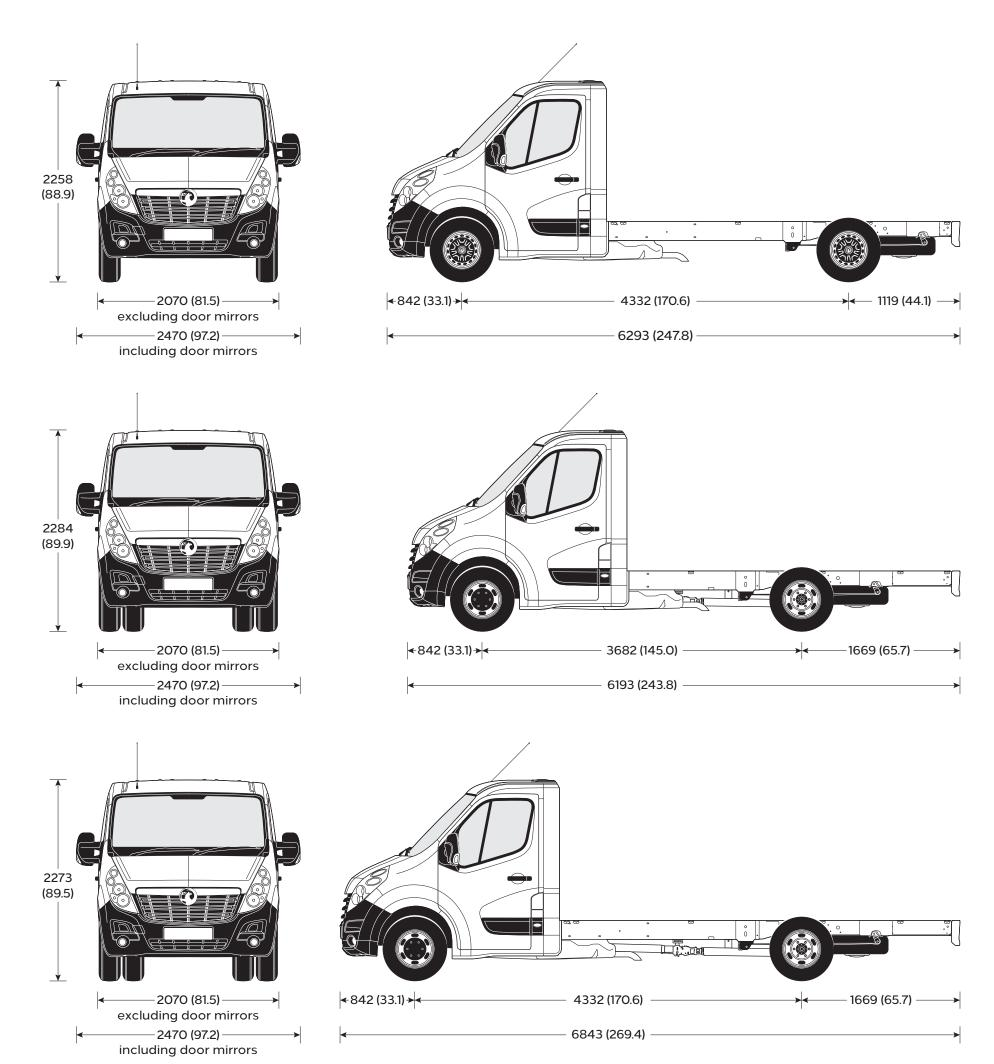
2470 (97.2) including door mirrors

6293 (247.8)

All conversions must follow 'Vauxhall Convertor Requirements' including recommended dimensional data, detailed within Part 1, available at: www.converters-and-groupe-psa.com. The weight of any fitted conversion body will have to be deducted from these figures to establish actual payload and is subject to correct weight distribution. Variations from the recommended dimensions or weights may affect the vehicle's overall centre of gravity and stability. From 29 April 2013 conversion of N1 vehicles was affected by changes to type approval – for further information refer to the VCA website (N2 vehicles were affected from 29 October 2014). For further information please contact conversions@vauxhall.co.uk

### MOVANO CHASSIS CAB SPECIFICATIONS

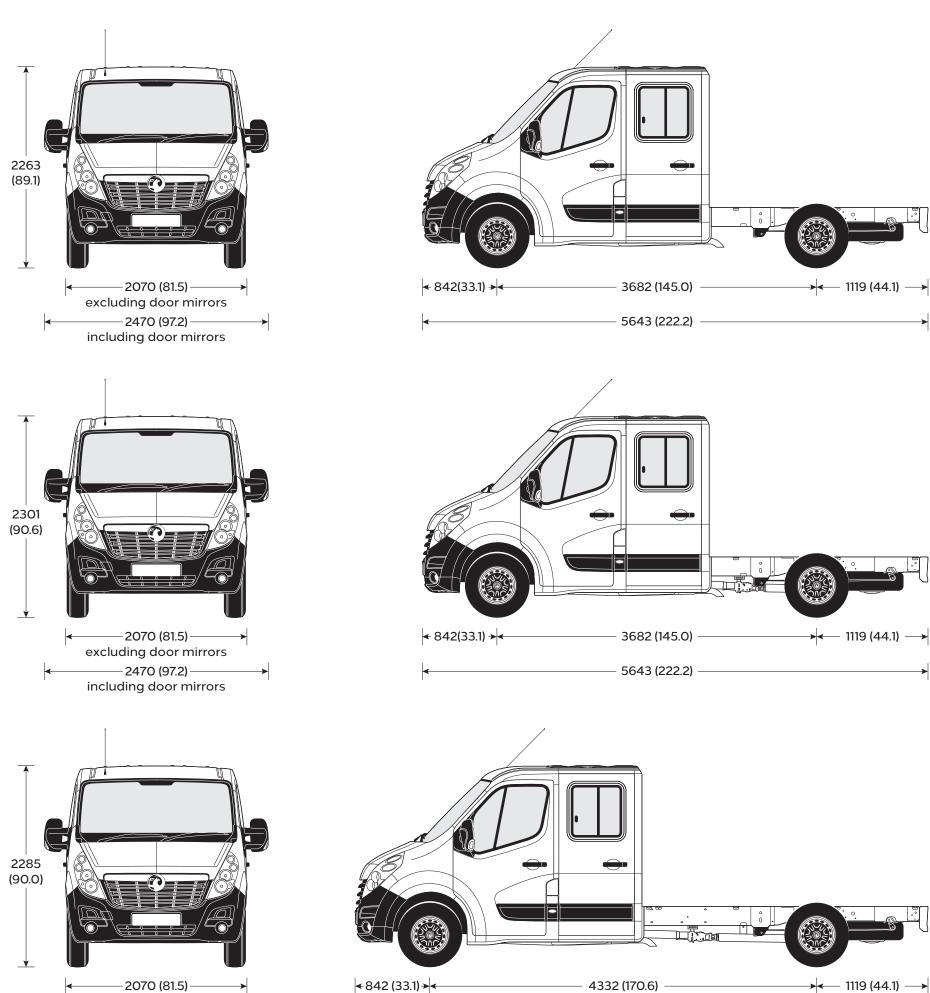
Movano chassis cab models feature rugged box section chassis rails, featuring wide top sections with built-in mounting points. The bolted rear under-run bar on 4.5T variants provides additional in-built safety, as well as ample margins for additional bodywork while retaining outstanding payloads.



All conversions must follow 'Vauxhall Convertor Requirements' including recommended dimensional data, detailed within Part 1, available at: www.converters-and-groupe-psa.com. The weight of any fitted conversion body will have to be deducted from these figures to establish actual payload and is subject to correct weight distribution. Variations from the recommended dimensions or weights may affect the vehicle's overall centre of gravity and stability. From 29 April 2013 conversion of N1 vehicles was affected by changes to type approval – for further information refer to the VCA website (N2 vehicles were affected from 29 October 2014). For further information please contact conversions@vauxhall.co.uk

### MOVANO CHASSIS CREW CAB SPECIFICATIONS

Crew cab models provide the same choice of body configurations and GVWs as our chassis cab variants but introduce an added dose of versatility by providing extra accommodation for four additional crew members.



6293 (247.8)

excluding door mirrors

2470 (97.2) including door mirrors

All conversions must follow 'Vauxhall Convertor Requirements' including recommended dimensional data, detailed within Part 1, available at: www.converters-and-groupe-psa.com. The weight of any fitted conversion body will have to be deducted from these figures to establish actual payload and is subject to correct weight distribution. Variations from the recommended dimensions or weights may affect the vehicle's overall centre of gravity and stability. From 29 April 2013 conversion of N1 vehicles was affected by changes to type approval – for further information refer to the VCA website (N2 vehicles were affected from 29 October 2014). For further information please contact conversions@vauxhall.co.uk

### MOVANO CHASSIS CREW CAB SPECIFICATIONS

Crew cab models provide the same choice of body configurations and GVWs as our chassis cab variants but introduce an added dose of versatility by providing extra accommodation for four additional crew members.

**←**842 (33.1) → **←** 4332 (170.6) -2070 (81.5) -**→**← 1119 (44.1) → excluding door mirrors 6293 (247.8) - 2470 (97.2) including door mirrors **←**842 (33.1) → **←** 3682 (145.0) -1669 (65.7)excluding door mirrors 6193 (243.8) including door mirrors -1669 (65.7)--2070 (81.5) <del>-</del> **←**842 (33.1) → **←** 4332 (170.6) excluding door mirrors

6843 (269.4)

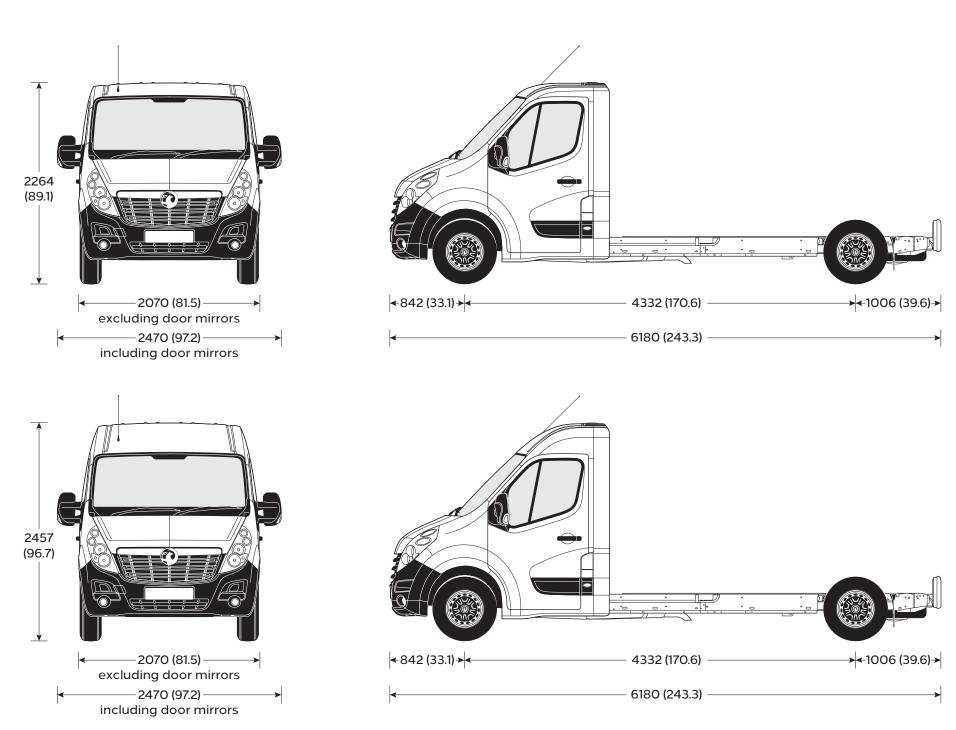
- 2470 (97.2) -

including door mirrors

All conversions must follow 'Vauxhall Convertor Requirements' including recommended dimensional data, detailed within Part 1, available at: www.converters-and-groupe-psa.com. The weight of any fitted conversion body will have to be deducted from these figures to establish actual payload and is subject to correct weight distribution. Variations from the recommended dimensions or weights may affect the vehicle's overall centre of gravity and stability. From 29 April 2013 conversion of N1 vehicles was affected by changes to type approval – for further information refer to the VCA website (N2 vehicles were affected from 29 October 2014). For further information please contact conversions@vauxhall.co.uk

### MOVANO PLATFORM CAB SPECIFICATIONS

Platform cabs are ideal for those conversions requiring a low floor and walk-through access from the cab. The interface panel makes for easy integration of the cab with the conversion body, while an extended-length wiring loom is available to power the rear lights or extended conversions.



All conversions must follow 'Vauxhall Convertor Requirements' including recommended dimensional data, detailed within Part 1, available at: www.converters-and-groupe-psa.com. The weight of any fitted conversion body will have to be deducted from these figures to establish actual payload and is subject to correct weight distribution. Variations from the recommended dimensions or weights may affect the vehicle's overall centre of gravity and stability. From 29 April 2013 conversion of N1 vehicles was affected by changes to type approval – for further information refer to the VCA website (N2 vehicles were affected from 29 October 2014). For further information please contact conversions@vauxhall.co.uk

## ACCESSORIES

SAFETY	Total (exc. VAT)
Safety kit (first aid kit, hi-vis vest and	k
warning triangle)	£13
Warning triangle	£8
First aid kit	£13
Hi-vis safety vest	
- Adult	£4
– Child 3-6 years (42cm)	£3
– Child 7-12 years (52cm)	£3
Emergency seat belt cutter and ham	nmer £16
Philips ADR620 dash cam	£91
Fire extinguisher with strap	
– 1kg	£19
– 2kg	£26
Spare bulb kit (H7)	£45
COMFORT	
Smokers pack	£39
Coat hanger	£55
Fragrance diffuser	£20
Fragrance cartridge	£15
PROTECTION	
Rear window grille	
– H1	£192
Side sliding door (right) window grille	
- L1	£158
Side sliding door (right) window grille	
- L2/L3/L4	£167
Carpet front floor mat	£52
Mudflaps (pair)	650
- front	£59
- rear RWD single wheels	£63
- rear RWD twin wheels	£53
- rear FWD	£45
Load compartment net	£79

TRANSPORT SOLUTIONS	Total (exc. VAT)
Base carrier (set of 2 bars)	
– H1	£286
– H2	£288
Aluminium roof rack tray (including	g roller)
– L1 H1	£1,027
– L1 H2	£1,027
– L2 H2	£1,152
– L3 H2	£1,143
– L4 H2	£819
Roof rack tray steel walkway	
– L1	£277
– L2	£320
– L3	£331
– L4	£351
Roof rack tray black steel walkway	1
– L4	£261
Roof carrier ladder	
– H1	£273
– H2	£292
Roof carriers	
Thule ladder tilt 311	£511
Thule ladder holder 330	£119
Thule ladder roller 335	£55
Thule front load stop system (side	profiles) £130
Thule front load stop system 321 (f	ront) £83
Thule ratchet tie down strap	£14
Thule fold down load stop 315	£52
Thule square bar adapter	£17

### **GLOSSARY OF TERMS**

#### **Plated weight**

The maximum weight to which a vehicle or an axle may be loaded, determined either by the design of the components or by legislation. All commercial vehicles must carry a manufacturer's 'plate' showing the vehicle and axle gross 'plated weights'. It is an offence to drive a vehicle in a condition where any of these weights are exceeded.

#### **Minimum Mass**

Minimum Mass ('Mass in running order' on Certificate of Conformity and 'Mass in Service' on V5C form) is defined according to European Type Approval and include all fluids, tools and 90% fuel load. It is minimum mass for this variant and does not consider local specification/trim or deletable options (specific to Movano). Weights are also subject to manufacturing tolerances (EU Legislation allows 5% tolerance).

#### **Gross Vehicle Weight (GVW)**

The total permissible weight of a vehicle including payload and passengers, as shown on the manufacturer's plate.

#### **Gross Combination Weight (GCW)**

The maximum permissible weight of a vehicle, including payload and passengers, combined with the total weight of any trailer it is towing. The maximum GCW weight limit is quoted on the vehicle plate and must not be exceeded.

#### **Payload**

The total permissible weight that can be carried without exceeding the vehicle's plated weight. Payload do not include driver but do take into consideration specification/trim level:

Weights are also subject to manufacturing tolerances (EU Legislation allows 5% tolerance). Payload does not consider any additional options that a customer may order.

#### Roof loads

- Combo roof load should not exceed 100kg including the weight of the roof rack/carrier
- Vivaro roof load should not exceed 170kg including the weight of the roof rack/carrier
- Movano roof load should not exceed 200kg (150kg on H1 models) including the weight of the roof rack/carrier. H3 are not permitted to carry roof loads

#### Maximum towing weight

The maximum weight of any trailer and its load which may be towed within the limit of the vehicle's plated Gross Combination Weight (GCW). It is based on the ability of the vehicle – at full GCW – to restart on a 12% gradient, which is approximately 1 in 8.3, at sea level. At altitudes above 1500 metres, the engine output may drop with a corresponding reduction in towing capability. It is the operator's responsibility to ensure that the trailer noseweight does not cause the rear axle plated weight of the towing vehicle to be exceeded.

Always fit Vauxhall towing attachments and accessories available from your Vauxhall Commercial Vehicle Retailer. They are designed specifically for Vauxhall models and carry a 12-month warranty.

#### **Light Duty and Heavy Duty cycles**

For a Light Duty cycle (EC regulation 715/2007 with designation 'Euro 6') the emissions of the whole vehicle are evaluated whereas for Heavy Duty cycle (EC regulation 595/2009 with designation 'Euro VI') only the engine is bench tested. The requirement of which cycle is necessary is determined by the reference mass of the vehicle. In the case of Movano, reference mass calculations dictate that:

- N1 FWD and M1 FWD are approved as Light Duty
- N1 RWD, N2 RWD and M2 FWD are approved as Heavy Duty

#### Conversions

With Vivaro a new conversion portal is introduced. This significantly improves the transparency and response of all communication with body-builders, and converters:

#### www.converters-and-groupe-psa.com

This website contains complete technical guidelines necessary to convert Vauxhall commercial vehicles – Combo (K9), Vivaro (K0) and Movano (X62). All vital and fundamental information is now located in one place:

- Conversion Guidelines
- Technical Data
- 3D CAD (coming)
- WLTP guidance
- Body shell ordering

Additionally there is a new Q&A service for technical questions, and the new conversion approval process will also be managed through this portal.

Any converter of Vauxhall product should create an account on this portal including those using IVA as approval process. In fact WLTP will make this necessary.

### Commercial Vehicle Categories Differences between M1/N1 and M2/

N2 (Vehicles with GVW above 3500kg)

Category M: Passenger carriers

Category M1: Vehicles designed and constructed for the carriage of passengers and comprising no more than eight seats in addition to the driver's seat.

Category M2: Vehicles designed and constructed for the carriage of passengers, comprising more than eight seats in addition to the driver's seat, and having a maximum mass not exceeding 5 tonnes.

Category N: Goods vehicles

Category N1: Vehicles designed and constructed for the carriage of goods and having a maximum mass not exceeding 3.5 tonnes.

Category N2: Vehicles designed and constructed for the carriage of goods and having a maximum mass exceeding 3.5 tonnes but not exceeding 12 tonnes.

Specific differences, all M2/N2 require the following:

**Speed limiter:** All M2/N2 vehicles are legally required to be speed limited. M2 to 62mph and N2 to 56mph.

### **GLOSSARY OF TERMS**

Driver licence: Commercial vehicles with GVW greater than 3.5 tonnes have different license requirements. For any new drivers C1 category is necessary. Under some circumstances (social purposes for a non-commercial body) it is possible to drive a minibus without a D1 entitlement (Minibus) however eligibility for this exemption should be confirmed with DVSA.

**Driver CPC:** Driver Certificate of Professional Competence mandates 35 hours of periodic training every 5 years to maintain licence (from September 2014).

Tachograph: It is a legal requirement to administer the activities of drivers subject to the EU or AETR drivers' hours rules, and also record the vehicle's speed, distance and time. A Smart Card is required for digital tachograph and these are available from the DVLA. The tachograph of a new vehicle must be calibrated within two weeks of first registration.

Operator's Licence: This may also be required to ensure that vehicles are kept safe and in good condition at all times. Specifically for M2, PSV (public service vehicle) operator's licence is required. Exemptions in some circumstances may be permitted but this should always be confirmed with DVSA.

MOT Testing: M2/N2 must be tested each year, and vehicle presented with a completed Certificate of Conformity (CoC). This is available from Vauxhall (regdata@gm.com) or from converter in case of second-stage conversion.

#### **Conversions - WLTP**

There is a mandatory CO<sub>2</sub> target that comes into effect in 2020. There are specific targets for both cars and light commercial vehicles. With respect to LCVs, Vauxhall will be responsible for the CO<sub>2</sub> of complete converted vehicle, and defined Maxi-Pollutant Values must be respected. These values are:

- Mass in Running Order (kg)
- Frontal Surface (m²)
- Rolling Resistance Coefficient of tyres (kg/t)
- Air Inlet Surface to cool the engine (dm²)

Conversion Guidelines; Maxi-Pollutant Values and links to CO<sub>2</sub> calculator can all be found on the converter portal at www.converters-and-groupe-psa.com

Second-stage conversions based on a Euro 6D TEMP engine cannot be registered unless they have passed the CO<sub>2</sub> calculator. If Maxi-Pollutant values are not followed, then CO<sub>2</sub> calculation will fail and converted vehicle cannot be registered. It would be necessary then to change the conversion.

Process change: All vehicles with heavy duty engines to be ordered with WLTP (QYI/QXI/QWI)

- If RM>2610kg, CoC will reflect NEDC automatically
- In case of incomplete versions, at 2nd stage approval NEDC to be assumed if RM >2610kg

#### Movano engine selection

	Euro 6D Temp Road Load Matrix (RLM) FWD only	Euro 6D Temp Default Road Load FWD only	Euro VID WLTP RWD or FWD
	_	_	XYEP
Low – Manual	QJI 135	QMI 135	QWI 130
Middle – Manual	Q96 150	QZI 150	QXI 145
High – Manual	QVI 180	QUI 180	QYI 165
High – MTA	QBF 180	QFF 180	N/A
Minimum Reference Mass	_	_	2380
Maximum Reference Mass	2610	2840	2610
Maximum Front Area	No change allowed	7.48m²	8.23m <sup>2</sup>
Minimum air-intake area	0.155m <sup>2</sup>	0.155m <sup>2</sup>	0.155m <sup>2</sup>
Rolling Resistance	6.68 Kg/t	6.68 Kg/t	6.68 Kg/t

### FURTHER INFORMATION

### Vauxhall on-the-road recommended retail prices (RRP)

To eliminate uncertainty about hidden costs incurred when buying a new commercial vehicle, Vauxhall publishes on-the-road prices and these are shown in the pricing tables within this price guide. The prices shown are manufacturer's recommended retail prices (RRP) unless otherwise stated, exclusive of VAT (currently at a rate of 20% which may be payable). These prices include the recommended cost of number plates, delivery to a Vauxhall Retailer of £583.33 (£700.00 including VAT), 12 months' Government Vehicle Excise Duty\* and the DVLA new vehicle first registration fee of £55.00\*.

Please note: The RRP does not include fuel supplied by the Retailer, motor insurance or any other goods or services supplied by agreement between the Retailer and customer.

#### **Price protection for all Vauxhalls**

Order a new Vauxhall for build in the current model year (as confirmed by your Retailer) for delivery no more than three months in advance and the price you are quoted is the price you pay. This is irrespective of any subsequent price rises between placing your order and delivery of your new commercial vehicle, but you must take delivery as soon as the commercial vehicle is available. Vauxhall Motors Limited is not liable for price adjustments caused by Government changes in the rate of VAT (currently 20%), Vehicle Excise Duty, DVLA new vehicle first registration fee or by any other applicable legislation or regulations.

#### In the event of an accident...

Vauxhall Accident Management helps keep you mobile following an accident. Benefits include vehicle recovery, Vauxhall-approved repairs and contacting your insurer. For more details, visit www.vauxhall.co.uk/AccidentManagement

#### **Vehicle Excise Duty**

The amount of Vehicle Excise Duty (road fund licence) payable on new commercial vehicles varies depending on gross vehicle weight (GVW) and European standard emissions compliance, as shown below\*.

Up to 3500kg GVW	£275.00
Over 3500kg GVW	£165.00

<sup>\*</sup>Correct at time of publication.

#### **Customer Care Commitment**

For added peace of mind, Vauxhall has an innovative Customer Care Commitment\*\* that offers the following:

- Three-year vehicle warranty consisting of a oneyear/unlimited mileage manufacturer's warranty and a second and third year manufacturer's warranty with a 60,000 miles (Combo) and 100,000 miles (Vivaro and Movano) limitation
- Vauxhall Assistance for 12 months from first registration
- Five years' body panel anti-perforation warranty
- \*\*Warranty is only on vehicles sourced from Vauxhall Motors Limited. Terms and conditions apply – please see your Vauxhall Retailer for details.

#### **Vauxhall Assistance**

Vauxhall Assistance is provided Automatically with every new Vauxhall Commercial Vehicle for 12 months from first registration and covers everything from accidents, mechanical breakdown to flat tyres. With Vauxhall Assistance help is literally just a free<sup>†</sup> phone call away, 24 hours a day, 365 days a year!

<sup>†</sup>Mobile phone users will be charged at their standard tariff.

#### **Vauxhall Extended Warranty**

For complete peace of mind Vauxhall offers an extended warranty that can be purchased on an annual basis following the expiry of the original new vehicle warranty. It covers most mechanical

and electrical components. Terms and conditions apply, for further details please contact your local Vauxhall Retailer.

#### **Protecting the environment**

Our products are increasingly winning environmental awards, both through the use of more recycled materials and by becoming cleaner and more efficient. For information on Vauxhall's efforts to achieve an environmentally sustainable future, including information on Design for Recycling, take-back of End-of-Life Vehicles (ELVs), and the recycling of ELVs, see www.vauxhall.co.uk/recycling

#### **Van Business Centres**

Keeping your van on the road. We know how important your van is to you, that's why we're geared up to minimise your downtime.

Our nationwide Van Business Centres provide fast, convenient value for money servicing, repairs and MOTs.

- All work is carried out by Vauxhall trained technicians using only genuine parts
- No appointments are required for diagnosis and we offer a 'while you wait' service

We have all the expertise required and will spare no effort to get you back in business as soon as possible.

#### Vauxhall Service Plan

Vauxhall Retailers offer a great service for owners of all Vauxhall vehicles. Value for money, regular offers and free check-ups, combined with the peace of mind that comes from using Vauxhall-trained technicians and genuine parts, help keep your vehicle in peak condition at all times. Every Vauxhall Retailer supports our customer promise:

#### We are Vauxhall experts

- Fully Vauxhall-trained technicians
- We use Vauxhall approved diagnostic equipment and specialist tools
- Full access to Vauxhall repair databases and technical centres

#### We are transparent

 Our invoicing will clearly set out the work at the price agreed with no hidden extras

#### We are never beaten on price

 We will match any written like for like service/ repair quote from a local<sup>††</sup> competitor using genuine repair methods and parts

#### We are convenient

- Flexible booking times to suit you
- 'One-stop shop' for every type of Vauxhall service
- While you wait facility on stocked tyres, batteries and exhausts
- Free courtesy vehicle or local collection with annual services and warranty work

#### We are thorough

- 25 point safety check with any workshop visit
- No obligation advice on essential and nonessential work
- Free check for safety enhancements and upgrades to your vehicle and software
- Free 'Wash and Vac' with every annual service
- Free fitting of wipers and external bulbs with annual services
- <sup>††</sup>A radius of five miles/20 minutes from your Vauxhall Retailer.

#### For more product information

For further information on the Vauxhall range or location of your nearest Vauxhall Retailer please call **0345 600 1500**. Alternatively, details can be found on our website at www.vauxhall.co.uk

For more information call **0345** 600 1500

Discover the full Vauxhall range at vauxhall.co.uk

Join us online

The invoice price, including delivery to Retailer, factory-fitted options, accessories fitted by the Retailer and number plates, is subject to VAT. Some feature descriptions in this guide may refer to, and some illustrations may show, optional equipment not included in the standard delivery. The information contained in this guide was accurate at the time of publication. We reserve the right to make changes in design and equipment. Please note that Vauxhall Retailers are not the agents of Vauxhall Motors Limited and are not authorised to bind Vauxhall Motors Limited by any specific or implied undertaking or representation. It is advisable to ensure that your motor insurance policy provides adequate cover for additional fitted options and accessories. The colours in this guide are only approximate actual colours. Illustrated optional equipment is available at extra charge. Availability, technical features and equipment provided on our vehicles can vary by model. For precise information on the equipment provided on our vehicles, please contact your local Vauxhall Retailer.

